

Quantum Monte Carlo calculations on open shell species inside helium clusters

Marius Lewerenz

▶ To cite this version:

Marius Lewerenz. Quantum Monte Carlo calculations on open shell species inside helium clusters. 2013. hal-00832967

HAL Id: hal-00832967

https://hal.science/hal-00832967

Submitted on 11 Jun 2013

HAL is a multi-disciplinary open access archive for the deposit and dissemination of scientific research documents, whether they are published or not. The documents may come from teaching and research institutions in France or abroad, or from public or private research centers. L'archive ouverte pluridisciplinaire **HAL**, est destinée au dépôt et à la diffusion de documents scientifiques de niveau recherche, publiés ou non, émanant des établissements d'enseignement et de recherche français ou étrangers, des laboratoires publics ou privés.





Quantum Monte Carlo calculations on open shell species inside helium clusters

Marius Lewerenz



Acknowledgments

Paris-Est:

Ji Jiang, Ph.D student, Ar⁺@He_n, I^q@He_n Mirjana Mladenović, CO⁺@He_n

Prague:

Petr Slavíček, Pbq+@Hen

ANR project DYNHELIUM (Toulouse, Rennes, Paris)

What makes helium clusters interesting?

- •Helium-helium interaction is of weak van der Waals type, closed shell atoms of very low polarisability, D_a≈7.6 cm⁻¹
- •Helium atoms have a relatively small mass.
- •Large zero point energy effects (D_0 for $He_2 \approx 0.001$ cm⁻¹).
- •Helium clusters are small chunks of a quantum liquid.
- •Ouantum statistical effects: bosonic ⁴He, fermionic ³He.
- •Superfluidity in bulk liquid ⁴He below 2.17 K, in ³He at mK level
- •A very special solvent: Is there a new chemistry?
- •Implantation of dopants through (multiple) inelastic collisions.
- •Weak interactions with dopant.
- •Binding energy and position of dopants depend on quantum effects.

Delicate balance between potential and quantum kinetic energy

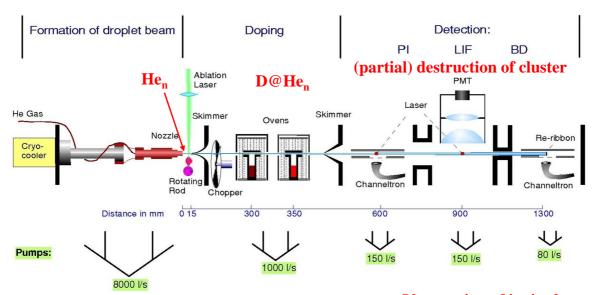
Plenty of interesting experiments but theoretical difficulties!

Marius Lewerenz Helsinki, 13.11.2012 3

Recent applications of helium clusters

- •Matrix spectroscopy with minimal perturbations:
- OCS, (HF)_n, biomolecules at 0.4 K, radicals
- •Reaction dynamics at very low temperatures: $Ba + N_2O \rightarrow BaO + N_2$
- •Preparation of reactive intermediates: HF ··· CH₃, HCN ··· CH₃ etc.
- •Preparation of high spin metal polymers: Na₃, K₃, Rb₃ etc.
- •Assembly of cold clusters: Ag_n, Mg_n
- $\mbox{\bf •Thermodynamically unstable isomers: } \mbox{\bf linear } (HCN)_n \\$
- •Nanomodels for molecule-surface interactions: HCN···Mg3 etc.
- Container for soft ionisation for analytical mass spectrometry?
- •Energy dissipation by coupling to the bath?
- •Confinement medium for cluster ignition and Coulomb explosion.
- •Spacer for interatomic Coulombic decay (ICD).

A typical helium droplet experiment

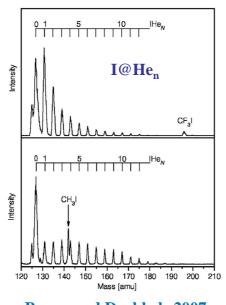


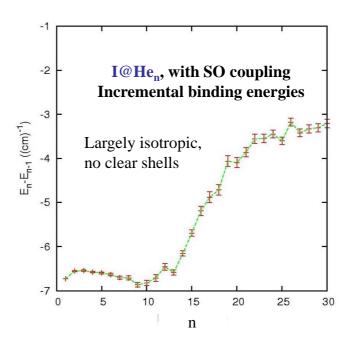
Observation of ionic clusters resulting from fragmentation or ejected photo fragments

Marius Lewerenz Helsinki, 13.11.2012 5

I@He_n from $CH_3I \rightarrow CH_3 + I$.

Experimental fragment distributions vs. ab initio+diffusion quantum Monte Carlo results

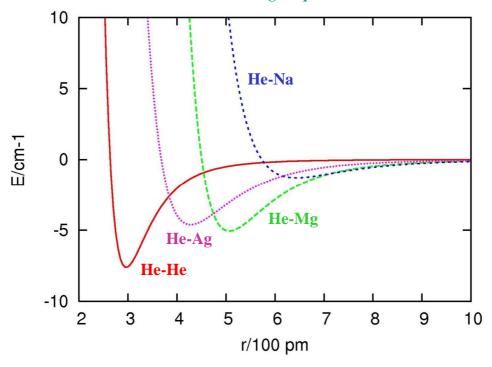




Braun and Drabbels 2007

Pair potentials involving helium and metals

Shallower well than He-He and larger equilibrium distance for He-M

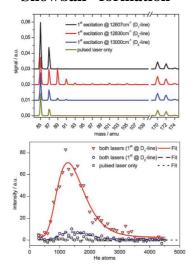


Marius Lewerenz Helsinki, 13.11.2012 7

Ions in helium clusters

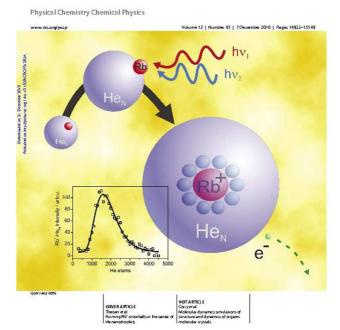
View Galine

- Massive change of interaction potential
- Polarisation forces
- Enhanced localisation of helium atoms
- "Snowball" formation





Two step photoionisation Theisen et al., TU Graz



Modelling open shell species inside helium clusters

ANR project DYNHELIUM (Paris, Rennes, Toulouse):

Dissociation, recombination/caging and/or cluster exit of reaction products

Our ultimate test problem, well known in the gas phase: $Photodissociation \ of \ CH_3I \rightarrow CH_3 + I \ inside \ He_n$

We need global potential energy surfaces for ground and excited $CH_3I@He_n$ and for the relevant fragments $CH_3@He_n$ and $I@He_n$ (electronic anisotropy!).

Isoelectronic warm up system:

Ar⁺ ions $(s^2p^5$ valence shell, $X^2\Sigma^+$ and $A^2\Pi$ states for Ar⁺He). Spin-orbit coupling between Σ and Π states has to be included in the model. Spin-orbit splitting is typically larger than the van der Waals interaction:

$$\Delta = 1432 \text{ cm}^{-1} \text{ for Ar}^{+}, \Delta = 7600 \text{ cm}^{-1} \text{ for I}$$

Include non additive induced dipole – induced dipole interaction for charged species

Marius Lewerenz

PRAHA2012, 8.9.2012

9

Diffusion quantum Monte Carlo (DMC)

- •Isomorphism between time dependent Schrödinger equation and a multi dimensional diffusion equation (Fermi, Ulam)
- •Exact solution except for statistical errors

$$\imath\hbarrac{\partial\Psi(ec{r},t)}{\partial t}=\left\{-rac{\hbar^2}{2}\sum_{j=1}^nrac{1}{m_j}
abla_j^2+egin{equation}igvelve{V(ec{r})}-oldsymbol{E_{ref}}ig\}igwedge\Psi(ec{r},t) \end{aligned}
ight.$$

$$rac{\partial m{C}(m{ec{r}},t)}{\partial t} = \left\{ \sum_{j=1}^n m{D}_j
abla_j^2 - m{k}(m{ec{r}})
ight\} m{C}(m{ec{r}},t) \; .$$

Solution by propagation of an ensemble of random walkers in imaginary time Cartesian coordinates, precision $\sigma_E/E=10^{\text{-}6}-10^{\text{-}3}$

DMC calculations for Ar⁺He_n

Potential model:

Anisotropy due to Ar^+ s²p⁵ valence shell $\rightarrow X^2\Sigma^+$ and $A^2\Pi$ states for Ar^+He .

IP(Ar)=15.76 eV \rightarrow He⁺+Ar channel is unimportant, single configuration. RCCSD(T) calculations with (aug)-cc-pVXZ basis sets (MOLPRO).

Infinite basis set ab initio points fitted to HFD-style analytical form with fixed C_4 coefficient computed from $\alpha_{He} = 1.41 \ a_0^3$.

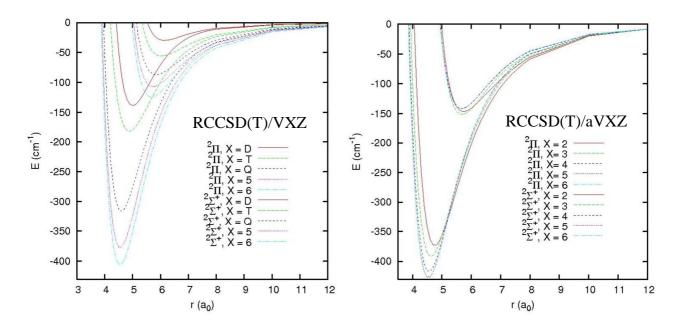
Strong spin-orbit interaction in Ar^+ ($\Delta = 1432 \text{ cm}^{-1}$):

Non additive many body potential model including induced dipoles on He with additional spin-orbit mixing included using atomic $\Delta_{\rm Ar+}$ (complex 6 x 6 matrix to diagonalise in each DMC step).

Marius Lewerenz Helsinki, 13.11.2012 11

Ar⁺**He:** convergence of interaction energy

 $RCCSD(T)\ calculation, standard\ and\ augmented\ basis\ sets$



Ar⁺He: spectroscopic observables

CCSD(T), infinite basis extrapolated potentials (aQ56), atomic ∆so, variational rovibrational calculation in Laguerre basis, ⁴He⁴⁰Ar⁺

Vibrational transition frequencies in cm-1

V	$X^{2}\Sigma_{1/2}^{+}$			A_1	$^{2}\Pi_{3/2}$	$A_2 ^2\Pi_{1/2}$		
	exp	S96 [°]	This work	S96	This work	exp	S96	This work
0	92.9	83.9	92.47	52.9	55.91	69.2	64.0	69.19
1	66.2	55.2	64.88	26.9	29.20		35.1	38.82
2		30.7	38.55	11.9	11.73		15.7	17.59
3		14.1	17.81					

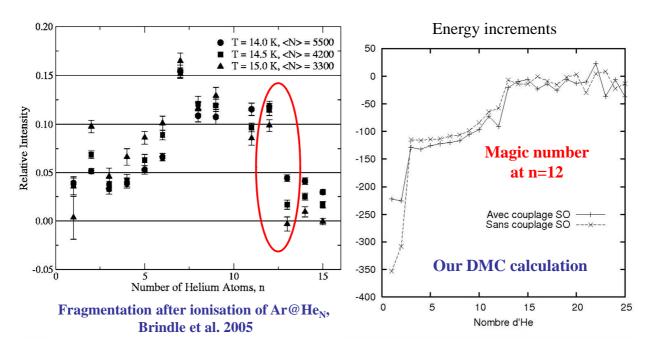
Expectation values for rotational constants in cm-1

0	0.659	0.614	0.650	0.460	0.469	0.515	0.501	0.514
1	0.551	0.518	0.559	0.355	0.365	0.420	0.397	0.412
2	0.39	0.404	0.450	0.241	0.255		0.282	0.298
3		0.282	0.324	0.168	0.087		0.182	0.180
4		0.182	0.196		A 17	T /	4. 1.	- 11

Our Ar⁺He potential is excellent!

Marius Lewerenz PRAHA2012, 8.9.2012 13

Ar⁺He_n: DMC ground state energies vs. exp.



Spin orbit coupling is responsible for magic character of n=12 cluster

DMC calculations for I@He_n

Motivation: Photodissociation of $CH_3I \rightarrow CH_3 + I$ inside He_n . We need global potential energy surfaces for ground and excited $CH_3I@He_n$ and for the relevant fragments $CH_3@He_n$ and $I@He_n$

Potential model:

Anisotropy due to I s^2p^5 valence shell $\to X^2\Sigma^+$ and $A^2\Pi$ states for I-He. RCCSD(T) calculations with aug-cc-pVXZ basis sets and relativistic pseudopotential (ECP) from K. Petersen.

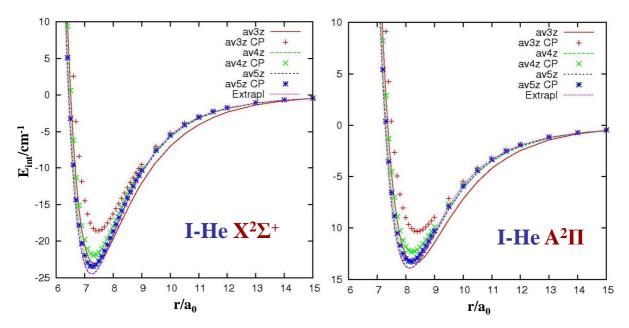
Ab initio points fitted to extended Tang-Toennies analytical form.

Very strong spin-orbit interaction in I: Non additive many body potential model with additional spin-orbit mixing using atomic $\Delta_{\rm I}$ (complex 6 x 6 matrix to diagonalise in each DMC step).

 Δ_{SO} dominates so much over E_{vdW} that SO mixing is almost perfect!

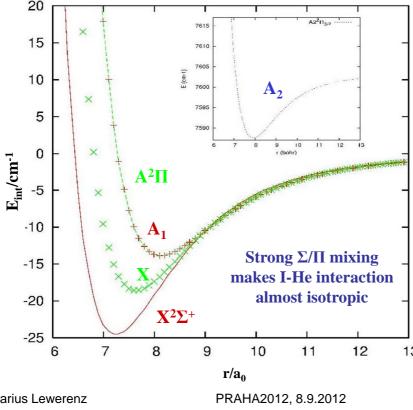
Marius Lewerenz Helsinki, 13.11.2012 15

I-He: Convergence of RCCSD(T)/ECP calculations



Spin-orbit coupling mixes the ${}^{2}\Sigma_{1/2}$ and ${}^{2}\Pi_{1/2}$ components: 6x6 complex matrix

I-He: Interaction potential with SO coupling

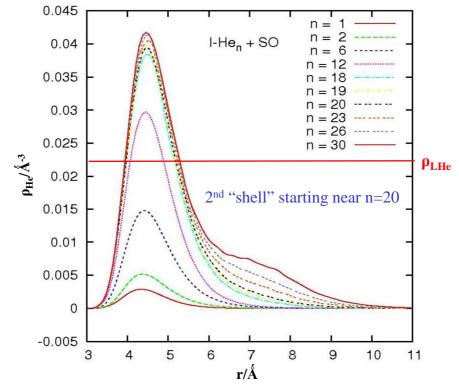


RCCSD(T), small core ECP, MOLPRO code, infinite basis extrapolation, experimental atomic SO constant.

Marius Lewerenz

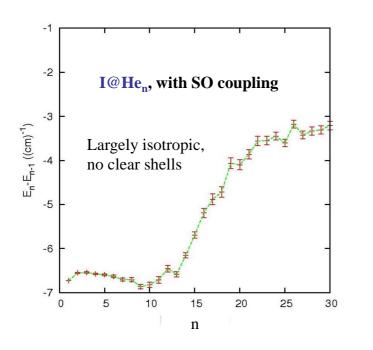
17

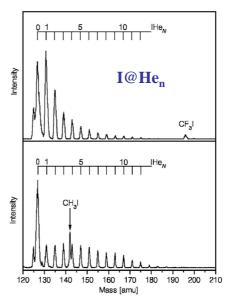
I@He_n: Radial helium density from DMC



Helsinki, 13.11.2012 18 Marius Lewerenz

I@He_n: Incremental binding energies from **DMC**

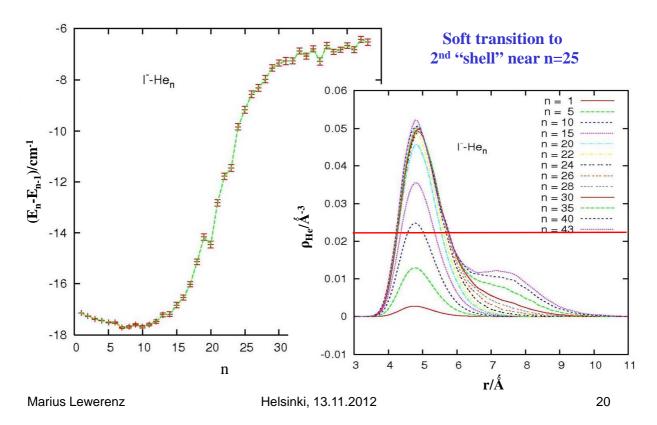




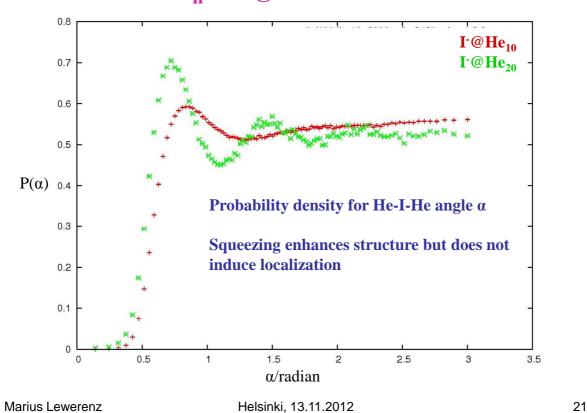
Braun and Drabbels 2007

Marius Lewerenz Helsinki, 13.11.2012

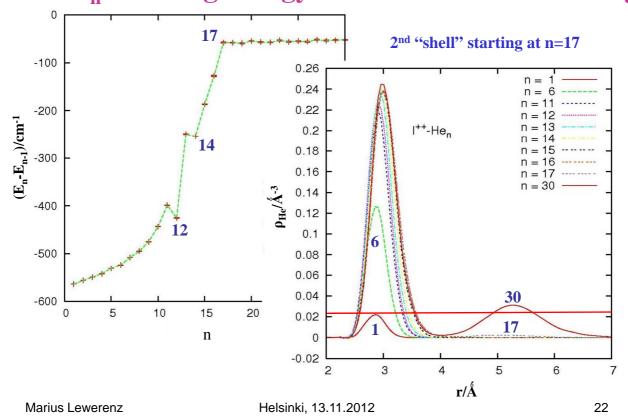
I-@He_n: Binding energy and radial helium density



I⁻@He_n: Angular correlations



I²⁺@He_n: Binding energy and radial helium density



CO+-He and CO+@He_n

Evidence for formation of CO⁺He ions in several drift tube experiments. No experimental spectroscopic information.

Mixed cluster ions of the composition ${\rm CO^+He_n}$ should be accessible in drift tube experiments, mixed gas expansions coupled to electric discharges, or ${\rm CO}$ ionization inside large He clusters.

Ionisation of CO barely changes the rotational constants but strongly affects the interaction with helium: $CO@He_n$ and CO^+He_n are an ideal pair to understand rotation in helium clusters by separating effects due to mass and interaction.

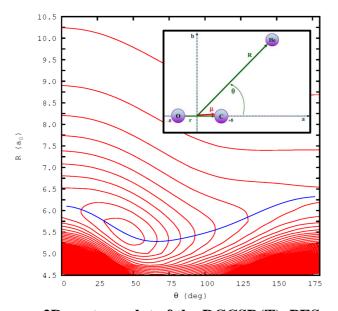
Potential surface can be checked by ion depletion spectroscopy (see N_2^+ -He_n).

Astrophysical motivation

CO is rather abundant in interstellar space and CO⁺ has been identified in 1993. Low energy collisions with helium atoms, its second most abundant and non reactive collision partner, are governed by the weak intermolecular interaction leading to the van der Waals complex He-CO⁺.

Marius Lewerenz PRAHA2012, 8.9.2012 23

Features of the CO+-He surface



2D contour plot of the RCCSD(T) PES. Contour lines at intervals of 25 cm⁻¹, first contour

placed at -250 cm⁻¹. The blue line shows the variation of the Jacobi distance R along the minimum energy path in the direction of the Jacobi angle θ .

RCCSD(T) surface extrapolated to complete basis set limit.

 $V_{min} = -275.3 \text{ cm}^{-1}$ $E_0 = -195.0 \text{ cm}^{-1}$

 $A_0 = 7.168 \text{ cm}^{-1}$

 $B_0 = 0.466 \text{ cm}^{-1}$

 $C_0 = 0.411 \text{ cm}^{-1}$

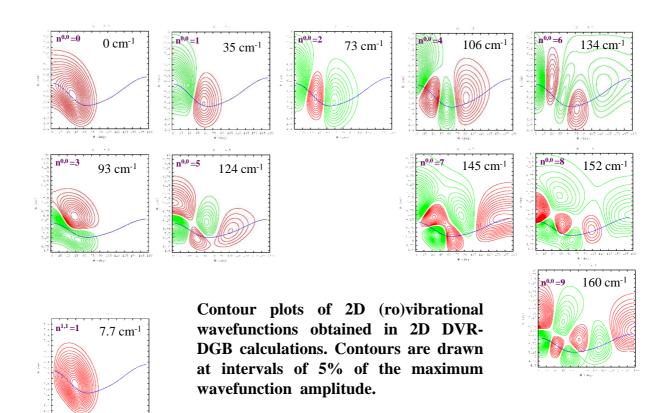
Quasilinear molecule with strong permanent dipole moment and strong IR transition moment.

Low energy scattering resonance.

Spectroscopic results from DVR-DGB calculations

He-CO⁺($X^2\Sigma^+$) 2D RCCSD(T) potential energy surfaces V(R, θ) at r(CO)=1.11783 Å

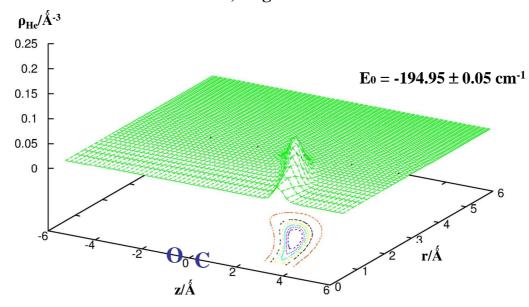
	avtz	avtz _{corr}	avqz	$\operatorname{avqz}_{corr}$	av5z	av $5z_{corr}$	av∞z
R_e/A	2.898	2.905	2.870	2.878	2.868	2.871	2.866
$\theta_e/{ m deg}$	43.8	46.2	45.8	46.0	46.1	46.1	46.3
V_{min}/cm^{-1}	-285.8	-252.4	-281.6	-269.0	-277.7	-274.0	-275.3
E_0 /cm ⁻¹	-209.7	-177.5	-201.3	-189.9	-197.6	-194.2	-195.0
A_0 /cm ⁻¹	10.3	7.315	7.679	7.328	7.362	7.256	7.168
B_0/cm^{-1}	0.444	0.454	0.462	0.462	0.465	0.465	0.466
C_0/cm^{-1}	0.395	0.400	0.408	0.407	0.410	0.409	0.411
ν_2 /cm ⁻¹	31.9	32.8	34.3	34.4	34.7	34.7	34.9
ν_3/cm^{-1}	94.8	86.5	94.2	91.3	93.6	92.8	93.3
Δ_1/cm^{-1}	0.049	0.055	0.056	0.055	0.055	0.055	0.056
κ	-0.990	-0.984	-0.985	-0.984	-0.984	-0.984	-0.983
γ_0	-0.31	0.08	0.08	0.12	0.12	0.14	0.15



CO+-He ground state as seen by DMC:

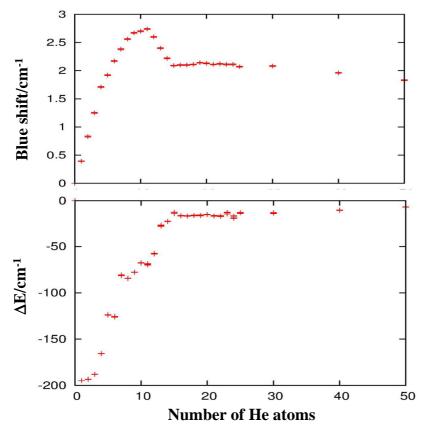
He density histogram in cylinder coordinates (z,r)

O→C defines z-axis, origin at c.o.m. of CO unit



Contour lines at ρ_{He} = 0.001, 0.01, 0.02, 0.03, 0.04, 0.05, 0.1, 0.15, 0.20, 0.25 $\rm \mathring{A}^{-3}$

Marius Lewerenz Helsinki, 13.11.2012 27

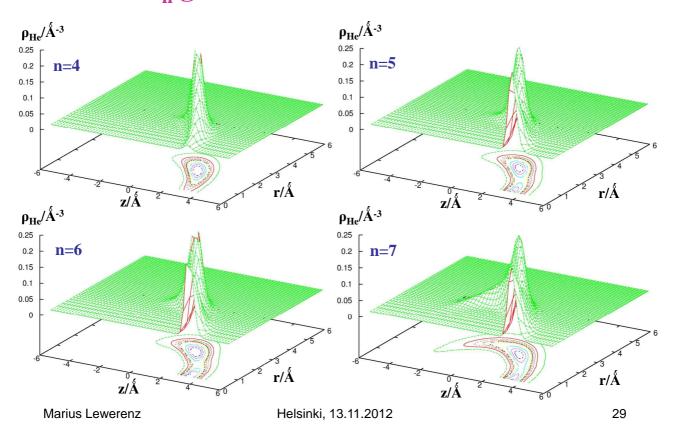


CO⁺@He_n

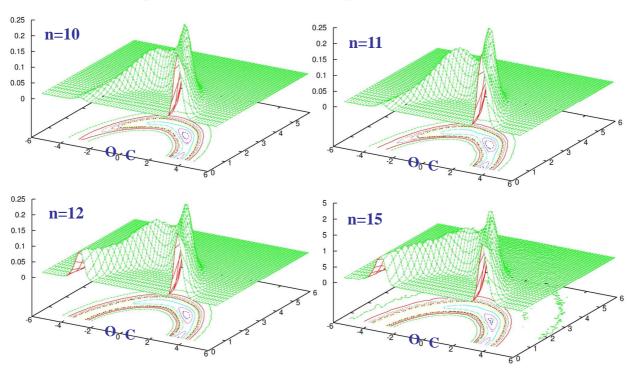
Energy increments ΔE (chemical potential, bottom graph) and CO⁺ frequency shift (upper graph) from adiabatic method (intermolecular potential as parametric function of the CO⁺ vibrational state). Many body model with induced dipoles.

Note the turn-around of the frequency shift at the last "magic" size.

CO+He_n ground state densities from DMC

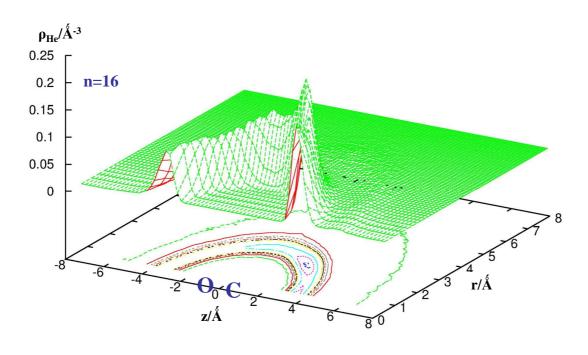


CO⁺**He**_n **DMC** ground state densities: build up of strongly anisotropic first helium shell



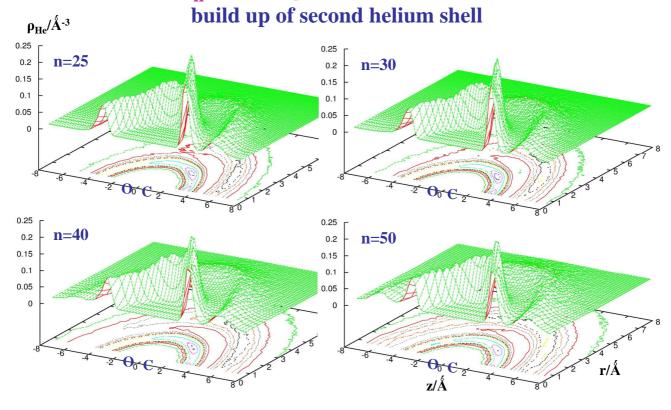
CO⁺**He**_n **DMC** ground state densities:

onset of second helium shell at n=16



Marius Lewerenz Helsinki, 13.11.2012 31

CO⁺**He**_n **DMC** ground state densities:



CH₃-He

- ■Ab initio RCCSD(T) calculations with aug-cc-pVXZ basis sets (X=D,T,Q,5)
- **CH**₃ keeping C_{3v} symmetry and fixed C-H distance: only umbrella angle α
- **He** position relative to CH₃ center of mass in spherical coordinates R,θ,φ
- Several 3D surfaces assembled into 4D surface including CH₃ relaxation
- Overall about 3000 potential energy points

Analytical representation with angle dependent HFD form expanded over real spherical harmonics T_{lm} with symmetry restrictions on l,m:

$$\begin{aligned} \mathbf{V}(\mathbf{R}, \boldsymbol{\theta}, \boldsymbol{\phi}) &= \mathbf{A} \exp\{-\mathbf{b}(\boldsymbol{\theta}, \boldsymbol{\phi}) \left[\mathbf{R} - \mathbf{R}_{\mathbf{e}}(\boldsymbol{\theta}, \boldsymbol{\phi}) \right] \} - \boldsymbol{\Sigma}_{\mathbf{k}} \mathbf{C}_{\mathbf{k}}(\boldsymbol{\theta}, \boldsymbol{\phi}) / \mathbf{R}^{\mathbf{k}} \\ \mathbf{X}(\boldsymbol{\theta}, \boldsymbol{\phi}) &= \boldsymbol{\Sigma}_{\mathbf{lm}} \mathbf{x}_{\mathbf{lm}} \mathbf{T}_{\mathbf{lm}}(\boldsymbol{\theta}, \boldsymbol{\phi}) & \mathbf{X} = \mathbf{b}, \mathbf{R}_{\mathbf{e}}, \mathbf{C}_{\mathbf{k}} \end{aligned}$$

500-1000 points per 3D cut are fitted with 38 parameters and rms $< 0.1 \text{ cm}^{-1}$

Marius Lewerenz Helsinki, 13.11.2012 33

Outlook

- •Effective rotational constants for CO⁺ in helium (DMC/PIMC in collaboration with P. N. Roy).
- •CH₃ radicals in helium, reactive complexes.
- •Photodissociation of CH₃I and CF₃I (ZPAD, DMC etc.)
- •Dopant spectroscopy (Mg*, Ag*, Ag+ etc.).
- •Transport properties (Mg+, Na+).
- •DMC and ZPAD calculations on XenHem.
- •DMC with constraints $((H_2)_n, He_n(H_2)_m$ possible).
- •SBDMC: soft body DMC allowing feedback between dopant and bath vibrations, quaternions for rotation.

ANR project DYNHELIUM (Toulouse, Rennes, Paris)