

ON COMPLEX LINE ARRANGEMENTS AND THEIR BOUNDARY MANIFOLDS

Vincent Florens, Benoît Guerville-Ballé, Miguel A. Marco Buzunariz

▶ To cite this version:

Vincent Florens, Benoît Guerville-Ballé, Miguel A. Marco Buzunariz. ON COMPLEX LINE AR-RANGEMENTS AND THEIR BOUNDARY MANIFOLDS. 2013. hal-00825063v2

HAL Id: hal-00825063 https://hal.science/hal-00825063v2

Preprint submitted on 5 Feb 2014 (v2), last revised 29 Jun 2015 (v3)

HAL is a multi-disciplinary open access archive for the deposit and dissemination of scientific research documents, whether they are published or not. The documents may come from teaching and research institutions in France or abroad, or from public or private research centers. L'archive ouverte pluridisciplinaire **HAL**, est destinée au dépôt et à la diffusion de documents scientifiques de niveau recherche, publiés ou non, émanant des établissements d'enseignement et de recherche français ou étrangers, des laboratoires publics ou privés.

ON COMPLEX LINE ARRANGEMENTS AND THEIR BOUNDARY MANIFOLDS

V. FLORENS, B. GUERVILLE-BALLÉ, AND M.A. MARCO BUZUNARIZ

ABSTRACT. Let \mathcal{A} be a line arrangement in the complex projective plane \mathbb{CP}^2 . We define and describe the inclusion map of the boundary manifold—the boundary of a close regular neighborhood of \mathcal{A} — in the exterior of the arrangement. We obtain two explicit descriptions of the map induced on the fundamental groups. These computations provide a new minimal presentation of the fundamental group of the complement, generalizing Randell's presentation [Ran85].

1. Introduction

Line arrangements are finite collections of complex lines in the projective space \mathbb{CP}^2 , that is, plane algebraic curves whose irreducible components are all of degree one. The general study of discriminants of curves in \mathbb{CP}^2 and their stratification leads to considering the homeomorphism type of the pair as a natural isotopy invariant. We refer to this invariant as the *topology of the embedding*. O. Zariski was the first to show that the *combinatorial description* of a curve (degree of the components, local type of the singularities,...) is not enough to determine the topology. The case of line arrangements is quite motivating since lines are non-singular and two lines intersect at a single point: the combinatorial structure of an arrangement can easily be encoded in the *incidence graph*. However, S. MacLane [Mac36] showed that it does not determine the deformation class. Later G. Rybnikov [Ryb98] showed that combinatorics does not determine even the topological type of the complement (see also [ACCAM05, ACCAM07]). This motivates the study of topological invariants such as the fundamental group (and related: characters, Alexander invariants, characteristic varieties,...).

On the other hand, one may consider the boundary manifold $B_{\mathcal{A}}$ of an arrangement \mathcal{A} , defined as the boundary of a closed regular neighborhood in \mathbb{CP}^2 . It is a compact graph 3-manifold in the sense of F. Waldhausen [Wal67], whose topology is combinatorially determined [Wes97, CS08]. In particular the graph structure is modeled by the incidence graph $\Gamma_{\mathcal{A}}$. Its fundamental group can be computed from this description, see for example [CS08].

Our general aim is to study the inclusion map of the boundary manifold $B_{\mathcal{A}}$ in the exterior of the arrangement in \mathbb{CP}^2 and to give an explicit method to compute the map at the level of their fundamental groups. This is related to the work of E. Hironaka [Hir01] on complexified real arrangements, but the complex case requires a more careful study of generators of $\pi_1(B_{\mathcal{A}})$, coming from cycles of the graph $\Gamma_{\mathcal{A}}$. From these computations, we derive a new minimal presentation of $\pi_1(E_{\mathcal{A}})$ which generalizes a theorem of R. Randell [Ran85] on real arrangements.

Our main motivation is a series of upcoming papers (of joint works with E. Artal [AFGB14, GB14, GB13]), where applications of the map and its description are given. We observe that the inclusion map captures some

²⁰⁰⁰ Mathematics Subject Classification. 32S22, 57M05.

Grupo Consolidado Geometría, ANR Project Interlow ANR-09-JCJC-0097-01.

relevant information on the position of singularities that is not contained in the combinatorics. Indeed, we use it to construct a new topological invariant of arrangements, see also [GB14, GB13] for illustrations and examples. The present paper describes all the necessary tools to compute this invariant. Let us also mention that our method allows to complete the work of E. Artal [Art14] on the essential coordinate components of the characteristic varieties of an arrangement. It provides a crucial geometrical ingredient to compute the depth of any characters of the fundamental group (see in particular [Art14] Section 5.4). This gives the only known way —a geometrical way— to compute this algebraic invariant of arrangements.

In Section 2, we recall the basics on combinatorics of arrangements. We construct the boundary manifold $B_{\mathcal{A}}$ from the incidence graph $\Gamma_{\mathcal{A}}$ and give a presentation of its fundamental group. Section 3 is devoted to the complement $E_{\mathcal{A}}$ and the calculation of its fundamental group from the braided wiring diagram. In Section 4, we present the method to compute the inclusion map on fundamental groups. We obtain a description of the homotopy type of the exterior where the boundary manifold appears explicitly. Section 5, we illustrate the method using MacLane's arrangement..

Along the different sections, the notions and computations are illustrated with the *didactic* example described by the following equations:

$$L_0 = \{z = 0\}, L_1 = \{-(i+2)x + (2i+3)y = 0\}, L_2 = \{-x + (i+2)y = 0\}, L_3 = \{-x + 3y + iz = 0\}, L_4 = \{-x + (2i+2)y = 0\}.$$

2. The boundary manifold

We sometimes use both projective and affine points of view on arrangements. For a given arrangement \mathcal{A} in \mathbb{CP}^2 with n+1 lines, the line L_0 will denote an arbitrary choice of the line at infinity. The arrangement $\mathcal{A} - L_0$ in $\mathbb{P}^2 - L_0 \simeq \mathbb{C}^2$ is an affine arrangement with n lines.

The boundary manifold $B_{\mathcal{A}}$ is the boundary of a closed regular neighborhood of \mathcal{A} , which can be constructed as a sub-complex of a triangulation of \mathbb{P}^2 –the closed star of \mathcal{A} in the second barycentric subdivision. This is a compact connected, oriented graph 3-manifold, modeled on the incidence graph. In particular, it is combinatorially determined: any isomorphism of the incidence graph induces an isomorphism of the graph manifold, [Hir01].

2.1. Incidence graph.

Let \mathcal{A} be an arrangement with set of singular points \mathcal{Q} . The incidence graph encodes the combinatorial information on \mathcal{A} , see [OT92] for details. For $P \in \mathcal{Q}$, let us denote $\mathcal{A}_P = \{\ell \in \mathcal{A} \mid P \in \ell\}$. The number $m_P = \#A_P \geq 2$ is called the *multiplicity* of P.

Definition 2.1. The *incidence graph* $\Gamma_{\mathcal{A}}$ of \mathcal{A} is a non-oriented bipartite graph where the set of vertices $V(\mathcal{A})$ decomposes as $V_{\mathcal{P}}(\mathcal{A}) \coprod V_{\mathcal{L}}(\mathcal{A})$, where

$$V_P(\mathcal{A}) = \{v_P \mid P \in \mathcal{Q}\}, \quad V_L(\mathcal{A}) = \{v_L \mid L \in \mathcal{A}\}.$$

The vertices of $V_P(A)$ are called *point-vertices* and those of $V_L(A)$ are called *line-vertices*. The edges of Γ_A join v_L to v_P if and only if $L \in A_P$. They are denoted e(L, P).

A morphism between incidence graphs is a morphism of graphs preserving the vertex labelings, which send elements of $V_P(\mathcal{A})$ (resp. $V_L(\mathcal{A})$) to elements of $V_P(\mathcal{A})$ (resp. $V_L(\mathcal{A})$).

The incidence graph of the didactic example is pictured in Figure 1.

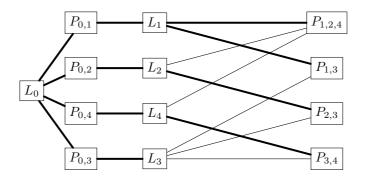


FIGURE 1. Incidence graph of the didactic example

2.2. Construction of B_A .

Let U be a compact regular neighborhood of A. We recall that the boundary manifold B_A can be defined as the boundary of U. This manifold B_A is combinatorially determined and can be computed from the incidence graph Γ_A as follows:

For every singular point $P \in \mathcal{Q}$ of \mathcal{A} , consider a 4-ball \mathbb{B}_P of radius η , centered in P. Let $\mathcal{S}_P = \partial(\mathbb{B}_P) \setminus \mathbf{T}$, where \mathbf{T} is an open regular neighborhood of the link $L_P = (\partial \mathbb{B}_P \cap \mathcal{A})$. The boundary of \mathcal{S}_P is a union of disjoint tori T indexed by the lines L_i passing through P, and $T_L = (L \cap \partial \mathbb{B}_P) \times S^1$.

Definition 2.2. Let $P \in \mathcal{Q}$ and $L \in \mathcal{A}$ be such that $P \in L$. The meridian m_L and the longitude l_L of the torus T_L are the pair of oriented simple closed curves in $T_L \subset \partial \overline{\mathbf{T}}$ which are determined up to isotopy by the homology and linking relations:

$$m_L \sim 0, \quad l_L \sim (L \cap \overline{\mathbf{T}}) \quad \text{in } H_1(\overline{\mathbf{T}});$$

$$\ell(m_L, L \cap \overline{\mathbf{T}}) = 1, \quad \ell(l_L, L \cap \overline{\mathbf{T}}) = 0,$$

where $\ell(\cdot,\cdot)$ denotes the linking number in $\partial \mathbb{B}_P \simeq S^3$.

Consider the surface:

$$F = \mathcal{A} \setminus \coprod_{P \in \mathcal{Q}} \left(\mathcal{A} \cap \overset{\circ}{\mathbb{B}}_{P} \right),$$

it is obtained by removing of \mathcal{A} open discs from the \mathbb{B}_P 's. One sees that F is a union $\coprod_{i=0}^n F_i$ where each F_i corresponds to the line L_i of \mathcal{A} . Let $\mathcal{N}_i = F_i \times S^1$ whose boundary is a union of disjoint tori T indexed by the points $P \in \mathcal{P} \cap L_i$.

Let D be a generic line (i.e. for all $P \in \mathcal{Q}$, $P \notin D$), and consider D as the line at infinity. We decompose \mathcal{N}_i in the solid torus $\mathcal{N}_i \cap T(D) = \mathbf{T}_i^{\infty}$, where T(D) is regular neighborhood of D, and the affine part $\mathcal{N}_i^{\text{aff}}$ defined as the closure of $\mathcal{N}_i \setminus \mathbf{T}_i^{\infty}$. Viewed as the affine part, $\mathcal{N}_i^{\text{aff}}$ admits a natural trivialization in the affine space $\mathbb{CP}^2 \setminus D$, and we choose a section s of $\mathcal{N}_i^{\text{aff}}$.

Definition 2.3. Let $L_i \in \mathcal{A}$ and $P \in \mathcal{P}$ be such that $P \in L_i$. The longitude l_P of the torus T_P is the intersection of the section s with T_P . The meridian m_P of T_P is the class in $H_1(T_P)$ of $\{*\} \times S^1$.

Remark 2.4. To reconstruct \mathcal{N}_i from $\mathcal{N}_i^{\text{aff}}$ and \mathbf{T}_i^{∞} , we glue the boundary component of $\mathcal{N}_i^{\text{aff}}$ different of the T_P 's with $\partial \mathbf{T}_i^{\infty}$. The gluing is done identifying the intersection of the section in this component with the sum of a longitude of $\partial \mathbf{T}_i^{\infty}$ (i.e. a curve in $\partial \mathbf{T}_i^{\infty}$ homologically equivalent to $L_i \cap \mathbf{T}_i^{\infty}$ in \mathbf{T}_i^{∞}) and a meridian; and the meridian with a fiber of the S^1 -fibration of T_i^{∞} .

For each edge $e(L_i, P)$ of $\Gamma_{\mathcal{A}}$, glue \mathcal{S}_P with \mathcal{N}_i along T_{L_i} and T_P identifying meridian with meridian, and longitude with longitude. The manifold then obtained is the boundary manifold of \mathcal{A} . From this construction of $B_{\mathcal{A}}$, we deduce its structure of graph manifold.

Proposition 2.5 ([Wes97, Hir01]). Let \mathcal{A} be a complex line arrangement. The boundary manifold $B_{\mathcal{A}}$ is a graph manifold over the incidence graph $\Gamma_{\mathcal{A}}$.

Remark 2.6. The construction previously done is different of the one in [Wes97] and [CS08] using the blow-up \hat{A} of A and plumbing graph as defined by W.D. Neumann in [Neu81]. Since the incidence graph of A and the dual graph of \hat{A} are equivalent, using a result of F. Waldhausen [Wal67], they obtain homeomorphic manifolds. With elementary computations, one may show that two constructions coincide, though gluings are described differently. These two constructions give different presentations of the fundamental group of the boundary manifold.

Corollary 2.7. The boundary manifold of a complex line arrangement depends only on the combinatorics of the arrangement.

Proof. The plumbing used to compute $B_{\mathcal{A}}$ as a graph manifold over $\Gamma_{\mathcal{A}}$ is combinatorial. Then the equivalence of $\Gamma_{\mathcal{A}}$ and the combinatorics of \mathcal{A} induce the result.

2.3. Fundamental group of B_A .

The fundamental group of B_A is the group associated to the incidence graph, see [Wes97], [CS08]. Two types of generators naturally appear: the *meridians* of the lines and the *cycles* related to the graph.

Definition 2.8. Let L be a line in \mathbb{CP}^2 , and $b \in \mathbb{CP}^2 \setminus \mathcal{A}$. A homotopy class $\alpha \in \pi_1(\mathbb{CP}^2 \setminus \mathcal{A}, b)$ is a *meridian* of L if α has a representative δ constructed as follows:

- there is a smooth complex analytic disc $\Delta \subset \mathbb{CP}^2$ transverse to L at a smooth point of \mathcal{A} and such that $\Delta \cap L = \{b'\} \subset L$, and pick out a point $b'' \in \partial \Delta$.
- there is a path a in $\mathbb{CP}^2 \setminus \mathcal{A}$ from b to $b'' \in \partial \Delta$;
- $\delta = a^{-1} \cdot \beta \cdot a$, where β is the closed path based in b' given by $\partial \Delta$ (in the positive direction).

Choose arbitrarily a line L_0 of the arrangement. Note that a meridian of L_0 is the product of the inverse of some meridians of the lines L_1, \dots, L_n , in E_A . Let \mathcal{P} be the set of singular points of the affine arrangement $\mathcal{A}^{\text{aff}} = \mathcal{A} \setminus L_0$. We assume that \mathcal{A} is ordered. In Sub-section 3.1, a particular order will be fixed.

Definition 2.9. A cycle of the incidence graph $\Gamma_{\mathcal{A}}$ is an element of $\pi_1(\Gamma_{\mathcal{A}}, v_{L_0})$.

Remark 2.10. The group $\pi_1(\Gamma_{\mathcal{A}}, v_{L_0})$ is a free group on $b_1(\Gamma_{\mathcal{A}})$ generators.

We construct a generating system \mathscr{E} of cycles of $\Gamma_{\mathcal{A}}$ as follows. Let \mathcal{T} be the maximal tree of $\Gamma_{\mathcal{A}}$ containing the following edges:

• e(L, P) for all $P \in L_0$, and $L \in \mathcal{A}$;

• $e(L_{\nu(P)}, P)$ for all $P \in \mathcal{P}$ and $\nu(P) = \min\{j \mid L_i \in \mathcal{A}_P\}.$

Remark 2.11. Up to the choice of an order on A, this maximal tree is uniquely determined.

An edge in $\Gamma_{\mathcal{A}} \setminus \mathcal{T}$ is of the form $e(L_j, P)$, with $P \in \mathcal{P}$ and $L_j \in \mathcal{A} \setminus L_0$. By definition of a maximal tree, there exists a unique path $\lambda_{P,j}$ in \mathcal{T} joining v_P and v_{L_j} . The unique cycle of $\Gamma_{\mathcal{A}}$ containing the three line-vertices v_{L_0} , $v_{L_{\nu(P)}}$ and v_{L_j} , and no other line-vertex, is denoted by:

$$\xi_{\nu(P),j} = \lambda_{P,j} \cup e(L_j, P).$$

Let \mathscr{E} be the set of cycles of Γ_A of the form $\xi_{s,t}$. To each $\xi_{s,t}$ in \mathscr{E} will correspond a cycle of $\pi_1(B_A, X_0)$ (where $X_0 \in \mathcal{N}_0$), that we denote $\mathfrak{e}_{s,t}$.

Notation 2.12. We denote $[a_1, \dots, a_m]$ the equality of all the cyclic permutations

$$a_1 \cdots a_m = a_2 \cdots a_m a_1 = \cdots = a_m a_1 \cdots a_{m-1}.$$

For $i=0,\cdots,n$, let α_i be a meridian of L_i contained in the boundary of a regular neighborhood of L_0 , and for $\xi_{s,t}\in\mathscr{E}$, let $\mathfrak{e}_{s,t}$ be a non trivial cycle contained in $\left(\bigcup_{v_P\in\xi_{s,t}}\mathcal{S}_P\right)\cup\left(\bigcup_{v_L\in\xi_{s,t}}\mathcal{N}_L\right)$, (it comes from the gluing over the edge $e(L_t,P)$ where P is $L_s\cap L_t$). We assume that for $(s,t)\neq(s',t')\Leftrightarrow\mathfrak{e}_{s,t}\cap\mathfrak{e}_{s',t'}=X_0$.

Proposition 2.13. Let α_i and $\mathfrak{e}_{s,t}$ be as previously defined. For any singular point $P = P_{i_1,\dots,i_m}$ with multiplicity m and $i_1 = \nu(P)$, let

$$\mathcal{R}_P = [\alpha_{i_m}^{c_{i_m}}, \cdots, \alpha_{i_2}^{c_{i_2}}, \alpha_{i_1}], \text{ where } c_{i_j} = \mathfrak{e}_{i_1, i_j} \text{ for all } j = 2, \cdots, m.$$

The fundamental group of the boundary manifold B_A admits the following presentation:

$$\pi_1(B_A, X_0) = \langle \alpha_0, \alpha_1, \cdots, \alpha_n, \mathfrak{e}_{s_1, t_1}, \cdots, \mathfrak{e}_{s_l, t_l} \mid \bigcup_{P \in \mathcal{P}} \mathcal{R}_P \rangle.$$

It is worth noticing that the $\mathfrak{e}_{s,t}$ are not uniquely defined (see details in the proof).

Proof. Consider $P \in \mathcal{Q}$. Assume that $P = P_{i_1, \dots, i_m}$. Let $y_{P, i_1}, \dots, y_{P, i_m}$ be the 'local' meridians of the line L_i in $\partial \mathbb{B}_P$. We have the following presentation of $\pi_1(\mathcal{S}_P)$:

$$\pi_1(\mathcal{S}_P) = \langle y_{P,i_1}, \cdots, y_{P,i_m} \mid [y_{P,i_m}, \cdots, y_{P,i_1}] \rangle.$$

Remark that, according with Definition 2.2, y_{P,i_j} is a meridian of T_{i_j} and a longitude is the product of the other y_{P,i_k} .

Consider $k \in \{0, \dots, n\}$. Let $Q \cap L_k = \{P_{k_1}, \dots, P_{k_l}\}$. Let g_{k,k_i} be the image of a meridian in F_k around P_{k_i} , viewed in $F_k \times \{1\} \subset \mathcal{N}_k$, and $\alpha_k \in \pi_1(\mathcal{N}_k)$ a meridian of L_k contained in a regular neighborhood of L_0 . We have the following presentation of $\pi_1(\mathcal{N}_k)$:

$$\pi_1(\mathcal{N}_k) = \langle g_{k,k_1}, \cdots, g_{k,k_l}, \alpha_k \mid \forall i \in \{1, \cdots, l\}, \ \alpha_k^{-1} \cdot g_{k,k_i} \cdot \alpha_k = g_{k,k_i} \rangle.$$

Remark that according with Definition 2.3, g_{k,k_i} is a longitude and α_k is a meridian of T_{P_i} .

In a first step, we only glue the \mathcal{N}_k 's and the \mathcal{S}_P 's over the edges of \mathcal{T} . To do this, we use Seifert-Van Kampen's Theorem, and we consider a contractible set Θ homeomorphic to \mathcal{T} and joining the base points of the \mathcal{N}_k 's and the \mathcal{S}_P 's. The fundamental group of $B_{\mathcal{A}}$ is compute relatively to Θ .

In a second step, we glue over the edges of $\Gamma_{\mathcal{A}} - \mathcal{T}$ (or equivalently the elements of \mathscr{E}). Then we use Seifert-Van Kampen's Theorem and HNN-extension; and we denote by $\mathfrak{e}_{s,t}$ the cycle coming from the glue due to the edge $e(L_t, P)$, with $P = L_s \cap L_t$.

Note that if $P_i \in L_j$, then the meridian α_j is identified with $y_{P_i,j}$ and $g_{j,i}$ with the product of generators of $\pi_1(S_{P_i})$ different of $y_{P_i,j}$. Then after a first simplification, we obtain the following presentation of the fundamental group of the boundary manifold:

$$\pi_1(B_A) = \langle \alpha_0, \alpha_1, \cdots, \alpha_n, \mathfrak{e}_{s_1, t_1}, \cdots, \mathfrak{e}_{s_l, t_l} \mid \bigcup_{P \in \mathcal{Q}} \mathcal{R}_P \rangle.$$

Remark that the presentation of $\pi_1(\mathcal{N}_0)$ implies that α_0 commutes with the $g_{0,i}$ and by identification with α_i , for $i \in \{1, \dots, n\}$. By construction of \mathcal{T} , the relators \mathcal{R}_P , for $P \in L_0$, are of the form:

$$[\alpha_{0_m},\alpha_{0_{m-1}},\cdots,\alpha_{0_2},\alpha_0].$$

Then they are all trivial.

Example 2.14. The fundamental group of the didactic example boundary manifold is:

$$<\alpha_0,\alpha_1,\alpha_2,\alpha_3,\alpha_4,\varepsilon_{1,2},\varepsilon_{1,3},\varepsilon_{1,4},\varepsilon_{2,3},\varepsilon_{3,4} \ \mid \ [\alpha_4^{\varepsilon_{1,4}},\alpha_2^{\varepsilon_{1,2}},\alpha_1], \ [\alpha_3^{\varepsilon_{1,3}},\alpha_1], \ [\alpha_3^{\varepsilon_{3,4}},\alpha_4], \ [\alpha_3^{\varepsilon_{2,3}},\alpha_2]>.$$

3. The complement

Let $E_{\mathcal{A}}$ be the complement of a tubular neighborhood of \mathcal{A} . As before, we choice arbitrarily a line $L_0 \in \mathcal{A}$, and let \mathbb{C}^2 be $\mathbb{CP}^2 - L_0$.

3.1. Braided wiring diagrams.

Consider a linear projection $\pi: \mathcal{C}^2 \to \mathcal{C}$, generic in the sense that:

- For all $i \in \{1, ..., n\}$, the restriction of $\pi_{|L_i|}$ is a homeomorphism.
- Each multiple point lie in a different fiber of π .

We suppose that the points $x_i = \pi(P_i)$ have distinct real parts, and that we can order the points of $\pi(\mathcal{P})$ by increasing real parts, so that $Re(x_1) < Re(x_2) \cdots < Re(x_k)$. A smooth path $\gamma : [0,1] \to \mathcal{C}$ emanating from x_0 with $Re(x_0) < Re(x_1)$, passing through x_1, \dots, x_k in order, and horizontal in a neighborhood of each x_i is said to be *admissible*.

Definition 3.1. The braided wiring diagram associated to an admissible path γ is defined by :

$$W_{\mathcal{A}} = \{(x, y) \in \mathcal{A} \mid \exists t \in [0, 1], \ p(x, y) = \gamma(t) \ \}.$$

The trace $\omega_i = W_A \cap L_i$ is called the *wire* associated to the line L_i .

Note that if \mathcal{A} is a real complexified arrangement, then $\gamma = [x_0 - \eta, x_k + \eta] \subset \mathbb{R}$; and $W_{\mathcal{A}} \simeq \mathcal{A} \cap \mathbb{R}^2$.

Remark 3.2.

- i) The braided wiring diagram depends on the path γ , and on the projection π .
- ii) The set of singular points \mathcal{P} is contained in $W_{\mathcal{A}}$.

We re-index the lines L_1, \dots, L_n such that:

$$I_i < I_j \iff i < j,$$

where $I_i = Im(L_i \cap \pi^{-1}(x_0))$. On the representation described bellow of the braided wiring diagram, this re-indexation implies that the lines are ordered at the left of the diagram from the top to bottom. This fix an order on \mathcal{A} .

Since the x coordinates of the points of W_A are parametrized by γ , the wiring diagram can be seen as a one dimensional object inside $\mathbb{R}^3 \simeq [0,1] \times \mathbb{C}$. Consider its image by a generic projection $\gamma([0,1]) \times \mathbb{C} \to \mathbb{R}^2$. If we take a plane projection of this diagram (assume, for example, that it is in the direction of the vector (0,0,1)-that is, in the direction of the imaginary axis of the fibre-), we obtain a planar graph. Observe that there are nodes corresponding to the image of actual nodes in the wiring diagram in \mathbb{R}^3 (that is, to a singular point of the arrangement). Other nodes appear from the projection of undergoing and overgoing branches of the wiring diagram in \mathbb{R}^3 . The two types of nodes are called by W. Arvola actual and virtual crossing.

If we represent the virtual crossings in the same way that they are represented as in the case of braid diagrams, we obtain a schematic representation of the wiring diagram as in Figure 3. From now on, we will refer to this representation as the wiring diagram itself. By genericity, we assume that two crossings (actual or virtual) do not lie on the same vertical line.

It is worth noticing that from the braided wiring diagram, one may extract the braid monodromy of \mathcal{A} , related to the generic projection π . The local equation of a multiple point is of the form $y^m - x^m$, where m is the multiplicity, and the corresponding local monodromy is a full twist in the braid group with m strands.

3.2. Fundamental group of the complement.

We recall briefly the method due to W. Arvola [Arv92] to obtain a presentation of the fundamental group of the complement from a braided wiring diagram W_A . The algorithm goes as follows: start from the left of the diagram, assigning a generator α_i to each strand. Then follow the diagram from the left to the right, assigning a new word to the strands each time going through a crossing. The rules for this new assignation are given in Figure 2, where the a_i 's are words in the α_i 's.

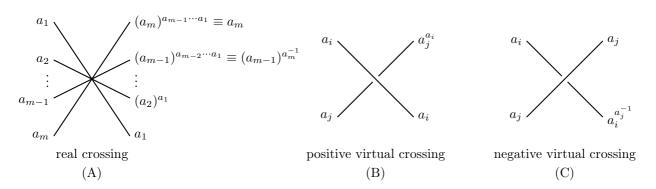


Figure 2. Computation of Arvola's words

The notation of Figure 2 is $a_i^{a_j} = a_j^{-1} a_i a_j$.

For each actual crossing P –that corresponds to a singular point of A–, suppose that the strands are labelled with the words a_1, \ldots, a_m with respect to their order in the diagram at this point P, from top to bottom, where $m = m_P$ is the multiplicity of P. Then the following relations are added to the presentation

$$R_P = [a_m, \dots, a_1] = \{a_m \cdots a_1 = a_1 a_m \cdots a_2 = \dots = a_{m-1} \cdots a_1 a_m\}.$$

They correspond to the action of a half-twist on the free group, whereas the action of a virtual crossing is given by the corresponding braid.

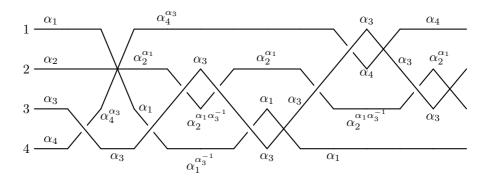


FIGURE 3. The braided wiring diagram of the affine part of the didactic example

Theorem 3.3 (Arvola [Arv92]). For i = 0, ..., n, let α_i be the meridians of the lines L_i . The fundamental group of the exterior of A admits the following presentation

$$\pi_1(E_{\mathcal{A}}) = <\alpha_1, \cdots, \alpha_n \mid \bigcup_P R_P>,$$

where P ranges over all the actual crossings of the wiring diagram W_A .

Example 3.4. The braided wiring diagram of the didactic example is pictured in Figure 3. Its fundamental group is:

$$<\alpha_1,\alpha_2,\alpha_3,\alpha_4 \mid [\alpha_4^{\alpha_3},\alpha_2,\alpha_1], [\alpha_3,\alpha_1], [\alpha_4,\alpha_3], [\alpha_3,\alpha_2^{\alpha_1}]>.$$

4. The inclusion map

The main result of the paper is a complete description of the map induced on the fundamental groups, by the inclusion of the boundary in the exterior of an arrangement A. The computation is done in two main steps.

Let $W_{\mathcal{A}}$ be the wiring diagram associated to the choice of a generic projection π and an admissible path γ . We start by choosing a generating system $\mathscr{E} = \{\xi_{s,t}\}$ of cycles of the incidence graph $\Gamma_{\mathcal{A}}$. These cycles can be directly seen in $W_{\mathcal{A}}$, since it contains all the singular points and the vertices of $\Gamma_{\mathcal{A}}$ can be identified with their corresponding wires between two singular points. Then, the first step is to "push" each cycle $\xi_{s,t}$ from $W_{\mathcal{A}}$ to the boundary manifold $B_{\mathcal{A}}$. The procedure is described in Section 4.1, and gives an explicit family $\{\varepsilon_{s,t}\}$ of $\pi_1(B_{\mathcal{A}})$, indexed by \mathscr{E} . This family, with the set of meridians of the lines, generates $\pi_1(B_{\mathcal{A}})$. The second step is to compute the images of these generators $\varepsilon_{s,t}$ by the inclusion map. We use an ad hoc Arvola's algorithm to make the computations directly from $W_{\mathcal{A}}$, see Section 4.2. Then the map is described in Theorem 4.3.

In Section 4.3, we examine the kernel of the map; this provides an exact sequence involving $\pi_1(B_A)$ and $\pi_1(E_A)$, see Theorem 4.4. We deduce in Section 4.4 a presentation of $\pi_1(E_A)$ where the generators of $\pi_1(B_A)$ appear explicitly. This presentation provides a complex whose homotopy type is the same that E_A , see Proposition 4.7.

4.1. Cycles of the boundary manifold.

We suppose that the admissible path γ emanates from x_0 and goes through x_1, \ldots, x_k , the images of the singular points of \mathcal{A} by π , ordered by their real parts. Let $\mathscr{E} = \{\xi_{s,t}\}$ be the generating set defined in Sub-section 2.3 of cycles of $\Gamma_{\mathcal{A}}$.

Each cycle $\xi_{s,t} \in \mathscr{E}$ is sent to $B_{\mathcal{A}}$ via $W_{\mathcal{A}}$, as follows. Let $X_0 = (x_0, y_0)$ be a point of \mathcal{N}_0 such that $x_0 = \gamma(0)$. The vertices of $\xi_{s,t}$ of the form v_{L_0} or v_P with $P \in L_0$ and the edges of the form $e(L_0, P)$, with $P \in L_0$, are all sent to the point X_0 . The edges $e(L_i, P)$, with $i \neq 0$ and $P \in L_0$, are sent to segments from X_0 to the points $L_i \cap \pi^{-1}(x_0)$. Then the remaining vertices of the form $v_L \in V_L(\mathcal{A})$ are sent to $L \cap \pi^{-1}(x_0)$. Let $\xi_{s,t}$ denote now the cycle of $W_{\mathcal{A}}$, relative to the left endpoints, where the vertices $v_P \in V_P(\mathcal{A})$ are identified with the singular points P, and the edges with their corresponding wire of $W_{\mathcal{A}}$.

A framed cycle in $B_{\mathcal{A}}$ is obtained as a perturbation of a cycle $\xi_{s,t}$ -viewed in $W_{\mathcal{A}}$ -. This cycle $\xi_{s,t}$ consists of four arcs. Two of them are segments in \mathcal{N}_0 , the two others are the parts in L_s and L_t , see Figure 5. The last two arcs goes through several actual crossings of $W_{\mathcal{A}}$ and can be viewed as a union of small arcs. Each of them is projected to $B_{\mathcal{A}}$ in the direction [0:i:0] and their images are glued together as follows. For each actual crossing P, modify γ slightly so that it makes a half circle of (small) radius η_P around $x = \pi(P)$ in the positive sense. Choose η_P so that the preimage of this half circle lies in $\mathcal{N}_i \cap \mathcal{S}_P \subset B_{\mathcal{A}}$ (also called T_P or T_{L_i} in Sub-section 2.2), where $i \in \{s,t\}$. See Figure 4(a). We avoid the intersection point $P: (x_P, y_P)$ of L_s and L_t as follows. Consider \S_P as a polydisc, and join the two end points with the union of the two segments joining these end points with the point of $\pi^{-1}(x_P - \eta_P) \cap \S_P$ having the smallest real part, see Figure 4(b). The class of the obtained cycle in $\pi_1(B_{\mathcal{A}}, X_0)$ denoted by $\varepsilon_{s,t}$ is a cycle in the computation of $\pi_1(B_{\mathcal{A}})$ done in Proposition 2.13 (i.e. we take $\mathfrak{e}_{s,t} = \varepsilon_{s,t}$).

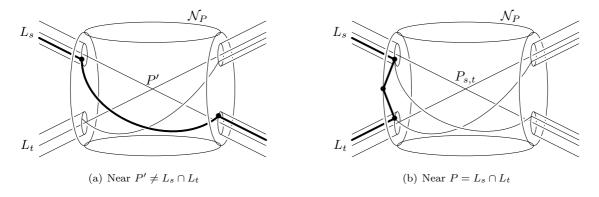


FIGURE 4. Construction of $\varepsilon_{s,t}$ near singular points.

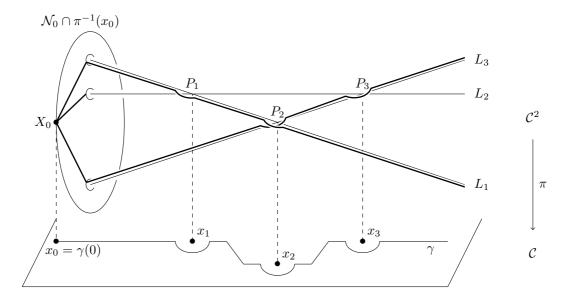


Figure 5. Construction of $\delta(\varepsilon)$

In order to compute the images of the framed cycles in the complement $E_{\mathcal{A}}$, we introduce geometric cycles $\mathcal{E}_{s,t}$, defined as parallel copies of the $\xi_{s,t}$'s. Indeed, let $\mathcal{E}_{s,t}$ in $\pi_1(B_{\mathcal{A}})$ be the image of $\xi_{s,t}$ by the projection in the direction [0:i:0]. Remark that the difference between $\varepsilon_{s,t}$ and $\mathcal{E}_{s,t}$ is local and takes place near the singular points. We also define the *unknotting map* by:

$$\delta: \left\{ \begin{array}{ccc} \pi_1(B_{\mathcal{A}}, X_0) & \longrightarrow & \pi_1(B_{\mathcal{A}}, X_0) \\ \alpha_i & \longmapsto & \alpha_i \\ \varepsilon_{s,t} & \longmapsto & \mathcal{E}_{s,t} \end{array} \right.$$

Let us define $\delta_{s,t}^l$ (resp. $\delta_{s,t}^r$) as the products over all actual crossings P of the arc L_s (resp. L_t) of $\xi_{s,t}$, different from $L_s \cap L_t$, of the following words:

Suppose that $P = L_{i_1} \cap \cdots \cap L_{i_m}$ where the order of the lines corresponds to Figure 6.

- If $P \in L_s$, let $h \in \{1, \dots, m\}$ be such that $i_h = s$, then P contributes to $\delta_{s,t}^l$ by:

$$\varepsilon_{i_1,i_h}^{-1} \left(\alpha_{i_1}^{-1} \left(\varepsilon_{i_1,i_2} \alpha_{i_2}^{-1} \varepsilon_{i_1,i_2}^{-1} \right) \cdots \left(\varepsilon_{i_1,i_{h-1}} \alpha_{i_{h-1}}^{-1} \varepsilon_{i_1,i_{h-1}}^{-1} \right) \right) \varepsilon_{i_1,i_h},$$

- If $P \in L_t$, let $h \in \{1, \dots, m\}$ be such that $i_h = t$, then P contributes to $\delta_{s,t}^r$ by:

$$\varepsilon_{i_1,i_h}^{-1}\left(\left(\varepsilon_{i_1,i_{h-1}}\alpha_{i_{h-1}}\varepsilon_{i_1,i_{h-1}}^{-1}\right)\cdots\left(\varepsilon_{i_1,i_2}\alpha_{i_2}\varepsilon_{i_1,i_2}^{-1}\right)\alpha_{i_1}\right)\varepsilon_{i_1,i_h}.$$

Proposition 4.1. The image of a framed cycle by the unknotting map δ is:

$$\delta(\varepsilon_{s,t}) = \mathcal{E}_{s,t} = \delta_{s,t}^l \ \varepsilon_{s,t} \ \delta_{s,t}^r.$$

Proof. The contribution of P is induced by the action of a half-twist, given by the pre-image by γ of the half circle around each $x = \pi(P)$, in the positive sense. We obtain the description of $\delta_{s,t}^l$ and $\delta_{s,t}^r$ above, and then $\varepsilon_{s,t} = \left(\delta_{s,t}^l\right)^{-1} \mathcal{E}_{s,t} \left(\delta_{s,t}^r\right)^{-1}$.

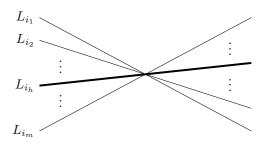


Figure 6. Indexation of a crossing

Example 4.2. The images of the $\varepsilon_{s,t}$ of the didactic example by the unknotting map are:

$$\begin{split} \delta(\varepsilon_{1,2}) &= \varepsilon_{1,2}, \\ \delta(\varepsilon_{1,3}) &= \varepsilon_{1,3}, \\ \delta(\varepsilon_{3,4}) &= (\varepsilon_{1,3}^{-1}\alpha_{1}^{-1}\varepsilon_{1,3})\varepsilon_{3,4}(\varepsilon_{1,4}^{-1}(\alpha_{1}\varepsilon_{1,2}\alpha_{2}\varepsilon_{1,2}^{-1})\varepsilon_{1,4}). \end{split}$$

$$\delta(\varepsilon_{1,4}) &= \varepsilon_{1,4}, \\ \delta(\varepsilon_{2,3}) &= (\varepsilon_{1,2}^{-1}\alpha_{1}^{-1}\varepsilon_{1,2})\varepsilon_{2,3}(\varepsilon_{1,3}^{-1}\alpha_{1}\varepsilon_{1,3}), \\ \delta(\varepsilon_{3,4}) &= (\varepsilon_{1,3}^{-1}\alpha_{1}^{-1}\varepsilon_{1,3})\varepsilon_{3,4}(\varepsilon_{1,4}^{-1}(\alpha_{1}\varepsilon_{1,2}\alpha_{2}\varepsilon_{1,2}^{-1})\varepsilon_{1,4}). \end{split}$$

4.2. **Inclusion map.** Geometric cycles were constructed by taking parallel copies of cycles of $\Gamma_{\mathcal{A}}$, via $W_{\mathcal{A}}$, to the boundary manifold $B_{\mathcal{A}}$. Their image in $E_{\mathcal{A}}$ can then be computed directly from $W_{\mathcal{A}}$.

Let $\xi_{s,t}$ be a cycle of W_A , relative to the left endpoints. An *over arc* ς is an arc of W_A that goes over $\xi_{s,t}$ through a virtual crossing. Denote $\operatorname{sgn}(\varsigma) \in \{\pm 1\}$ the sign of the crossing. It is positive if the orientations of ς and $\xi_{s,t}$ (in this order) at the crossing form a positive base, and is negative otherwise.

Let $S_{\xi_{s,t}}$ be the set of over arcs of $\xi_{s,t}$ –oriented from left to right–. The element $\mu_{s,t}$ is defined by:

$$\mu_{s,t} = \prod_{\varsigma \in S_{\xi_{s,t}}} a_{\varsigma}^{\operatorname{sgn}(\varsigma)},$$

where a_{ς} is the word associate to the arc ς by the Arvola's algorithm (see Subsection 3.2), and the order in the product respects the order of the virtual crossings in the cycle $\xi_{s,t}$. Note that $\mu_{s,t}$ is a product of conjugates of meridians.

Theorem 4.3. For i = 0, ..., n, let α_i be the meridians of the lines and let $\{\varepsilon_{s,t}\}$ be a set of cycles indexed by a generating system \mathscr{E} of cycles of the incidence graph $\Gamma_{\mathcal{A}}$. Then the fundamental group of $B_{\mathcal{A}}$ is generated by $\{\alpha_0, ..., \alpha_n, \varepsilon_{s_1,t_1}, ..., \varepsilon_{s_l,t_l}\}$, and the map $i_* : \pi_1(B_{\mathcal{A}}) \to \pi_1(E_{\mathcal{A}})$ induced by the inclusion is described as follows:

$$i_*: \left\{ \begin{array}{ccc} \alpha_i & \longmapsto & \alpha_i, \\ \varepsilon_{s,t} & \longmapsto & \left(\delta_{s,t}^l\right)^{-1} \mu_{s,t} \left(\delta_{s,t}^r\right)^{-1}, \end{array} \right.$$

It is worth noticing that by a recursive argument on the set of $\varepsilon_{s,t}$, the words $\left(\delta_{s,t}^l\right)^{-1}\mu_{s,t}\left(\delta_{s,t}^r\right)^{-1}$ are products of conjugates of the meridians α_1,\ldots,α_n .

Proof. Since $B_{\mathcal{A}} \subset E_{\mathcal{A}}$, then a class in $\pi_1(B_{\mathcal{A}})$ can be viewed as a class in $\pi_1(E_{\mathcal{A}})$, and the both are denoted in the same way.

By Proposition 4.1, each class $\delta_{s,t}^l \varepsilon_{s,t} \delta_{s,t}^r$ in $\pi_1(B_A)$ can be represented by a geometric cycle $\mathcal{E}_{s,t}$, obtained as a parallel copy of $\xi_{s,t}$ from W_A to B_A . Consider a 2-cell homotopic to a disc with $\operatorname{card}(S_{\xi_{s,t}})$ holes. Then glue the boundary of the disc to $\mathcal{E}_{s,t}$ and the other boundary components to the meridians of over arcs $\varsigma \in S_{\xi_{s,t}}$.

As the 2-cell is in $E_{\mathcal{A}}$, then, in the exterior, $\mathcal{E}_{s,t}$ can be retracted to the product $\mu_{s,t}$ of the a_{ς} , with $\varsigma \in S_{\xi_{s,t}}$. It follows that in $\pi_1(E_{\mathcal{A}})$, $\delta^l_{s,t}\varepsilon_{s,t}\delta^r_{s,t} = \mu_{s,t}$.

4.3. Exact sequence.

Theorem 4.4. The following sequence is exact

$$0 \longrightarrow K \xrightarrow{\phi} \pi_1(B_{\mathcal{A}}) \xrightarrow{i_*} \pi_1(E_{\mathcal{A}}) \longrightarrow 0,$$

where K is the normal subgroup of $\pi_1(B_A)$ generated by the elements of the form $\delta_{s,t}^l \varepsilon_{s,t} \delta_{s,t}^r \mu_{s,t}^{-1}$, and the product $\alpha_0 \cdots \alpha_n$.

Proof. By Theorem 4.3, the map i_* is onto and K is included in $\ker(i_*)$. It remains to show that the relations induced by the images $i_*(\varepsilon_{s,t})$ are enough to determine a presentation of $\pi_1(E_A)$. We compare these relations to those coming from braid monodromy and Zariski-Van Kampen's method, see [Lib86] for example.

Let $P = L_{i_1} \cap \cdots \cap L_{i_m}$ (as in Figure 6), be a singular point of \mathcal{A} , with $i_1 = \nu(P)$. Consider a small ball in \mathbb{P}^2 with center P and a local base point b in its boundary sphere. Let λ be a path from X_0 to b, and let y_j be the (local) meridian of L_j with base b, for $j = 1, \ldots, m$. The path λ can be chosen in such a way that Zariski-Van Kampen's relations associated to P are:

$$[y_{i,i_m}^{\lambda},\cdots,y_{i,i_1}^{\lambda}].$$

We can assume that b is a point of $\varepsilon_{i_1,j}$, for all $j=i_2,\cdots,i_m$. Then $\varepsilon_{i_1,j}=\beta_j^{-1}\beta_{i_1}$ where β_{i_1} goes from X_0 to b, and β_j^{-1} from b to X_0 . We get

$$\begin{split} [\alpha_{i_{m}}^{\varepsilon_{i_{1},i_{m}}},\cdots,\alpha_{i_{2}}^{\varepsilon_{i_{1},i_{2}}},\alpha_{i_{1}}] &\iff [\alpha_{i_{m}}^{\beta_{i_{m}}^{-1}\beta_{i_{1}}},\cdots,\alpha_{i_{2}}^{\beta_{i_{2}}^{-1}\beta_{i_{1}}},\alpha_{i_{1}}^{\beta_{i_{1}}^{-1}\beta_{i_{1}}}], \\ &\Leftrightarrow [\alpha_{i_{m}}^{\beta_{i_{m}}^{-1}},\cdots,\alpha_{i_{2}}^{\beta_{i_{2}}^{-1}},\alpha_{i_{1}}^{\beta_{i_{1}}^{-1}}]^{\beta_{i_{1}}}, \\ &\Leftrightarrow [\alpha_{i_{m}}^{\beta_{i_{m}}^{-1}},\cdots,\alpha_{i_{2}}^{\beta_{i_{2}}^{-1}},\alpha_{i_{1}}^{\beta_{i_{1}}^{-1}}], \\ &\Leftrightarrow [\alpha_{i_{m}}^{\beta_{i_{m}}^{-1}},\cdots,\alpha_{i_{2}}^{\beta_{i_{2}}^{-1}},\alpha_{i_{1}}^{\beta_{i_{1}}^{-1}}]^{\lambda}. \end{split}$$

Note that during this computation, the base point may have changed, but the first and the last relations are based in X_0 . Since $\alpha_j^{\beta_j^{-1}} = y_{i,j}$, for all $j = i_1, \dots, i_m$, then:

$$[\alpha_{i_m}^{\varepsilon_{i_1,i_m}}, \cdots, \alpha_{i_2}^{\varepsilon_{i_1,i_2}}, \alpha_{i_1}] \Leftrightarrow [y_{i_m}, \cdots, y_{i_2}, y_{i_1}]^{\lambda},$$

$$\Leftrightarrow [y_{i_m}^{\lambda}, \cdots, y_{i_2}^{\lambda}, y_{i_1}^{\lambda}].$$

4.4. Homotopy type of the complement. From Theorem 4.3, we obtain a presentation of the fundamental group of $\pi_1(E_A)$.

Corollary 4.5. For i = 1, ..., n, let α_i be the meridians of the lines L_i . For any singular point $P = L_{i_1} \cap L_{i_2} \cap \cdots \cap L_{i_m}$ with $i_1 = \nu(P)$, let

$$\mathcal{R}_{P} = \left[\alpha_{i_{m}}^{c_{i_{m}}}, \cdots, \alpha_{i_{2}}^{c_{i_{2}}}, \alpha_{i_{1}}\right], \text{ where } c_{i_{j}} = \left(\delta_{i_{1}, i_{j}}^{l}\right)^{-1} \mu_{i_{1}, i_{j}} \left(\delta_{i_{1}, i_{j}}^{r}\right)^{-1} \text{ for all } j = 2, \cdots, m.$$

The fundamental group of E_A admits the following presentation:

$$\pi_1(E_{\mathcal{A}}) = \langle \alpha_1, \cdots, \alpha_n \mid \bigcup_{P \in \mathcal{P}} \mathcal{R}_P \rangle.$$

Proof. For each $\varepsilon_{s,t}$, let $r_{s,t}$ be the relation $\varepsilon_{s,t} = \left(\delta_{s,t}^l\right)^{-1} \mu_{s,t} \left(\delta_{s,t}^r\right)^{-1}$, and for each point $P \in \mathcal{P}$ (with $P = L_{i_1} \cap \cdots \cap L_{i_m}$ and $i_1 = \nu(P)$), we define the relation $\mathcal{R}'_P : \left[\alpha_{i_m}^{\varepsilon_{i_1,i_m}}, \cdots, \alpha_{i_2}^{\varepsilon_{i_1,i_2}}, \alpha_{i_1}\right]$. Then, Theorem 4.4 implies that we have the following presentation:

$$\pi_1(E_{\mathcal{A}}) = \langle \alpha_0, \alpha_1, \cdots, \alpha_n, \varepsilon_{s_1, t_1}, \cdots, \varepsilon_{s_l, t_l} \mid \bigcup_{P \in \mathcal{P}} \mathcal{R}'_P, \bigcup_{i=1}^l r_{s_i, t_i}, \alpha_0 \cdots \alpha_n \rangle.$$

Consider the total order on the set $\{\varepsilon_{s,t}\}$: $(\varepsilon_{s,t} < \varepsilon_{s',t'}) \Leftrightarrow (s \leq s' \text{ and } t < t')$. By construction, $\delta_{s,t}^l$ and $\delta_{s,t}^r$ depend on $\varepsilon_{s',t'}$ if and only if $\varepsilon_{s',t'} < \varepsilon_{s,t}$. Since $\mu_{s,t}$ is a product of meridians, then the smallest $\varepsilon_{s,t}$ is a product of meridians. And by induction, the relation $r_{s,t}$ expresses any $\varepsilon_{s,t}$ as a product of α_i .

Finally, using the relation $\alpha_0, \dots, \alpha_n = 1$, the meridian α_0 can be removed from the set of generators of $\pi_1(E_A)$. Indeed no other relation contains α_0 .

Example 4.6. The presentation of the fundamental group of the didactic example is:

$$<\alpha_1,\alpha_2,\alpha_3,\alpha_4 \mid [\alpha_4^{\alpha_3^{-1}},\alpha_2,\alpha_1], [\alpha_3,\alpha_1], [\alpha_3^{\alpha_1\alpha_2^{-1}\alpha_1^{-1}},\alpha_4], [\alpha_3^{\alpha_1\alpha_4^{-1}},\alpha_2]>$$

Proposition 4.7. The 2-complex modeled on the minimal presentation given in Corollary 4.5 is homotopy equivalent to E_A .

Proof. The proof of Theorem 4.4 shows in particular that the relations of the presentation in Corollary 4.5 are equivalent to Zariski-Van Kampen's relations, based on the braid monodromy. It is shown in [Lib86] that the 2-complex modeled on a minimal presentation equivalent to Zariski-Van Kampen's presentation is homotopy equivalent to E_A .

5. The example of positive MacLane line arrangement

In this section, we illustrate Theorem 4.3 with an arrangement Q^+ introduced by S. MacLane, given by the following equations

$$\begin{array}{lll} L_0 = \{z=0\}\,; & L_1 = \{z-x=0\}\,; & L_2 = \{x=0\}\,; & L_3 = \{y=0\}\,; \\ L_4 = \left\{z+\omega^2x+\omega y=0\right\}; & L_5 = \{y-x=0\}\,; & L_6 = \left\{z-x-\omega^2y=0\right\}; & L_7 = \{z+\omega y=0\}\,, \end{array}$$

where $\omega = \exp(\frac{2i\pi}{3})$ is a primitive root of unity of order 3.

The incidence graph Γ of Q^+ is given in Figure 7.

It is worth mentionning that Q^+ is one of the only two topological realisations of this combinatorial data by an arrangement in \mathbb{P}^2 . The other realisation Q^- corresponds to $\omega = \exp(\frac{-2i\pi}{3})$. These two arrangements do not admit real equations.

Generating set of cycles of Γ_{Q^+} .

Consider the maximal tree \mathcal{T} in Γ_{Q^+} indicated with thick lines in Figure 7. Let \mathscr{E} be the generating system of cycles induced by \mathcal{T} (it is in one-to-one correspondance with the dotted lines in Figure 7):

$$\mathscr{E} = \left\{ \xi_{2,3}, \xi_{2,5}, \xi_{2,4}, \xi_{2,7}, \xi_{2,6}, \xi_{4,5}, \xi_{3,6}, \xi_{3,7}, \xi_{1,5}, \xi_{1,7}, \xi_{1,3}, \xi_{1,4}, \xi_{1,6} \right\}.$$

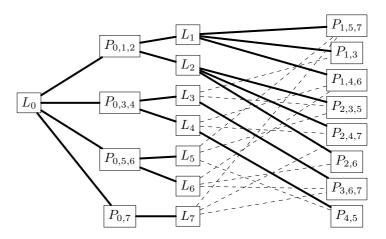


FIGURE 7. Incidence graph of MacLane's arrangement Q^+

Group of the boundary manifold.

By Section 4.1, the images $\varepsilon_{s,t}$ of the cycles $\xi_{s,t}$ in B_{Q^+} provide a family of cycles in $\pi_1(B_{Q^+})$. Proposition 2.13 applies to this explicit family, and $\pi_1(B_{Q^+})$ admits a presentation with generators:

$$\{\alpha_0,\alpha_1,\alpha_2,\alpha_3,\alpha_4,\alpha_5,\alpha_6,\alpha_7\} \cup \{\mathfrak{e}_{2,3},\mathfrak{e}_{2,5},\mathfrak{e}_{2,4},\mathfrak{e}_{2,7},\mathfrak{e}_{2,6},\mathfrak{e}_{4,5},\mathfrak{e}_{3,6},\mathfrak{e}_{3,7},\mathfrak{e}_{1,5},\mathfrak{e}_{1,7},\mathfrak{e}_{1,3},\mathfrak{e}_{1,4},\mathfrak{e}_{1,6}\},$$

and relations:

$$[\alpha_7^{\mathfrak{e}_{1,7}}, \alpha_5^{\mathfrak{e}_{1,5}}, \alpha_1], [\alpha_3^{\mathfrak{e}_{1,3}}, \alpha_1], [\alpha_6^{\mathfrak{e}_{1,6}}, \alpha_4^{\mathfrak{e}_{1,4}}, \alpha_1], [\alpha_5^{\mathfrak{e}_{2,5}}, \alpha_3^{\mathfrak{e}_{2,3}}, \alpha_2], [\alpha_7^{\mathfrak{e}_{2,7}}, \alpha_4^{\mathfrak{e}_{2,4}}, \alpha_2], [\alpha_6^{\mathfrak{e}_{2,6}}, \alpha_2], [\alpha_7^{\mathfrak{e}_{3,7}}, \alpha_6^{\mathfrak{e}_{3,6}}, \alpha_3], [\alpha_5^{\mathfrak{e}_{4,5}}, \alpha_4].$$

Geometric cycles and unknotting map.

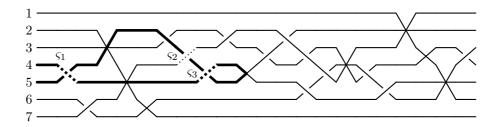


FIGURE 8. Wiring diagram of positive MacLane's arrangement

Let W_{Q^+} be the braided wiring diagram of Q^+ given in Figure 8. Note that W_{Q^+} differs from the wiring diagram considered in [CS08] by an axial symmetry and a local move on the wires corresponding to L_3, L_5, L_7 .

The diagram W_{Q^+} is used to compute the unknotting map δ , and the images of the cycles ε in terms of geometric cycles, see Proposition 4.1. The thick lines in Figure 8 represent the cycle $\xi_{4,5}$, divided into two arcs of L_4 and L_5 .

- The first arc L_4 meets the triple point $v_{P_{2,4,7}}$. This gives $\delta_{4,5}^l = \varepsilon_{2,4}^{-1} \alpha_2^{-1} \varepsilon_{2,4}$.
- The second arc L_5 meets $v_{P_{2,3,5}}$, and $\delta^r_{4,5} = \varepsilon_{2,5}^{-1}(\varepsilon_{2,3}\alpha_3\varepsilon_{2,3}^{-1})\alpha_2\varepsilon_{2,5}$.

This implies that

$$\delta(\varepsilon_{4.5}) = \left(\varepsilon_{2.4}^{-1}\alpha_2^{-1}\varepsilon_{2.4}\right) \cdot \varepsilon_{4.5} \cdot \left[\varepsilon_{2.5}^{-1}\left(\varepsilon_{2.3}\alpha_3\varepsilon_{2.3}^{-1}\right)\alpha_2\varepsilon_{2.5}\right].$$

Similarly, one computes:

$$\begin{split} &\delta(\varepsilon_{2,3})=\varepsilon_{2,3},\\ &\delta(\varepsilon_{2,5})=\varepsilon_{2,5},\\ &\delta(\varepsilon_{2,4})=\varepsilon_{2,4},\\ &\delta(\varepsilon_{2,7})=\varepsilon_{2,7},\\ &\delta(\varepsilon_{2,6})=\varepsilon_{2,6},\\ &\delta(\varepsilon_{4,5})=\left(\varepsilon_{2,4}^{-1}\alpha_{2}^{-1}\varepsilon_{2,4}\right)\cdot\varepsilon_{4,5}\cdot\left[\varepsilon_{2,5}^{-1}\left(\varepsilon_{2,3}\alpha_{3}\varepsilon_{2,3}^{-1}\right)\alpha_{2}\varepsilon_{2,5}\right]\\ &\delta(\varepsilon_{3,6})=\left(\varepsilon_{2,3}^{-1}\alpha_{2}^{-1}\varepsilon_{2,3}\right)\cdot\varepsilon_{3,6}\cdot\left(\varepsilon_{2,6}^{-1}\alpha_{2}\varepsilon_{2,6}\right)\\ &\delta(\varepsilon_{3,7})=\left(\varepsilon_{2,3}^{-1}\alpha_{2}^{-1}\varepsilon_{2,3}\right)\cdot\varepsilon_{3,7}\cdot\left[\varepsilon_{2,7}^{-1}\left(\varepsilon_{2,4}\alpha_{4}\varepsilon_{2,4}^{-1}\right)\alpha_{2}\varepsilon_{2,7}\right]\\ &\delta(\varepsilon_{1,5})=\varepsilon_{1,5}\cdot\left[\left(\varepsilon_{4,5}^{-1}\alpha_{4}\varepsilon_{4,5}\right)\left(\varepsilon_{2,5}^{-1}\left(\varepsilon_{2,3}\alpha_{3}\varepsilon_{2,3}\right)^{-1}\alpha_{2}\varepsilon_{2,5}\right)\right]\\ &\delta(\varepsilon_{1,7})=\varepsilon_{1,7}\cdot\left[\left(\varepsilon_{3,7}^{-1}\left(\varepsilon_{3,6}\alpha_{6}\varepsilon_{3,6}^{-1}\right)\alpha_{3}\varepsilon_{3,7}\right)\left(\varepsilon_{2,7}^{-1}\left(\varepsilon_{2,4}\alpha_{4}\varepsilon_{2,4}^{-1}\right)\alpha_{2}\varepsilon_{2,7}\right)\right]\\ &\delta(\varepsilon_{1,3})=\varepsilon_{1,3}\cdot\left(\varepsilon_{2,3}^{-1}\alpha_{2}\varepsilon_{2,3}\right)\\ &\delta(\varepsilon_{1,4})=\varepsilon_{1,4}\cdot\left(\varepsilon_{2,4}^{-1}\alpha_{2}\varepsilon_{2,4}\right)\\ &\delta(\varepsilon_{1,6})=\varepsilon_{1,6}\cdot\left[\left(\varepsilon_{3,6}^{-1}\alpha_{3}\varepsilon_{3,6}\right)\left(\varepsilon_{2,6}^{-1}\alpha_{2}\varepsilon_{2,6}\right)\right] \end{split}$$

Retractions of geometric cycles.

We now compute the family of $\mu_{s,t}$, required to obtain the inclusion map, see Section 4.2. The arcs of the wiring diagram W_{Q^+} are labelled by the algorithm of W. Arvola, see Section 3.2.

The case of $\mu_{4,5}$ is drawn in thick in Figure 8. The over arcs ς_1 , ς_2 and ς_3 are dotted in Figure 8. Arvola's labellings of these arcs are respectively: $a_{\varsigma_1} = \alpha_4$, $a_{\varsigma_2} = \alpha_7$ and $a_{\varsigma_3} = \alpha_7^{-1} \alpha_4 \alpha_7$. Furthermore, $\operatorname{sgn}(\varsigma_1) = -1$, $\operatorname{sgn}(\varsigma_2) = 1$ and $\operatorname{sgn}(\varsigma_3) = 1$. We obtain $\mu_{4,5} = (\alpha_7^{-1} \alpha_4 \alpha_7) \alpha_7 \alpha_4^{-1}$, which gives

$$\mu_{4,5} = (\alpha_7^{-1} \alpha_4 \alpha_7) \cdot \alpha_7 \cdot \alpha_4^{-1}.$$

Similarly:

$$\begin{split} &\mu_{2,3}=1,\\ &\mu_{2,5}=-\alpha_4,\\ &\mu_{2,4}=1,\\ &\mu_{2,7}=1,\\ &\mu_{2,6}=\alpha_7,\\ &\mu_{4,5}=\left(\alpha_7^{-1}\alpha_4\alpha_7\right)\,\cdot\,\alpha_7\,\cdot\,\alpha_4^{-1},\\ &\mu_{3,6}=\left[\left(\alpha_4^{-1}\alpha_5\alpha_4\right)\left(\alpha_7^{-1}\right)\left(\alpha_7^{-1}\alpha_4\alpha_7^2\alpha_4^{-1}\ \alpha_5^{-1}\ \alpha_4\alpha_7^{-2}\alpha_4^{-1}\alpha_7\right)\left(\alpha_7\right)\right]\,\cdot\,\left[\left(\alpha_7^{-1}\right)\left(\alpha_7^{-1}\alpha_4^{-1}\alpha_7\right)\left(\alpha_7\right)\right],\\ &\mu_{3,7}=\left[\left(\alpha_4^{-1}\alpha_5\alpha_4\right)\left(\alpha_7^{-1}\right)\left(\alpha_7^{-1}\alpha_4\alpha_7^2\alpha_4^{-1}\ \alpha_5^{-1}\ \alpha_4\alpha_7^{-2}\alpha_4^{-1}\alpha_7\right)\left(\alpha_7\right)\right],\\ &\mu_{1,5}=\left(\alpha_7^{-1}\right)\left(\alpha_7^{-1}\alpha_4\alpha_7\right)\left(\alpha_7\right)\left(\alpha_4^{-1}\right), \end{split}$$

$$\begin{split} &\mu_{1,7} = 1, \\ &\mu_{1,3} = \left(\alpha_7^{-1} \alpha_4^{-1} \alpha_7^2 \ \alpha_6^{-1} \ \alpha_7^{-2} \alpha_4 \alpha_7\right) \left(\alpha_7^{-1}\right) \left(\alpha_7^{-1} \alpha_4 \alpha_7^2 \alpha_4^{-1} \ \alpha_5 \ \alpha_4 \alpha_7^{-2} \alpha_4^{-1} \alpha_7\right) \left(\alpha_7\right) \left(\alpha_4^{-1} \alpha_5^{-1} \alpha_4\right), \\ &\mu_{1,4} = 1, \\ &\mu_{1,6} = \left(\alpha_7^{-1} \alpha_4 \alpha_7\right) \left(\alpha_7^{-1}\right) \left(\alpha_7^{-1} \alpha_4^{-1} \alpha_7\right) \left(\alpha_7\right). \end{split}$$

Images in the group of the complement.

Following Theorem 4.3, we can compute $i_*: \pi_1(B_{Q^+}) \to \pi_1(E_{Q^+})$. The computations above describe the relations induced by the images of the cycles ε in $\pi_1(E_{Q^+})$. By the previous computations, $\varepsilon_{2,3}, \varepsilon_{2,4}, \varepsilon_{2,7}$ are equal to 1 (i.e. they are contractible in E_{Q^+}). They are relations $r_{2,3}$, $r_{2,4}$ and $r_{2,7}$. Without additional computation, we obtain:

$$r_{2,5}: \varepsilon_{2,5} = \alpha_4^{-1}, \qquad r_{2,6}: \varepsilon_{2,6} = \alpha_7.$$

The case of $r_{4.5}$:

$$r_{4,5}: (\varepsilon_{2,4}^{-1}\alpha_2^{-1}\varepsilon_{2,4}) \cdot \varepsilon_{4,5} \cdot [\varepsilon_{2,5}^{-1}(\varepsilon_{2,3}\alpha_3\varepsilon_{2,3}^{-1})\alpha_2\varepsilon_{2,5}] = (\alpha_7^{-1}\alpha_4\alpha_7) \cdot \alpha_7 \cdot \alpha_4^{-1}$$

Then using $r_{2,4}$, $r_{2,5}$ and $r_{2,3}$, we obtain that:

$$r_{4,5}$$
 : $\varepsilon_{4,5} = (\alpha_2)$. $((\alpha_7^{-1}\alpha_4\alpha_7)$. α_7 . $\alpha_4^{-1})$. $(\alpha_4\alpha_2^{-1}\alpha_3^{-1}\alpha_4^{-1})$.

The others relations can be computed by the same way, and from the proof of Corollary 4.5, we obtain:

Property 5.1. The fundamental group of E_{Q^+} admits the following presentation:

$$\pi_{1}(E_{Q^{+}}) = \langle \alpha_{1}, \alpha_{2}, \alpha_{3}, \alpha_{4}, \alpha_{5}, \alpha_{6}, \alpha_{7},$$

$$\varepsilon_{2,3}, \varepsilon_{2,5}, \varepsilon_{2,4}, \varepsilon_{2,7}, \varepsilon_{2,6}, \varepsilon_{4,5}, \varepsilon_{3,6}, \varepsilon_{3,7}, \varepsilon_{1,5}, \varepsilon_{1,7}, \varepsilon_{1,3}, \varepsilon_{1,4}, \varepsilon_{1,6} \mid$$

$$r_{2,3}, r_{2,5}, r_{2,4}, r_{2,7}, r_{2,6}, r_{4,5}, r_{3,6}, r_{3,7}, r_{1,5}, r_{1,7}, r_{1,3}, r_{1,4}, r_{1,6},$$

$$[\alpha_{7}^{\varepsilon_{1,7}}, \alpha_{5}^{\varepsilon_{1,5}}, \alpha_{1}], [\alpha_{3}^{\varepsilon_{1,3}}, \alpha_{1}], [\alpha_{6}^{\varepsilon_{1,6}}, \alpha_{4}^{\varepsilon_{1,4}}, \alpha_{1}], [\alpha_{5}^{\varepsilon_{2,5}}, \alpha_{3}^{\varepsilon_{2,3}}, \alpha_{2}],$$

$$[\alpha_{7}^{\varepsilon_{2,7}}, \alpha_{4}^{\varepsilon_{2,4}}, \alpha_{2}], [\alpha_{6}^{\varepsilon_{2,6}}, \alpha_{2}], [\alpha_{7}^{\varepsilon_{3,7}}, \alpha_{6}^{\varepsilon_{3,6}}, \alpha_{3}], [\alpha_{5}^{\varepsilon_{4,5}}, \alpha_{4}], \alpha_{0} \cdots \alpha_{n} \rangle.$$
6. SIMPLIFICATION

In the construction of the boundary manifold (see Sub-section 2.2), the cycle $\varepsilon_{s,t}$ appear as cycles in HNN-extension. Then the choice of such cycle is arbitrary. In Section 4, the cycles $\varepsilon_{s,t}$ correspond to the injection of $\Gamma_{\mathcal{A}}$ in $B_{\mathcal{A}}$ (i.e. the framed cycles). But we also consider the geometrical cycles defined from the projection of $W_{\mathcal{A}}$ in $B_{\mathcal{A}}$ (i.e. the $\delta(\varepsilon_{s,t})$, noted $\mathcal{E}_{s,t}$). The construction of this geometric cycles allows to consider them as cycles for the HNN-extension too (i.e. in Proposition 2.13, $\mathfrak{e}_{s,t} = \mathcal{E}_{s,t}$). With this presentation of $\pi_1(B_{\mathcal{A}})$, we obtain a simpler version of Theorem 4.3:

Theorem 6.1. For i = 0, ..., n, let α_i be the meridians of the lines and let $\{\mathcal{E}_{s,t}\}$ be a set of cycles indexed by a generating system \mathcal{E} of cycles of the incidence graph $\Gamma_{\mathcal{A}}$. Then the fundamental group of $B_{\mathcal{A}}$ is generated by $\{\alpha_1, ..., \alpha_n, \mathcal{E}_{s_1,t_1}, ..., \mathcal{E}_{s_l,t_l}\}$, and the map $i_* : \pi_1(B_{\mathcal{A}}) \to \pi_1(E_{\mathcal{A}})$ induced by the inclusion is described as follows:

$$i_*: \left\{ \begin{array}{ccc} \alpha_i & \longmapsto & \alpha_i, \\ \mathcal{E}_{s,t} & \longmapsto & \mu_{s,t}, \end{array} \right.$$

Then we can also simplify the corollary of Theorem 4.3, and then:

Corollary 6.2. For i = 1, ..., n, let α_i be the meridians of the lines L_i . For any singular point $P = L_{i_1} \cap L_{i_2} \cap \cdots \cap L_{i_m}$ with $i_1 = \nu(P)$, let

$$\mathcal{R}_P = [\alpha_{i_m}^{\mu_{i_1,i_m}}, \cdots, \alpha_{i_2}^{\mu_{i_1,i_2}}, \alpha_{i_1}].$$

The fundamental group of E_A admits the following presentation:

$$\pi_1(E_{\mathcal{A}}) = \langle \alpha_1, \cdots, \alpha_n \mid \bigcup_{P \in \mathcal{P}} \mathcal{R}_P \rangle.$$

Remark 6.3. In fact, Theorem 6.1 is useful for Corollary 6.2. Because we do not control the position of the cycles $\mathcal{E}_{s,t}$ relative to the arrangement. In contrast to the cycles $\mathcal{E}_{s,t}$ of Theorem 4.3.

Proposition 6.4. The presentation of the fundamental group of E_A is minimal, and the 2-complex built on it has also the same homotopy type with the exterior of A.

As consequence of this corollary, we found the theorem of R. Randell in the case of real complexified arrangement.

Theorem 6.5 (Randell, [Ran85]). Let A be a real complexified line arrangement. For $i = 1, \dots, n$, let α_i be the meridians of the lines L_i . The fundamental group of E_A admits the following presentation:

$$\pi_1(E_{\mathcal{A}}) = \langle \alpha_1, \cdots, \alpha_n \mid \bigcup_{P_i \in \mathcal{P}} [\alpha_{i_m}, \cdots, \alpha_{i_2}, \alpha_{i_1}], \text{ with } P = L_{i_1} \cap \cdots \cap L_{i_m} \rangle,$$

with L_{i_1}, \dots, L_{i_m} are taken from top to bottom at the left of P_i in W_A .

ACKNOWLEDGMENTS

The authors thank E. Artal Bartolo for all several helpfull comments and suggestions.

References

[ACCAM05] E. Artal, J. Carmona, J.I. Cogolludo-Agustín, and M. Marco. Topology and combinatorics of real line arrangements. *Compos. Math.*, 141(6):1578–1588, 2005.

[ACCAM07] E. Artal, J. Carmona, J.I. Cogolludo-Agustín, and M. Marco. Invariants of combinatorial line arrangements and Rybnikov's example. In S. Izumiya, G. Ishikawa, H. Tokunaga, I. Shimada, and T. Sano, editors, Singularity theory and its applications, volume 43 of Advanced Studies in Pure Mathematics. Mathematical Society of Japan, Tokyo, 2007.

[AFGB14] E. Artal, V. Florens, and B. Guerville-Ballé. A new topological invariant of line arrangements. In preparation, 2014.

[Art14] E. Artal. Topology of arrangements and position of singularities. Annales de la fac. des sciences de Toulouse, to appear., 2014.

[Arv92] W.A. Arvola. The fundamental group of the complement of an arrangement of complex hyperplanes. *Topology*, 31(4):757–765, 1992.

[CS08] D.C. Cohen and A.I. Suciu. The boundary manifold of a complex line arrangement. In *Groups, homotopy and configuration spaces*, volume 13 of *Geom. Topol. Monogr.*, pages 105–146. Geom. Topol. Publ., Coventry, 2008.

[GB13] B. Guerville-Ballé. *Topological invariants of line arrangements*. PhD thesis, Université de Pau et des Pays de l'Adour and Universidäd de Zaragoza, 2013.

[GB14] B. Guerville-Ballé. New examples of zariski pairs of line arrangements. In preparation, 2014.

[Hir01] E. Hironaka. Boundary manifolds of line arrangements. Math. Ann., 319(1):17–32, 2001.

- [Lib86] A. Libgober. On the homotopy type of the complement to plane algebraic curves. J. Reine Angew. Math., 367:103–114, 1986.
- [Mac36] S. MacLane. Some Interpretations of Abstract Linear Dependence in Terms of Projective Geometry. Amer. J. Math., 58(1):236–240, 1936.
- [Neu81] W.D. Neumann. A calculus for plumbing applied to the topology of complex surface singularities and degenerating complex curves. Trans. Amer. Math. Soc., 268(2):299–344, 1981.
- [OT92] P. Orlik and H. Terao. Arrangements of hyperplanes, volume 300 of Grundlehren der Mathematischen Wissenschaften. Springer-Verlag, Berlin, 1992.
- [Ran85] Richard Randell. Correction: "The fundamental group of the complement of a union of complex hyperplanes" [Invent. Math. 69 (1982), no. 1, 103–108; MR0671654 (84a:32016)]. Invent. Math., 80(3):467–468, 1985.
- [Ryb98] G. Rybnikov. On the fundamental group of the complement of a complex hyperplane arrangement. Preprint available at arXiv:math.AG/9805056, 1998.
- [Wal67] F. Waldhausen. Eine Klasse von 3-dimensionalen Mannigfaltigkeiten. I, II. Invent. Math. 3 (1967), 308–333; ibid., 4:87–117, 1967.
- [Wes97] E. Westlund. The boundary manifold of an arrangement. PhD thesis, university of Wisconsin Madison, 1997.

LMA, UMR CNRS 5142 Universite de Pau et des Pays de l'Adour 64000 Pau FRANCE $E\text{-}mail\ address:}$ vincent.florens@univ-pau.fr

 $LMA, \ UMR \ CNRS \ 5142 \ Universite \ de \ Pau \ et \ des \ Pays \ de \ l'Adour \ 64000 \ Pau \ FRANCE \\ \textit{E-mail address:} \ benoit.guerville@univ-pau.fr$

ICMAT: CSIC-Complutense-Autonoma-Carlos III, Departamento de Algebra - Facultad de CC. Matematicas - Plaza de las Ciencias, 3, 28040 Madrid, Spain

E-mail address: mmarco@unizar.es