

11th International Symposium on Mathematical Morphology, May 27 to 29, 2013, Uppsala, Sweden

Ground truth energies for ESIE hierarchies of segmentations

B. Ravi Kiran, Jean Serra

kiran@esiee.fr, j.serra@esiee.fr http://www.esiee.fr/ kiranr/HierarchEvalGT.html

Problems

• Given a hierarchy H and ground truth partition G find the partition in H


Closest from $H \to G$

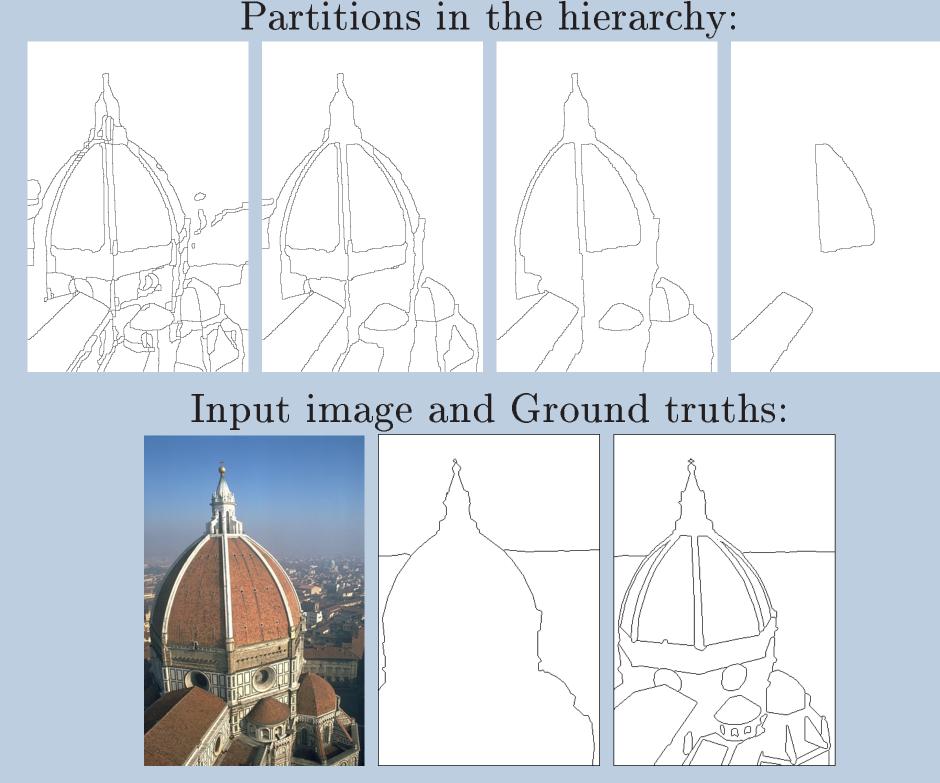
Closest from $G \to H$

- Compare any hierarchy H with multiple ground truth partitions G_i of image.
- Compare any two hierarchies H_1, H_2 , with respect to a common partition G.

Local half Hausdorff measures: Ground truth energies

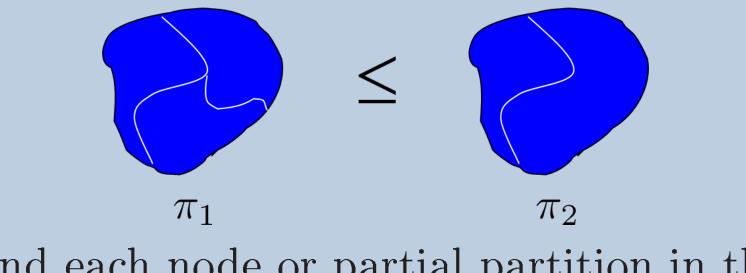
Hausdorff distance: Smallest disc dilation of X that contains Y and of X to contain Y $d_H(X,Y) = \max\left\{\sup_{x \in X} \inf_{y \in Y} d(x,y), \sup_{y \in Y} \inf_{x \in X} d(x,y)\right\}$ Problems: Global measure, large variations when object are asymmetric w.r.t each other





Basic Concepts

A hierarchy of partitions is a chain of increasing partitions of some finite set E. $H = \{\pi_i, 0 \le i \le n \mid i \le k \le n \Rightarrow \pi_i \le \pi_k\},\$



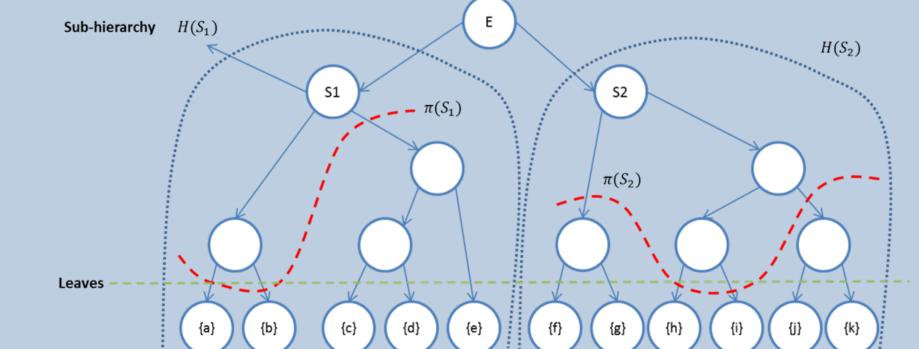
associated distance function on left, energy distribution right.

Optimal Cuts and composition laws

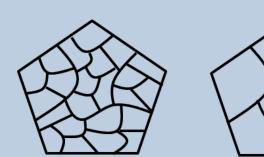
Optimal

And each node or partial partition in the hierarchy is given an energy $\omega : \pi(S) \to \mathbb{R}^+$

Partition versus cuts:

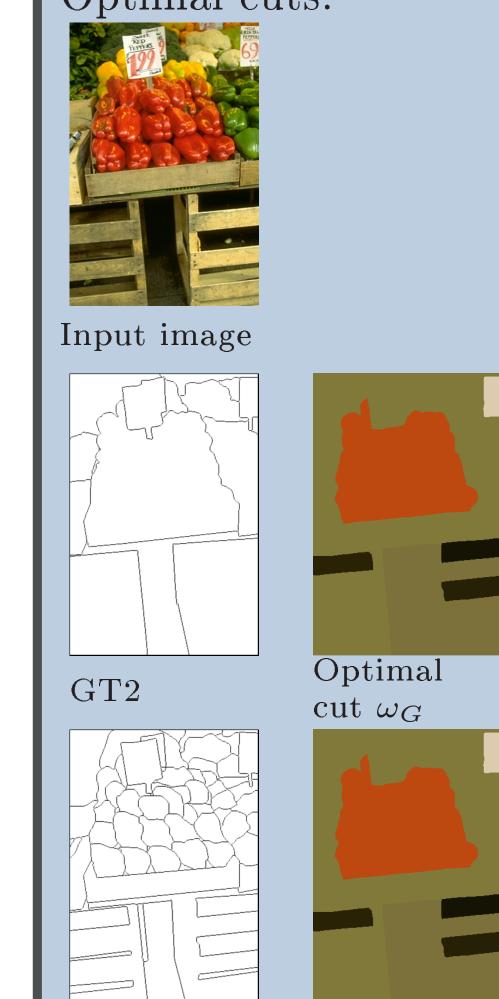


Number of possible cuts in the hierarchy increases more than exponentially with number of levels. **Theorem** : When the energy is *h*-increasing and singular, then the temporary optimum at node S is either: S itself or the union of the optimal cuts of the sons of S [3] $\pi_1(S) \sqcup \pi_0$ $\pi_2(S) \sqcup \pi_0$ $\pi_1(S)$ $\pi_2(S)$

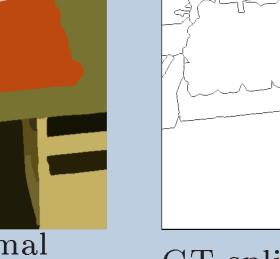


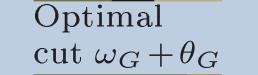


Composition law: Supremum for ω_G and θ_G , Infimum for $\omega_G + \theta_G$ Different proximities: $H \to G, G \to H, H \to G_i, H_i \to G$ Optimal cuts:

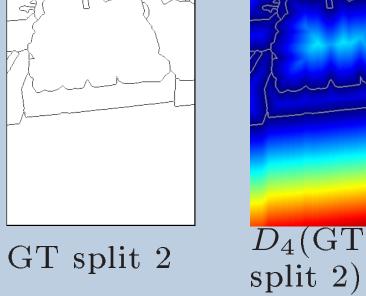





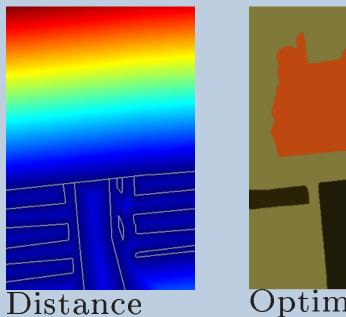








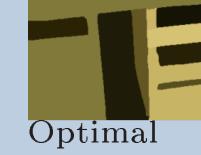




function

UNIVERSITÉ

- PARIS-EST



cut $\omega_G + \theta_G$

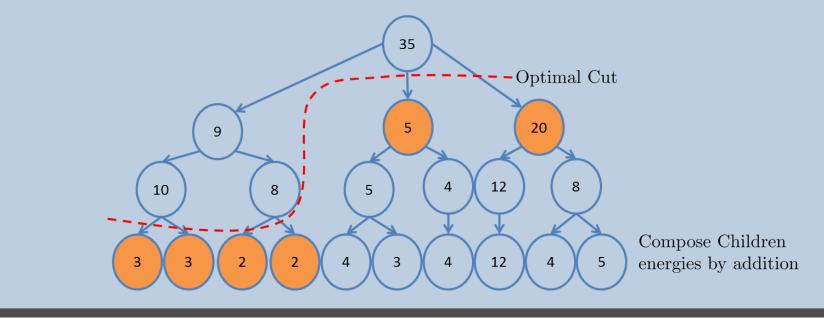


Optimal cut $\omega_G + \theta_G$



(1)

 $\omega(\pi_1(S)) \le \omega(\pi_1(S))$ $\omega(\pi_1(S) \sqcup \pi_0) \le \omega(\pi_2(S) \sqcup \pi_0)$ This can be calculated by a bottom up dynamic program, that calculates the optimum at each partial partition S.



References

- [1] Arbelaez, P., Maire, M., Fowlkes, C., Malik, J.: Contour Detection and Hierarchical Image Segmentation. IEEE PAMI 33 (2011)
- [2] Jordi Pont-Tuset and Ferran Marqués, Supervised Assessment of Segmentation Hierarchies - In ECCV 2012, 5-46
- [3] Global-local optimizations on hierarchies of segmentations B Ravi Kiran, Jean Serra, Special issue CV applying PR, PR Letters 2013

Global Precision-Recall integrals (1) measure proximity between hierarchies and set ground truths associated with the image.

- 1. *h*-increasing energies based on local Hausdorff distances
- 2. Additive and Inf Composition laws for fusing multiple GTs
- 3. Evaluating hierarchies against GTs by global similarity measures