



Combining asteroid models derived by lightcurve inversion with asteroidal occultation silhouettes

Josef Ďurech, Mikko Kaasalainen, David Herald, David Dunham, Brad Timerson,
Josef Hanuš, Eric Frappa, John Talbot, Tsutomu Hayamizu, Brian D. Warner, et al.

► To cite this version:

Josef Ďurech, Mikko Kaasalainen, David Herald, David Dunham, Brad Timerson, et al.. Combining asteroid models derived by lightcurve inversion with asteroidal occultation silhouettes. *Icarus*, 2011, 214 (2), pp.652. <10.1016/j.icarus.2011.03.016>. <hal-00786870>

HAL Id: hal-00786870

<https://hal.science/hal-00786870v1>

Submitted on 11 Feb 2013

HAL is a multi-disciplinary open access archive for the deposit and dissemination of scientific research documents, whether they are published or not. The documents may come from teaching and research institutions in France or abroad, or from public or private research centers.

L'archive ouverte pluridisciplinaire **HAL**, est destinée au dépôt et à la diffusion de documents scientifiques de niveau recherche, publiés ou non, émanant des établissements d'enseignement et de recherche français ou étrangers, des laboratoires publics ou privés.



HAL Authorization

Accepted Manuscript

Combining asteroid models derived by lightcurve inversion with asteroidal occultation silhouettes

Josef Ďurech, Mikko Kaasalainen, David Herald, David Dunham, Brad Timerson, Josef Hanuš, Eric Frappa, John Talbot, Tsutomu Hayamizu, Brian D. Warner, Frederick Pilcher, Adrián Galád


PII: S0019-1035(11)00107-2
DOI: [10.1016/j.icarus.2011.03.016](https://doi.org/10.1016/j.icarus.2011.03.016)
Reference: YICAR 9759

To appear in: *Icarus*

Received Date: 18 October 2010
Revised Date: 11 March 2011
Accepted Date: 11 March 2011

Please cite this article as: Ďurech, J., Kaasalainen, M., Herald, D., Dunham, D., Timerson, B., Hanuš, J., Frappa, E., Talbot, J., Hayamizu, T., Warner, B.D., Pilcher, F., Galád, A., Combining asteroid models derived by lightcurve inversion with asteroidal occultation silhouettes, *Icarus* (2011), doi: [10.1016/j.icarus.2011.03.016](https://doi.org/10.1016/j.icarus.2011.03.016)

This is a PDF file of an unedited manuscript that has been accepted for publication. As a service to our customers we are providing this early version of the manuscript. The manuscript will undergo copyediting, typesetting, and review of the resulting proof before it is published in its final form. Please note that during the production process errors may be discovered which could affect the content, and all legal disclaimers that apply to the journal pertain.



Combining asteroid models derived by lightcurve inversion with asteroidal occultation silhouettes

Josef Ďurech^{a,*}, Mikko Kaasalainen^b, David Herald^c, David Dunham^d, Brad Timerson^e, Josef Hanuš^a, Eric Frappa^f, John Talbot^g, Tsutomu Hayamizu^h, Brian D. Warnerⁱ, Frederick Pilcher^j, Adrián Galád^{k,l}

^a*Astronomical Institute, Faculty of Mathematics and Physics, Charles University in Prague, V Holešovičkách 2, CZ-18000 Prague, Czech Republic*

^b*Department of Mathematics, Tampere University of Technology, P.O. Box 553, 33101 Tampere, Finland*

^c*3 Lupin Pl, Murrumbateman, NSW, Australia*

^d*International Occultation Timing Association (IOTA) and KinetX, Inc., 7913 Kara Ct., Greenbelt, MD 20770, USA*

^e*International Occultation Timing Association (IOTA), 623 Bell Rd., Newark, NY, USA*

^f*1 bis cours Jovin Bouchard 42000 Saint-Etienne, France*

^g*Occultation Section, Royal Astronomical Society of New Zealand, P.O. Box 3181, Wellington, New Zealand*

^h*Japan Occultation Information Network (JOIN), Sendai Space Hall, 2133-6 Nagatoshi, Kagoshima pref, Japan*

ⁱ*Palmer Divide Observatory, 17955 Bakers Farm Rd., Colorado Springs, CO 80908, USA*

^j*4438 Organ Mesa Loop, Las Cruces, NM 88011, USA*

^k*Modra Observatory, FMFI Comenius University, 842 48 Bratislava, Slovakia*

^l*Ondřejov Observatory, AV ČR, 251 65 Ondřejov, Czech Republic*

Abstract

Asteroid sizes can be directly measured by observing occultations of stars by asteroids. When there are enough observations across the path of the shadow, the asteroid's projected silhouette can be reconstructed. Asteroid shape models derived from photometry by the lightcurve inversion method enable us to predict the orientation of an asteroid for the time of occultation. By scaling the shape model to fit the occultation chords, we can determine the asteroid size with a relative accuracy of typically $\sim 10\%$. We combine shape and spin state models of 44 asteroids (14 of them are new or updated models) with the available occultation data to derive asteroid effective diameters. In many cases, occultations allow us to reject one of two possible pole solutions that were derived from photometry. We show that by combining results obtained from lightcurve inversion with occultation timings, we can obtain unique physical models of asteroids.

Keywords: Asteroids, Occultations, Photometry

1. Introduction

Occultations of stars by asteroids are relatively frequent events systematically observed mainly by amateur astronomers. The projected silhouette of the occulting asteroid can be derived from accurate timings of the disappearance and reappearance of the star measured by several observers placed across the path of the shadow. Apart from a precise measurement of the relative astrometric position of the star and the asteroid at the time of the event, the main scientific value of a well observed occultation is the direct and relatively accurate measurement of the asteroid's dimension. Asteroid sizes derived from occultations can serve as an independent check of values obtained by, e.g., thermal radiometric observations. From the diameter and the absolute magnitude of an asteroid, we can derive its geometric albedo (Shevchenko and Tedesco, 2006).

The number of observed occultations has increased dramatically with the availability of high-accuracy star catalogues based on the Hipparcos data (Dunham et al., 2002). Nowadays, occultations can be predicted well in advance with sufficient accuracy. A further dramatic increase of the number of accurate predictions will come with the stellar catalogue based on the astrometric mission Gaia (Tanga and Delbo, 2007).

Over 1700 occultations have been observed so far. The majority of them were observed by less than three observers and they do not provide any reliable silhouette estimation. These occultations can yield only a lower limit of the asteroid size. However, there are several hundred occultation events with a sufficient number of well defined chords that provide enough data to reconstruct more or less accurately the projected silhouette.

Until now, the usual final result of all reduced occultations was an ellipse fitting the projected silhouette and approximating the asteroid's dimensions. In a few cases, the occultation data were processed together with optical lightcurves in order to derive the asteroid's triaxial ellip-

*Corresponding author

Email address: durech@sirrah.troja.mff.cuni.cz (Josef Ďurech)

soid shape model (Drummond and Cocke, 1989; Dunham et al., 1990; Sato et al., 1993, 2000).

The reconstruction of a 3D shape model from several occultation 2D projections is possible in principle but still unrealized in practice due to the lack of data. On the other hand, there are more than one hundred asteroid shape models that have been derived in the past decade by the lightcurve inversion method of Kaasalainen and Torppa (2001) and Kaasalainen et al. (2001). These models are archived in the Database of Asteroid Models from Inversion Techniques (DAMIT)¹ (Durech et al., 2010).

The reliability of models derived by the lightcurve inversion technique has been confirmed by their comparison with models obtained by radar or with direct spacecraft imaging and by laboratory experiments (Kaasalainen et al., 2005). Convex models are inevitably only approximations of real shapes and cannot provide us with shape details. However, the derived rotation periods and spin directions have very good agreement with independent results (Kaasalainen et al., 2001). Using the model, the asteroid's orientation can be computed for the epoch of the occultation and the observed projection can be compared with the predicted silhouette of the model. The basic result of such combination of occultation data and shape models is that the models from lightcurve inversion can be calibrated to absolute dimensions of the asteroid (Timmerman et al., 2009). Moreover, if we include the occultation profile into the optimization procedure, we can refine the model and reveal shape details that are in principle unobtainable from lightcurves only. Lightcurve inversion provides unique solutions only for convex shapes, so occultations can help in detecting concavities.

For this paper, we have selected more than forty such asteroids, that have lightcurve inversion models in DAMIT and also occultation observations that can be used for scaling the model. We also present ten new or updated models that we also scale using the occultation data. Although some multi-chord occultation data are of sufficient quality to enable us to carry out the full multi-data inversion with fitting not only the size but also the shape to the occultation data, we leave this for a forthcoming paper. We describe the data reduction and optimization process in Sect. 2 and we report our results in Sect. 3.

2. Data reduction and optimization

2.1. Occultations

During an occultation, the asteroid's shadow moves on the Earth's surface and observers within the occultation path measure the times of disappearance and reappearance of the occulted star. The negative reports from observers outside of the path put limits on the dimensions of asteroid's cross-section. The duration of a typical event is from seconds to tens of seconds. If the observations are

made visually, the reaction times of individual observers can involve significant systematic errors.

The occultation data we use were taken mainly from the NASA PDS database (Dunham and Herald, 2009) that contains data up to 2008. More recent occultation data were provided directly by the International Occultation Timing Association (IOTA)², by the Asteroidal Occultation Observers in Europe³, by the Occultation Section of the Royal Astronomical Society of New Zealand⁴, and by Japanese observers of asteroidal occultations⁵. The data were processed in the standard way described, for example, by Millis and Elliot (1979) or Wasserman et al. (1979). Here we follow the notation used by Kaasalainen (2003).

Each observed time of disappearance and reappearance defines a point on the limb of the asteroid. We define the fundamental plane that passes through the center of the Earth and is instantaneously perpendicular to the line connecting the star (assuming to be at infinity) and the center of the asteroid. Then the coordinate system (ξ, η) on the fundamental plane is defined by two unit vectors

$$\begin{aligned}\hat{s}_\xi &= (-\sin \delta \cos \alpha, -\sin \delta \sin \alpha, \cos \delta), \\ \hat{s}_\eta &= (\sin \alpha, -\cos \alpha, 0),\end{aligned}\quad (1)$$

where α and δ are the right ascension and declination of the occulted star. For prediction purposes, it is important to use apparent coordinates of the star. However, for our purposes, the difference between the apparent and the mean position can be neglected and we use J2000.0 coordinates.

The geocentric coordinates of an observer are projected onto the fundamental plane

$$(\xi, \eta) = [\hat{s}_\xi \cdot (\vec{x} + \Delta \vec{v} \Delta t), \hat{s}_\eta \cdot (\vec{x} + \Delta \vec{v} \Delta t)], \quad (2)$$

where \vec{x} is the observer's position on the Earth in the sidereal equatorial frame, $\vec{x} = (R \cos \varphi \cos \theta, R \cos \varphi \sin \theta, R \sin \varphi)$, where R is the observer's distance from the Earth's center, φ is the geocentric latitude and θ is the local sidereal time, $\Delta \vec{v}$ denotes the differential space velocity $\vec{v}_{\text{Earth}} - \vec{v}_{\text{asteroid}}$ in the equatorial frame ($\Delta \vec{v}$ is assumed to be constant during the occultation), Δt is the time of disappearance/reappearance measured from some epoch. If the Δt times for individual observations do not differ much (compared to the asteroid's rotation period) the points (ξ, η) can be taken as a 'snapshot' of the asteroid's projection at the time Δt . This approximation is not needed in the analysis but we used it because the asteroids rotated by only a small number of degrees during the observations in most cases. Moreover, as we only scaled the models without actually modifying their shapes, this simplification is fully appropriate.

²<http://www.lunar-occultations.com/iota/iotandx.htm>

³<http://www.euraster.net>

⁴<http://occsec.wellington.net.nz/planet/plnreslt.htm>

⁵<http://uchukan.satsumasendai.jp/data/occult-e/occult-e.html>

¹<http://astro.troja.mff.cuni.cz/projects/asteroids3D>

The assumption of a linear differential space velocity made in Eq. (2) is appropriate if (i) the reference time is set so that $\Delta t \lesssim 10$ min, and (ii) all the observations were made from the same region of the world, which means that the individual timings Δt do not differ more than ~ 10 min. This was fulfilled for all occultations we present in Sect. 3. The maximum relative difference between projections computed according to Eq. (2) and those computed according to a more precise quadratic expression

$$(\xi, \eta) = \left[\hat{s}_\xi \cdot \left(\vec{x} + \Delta \vec{v} \Delta t + \frac{1}{2} \Delta \dot{\vec{v}} (\Delta t)^2 \right), \right. \\ \left. \hat{s}_\eta \cdot \left(\vec{x} + \Delta \vec{v} \Delta t + \frac{1}{2} \Delta \dot{\vec{v}} (\Delta t)^2 \right) \right], \quad (3)$$

is only $\sim 1\%$, which is well below the accuracy we need.

2.2. Shape models from lightcurve inversion

The shape models of the asteroids used in this work were taken from DAMIT or derived from new observations (see Sect. 3). All models were derived by the lightcurve inversion method described in Kaasalainen and Torppa (2001) and Kaasalainen et al. (2001). They are convex polyhedrons (the convexity is the property of almost all DAMIT models, but nonconvex models can be used as well) with triangular facets defined by radius vectors \vec{r} of the surface points. Their orientation in space at any given time can be computed from the ecliptic longitude and latitude (λ_p, β_p) of the spin axis direction (the z axis in the asteroid Cartesian coordinate frame), the sidereal rotation period P and the initial rotation angle φ_0 given for some epoch. The detailed description of the rotation matrices of the transformation from the asteroid body frame to the ecliptic frame is given by Āurech et al. (2010). Thus, for a given time Δt of an occultation, we can project an asteroid onto the fundamental plane. The radius vectors \vec{r} are transformed to the equatorial coordinate system \vec{r}_{eq} . Then the projected coordinates $(\xi_{\text{mod}}, \eta_{\text{mod}})$ of the polyhedron vertices are

$$(\xi_{\text{mod}}, \eta_{\text{mod}}) = (\hat{s}_\xi \cdot \vec{r}_{\text{eq}}, \hat{s}_\eta \cdot \vec{r}_{\text{eq}}) + (\xi_0, \eta_0), \quad (4)$$

where (ξ_0, η_0) is some offset depending on the angular distance between the star and the asteroid. The silhouette of a convex model is the convex hull of projected vertices.

2.3. Scaling the model

Although the lightcurve inversion models represent the global shape of asteroids well, they are not very detailed and usually do not reveal nonconvex features (Āurech and Kaasalainen, 2003). The complementary occultation data can add such details in the models. However, only a limited number of observed occultations clearly reveal a distinct nonconvex feature (see Timerson et al. (2009), for example). For most occultations, the errors of individual chords are too large or the number of chords is too low to enable us to create a reliable nonconvex model. For these

reasons, we fix the shape and only scale it as $c \cdot \vec{r}$ to give the best fit to the occultation silhouette. Also the rotation parameters $(\lambda_p, \beta_p, \varphi_0, P)$ are fixed on the values determined by lightcurve inversion. Thus the only free parameters are the scale c and the offset distances η_0, ξ_0 .

By changing c, η_0 , and ξ_0 , we minimize the χ^2 measure

$$\chi^2 = \sum_{j=1}^N \frac{[(\xi_j, \eta_j)_{\text{occ}} - (\xi_j, \eta_j)_{\text{model}}]^2}{\sigma_j^2}, \quad (5)$$

where $(\xi_j, \eta_j)_{\text{occ}}$ are projections of observed timings onto the fundamental plane, $(\xi_j, \eta_j)_{\text{model}}$ are intersections between the projected asteroid's limb and the line going through the point $(\xi_j, \eta_j)_{\text{occ}}$ with the direction of occultation chord \hat{s}_v (or $-\hat{s}_v$), and σ_j are errors of $(\xi_j, \eta_j)_{\text{occ}}$. The \hat{s}_v is a unit vector in the direction of the shadow movement on the fundamental plane. We use the JPL Horizons⁶ ephemeris system to compute \hat{s}_v of individual observers with respect to the asteroid.

The main source of error affecting the occultation silhouette points $(\xi_j, \eta_j)_{\text{occ}}$ is the timing of disappearance of the star. Errors in timing propagate to errors in the position on the projection plane that are aligned in the direction of \hat{s}_v . This is the reason why we minimize the difference between the model's silhouette and occultation silhouette along \hat{s}_v in Eq. (5).

The errors σ_j are not always reported or even worse, are underestimated. So we often have to choose realistic values. This introduces a subjective aspect into the modelling process. Fortunately, the results derived in the next section are not too sensitive to the particular choice of weighting of individual observations. The uncertainty of timings becomes more important for short occultations – then the uncertainty of the size is dominated by timing errors, not by errors introduced by too simple shape model.

Timings determined visually are affected by observers' reaction times. When the star is relatively bright and easy to see, visual reaction times are less than ~ 1.5 s. For fainter stars, reaction times of 2 to 3 seconds are possible. Observers estimate their reaction times and correct the timing for this effect. However, systematic errors introduced by this effect are often present, as can be seen when a visual chord is compared with a nearby chord measured electronically. In many cases, the lengths of visual chords are correct, but they are significantly shifted in time with respect to the other chords. For this reason, we allowed visual chords to 'float' along the relative velocity vector \hat{s}_v . This shift in the fundamental plane corresponds to the shift $\Delta \tau$ in timings. For visual observations, we modified Eq. (2) to

$$(\xi, \eta) = [\hat{s}_\xi \cdot (\vec{x} + \Delta \vec{v} (\Delta t + \Delta \tau)), \hat{s}_\eta \cdot (\vec{x} + \Delta \vec{v} (\Delta t + \Delta \tau))], \quad (6)$$

⁶<http://ssd.jpl.nasa.gov/?horizons>

where $\Delta\tau$ are free parameters that are optimized to get the lowest χ^2 . To avoid too large shifts in time, we include the penalty function

$$\chi_{\text{new}}^2 = \chi^2 + \sum_i \left(\frac{\Delta\tau_i}{\gamma} \right)^2, \quad (7)$$

where γ is chosen subjectively to trade-off between the goodness of the fit and the magnitude of the time shift. Usually, $\Delta\tau_i$ values of the order of tenths of second are sufficient. In some cases $\Delta\tau_i$ are of the order of seconds.

In principle, also some chords observed with video or CCD can be misplaced with respect to other chords due to bad absolute timing. Shifting such chords according to Eq. (6) would improve the fit but one has to be sure that the discrepancy with other chords is caused by bad timing, not by some real features of the shape. We applied the shift only to chords observed visually.

3. Results

In this section, we briefly describe all asteroids for which we scaled the shape models to fit the occultation data. We list all occultations used in our analysis in Table 1. For each occultation event, we list the total number of chords N_{total} we used (that can be lower than the number of observed chords because we sometimes reject clearly erroneous chords), the number of chords N_{phot} measured photoelectrically, using video, or CCD, the angle $\Delta\phi$ of which the asteroid rotated during the occultation, the mean duration of the event t_{mean} , and the reference to the paper where the occultation results were published. For each occultation observed visually, the average absolute time shift $|\Delta\tau|$ of visual chords (Eq. 6) is listed. Observations that report only one timing (disappearance or reappearance) are counted as individual chords.

Table 2 lists all observers that participated in observations of recent occultations that were not included in the database of Dunham and Herald (2009). We list all observers, including those that reported ‘misses’. If some observer provided more than one chord, the number of chords is given in parentheses.

In Table 3, we list the derived equivalent diameter D for each model (which is the diameter of a sphere with the same volume as the shape model) and their estimated errors, the ecliptic latitude λ_p and longitude β_p of the pole direction, the sidereal rotation period P , the diameter D_{IRAS} derived from the IRAS infrared measurements by Tedesco et al. (2004), the rms residual of the fit with visual chords allowed to move along the relative velocity vector (rms_1) and with visual chords fixed (rms_2), and the reference to the paper where the original shape model was published. If one of the pole solutions is preferred, the corresponding values are typeset in bold. We estimated the uncertainty of the equivalent size as twice the rms residual of the fit. In cases where the errors in timing are the main source of uncertainty of the diameter (6 Hebe,

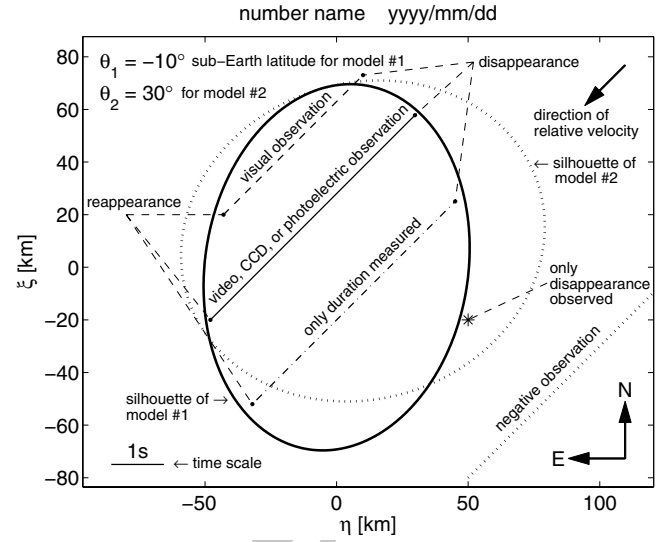


Figure 1: Explanation of line types and symbols used in Figs. 2–45.

for example), we estimated the uncertainty of the size by propagating the errors of timings.

For asteroids that have known mass, we could compute the density. However, such density estimates would be biased, because the volume of a convex model is larger than the real volume of the asteroid. Therefore we do not provide any density estimations.

In Figs. 2–45, we plot the projected asteroid silhouettes and the chords used for scaling the model. The meaning of different types of lines and curves is explained in Fig. 1. If there are two possible pole solutions, one of the corresponding profiles (usually the one that gives a worse fit) is plotted with a dotted curve. Chords observed visually are plotted as dashed lines, others (observed by means of CCD or other photodetector) are plotted as solid lines. Dotted lines represent negative observations and dot-dashed lines represent observations that report only the duration of the event, not absolute timings. Such chords can be arbitrarily shifted in time along the relative velocity vector. If an observer reported only the beginning or the end of the occultation, we plot it as an asterisk. Each plot contains also the time scale and the latitude of the sub-Earth point θ for the time of occultation and corresponding model. If there are two models in one figure, the visual chords are plotted with shifts (Eq. 6) corresponding to the solid-contour model.

All shape models, spin parameters, and lightcurve data we present are available online in DAMIT.

(2) *Pallas*. The occultation of SAO 85009 by asteroid Pallas in 29 May 1978 was one of the first successfully observed occultations with photoelectrically measured timings and a very good coverage of the whole projected silhouette. The next event in 29 May 1983 is the most densely covered occultation ever observed. More than one hundred chords

were measured and the size of Pallas was accurately determined (Dunham et al., 1990). The other three events from 1985, 2001, and 2006 provide additional projection geometry.

Two models of Pallas were derived by Torppa et al. (2003), with the preference of the pole ($35^\circ, -12^\circ$). Because the shape of Pallas is rather spherical and the occultation did not reveal any distinct features, both models fit the chords almost equally well. However, only one pole solution is consistent with the adaptive optics images by Carry et al. (2010). They derived a nonconvex model of Pallas with the pole direction $(30^\circ, -16^\circ) \pm 5^\circ$ and the equivalent diameter 512 ± 6 km, which is close to the diameter 539 ± 28 km derived from occultations (Fig. 2). Schmidt et al. (2009) derived an ellipsoidal model of Pallas from HST observations. The model has the equivalent diameter of 545 ± 18 km, which is also consistent with our value.

(3) *Juno*. The 11 December 1979 occultation event provided excellent photoelectric measurements of 15 chords distributed over the whole projection. The second observed occultation on 24 May 2000 provided only four visual chords and three of them were placed close together. The shape model of Juno derived by Kaasalainen et al. (2002b) fits both occultations well (Fig. 3).

(5) *Astraea*. A recent occultation by Astraea was observed on 6 June 2008 with the timings determined mainly visually. From the two shape models that were derived by Āurech et al. (2009), we can reject the pole $(310^\circ, 44^\circ)$, because the shape model with the pole direction $(126^\circ, 40^\circ)$ clearly gives a better fit (Fig. 4).

(6) *Hebe*. The shape model derived by Torppa et al. (2003) agrees with the occultation data. However, scaling of the model is not very accurate, because the occultation duration was only a few seconds and all observations were visual (Fig. 5).

(7) *Iris*. The shape model derived by Kaasalainen et al. (2002b) as well as its mirror solution can be scaled to fit the two occultations. The second occultation was short and there were large errors in the visually determined timings (Fig. 6). Ostro et al. (2010) derived from radar observations a shape models of Iris with the equivalent diameter of 208 ± 35 km and the pole direction $\lambda = 15 \pm 5^\circ$ and $\beta = 25 \pm 15^\circ$ that is consistent with the first model of Iris in Table 3.

(8) *Flora*. Although Torppa et al. (2003) give only one pole solution $(160^\circ, 16^\circ)$, the mirror solution at $(335^\circ, -5^\circ)$ fits the lightcurves equally well and gives a slightly better fit to the occultation chords (Fig. 7).

(9) *Metis*. The lightcurve inversion led to two possible pole solutions (Torppa et al., 2003), but only one agreed with the adaptive optics images (Marchis et al., 2006). The consistency of this shape model with the occultation chords from 12 September 2008 was demonstrated by Timerson et al. (2009). In Fig. 8, we present the fit to four occultation events.

(10) *Hygiea*. Hanuš and Āurech (2010) derived two possible models of Hygiea by lightcurve inversion of archived data and sparse photometry. Both models fit the occultation data similarly well, but with very different sizes of 351 km and 443 km (Fig. 9). The diameter derived from IRAS measurements was 407 km (Tedesco et al., 2004), which is closer to the second (less preferred) model in Table 3.

(16) *Psyche*. Only one of the two models reported by Kaasalainen et al. (2002b) is consistent with the two occultations observed in 2004 and 2010 (Fig. 10). For the occultation from 2004, one chord does not match with the model's profile. This may be caused either by an error in timing or by an error of the shape model.

(17) *Thetis*. Āurech et al. (2009) derived two models, but only one, with the pole direction $(236^\circ, 20^\circ)$, gives a good match with the occultation chords (Fig. 11).

(22) *Kalliope*. One of the models derived by Kaasalainen et al. (2002b) with the pole direction $(196^\circ, 3^\circ)$ is consistent with the satellite orbit analysis (Descamps et al., 2008) and also with the occultation observed in 2006 (Fig. 12). However, the equivalent diameter 166.2 ± 2.8 km derived by Descamps et al. (2008) is significantly larger than our value 143 ± 10 km.

(28) *Bellona*. We derived two possible models from the Asteroid Photometric Catalogue (APC) data (Lagerkvist et al., 2001), new observations (Table 4), and US Naval Observatory (USNO) sparse photometry downloaded from the Asteroids Dynamic Site⁷. Both models give similar fits to the data (Fig. 13).

(34) *Circe*. Both shape models derived by Āurech et al. (2009) are possible, because the four chords observed in 2004 are grouped into two close pairs and do not allow us to select the correct pole. The two models differ significantly in the size (Fig. 14). The formal error of the fit (and thus of the determined size) is only 4 km, but the real uncertainty in the size is at least ~ 10 km.

(39) *Laetitia*. The shape model derived by Kaasalainen et al. (2002b) agrees very well with the observed silhouette (Fig. 15).

⁷<http://hamilton.dm.unipi.it/astdys/>

(41) *Daphne*. The model derived by Kaasalainen et al. (2002a) is consistent with the occultation silhouette (Fig. 16).

(52) *Europa*. The pole direction ($252^\circ, 38^\circ$) and the corresponding shape model derived by Michałowski et al. (2004) is consistent with the AO image (Marchis et al., 2006) and also with the two occultation events (Fig. 17).

(54) *Alexandra*. Warner et al. (2008) derived two shape models. The model with the pole direction ($318^\circ, 23^\circ$) fits the chords better but the other pole solution ($156^\circ, 13^\circ$) cannot be rejected (Fig. 18).

(55) *Pandora*. The shape model derived by Torppa et al. (2003) is consistent with the occultation chords (Fig. 19).

(63) *Ausonia*. The fit is not very good and there are only three chords observed in 2000, but the model with the pole ($120^\circ, -15^\circ$) fits much better than the second possible pole ($305^\circ, -21^\circ$) (Fig. 20). The size determination is not very accurate, the formal error of 18 km given in Table 3 is only the lowest limit. Our result is in agreement with results of Tanga et al. (2003) based on HST observations, who derived an ellipsoidal model of Ausonia with the pole direction ($119^\circ, -29^\circ$) and the equivalent diameter 87 km.

(64) *Angelina*. We derived a new model of asteroid Angelina from the lightcurves in the APC and sparse data from USNO. From the two pole solutions ($137^\circ, 14^\circ$) and ($317^\circ, 17^\circ$), the former one is preferred, because it fits the chords significantly better than the latter pole (Fig. 21). The negative chord that intersects the silhouette was observed by two independent observers. The model has to be refined by further observations to match better with the occultation. The uncertainty of the size determination is likely to be larger than the formal value determined from the rms residuum.

(68) *Leto*. The three chords observed during the occultation in 1999 are not enough to distinguish between two pole solutions derived by Hanuš and Ďurech (2010) (Fig. 22). The size is not determined very accurately.

(80) *Sappho*. The recently observed occultation clearly shows that only one of the two shape solutions derived by Ďurech et al. (2009) is acceptable (Fig. 23).

(85) *Io*. We derived a new model that slightly differs from that derived by Torppa et al. (2003) and that is in agreement with all four occultation events (Fig. 24). The negative observation that intersect the model's projection in 7 December 2004 was made visually and is probably wrong.

(88) *Thisbe*. The mirror pole solution with the pole direction ($72^\circ, 60^\circ$) is preferred over that reported by Torppa et al. (2003), because it not only fits the chords well, but also does not overlap with the negative observations (Fig. 25).

(89) *Julia*. We derived a new model of this asteroid from archived APC data and sparse photometry from USNO. From three possible pole solutions derived from photometry, only one is fully consistent with the occultation data (Fig. 26).

(95) *Arethusa*. From lightcurves only, we were not able to derive a unique model. Although the rotation period was determined uniquely, there were four different pole directions and corresponding shapes that all fitted the photometric data equally well. However, when comparing the predicted profiles with the occultation from 2009, only one model with the pole direction ($149^\circ, 33^\circ$) was acceptable (Fig. 27).

(107) *Camilla*. The three chords observed during the occultation in 2004 allowed only a rough scaling of an updated version of the shape model derived originally by Torppa et al. (2003) (Fig. 28).

(129) *Antigone*. The projections of the shape model derived by Torppa et al. (2003) are consistent with the three occultations, but the size cannot be fitted well. The size that fits the two occultations from 1985 and 2001 well gives a poor fit to the third occultation from 2009 (Fig. 29). When fitting only the first two occultations, the size is (118 ± 14) km, while the third event is fitted at best with the equivalent size (148 ± 11) km. This inconsistency might be caused by albedo variegation (reported by Torppa et al. (2003)) – the real shape is different from the model that assumes that albedo distribution on the surface is uniform.

(130) *Elektra*. The shape model derived by Ďurech et al. (2007) agrees well with the six chords observed in 2010 (Fig. 30). The model is also consistent with the adaptive optics images obtained by Marchis et al. (2006).

(152) *Atala*. A preliminary model was derived by Ďurech et al. (2009) with two possible spin/shape solutions. Only one model is consistent with the occultation data (Fig. 31). One negative report intersects the model projection at one end. Modifying the model slightly should solve this inconsistency.

(158) *Koronis*. From two possible spin vector solutions derived by Slivan et al. (2003), only one is consistent with the occultation chords (Fig. 32). However, even this model fails to fit the northernmost chord that is longer than the shape model.

(165) *Loreley*. We derived a new model of Loreley with two possible pole directions ($174^\circ, 29^\circ$) and ($348^\circ, 42^\circ$). Only the first pole solution and the corresponding model is consistent with the occultation data (Fig. 33). This new model is different from that published by Ďurech et al. (2007).

(167) *Urda*. One of the pole solutions gives a better fit, but the rival pole cannot be rejected (Fig. 34). The negative chord that intersects the model profile at one end was observed visually. The size determination is not very accurate.

(208) *Lacrimosa*. The four chords do not enable us to clearly reject one of the two possible pole solutions, although the pole ($176^\circ, -68^\circ$) is preferred (Fig. 35).

(276) *Adelheid*. Only three chords, two of them very close to each other, cannot distinguish between two shape models (Fig. 36). Both models fit the occultation equally well.

(302) *Clarissa*. Hanuš and Ďurech (2010) derived a very elongated shape model of Clarissa. Both pole solutions are consistent with the occultation observed in 2004, one of them fitting very well (Fig. 37). Although the chords were observed using video, the reported timing errors are of tenths of second.

(306) *Unitas*. Ďurech et al. (2009) derived two possible shape models. Delbo and Tanga (2009) showed that one of them – with the pole direction ($79^\circ, -35^\circ$) – was much more consistent with the thermal infrared measurements made by IRAS. They also derived the effective diameter 55–57 km. This is also confirmed by the occultation data (Fig. 38), because the profile corresponding to this pole does not intersect with the negative chord.

(372) *Palma*. Hanuš and Ďurech (2010) derived two possible shape models of Palma with the pole directions ($221^\circ, -47^\circ$) and ($44^\circ, 17^\circ$). The first shape model seems to be consistent with most of the chords observed during two occultations in 2007 and 2009 (Fig. 39), but the southernmost chord from the 2007 event lies far outside the projected best-fit contour of the model. The second model fits well the southernmost chord from 2007, but its fit to the rest of the chords is slightly worse than for the first model.

(409) *Aspasia*. With six successfully observed occultations, Aspasia has the highest number of occultation events in our set. From the two models derived by Warner et al. (2009), the one with the pole direction ($3^\circ, 30^\circ$) fits the chords observed during two events in 2008 clearly better than the second pole (Fig. 40).

(471) *Papagena*. From the two possible models derived by Hanuš and Ďurech (2010), only one is consistent with the occultation observed in 1987 (Fig. 41).

(747) *Winchester*. We updated the model by Marciniak et al. (2009) with new observations by F. Pilcher and A. Galád (Table 4). Lightcurve inversion yields two pole directions. The second pole solution ($172^\circ, -36^\circ$) can be rejected, because the shape projection for this pole fits the occultation data significantly worse than the pole ($304^\circ, -60^\circ$) (Fig. 42).

(849) *Ara*. Only one model, out of the two derived by Marciniak et al. (2009), is consistent with the occultation (Fig. 43).

(925) *Alphonsina*. Hanuš and Ďurech (2010) derived a new model from combined sparse and dense photometry. Although both occultations suffer from large errors in timings, only one of the pole solutions derived from photometry is consistent with the occultations (Fig. 44).

(1263) *Varsavia*. We derived two new models from USNO sparse photometry but only one was consistent with the occultation data (Fig. 45).

4. Conclusions

By combining asteroid shape models derived from photometry with the occultation data, we can obtain unique physical models of asteroids. Lightcurve data enable us to derive asteroid shape and spin state and the occultations are used for scaling the shape and for solving the pole ambiguity. As can be seen from Table 3, the uncertainty of the effective diameter determination is $\sim 5\%$ for the best cases with many accurate chords, $\sim 10\%$ for a typical occultation, and $\sim 20\%$ for occultations with only a few chords. Contrary to other indirect methods for asteroid size determination, occultation timings are direct ‘measurements’ of asteroid dimensions.

The number of successfully observed occultations with many chords steadily grows as does the accuracy of timings – observers routinely use video or CCD techniques and the timings are more accurate and free of reaction times. The use of automatic observing stations equipped with a small telescope will revolutionize the way asteroidal occultations are observed (Degenhardt, 2009). Asteroidal occultations are no longer ‘sporadic’ events, rather they are systematic and reliable astronomical measurements. With the increasing number of asteroid models and successfully observed occultations, we expect that the scaling of models derived by lightcurve inversion using occultations will become routine.

Acknowledgements

We thank all the observers for their efforts and for providing their observations. We appreciate the help of Jan Mánek, who provided us with a valuable insight into observation and reduction of occultations. We thank Benoit Carry, one of the referees, whose critical comments helped us to improve the manuscript. The work of J.Ď. was supported by the grant GACR P209/10/0537 of the Czech Science Foundation and by the Research Program MSM0021620860 of the Ministry of education. The work of M.K. was supported by the Academy of Finland. Funding for B.W. observations at the Palmer Divide Observatory was provided by NASA grant NNX 09AB48G, by National Science Foundation grant AST-1032896, and

by a 2007 Gene Shoemaker NEO Grant from the Planetary Society. The work of A.G. was supported by the grant 2/0016/09 of the Slovak Grant Agency for Science VEGA and by the grant 205/09/1107 of the Czech Science Foundation. J.H. was supported by the grant GACR 205/08/H005 and by the grant GAUK 134710 of the Grant agency of the Charles University.

References

- Carry, B., Dumas, C., Kaasalainen, M., Berthier, J., Merline, W. J., Erard, S., Conrad, A., Drummond, J. D., Hestroffer, D., Fulchignoni, M., Fusco, T., Feb. 2010. Physical properties of (2) Pallas. *Icarus* 205, 460–472.
- Degenhardt, S., May 2009. High resolution asteroid profile by multi chord occultation observations. *Society for Astronomical Sciences Annual Symposium* 28, 19–21.
- Delbo, M., Tanga, P., Feb. 2009. Thermal inertia of main belt asteroids smaller than 100 km from IRAS data. *Planetary and Space Science* 57, 259–265.
- Descamps, P., Marchis, F., Pollock, J., Berthier, J., Birlan, M., Vachier, F., Colas, F., Nov. 2008. 2007 Mutual events within the binary system of (22) Kalliope. *Planetary and Space Science* 56, 1851–1856.
- Drummond, J. D., Cocke, W. J., Apr. 1989. Triaxial ellipsoid dimensions and rotational pole of 2 Pallas from two stellar occultations. *Icarus* 78, 323–329.
- Dunham, D., Feb. 1999. Planetary occultations for 1999. *S&T* 97 (2), 106.
- Dunham, D. W., Feb. 1998. Planetary occultations for 1998. *S&T* 95 (2), 86.
- Dunham, D. W., Mar. 2002. Planetary occultations for 2002. *S&T* 103 (3), 92–97.
- Dunham, D. W., Mar. 2005. Asteroid occultations for March–July 2005. *S&T* 109 (3), 70–72.
- Dunham, D. W., Jun. 2006. Upcoming asteroid occultations. *S&T* 111 (6), 63–64.
- Dunham, D. W., Dunham, J. B., Binzel, R. P., Evans, D. S., Freuh, M., Henry, G. W., A'Hearn, M. F., Schnurr, R. G., Betts, R., Haynes, H., Orcutt, R., Bowell, E., Wasserman, L. H., Nye, R. A., Giclas, H. L., Chapman, C. R., Dietz, R. D., Moncivais, C., Douglass, W. T., Parker, D. C., Beish, J. D., Martin, J. O., Monger, D. R., Hubbard, W. B., Reitsema, H. J., Klemola, A. R., Lee, P. D., McNamara, B. R., Maley, P. D., Manly, P., Markworth, N. L., Nollthienus, R., Oswalt, T. D., Smith, J. A., Strother, E. F., Povenmire, H. R., Purrington, R. D., Trenary, C., Schneider, G. H., Schuster, W. J., Moreno, M. A., Guichard, J., Sanchez, G. R., Taylor, G. E., Usgren, A. R., von Flandern, T. C., May 1990. The size and shape of (2) Pallas from the 1983 occultation of 1 Vulpeculae. *Astron. J.* 99, 1636–1662.
- Dunham, D. W., Goffin, E., Manek, J., Federspiel, M., Stone, R., Owen, W., Sep. 2002. Asteroidal occultation results multiply helped by Hipparcos. *Memorie della Societa Astronomica Italiana* 73, 662.
- Dunham, D. W., Herald, D., Jul. 2009. Asteroid Occultations V7.0. *NASA Planetary Data System* 111.
- Đurech, J., Kaasalainen, M., Jun. 2003. Photometric signatures of highly nonconvex and binary asteroids. *Astron. Astrophys.* 404, 709–714.
- Đurech, J., Scheirich, P., Kaasalainen, M., Grav, T., Jedicke, R., Denneau, L., 2007. Physical models of asteroid from sparse photometric data. In: Milani, A., Valsecchi, G. B., Vokrouhlický, D. (Eds.), *Near Earth Objects, our Celestial Neighbors: Opportunity and Risk*. Cambridge University Press, Cambridge, p. 191.
- Đurech, J., Kaasalainen, M., Warner, B. D., Fauerbach, M., Marks, S. A., Fauvaud, S., Fauvaud, M., Vugnon, J.-M., Pilcher, F., Bernasconi, L., Behrend, R., Jan. 2009. Asteroid models from combined sparse and dense photometric data. *Astron. Astrophys.* 493, 291–297.
- Đurech, J., Sidorin, V., Kaasalainen, M., Apr. 2010. DAMIT: a database of asteroid models. *Astron. Astrophys.* 513, A46+.
- Hanuš, J., Đurech, J., Oct. 2010. New asteroid models based on combined dense and sparse photometry. In: *Bulletin of the American Astronomical Society*. Vol. 42 of *Bulletin of the American Astronomical Society*. p. 1035.
- Kaasalainen, M., Dec. 2003. Unveiling asteroids: International observing project and amateur-professional connection. *Journal of the RAS of Canada* 97, 283.
- Kaasalainen, M., Torppa, J., Sep. 2001. Optimization methods for asteroid lightcurve inversion. I. Shape determination. *Icarus* 153, 24–36.
- Kaasalainen, M., Torppa, J., Muinonen, K., Sep. 2001. Optimization methods for asteroid lightcurve inversion. II. The complete inverse problem. *Icarus* 153, 37–51.
- Kaasalainen, M., Torppa, J., Piironen, J., Mar. 2002a. Binary structures among large asteroids. *Astron. Astrophys.* 383, L19–L22.
- Kaasalainen, M., Torppa, J., Piironen, J., Oct. 2002b. Models of twenty asteroids from photometric data. *Icarus* 159, 369–395.
- Kaasalainen, S., Kaasalainen, M., Piironen, J., Sep. 2005. Ground reference for space remote sensing. Laboratory photometry of an asteroid model. *Astron. Astrophys.* 440, 1177–1182.
- Koschny, D., Drolshagen, G., Bobrinsky, N., 2009. The relevance of asteroid occultation measurements to near-Earth objects. In: *Hazards of Near-Earth Objects*, in press.
- Kristensen, L. K., 1984. (9) Metis Okkultationen den 19. Februar 1984. *Astronomie & Raumfahrt* 44, 76.
- Lagerkvist, C.-I., Piironen, J., Erikson, A., 2001. Asteroid photometric catalogue, fifth update. *Uppsala Astronomical Observatory*.
- Marchis, F., Kaasalainen, M., Hom, E. F. Y., Berthier, J., Enriquez, J., Hestroffer, D., Le Mignant, D., de Pater, I., Nov. 2006. Shape, size and multiplicity of main-belt asteroids. *Icarus* 185, 39–63.
- Marciniak, A., Michałowski, T., Hirsch, R., Polińska, M., Kamiński, K., Kwiatkowski, T., Kryszczyńska, A., Behrend, R., Bernasconi, L., Michałowski, J., Starczewski, S., Fagas, M., Sobkowiak, K., Apr. 2009. Photometry and models of selected main belt asteroids. VI. 160 Una, 747 Winchester, and 849 Ara. *Astron. Astrophys.* 498, 313–320.
- Marciniak, A., Michałowski, T., Kaasalainen, M., Đurech, J., Polińska, M., Kwiatkowski, T., Kryszczyńska, K., Hirsch, R., Kamiński, K., Fagas, M., Colas, F., Fauvaud, S., Santacana, G., Behrend, R., Roy, R., Oct. 2007. Photometry and models of selected main belt asteroids. IV. 184 Dejopeja, 276 Adelheid, 556 Phyllis. *Astron. Astrophys.* 473, 633–639.
- Michałowski, T., Kwiatkowski, T., Kaasalainen, M., Pych, W., Kryszczyńska, A., Dybczyński, P. A., Velichko, F. P., Erikson, A., Denchev, P., Fauvaud, S., Szabó, G. M., Mar. 2004. Photometry and models of selected main belt asteroids I. 52 Europa, 115 Thyra, and 382 Dodona. *Astron. Astrophys.* 416, 353–366.
- Millis, R. L., Elliot, J. L., 1979. Direct determination of asteroid diameters from occultation observations. In: Gehrels, T., Matthews, M. S. (Eds.), *Asteroids*. University of Arizona Press, Tucson, pp. 98–118.
- Millis, R. L., Wasserman, L. H., Bowell, E., Franz, O. G., White, N. M., Lockwood, G. W., Nye, R., Bertram, R., Klemola, A., Dunham, E., Morrison, D., Feb. 1981. The diameter of Juno from its occultation of AG+0°1022. *Astron. J.* 86, 306–313.
- Millis, R. L., Wasserman, L. H., Franz, O. G., White, N. M., Bowell, E., Klemola, A., Elliott, R. C., Smethells, W. G., Price, P. M., McKay, C. P., Steel, D. I., Everhart, E., Everhart, E. M., Feb. 1983. The diameter of 88 Thisbe from its occultation of SAO 187124. *Astron. J.* 88, 229–235.
- Ostro, S. J., Magri, C., Benner, L. A. M., Giorgini, J. D., Nolan, M. C., Hine, A. A., Busch, M. W., Margot, J. L., May 2010. Radar imaging of Asteroid 7 Iris. *Icarus* 207, 285–294.
- Sato, I., Soma, M., Hirose, T., Apr. 1993. The occultation of gamma Geminorum by the asteroid 381 Myrrha. *Astron. J.* 105, 1553–1561.
- Sato, I., Šarounová, L., Fukushima, H., May 2000. Size and shape of Trojan asteroid Diomedes from its occultation and photometry. *Icarus* 145, 25–32.

- Schmidt, B. E., Thomas, P. C., Bauer, J. M., Li, J., McFadden, L. A., Mutchler, M. J., Radcliffe, S. C., Rivkin, A. S., Russell, C. T., Parker, J. W., Stern, S. A., Oct. 2009. The shape and surface variation of 2 Pallas from the Hubble Space Telescope. *Science* 326, 275–278.
- Shevchenko, V. G., Tedesco, E. F., Sep. 2006. Asteroid albedos deduced from stellar occultations. *Icarus* 184, 211–220.
- Slivan, S. M., Binzel, R. P., Crespo da Silva, L. D., Kaasalainen, M., Lyndaker, M. M., Krčo, M., Apr. 2003. Spin vectors in the Koronis family: comprehensive results from two independent analyses of 213 rotation lightcurves. *Icarus* 162, 285–307.
- Sôma, M., Hayamizu, T., Miyashita, K., Setoguchi, T., Hirose, T., 2007. Occultation by (22) Kalliope and its satellite Linus. In: *Proc. International Astronomical Union*. Vol. 3. pp. 130–131.
- Stamm, J., 1985. Asteroidal appulse and occultation observations. *Occ. Newsl.* 3, 296–299.
- Stamm, J., 1989. Reports of asteroidal appulses and occultations. *Occ. Newsl.* 5, 327–328.
- Tanga, P., Delbo, M., Nov. 2007. Asteroid occultations today and tomorrow: toward the GAIA era. *Astron. Astrophys.* 474, 1015–1022.
- Tanga, P., Hestroffer, D., Cellino, A., Lattanzi, M., Di Martino, M., Zappalà, V., Apr. 2003. Asteroid observations with the Hubble Space Telescope. II. Duplicity search and size measurements for 6 asteroids. *Astron. Astrophys.* 401, 733–741.
- Taylor, G. E., Dunham, D. W., Apr. 1978. The size of minor planet 6 Hebe. *Icarus* 34, 89–92.
- Tedesco, E. F., Noah, P. V., Noah, M., Price, S. D., Oct. 2004. IRAS Minor Planet Survey V6.0. NASA Planetary Data System 12.
- Thompson, B., Yeelin, T., Dec. 2006. Duplicity in 16 Piscium confirmed from its occultation by 7 Iris on 2006 May 5. *Publ. Astron. Soc. Pacific* 118, 1648–1655.
- Timerson, B., Āurech, J., Aguirre, S., Benner, L., Blacnhette, D., Breit, D., Campbell, S., Campbell, R., Carlisle, R., Castro, E., Clark, D., Clark, J., Correa, A., Coughlin, K., Degenhardt, S., Dunham, D., Fleishman, R., Frankenberger, R., Gabriel, P., Harris, B., Herald, D., Hicks, M., Hofer, G., Holmes, A., Jones, R., Lambert, R., Lucas, G., Lyzenga, G., Macdougall, C., Maley, P., Morgan, W., Mroz, G., Nolthenius, R., Nugent, R., Preston, S., Rodriguez, C., Royer, R., Sada, P., Sanchez, E., Sanford, B., Sorensen, R., Stanton, R., Venable, R., Vincent, M., Wasson, R., Wilson, E., Jul. 2009. A trio of well-observed asteroid occultations in 2008. *Minor Planet Bulletin* 36, 98–100.
- Torppa, J., Kaasalainen, M., Michalowski, T., Kwiatkowski, T., Kryszczyńska, A., Denchev, P., Kowalski, R., Aug. 2003. Shapes and rotational properties of thirty asteroids from photometric data. *Icarus* 164, 346–383.
- Warner, B. D., Āurech, J., Fauerbach, M., Marks, S., Oct. 2008. Shape and spin models for four asteroids. *Minor Planet Bulletin* 35, 167–171.
- Warner, B. D., Harris, A. W., Pravec, P., Jul. 2009. The asteroid lightcurve database. *Icarus* 202, 134–146.
- Wasserman, L. H., Millis, R. L., Franz, O., Jun. 1986. The occultation of AG+20°1138 by 129 Antigone on 11 April 1985. *Bulletin of the AAS* 18, 797.
- Wasserman, L. H., Millis, R. L., Franz, O. G., Bowell, E., White, N. M., Giclas, H. L., Martin, L. J., Elliot, J. L., Dunham, E., Mink, D., Baron, R., Honeycutt, R. K., Henden, A. A., Kephart, J. E., A'Hearn, M. F., Reitsema, H. J., Radick, R., Taylor, G. E., Feb. 1979. The diameter of Pallas from its occultation of SAO 85009. *Astron. J.* 84, 259–268.

List of occultations

Asteroid	Date	N_{total}	N_{phot}	$\Delta\phi$ [deg]	t_{mean} [s]	$ \Delta\tau $ [s]		Reference
						model 1	model 2	
2 Pallas	1978/05/29	8	8	2.6	30.1			Wasserman et al. (1979)
	1983/05/29	121	18	2.5	34.4	0.24		Dunham et al. (1990)
	1985/10/24	3	0	0.4	27.9	0.02		Stamm (1985)
	2001/06/09	3	3	0.8	25.1			
	2006/06/12	4	4	0.5	35.4			
3 Juno	1979/12/11	17	14	13.6	57.6	1.42		Millis et al. (1981)
	2000/05/24	5	0	0.6	17.0	0.19		
5 Astraea	2008/06/06	13	3	0.3	13.8	0.11	0.23	
6 Hebe	1977/03/05	5	0	0.1	3.3	0.12		Taylor and Dunham (1978)
7 Iris	2005/02/17	4	0	0.1	7.2	0.20	0.12	
	2006/05/05	4	1	0.1	4.2	0.59	0.54	Thompson and Yeelin (2006)
8 Flora	2004/10/29	7	6	0.1	6.2	0.03	0.27	Dunham (2005)
9 Metis	1984/02/19	8	1	1.2	16.6	0.98		Kristensen (1984)
	1989/08/06	5	1	3.2	12.7	0.31		Stamm (1989)
	2001/09/07	7	5	0.2	3.1	0.07		Dunham (2002)
	2008/09/12	20	15	1.8	35.5	0.67		Timerson et al. (2009)
10 Hygiea	2002/09/07	8	6	1.9	110.1	0.66	2.17	
16 Psyche	2004/05/16	4	1	0.7	12.9	0.15	0.30	
	2010/08/21	14	14	1.9	7.1			
17 Thetis	2007/04/21	16	9	0.6	6.0	0.59	0.46	Koschny et al. (2009)
22 Kalliope	2006/11/07	8	5	1.4	24.2	0.53		Sôma et al. (2007)
28 Bellona	2002/05/05	8	4	0.7	8.1	0.47	0.54	
34 Circe	2004/02/10	4	4	0.4	29.1			
39 Laetitia	1998/03/21	19	2	1.4	9.7	0.37		Dunham (1999)
41 Daphne	1999/07/02	16	3	3.6	32.7	0.50		Dunham et al. (2002)
52 Europa	1983/04/26	10	2	0.8	9.5	0.47		
	2005/12/03	12	10	0.4	6.7	0.08		
54 Alexandra	2005/05/17	11	6	10.3	41.7	0.22	0.04	Dunham (2006)
55 Pandora	2007/02/18	9	5	3.0	3.8	0.63		
63 Ausonia	2000/12/22	3	3	0.2	2.3			
64 Angelina	2004/07/03	6	6	0.0	1.2			
68 Leto	1999/05/23	3	1	0.1	5.5	0.10	0.19	
80 Sappho	2010/06/04	11	9	1.0	5.6	0.94	0.24	
85 Io	1995/12/10	8	0	3.7	15.6	0.30		Dunham (1998)
	2004/12/07	5	4	0.7	13.8	0.36		
	2004/12/12	15	9	1.4	12.2	0.10		
	2005/05/15	2	2	0.1	4.3			
88 Thisbe	1981/10/07	12	0	1.2	9.8	0.32	0.35	Millis et al. (1983)
	2007/02/21	6	3	3.7	14.0	0.52	0.85	
89 Julia	2005/08/13	6	1	1.9	7.6	0.06		
	2006/12/04	4	4	0.2	9.0			
95 Arethusa	2009/03/07	8	5	0.6	8.5	0.29		
107 Camilla	2004/09/05	3	3	1.3	12.3			
129 Antigone	1985/04/11	5	3	4.0	69.5	6.75		Wasserman et al. (1986)
	2001/09/09	5	0	2.5	8.4	0.23		
	2009/02/13	4	4	1.8	7.9			
130 Elektra	2010/02/20	7	6	0.7	11.7			
152 Atala	2006/05/07	8	5	7.5	3.3	0.69	0.75	
158 Koronis	2005/12/13	7	4	0.1	1.4	0.10	0.12	
165 Loreley	2009/06/29	5	4	0.6	33.0	0.29	0.08	
167 Urda	2001/07/23	3	2	0.1	3.3	0.08	0.01	
208 Lacrimosa	2003/12/31	5	2	0.2	4.6	0.14	0.30	
276 Adelheid	2002/03/09	3	1	1.3	5.7	0.41	0.45	

List of occultations

Asteroid	Date	N_{total}	N_{phot}	$\Delta\phi$ [deg]	t_{mean} [s]	$ \Delta\tau $ [s]		Reference
						model 1	model 2	
302 Clarissa	2004/06/24	3	3	0.1	2.7			
306 Unitas	2004/07/06	5	4	0.9	8.0	0.94	1.10	
372 Palma	2007/01/26	21	11	3.0	10.8	0.14	0.23	
	2009/09/10	4	3	0.6	8.2	0.07	0.13	
409 Aspasia	2005/09/29	2	2	0.1	3.0			
	2006/10/08	7	7	0.8	10.3			
	2006/12/20	3	2	0.4	9.6	0.48	0.38	
	2008/02/05	5	3	0.9	20.8	0.50	0.22	
	2008/02/12	10	10	2.8	31.4			
	2009/02/06	2	2	0.7	9.0			
471 Papagena	1987/01/24	5	2	3.3	17.7	0.84	0.37	
747 Winchester	2008/05/01	9	6	0.8	11.7	0.25	0.37	
	2009/09/05	6	5	1.3	16.9			
849 Ara	2009/01/27	7	4	0.6	1.6	0.75	0.34	
925 Alphonsina	2003/12/15	7	7	0.6	5.5			
	2003/12/22	27	12	1.8	3.9	0.46	0.69	
1263 Varsavia	2003/07/18	31	20	1.4	1.6	0.04	0.04	

Table 1: List of occultations used for deriving asteroid sizes. Here N_{total} is the total number of chords used for fitting, N_{phot} is the number of chords observed by means of a photometric detector, video, or CCD, $\Delta\phi$ is the angle of asteroid's rotation between the first and the last reported timings, and t_{mean} is the the mean duration of occultation. For each occultation observed visually, the average absolute time shift $|\Delta\tau|$ of visual chords is listed.

List of observers

(5) *Astraea* 2008-06-06

T. Janík, CZ
 Z. Moravec, CZ
 H. Raab, AT
 V. Čejka, CZ
 J. Mánek, CZ
 F. Lomoz, CZ
 J. Jindra, CZ
 P. Kušnirák, CZ
 J. Urban, CZ
 R. Píffl & T. Maruška & I. Majchrovič, AT
 M. Antoš, CZ
 G. Dangel, AT
 J. Ďurech, CZ
 P. Zelený, CZ
 J. Mocek, CZ
 M. Kročil, CZ
 M. Kapka, SK
 D. Kapetanakis, GR
 H. Denzau, DE
 J. Kopplin, DE

(16) *Psyche* 2010-08-21

J. Brooks, Winchester, VA, USA
 S. Conard, Gamber, MD, USA
 D. Dunham, Seymour, TX, USA (5)
 A. Scheck, Scaggsville, MD, USA
 C. Ellington, Highland Village, TX, USA
 P. Maley, Annetta South, TX, USA
 R. Tatum, Richmond, VA, USA
 P. Maley, Godley, TX, USA
 H. & K. Abramson, Mechanicsville, VA, USA
 D. Caton, Boone, NC, USA
 E. Iverson, Athens, TX, USA
 R. Suggs & B. Cooke, Huntsville, AL, USA
 J. Faircloth, Kinston, NC, USA

(80) *Sappho* 2010-06-04

P. Birtwhistle, UK
 C. Ratinaud, FR
 T. Haymes, UK
 J. Lecacheux, FR
 G. Regheere, FR
 O. Dechambre, FR
 F. Vachier & S. Vaillant & J. Berthier, FR
 T. Midavaine, FR
 E. Bredner & F. Colas, FR
 A. Leroy & S. Bouley & R. Palmade & G. Canaud, FR
 E. Frappa, FR
 G. Bonatti & D. Del Vecchio, IT
 P. Baruffetti & A. Bugliani & G. Tonlorenzi, IT

(95) *Arethusa* 2009-03-07

A. Carcich, Wantage, NJ, USA
 W. Rauscher, Doylestown, PA, USA

List of observers

G. Nason, West Lorne, ON, Canada
 R. Sauder, Narvon, PA, USA
 S. Conard, Gamber, MD, USA
 B. Huxtable, Gambrills, MD, USA
 D. Dunham, MD & VA, USA (3)
 H. Abramson, Smithfield, VA, USA

(129) Antigone 2009-02-13

R. Cadmus, Grinnell, IA, USA
 A. Carcich, Lacey, NJ, USA
 S. Messner, Morning Sun, IA, USA
 D. Dunham, Glen Rock, PA, USA
 S. Conard, Gamber, MD, USA
 B. Huxtable, Gambrills, MD, USA
 A. Olsen, Urbana, IL, USA

(130) Elektra 2010-02-20

A. Elliott, UK
 C. Ratinaud, FR
 R. Miles, UK
 M. Cole, UK
 A. Pratt, UK
 P. Birtwhistle, UK
 T. Haymes, UK
 J.-M. Winkel, NL
 R. & E. Simonson, UK
 G. Rousseau, FR

(165) Loreley 2009-06-29

R. Peterson, Scottsdale, AZ, USA
 W. Morgan, Wilton, CA, USA
 D. Machholz, Colfax, CA, USA
 D. Dunham, Blue Canyon, CA & NV, USA (3)

(372) Palma 2009-09-10

D. Herald, Kambah, ACT, AU
 H. Pavlov, Marsfield, AU
 D. Gault, Hawkesbury Heights, AU
 J. Broughton, Reedy Creek, QLD, AU
 C. Wyatt, Walcha, NSW, AU
 J. Bradshaw, Samford, QLD, AU

(409) Aspasia 2008-02-05

C. Ninet, FR
 M. Boutet, FR
 J. Sanchez, FR
 G. Faure, FR
 E. Frappa, FR
 S. Bolzoni, IT
 S. Sposetti, CH
 G. Sbarufatti, IT
 R. Di Luca, IT

(409) Aspasia 2008-02-12

J. Denis, FR

List of observers

T. Flatrès & J.-J. Sacré, FR
 M. Jennings, UK
 P. Baudouin, FR
 M. Audejean, FR
 O. Dechambre, FR
 B. Christophe, FR
 T. Midavaine, J. Langlois, FR
 D. Fiel, FR
 A. Leroy & G. Canaud, FR
 J. Lecacheux, FR
 E. Frappa, FR
 F. Van Den Abbeel, BE
 C. Gros, FR
 E. Bredner, FR
 C. Demeautis & D. Matter, FR
 S. Bolzoni, IT
 A. Manna, CH
 S. Klett, CH
 S. Sposetti, CH
 M. Parl, DE
 P. Corelli, IT
 R. Di Luca, IT

(409) Aspasia 2009-02-06

D. Snyder, Bisbee, AZ, USA
 P. Sada, Observatorio UDEM, Mexico

(747) Winchester 2008-05-01

D. Koschny, NL
 H. De Groot, NL
 A. Scholten, NL
 H. Rutten, NL
 M. Rain, DE
 E. Frappa & A. Klotz, FR
 H. Bill & M. Jung, DE
 J. Müller & U. Appel, DE
 W. Rothe, DE
 I. Majchrovič & R. Piff, SK
 A. Galád, SK
 T. Pauwels & P. De Cat, BE

(747) Winchester 2009-09-05

D. Gault, Macquarie Woods, NSW, AU
 J. Broughton, Reedy Creek, QLD, AU
 D. Lowe, Leyburn, QLD, AU
 S. Quirk, Mudgee, NSW, AU
 P. Purcell, Weston Creek, ACT, AU
 D. Herald, ACT, AU (2)
 C. Wyatt, Narrabri, NSW, AU
 J. Betts, Hawkesbury Heights, NSW, AU
 S. Russell, Orange, NSW, AU

(849) Ara 2009-01-27

R. Stanton, Three Rivers, CA, USA
 D. Breit, Morgan Hill, CA, USA

List of observers

R. Royer, Springville, CA, USA
R. Nolthenius, Cabrillo College, CA, USA
B. Stine, Weldon, CA, USA
R. Peterson, AZ, USA (2)

Table 2: List of observers who participated in observations presented in Table 1 that were not included in the database published by Dunham and Herald (2009). If some observer provided more than one chord, the number of chords is given in parentheses.

List of results

Asteroid	D [km]	λ_p [deg]	β_p [deg]	P [hr]	D_{IRAS} [km]	rms_1 [km]	rms_2 [km]	Reference
2 Pallas	539 ± 28	35	-12	7.81323	498 ± 19	14.2	16.6	Torppa et al. (2003)
3 Juno	252 ± 29	103	27	7.209531	234 ± 11	14.3	17.4	Kaasalainen et al. (2002b)
5 Astraea	115 ± 6	126	40	16.80061	119 ± 7	3.2	3.4	Ďurech et al. (2009)
6 Hebe	180 ± 40	340	42	7.274471	185 ± 3	7.7	9.5	Torppa et al. (2003)
7 Iris	198 ± 27	20	14	7.138840	200 ± 10	13.7	26.2	Kaasalainen et al. (2002b)
	199 ± 26	199	-2			13.2	27.7	
8 Flora	141 ± 10	155	6	12.86667	136 ± 2	4.8	5.1	Torppa et al. (2003)
	140 ± 7	335	-5			3.7	3.8	
9 Metis	169 ± 20	180	22	5.079176		10.2	12.4	Torppa et al. (2003)
								Timerson et al. (2009)
10 Hygiea	351 ± 27	122	-44	27.65905	407 ± 7	13.8	14.0	Hanuš and Ďurech (2010)
	443 ± 45	312	-42			22.5	24.1	
16 Psyche	225 ± 20	33	-7	4.195948	253 ± 4	10.0	11.1	Kaasalainen et al. (2002b)
	225 ± 36	213	1			17.8	18.0	
17 Thetis	77 ± 8	236	20	12.26603	90 ± 4	4.0	6.1	Ďurech et al. (2009)
22 Kalliope	143 ± 10	196	3	4.148200	181 ± 5	5.1	5.7	Kaasalainen et al. (2002b)
28 Bellona	97 ± 11	282	6	15.70785	121 ± 3	5.4	5.8	this work
	100 ± 10	102	-8			5.1	6.1	
34 Circe	96 ± 10	94	35	12.17458	114 ± 3	1.8		Ďurech et al. (2009)
	107 ± 10	275	51			2.0		
39 Laetitia	163 ± 12	323	32	5.138238	150 ± 9	6.2	14.4	Kaasalainen et al. (2002b)
41 Daphne	187 ± 20	198	-32	5.98798	174 ± 12	10.2	11.0	Kaasalainen et al. (2002a)
52 Europa	293 ± 30	251	35	5.629958	303 ± 5	14.9	16.5	Michalowski et al. (2004)
54 Alexandra	135 ± 20	156	13	7.022641	166 ± 3	10.1	10.1	Warner et al. (2008)
	142 ± 9	318	23	7.022649		4.7	4.9	
55 Pandora	70 ± 7	223	18	4.804043	67 ± 3	3.3	6.0	Torppa et al. (2003)
63 Ausonia	90 ± 18	120	-15	9.29759	103 ± 2	8.9		Torppa et al. (2003)
64 Angelina	51 ± 10	317	17	8.75032		5.1		this work
	52 ± 10	137	14			2.7		
68 Leto	148 ± 25	103	43	14.84547	123 ± 5	6.5	8.3	Hanuš and Ďurech (2010)
	151 ± 25	290	23			12.6	15.9	
80 Sappho	67 ± 11	194	-26	14.03087	78 ± 2	5.6	8.1	Ďurech et al. (2009)
85 Io	163 ± 15	95	-65	6.874783	155 ± 4	7.4	7.9	this work
88 Thisbe	204 ± 14	72	60	6.04131	201 ± 5	7.1	12.5	this work
	220 ± 16	247	50			6.5	13.9	Torppa et al. (2003)
89 Julia	140 ± 10	8	-13	11.38834	151 ± 3	4.8	5.0	this work
95 Arethusa	147 ± 32	149	33	8.70221	136 ± 10	15.8	18.7	this work
107 Camilla	214 ± 28	73	54	4.843928	223 ± 17	14.2		Torppa et al. (2003)
129 Antigone	118 ± 19	207	58	4.957154		9.4	10.7	Torppa et al. (2003)
130 Elektra	191 ± 14	64	-88	5.224664	182 ± 12	7.2		Ďurech et al. (2007)
152 Atala	65 ± 8	347	47	6.24472		3.9	9.3	Ďurech et al. (2009)
158 Koronis	38 ± 5	30	-64	14.20569	35 ± 1	1.7	2.4	Slivan et al. (2003)
165 Loreley	171 ± 8	174	29	7.224387	155 ± 5	3.9	4.2	this work
167 Urda	51 ± 15	107	-69	13.06133	40 ± 2	1.2	2.0	Slivan et al. (2003)
	44 ± 15	249	-68			1.1	1.4	Warner et al. (2008)
208 Lacrimosa	45 ± 10	20	-75	14.0769	41 ± 2	3.7	5.6	Slivan et al. (2003)
	45 ± 10	176	-68			1.7	2.4	
276 Adelheid	125 ± 15	9	-4	6.31920	122 ± 8	5.0	8.9	Marciniak et al. (2007)
	117 ± 15	199	-20			4.8	9.5	
302 Clarissa	43 ± 4	28	-72	14.47670	39 ± 3	2.0		Hanuš and Ďurech (2010)
	43 ± 11	190	-72			5.5		
306 Unitas	49 ± 5	79	-35	8.73875	47 ± 2	1.4	2.7	Ďurech et al. (2009)
	53 ± 5	253	-17			1.6	3.2	

List of results

Asteroid	D [km]	λ_p [deg]	β_p [deg]	P [hr]	D_{IRAS} [km]	rms ₁ [km]	rms ₂ [km]	Reference
372 Palma	187 ± 20	221	-47	8.58189	189 ± 3	10.1	10.6	Hanuš and Ďurech (2010)
	198 ± 26	44	17	8.58191		13.2	13.8	
409 Aspasia	173 ± 17	3	30	9.02145	162 ± 7	8.7	10.5	Warner et al. (2008)
471 Papagena	137 ± 25	223	67	7.11539	134 ± 5	12.4	15.5	Hanuš and Ďurech (2010)
747 Winchester	171 ± 15	304	-60	9.41480	172 ± 3	7.6	8.3	Marciniak et al. (2009) this work
849 Ara	76 ± 14	223	-40	4.116391	62 ± 3	7.0	17.8	Marciniak et al. (2009)
925 Alphonsina	58 ± 16	294	41	7.87754	54 ± 3	8.0	11.5	Hanuš and Ďurech (2010)
1263 Varsavia	41 ± 8	341	-14	7.16495	49 ± 1	3.9	4.0	this work

Table 3: The table lists the equivalent diameter D with its estimated uncertainty, the spin vector ecliptic coordinates λ_p and β_p , the sidereal rotation period P , the diameter D_{IRAS} derived from the IRAS infrared measurements by Tedesco et al. (2004), the rms residual of the fit with visual chords allowed to move along the relative velocity vector (rms₁) and with visual chords fixed (rms₂), and the reference to the paper, where the original shape model was published. If one of two possible pole directions and the corresponding shape model is preferred, it is printed in bold font.

Aspect data for new observations						
Date	r [AU]	Δ [AU]	α [deg]	λ [deg]	β [deg]	Observer
(28) Bellona						
2007 04 28.2	2.635	1.684	9.0	196.8	12.8	Warner
2007 04 29.3	2.637	1.690	9.4	196.6	12.8	Warner
2007 05 04.3	2.644	1.723	11.0	195.8	12.8	Warner
2007 05 10.2	2.653	1.770	13.0	195.0	12.6	Warner
2008 06 06.3	3.143	2.297	12.0	295.0	8.5	Pilcher
2008 06 07.3	3.144	2.288	11.7	294.9	8.5	Pilcher
2008 06 10.3	3.146	2.265	10.9	294.5	8.6	Pilcher
2008 06 14.3	3.148	2.237	9.7	293.9	8.6	Pilcher
2008 06 24.3	3.154	2.184	6.6	292.2	8.5	Pilcher
2008 07 02.3	3.159	2.160	4.2	290.6	8.3	Pilcher
2008 07 06.3	3.161	2.154	3.1	289.8	8.2	Pilcher
2008 08 02.2	3.174	2.234	8.3	284.4	7.1	Pilcher
2010 12 16.4	2.385	1.517	14.0	118.9	-9.4	Pilcher
2010 12 19.3	2.383	1.495	12.9	118.5	-9.4	Pilcher
2010 12 22.4	2.382	1.474	11.6	118.1	-9.3	Pilcher
(747) Winchester						
2008 05 09.3	3.949	3.031	7.0	246.7	22.3	Pilcher
2008 05 12.3	3.946	3.015	6.5	246.1	22.4	Pilcher
2008 05 13.3	3.945	3.011	6.4	245.9	22.4	Pilcher
2008 05 26.3	3.932	2.976	5.6	243.3	22.4	Pilcher
2008 05 27.9	3.930	2.975	5.7	243.0	22.3	Galád
2008 05 28.9	3.929	2.975	5.7	242.8	22.3	Galád
2008 05 29.9	3.928	2.975	5.8	242.6	22.3	Galád
2008 05 30.9	3.927	2.975	5.9	242.4	22.2	Galád

Table 4: The table lists asteroid distance from the Sun r , from the Earth Δ , the solar phase angle α , and the geocentric ecliptic coordinates of the asteroid (λ, β) .

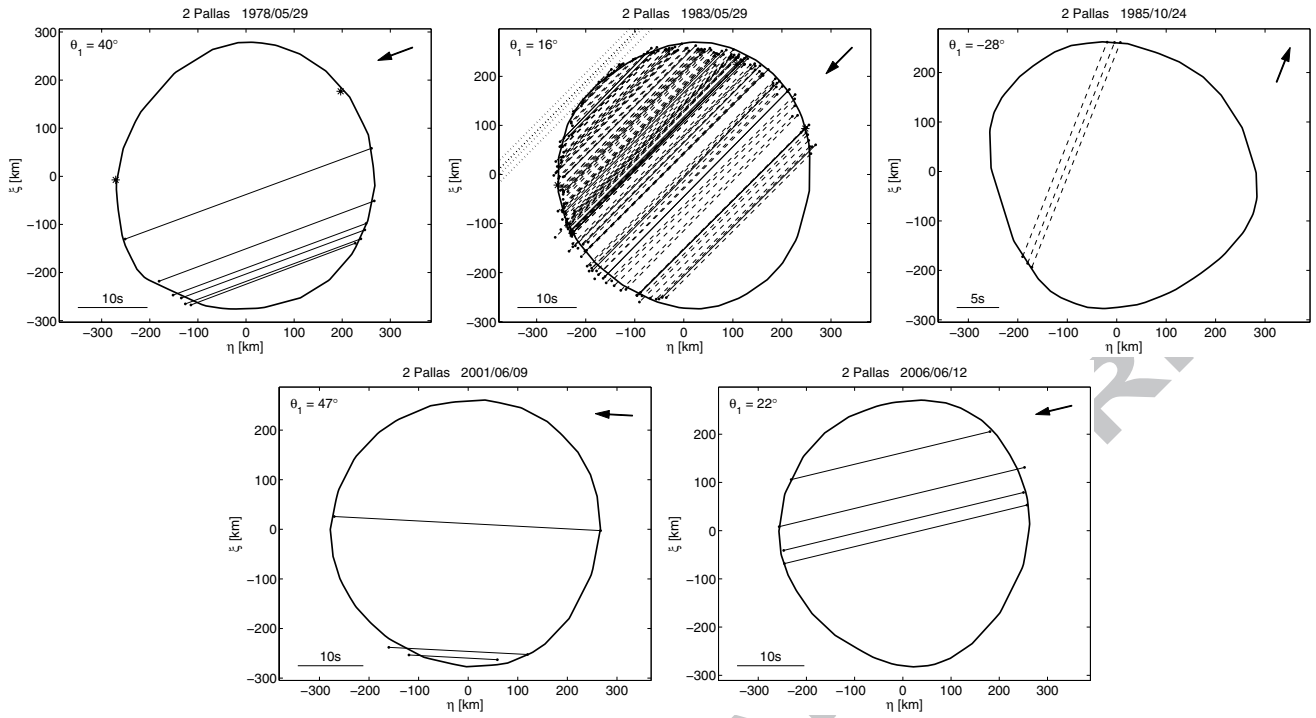


Figure 2: (2) Pallas

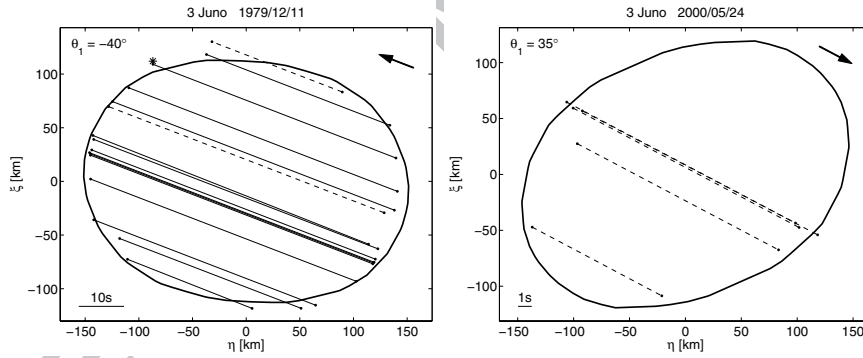


Figure 3: (3) Juno

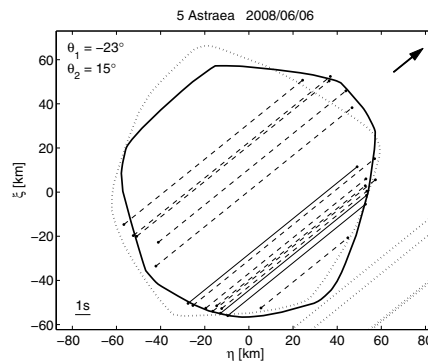


Figure 4: (5) Astraea. The solid contour corresponds to the model with the pole direction ($126^\circ, 40^\circ$), the dotted one to the pole ($310^\circ, 44^\circ$).

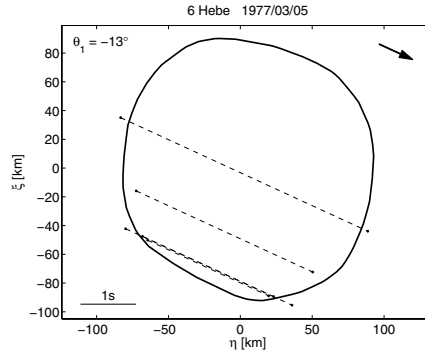


Figure 5: (6) Hebe.

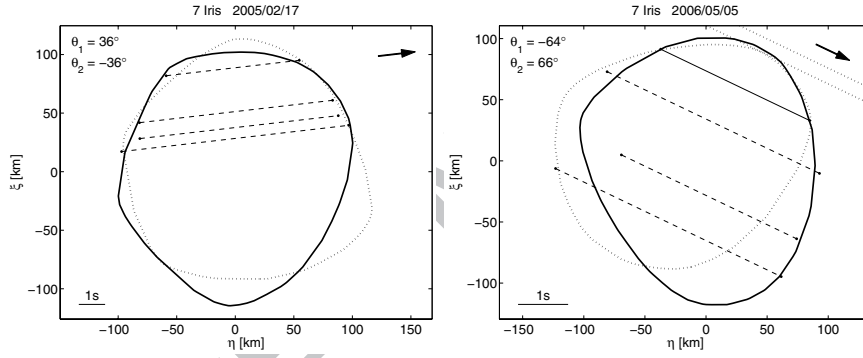


Figure 6: (7) Iris. The solid contour corresponds to the pole $(20^\circ, 14^\circ)$ and the dotted one to the pole $(199^\circ, -2^\circ)$.

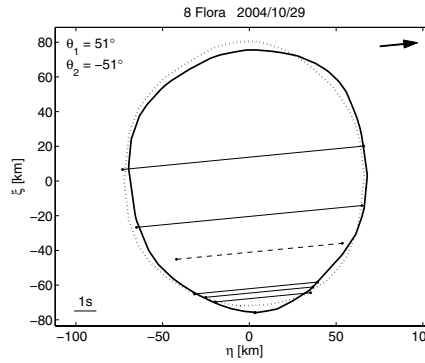


Figure 7: (8) Flora. The solid contour corresponds to the pole $(335^\circ, -5^\circ)$, the dotted one to $(155^\circ, 6^\circ)$.

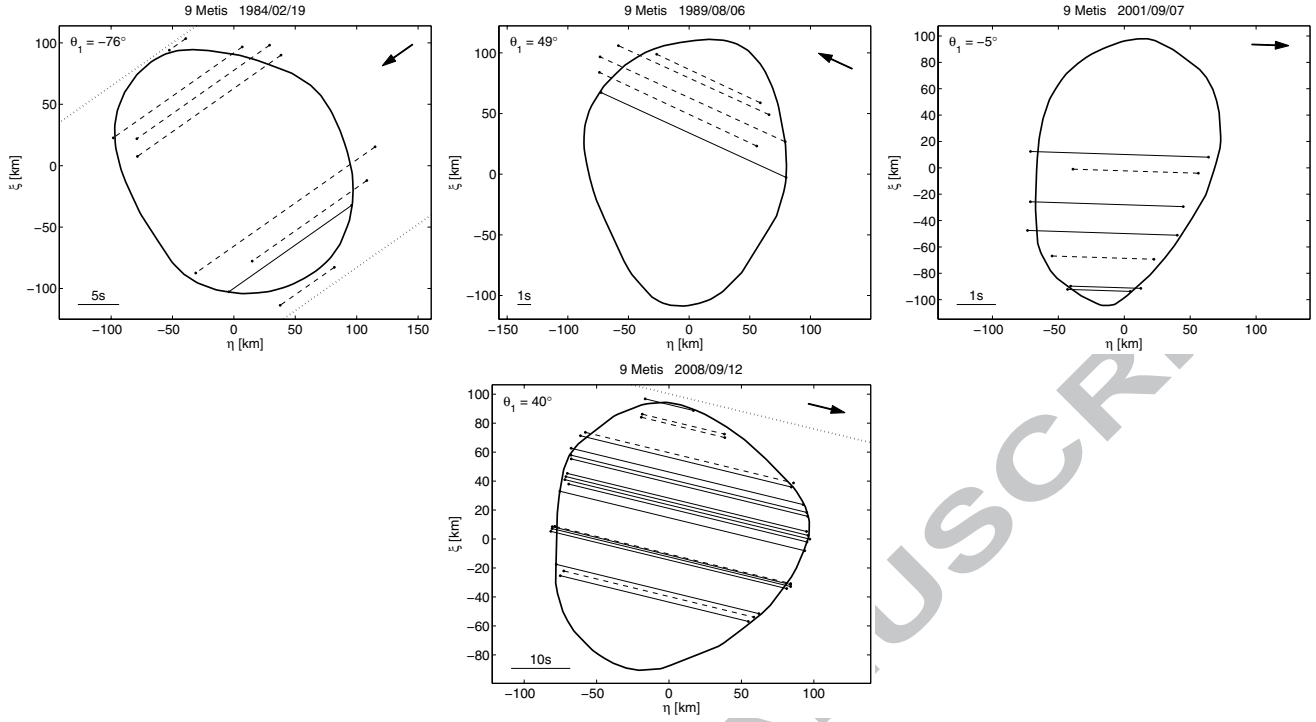


Figure 8: (9) Metis.

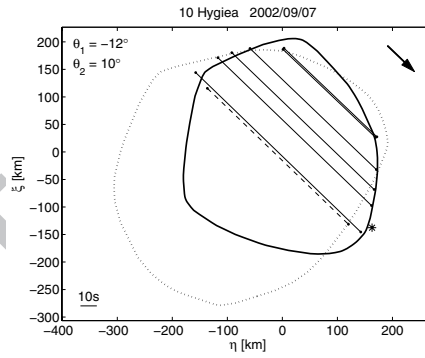


Figure 9: (10) Hygiea. The solid contour corresponds to the pole $(122^\circ, -44^\circ)$, the dotted one to $(312^\circ, -42^\circ)$.

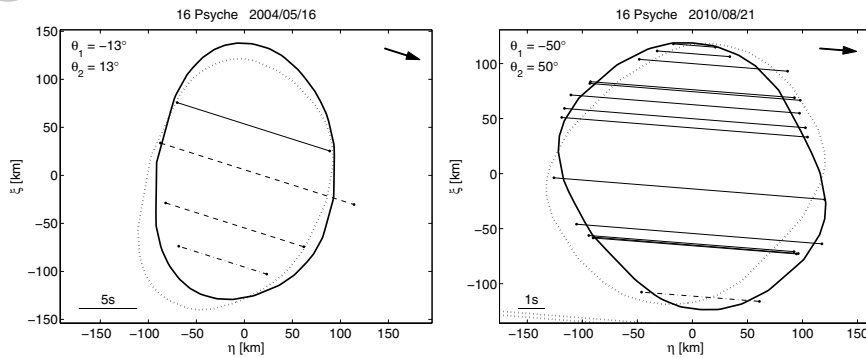


Figure 10: (16) Psyche. The solid contour corresponds to the pole $(33^\circ, -7^\circ)$, the dotted one to $(213^\circ, 1^\circ)$.

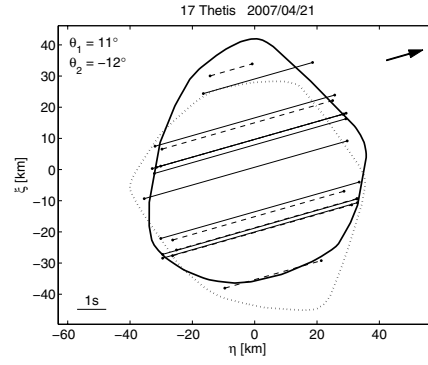


Figure 11: (17) Thetis. The solid contour corresponds to the pole $(236^\circ, 20^\circ)$, the dotted one to $(55^\circ, 10^\circ)$.

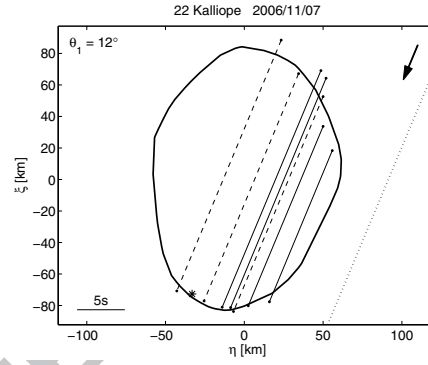


Figure 12: (22) Kalliope.

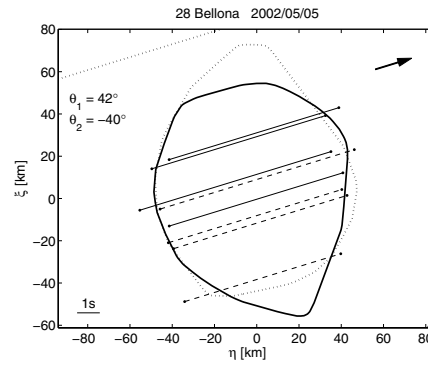


Figure 13: (28) Bellona. The solid contour corresponds to the pole $(282^\circ, 6^\circ)$, the dotted one to $(102^\circ, -8^\circ)$.

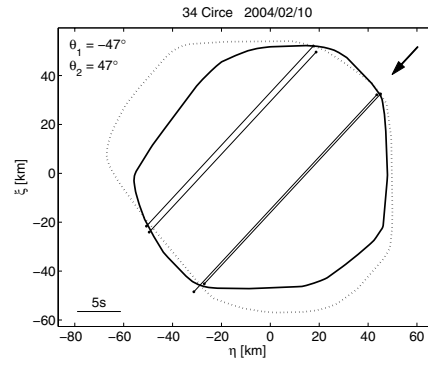


Figure 14: (34) Circe. The solid profile corresponds to the pole $(94^\circ, 35^\circ)$, the dotted one to $(275^\circ, 51^\circ)$.

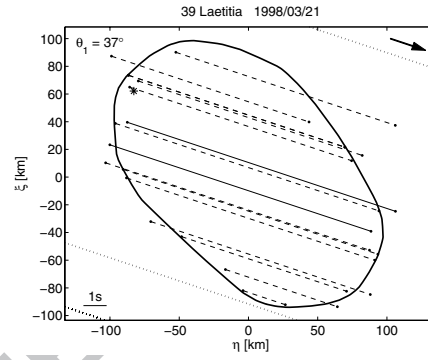


Figure 15: (39) Laetitia.

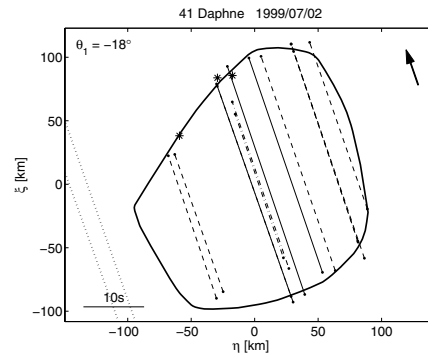


Figure 16: (41) Daphne.

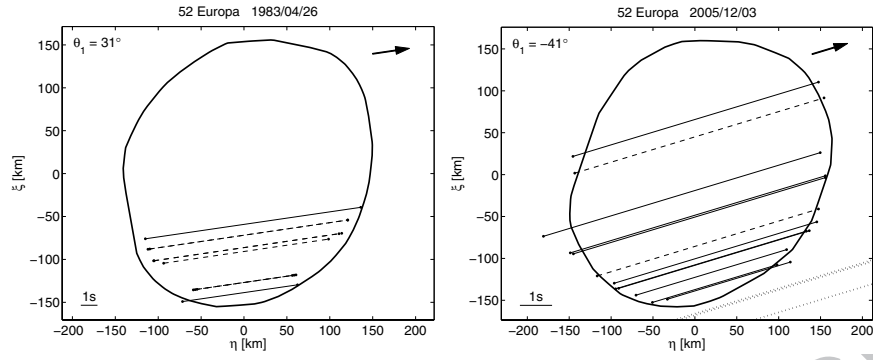


Figure 17: (52) Europa.

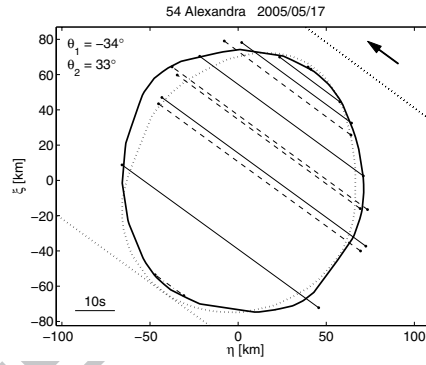


Figure 18: (54) Alexandra. The solid profile corresponds to the pole $(318^\circ, 23^\circ)$, the dotted one to $(156^\circ, 13^\circ)$.

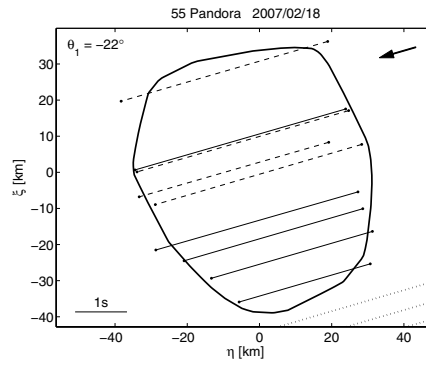


Figure 19: (55) Pandora.

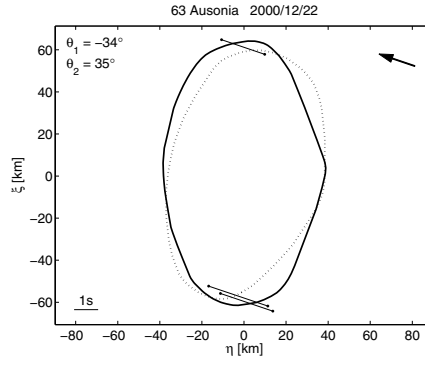


Figure 20: (63) Ausonia. The solid profile corresponds to the pole $(120^\circ, -15^\circ)$, the dotted one to $(305^\circ, -21^\circ)$.

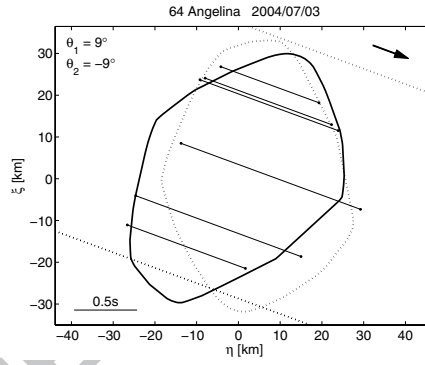


Figure 21: (64) Angelina. The solid profile corresponds to the pole $(137^\circ, 14^\circ)$, the dotted one to $(317^\circ, 17^\circ)$.

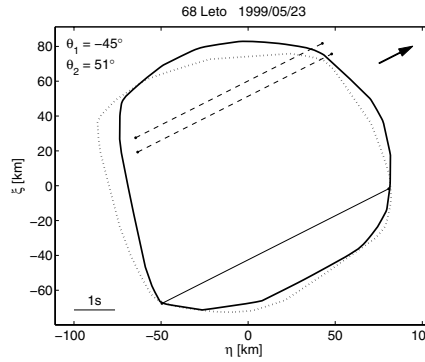


Figure 22: (68) Leto. The solid profile corresponds to the pole $(103^\circ, 43^\circ)$, the dotted one to $(209^\circ, 23^\circ)$.

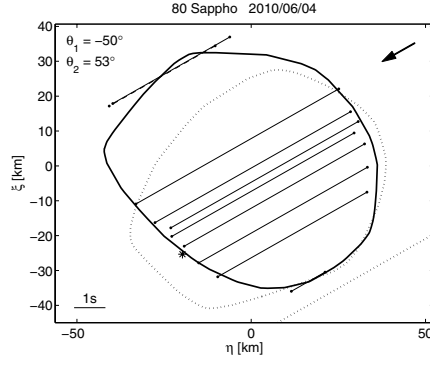


Figure 23: (80) Sappho. The solid profile corresponds to the pole $(194^\circ, -26^\circ)$, the dotted one to $(6^\circ, -16^\circ)$.

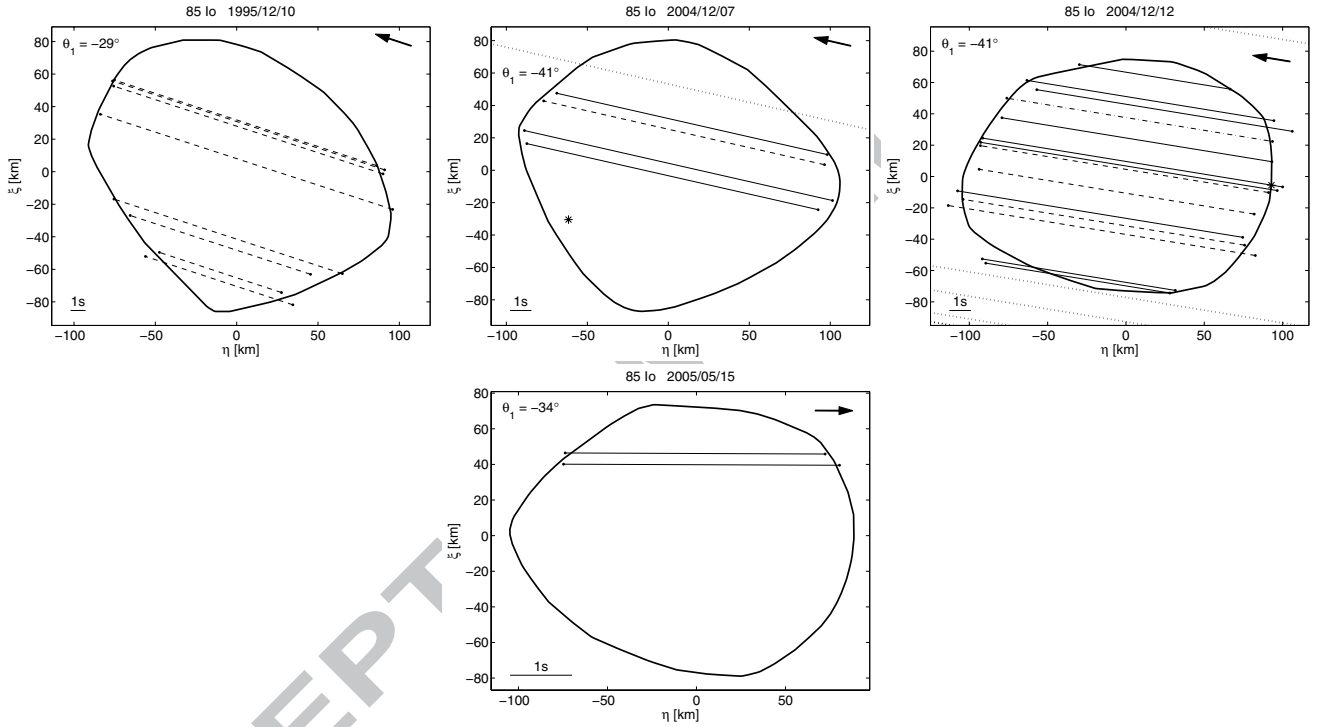


Figure 24: (85) Io.

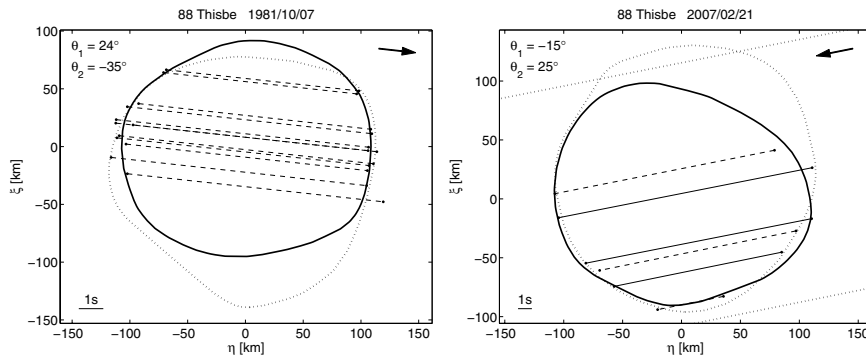


Figure 25: (88) Thisbe. The solid profile corresponds to the pole $(72^\circ, 60^\circ)$, the dotted one to $(247^\circ, 50^\circ)$.

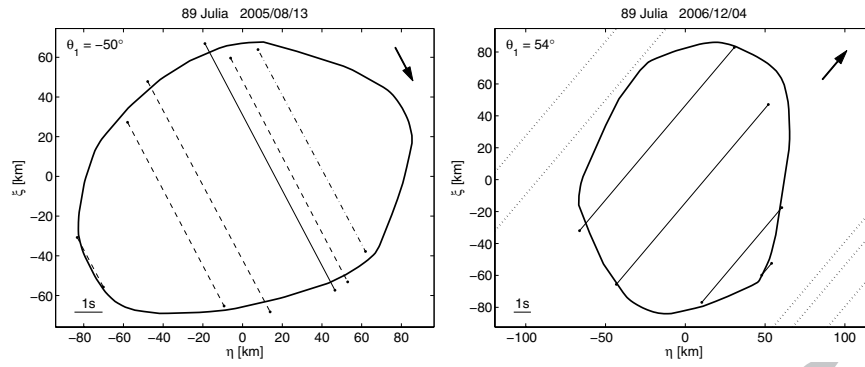


Figure 26: (89) Julia

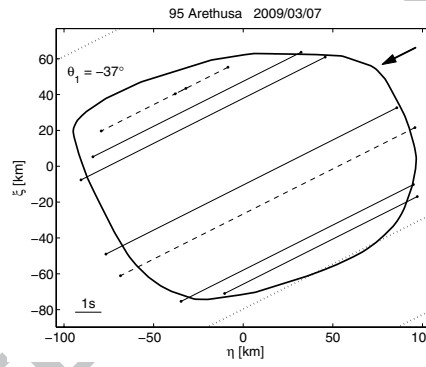


Figure 27: (95) Arethusa.

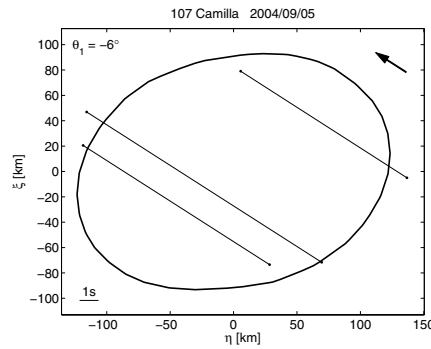


Figure 28: (107) Camilla.

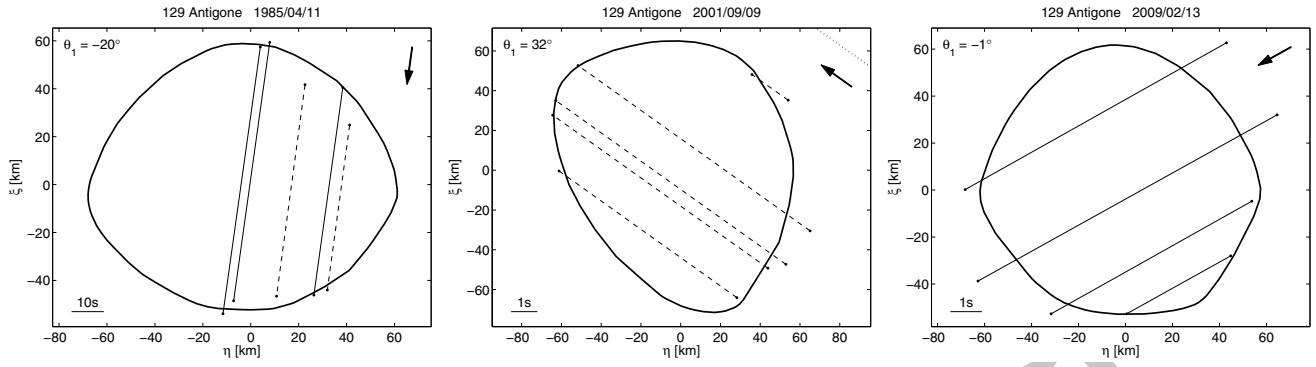


Figure 29: (129) Antigone.

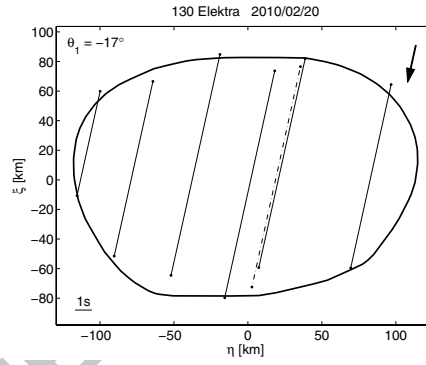


Figure 30: (130) Elektra.

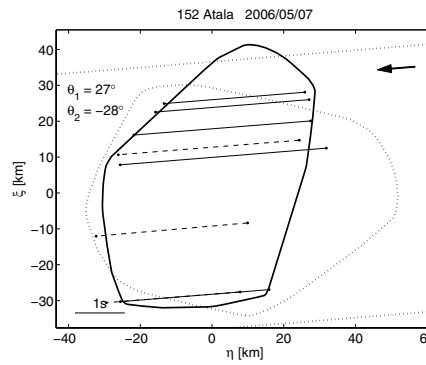


Figure 31: (152) Atala. The solid profile corresponds to the pole $(347^\circ, 47^\circ)$, the dotted one to $(199^\circ, 62^\circ)$.

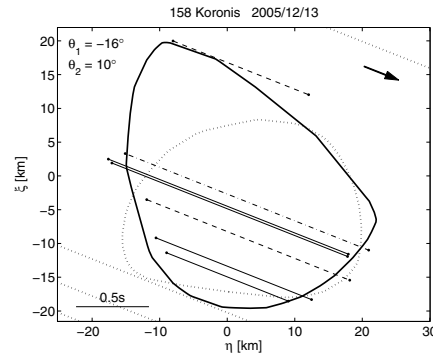


Figure 32: (158) Koronis. The solid profile corresponds to the pole $(30^\circ, -64^\circ)$, the dotted one to $(225^\circ, -70^\circ)$.

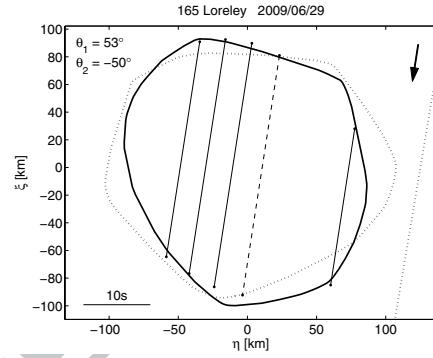


Figure 33: (165) Loreley. The solid profile corresponds to the pole $(174^\circ, 29^\circ)$, the dotted one to $(348^\circ, 42^\circ)$.

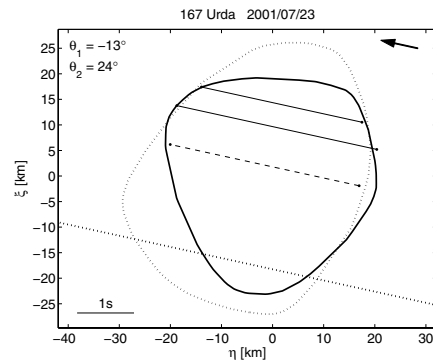


Figure 34: (167) Urda. The solid profile corresponds to the pole $(249^\circ, -68^\circ)$, the dotted one to $(107^\circ, -69^\circ)$.

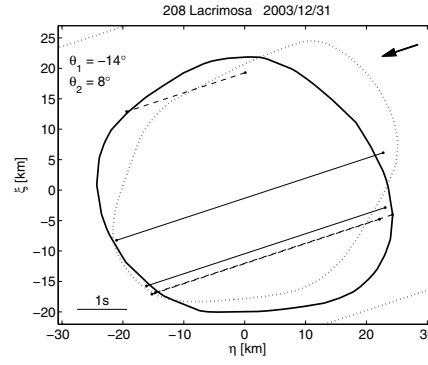


Figure 35: (208) Lacrimosa. The solid profile corresponds to the pole $(176^\circ, -68^\circ)$, the dotted one to $(20^\circ, -75^\circ)$.

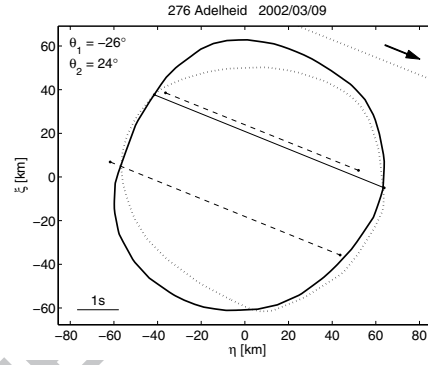


Figure 36: (278) Adelheid. The solid profile corresponds to the pole $(9^\circ, -4^\circ)$, the dotted one to $(199^\circ, -20^\circ)$.

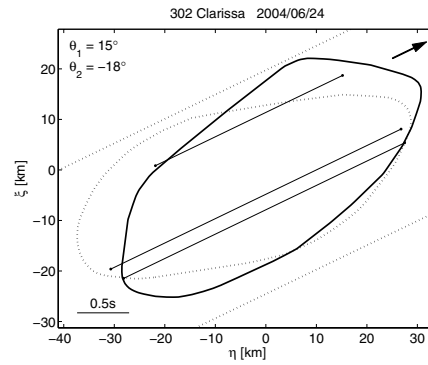


Figure 37: (302) Clarissa. The solid profile corresponds to the pole $(28^\circ, -72^\circ)$, the dotted one to $(190^\circ, -72^\circ)$.

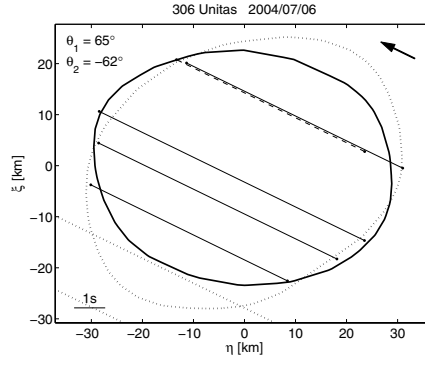


Figure 38: (306) Unitas. The solid profile corresponds to the pole $(79^\circ, -35^\circ)$, the dotted one to $(253^\circ, -17^\circ)$.

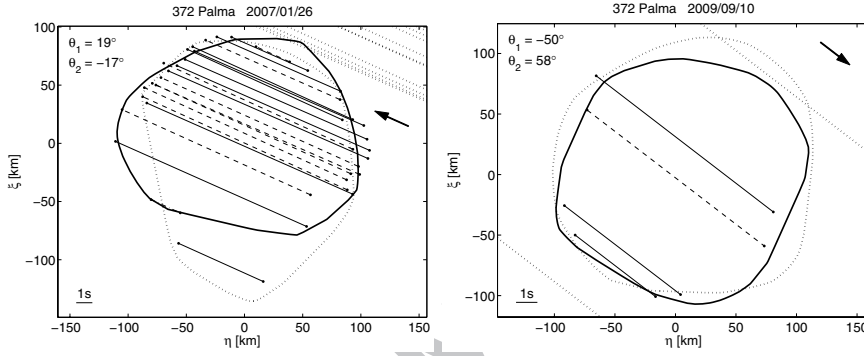


Figure 39: (372) Palma. The solid profile corresponds to the pole $(221^\circ, -47^\circ)$, the dotted one to $(44^\circ, 17^\circ)$.

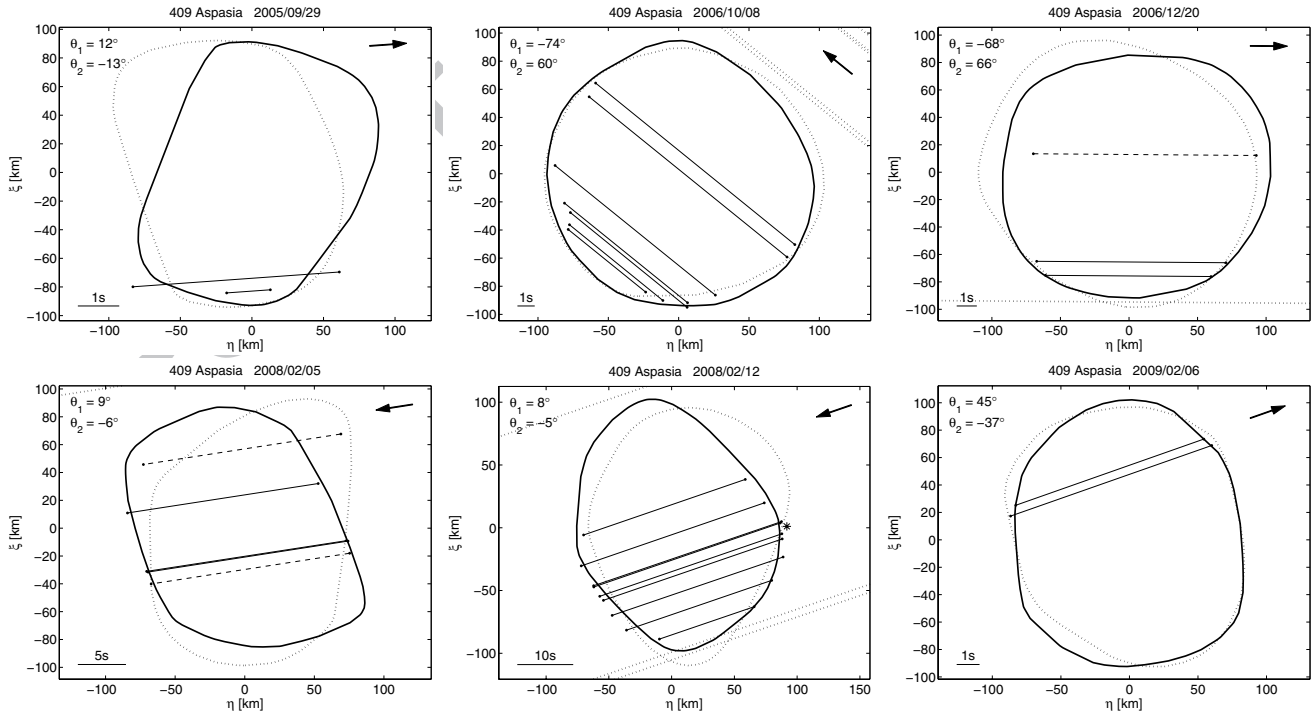


Figure 40: (409) Aspasia. The solid profile corresponds to the pole $(3^\circ, 30^\circ)$, the dotted one to $(177^\circ, 15^\circ)$.

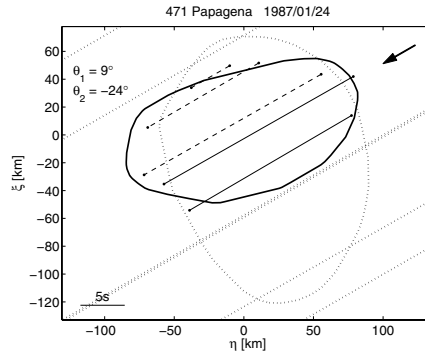


Figure 41: (471) Papagena. The solid profile corresponds to the pole $(223^\circ, 67^\circ)$, the dotted one to $(22^\circ, 18^\circ)$.

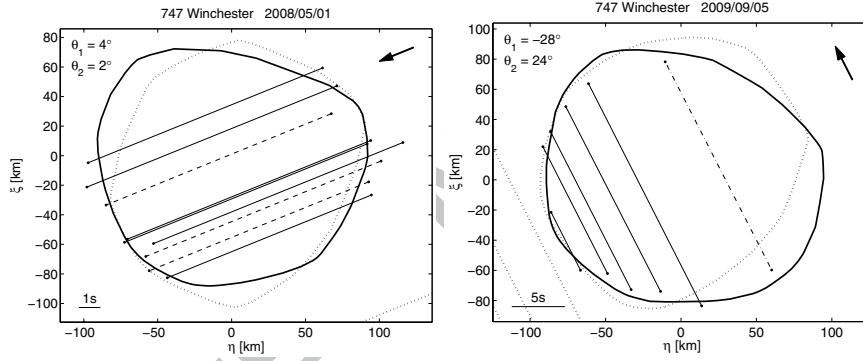


Figure 42: (747) Winchester. The solid profile corresponds to the pole $(304^\circ, -60^\circ)$, the dotted one to $(172^\circ, -36^\circ)$.

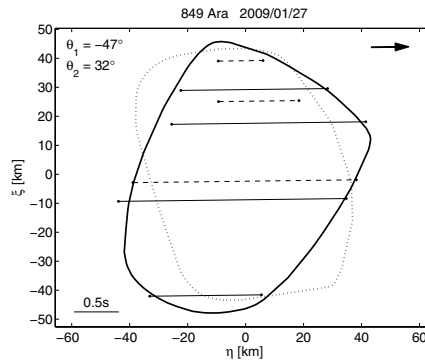


Figure 43: (849) Ara. The solid profile corresponds to the pole $(223^\circ, -40^\circ)$, the dotted one to $(10^\circ, -25^\circ)$.

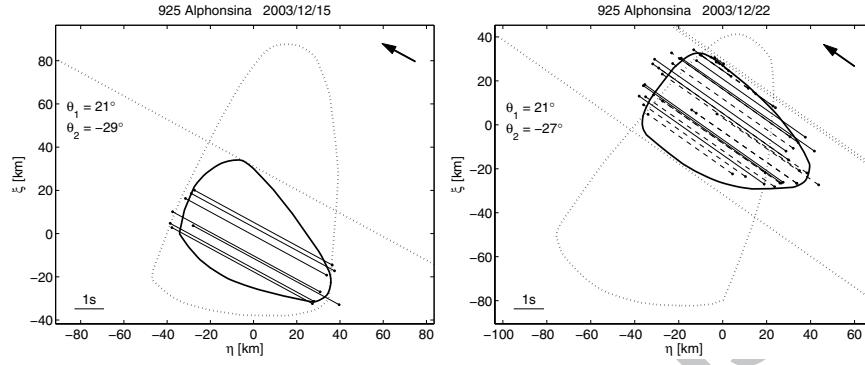


Figure 44: (925) Alphonsina. The solid profile corresponds to the pole ($294^\circ, 41^\circ$), the dotted one to ($148^\circ, 25^\circ$).

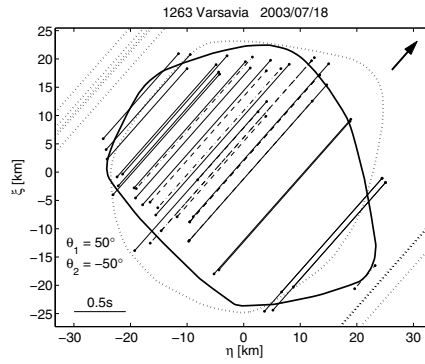


Figure 45: (1263) Varsavia. The solid profile corresponds to the pole ($341^\circ, -14^\circ$), the dotted one to ($172^\circ, -1^\circ$).

Asteroid sizes can be measured by observing occultations of stars by asteroids. > We combine shape models of 44 asteroids with the available occultation data. > We derive asteroid effective diameters. > In many cases, we solve the ambiguity of the pole direction. > Lightcurve inversion combined with occultations leads to unique physical models.