Connexion Cluster: Concepts and frameworks

Dominique Galara

David Gouyon

Jean-François Pétin

Gérard Morel

Dominique.Galara@edf.fr

David.Gouyon@univ-lorraine.fr









Outline

- 1. Situation: heterogeneity of engineering and operation models and situations
- 2. Problem: how to structure and represent engineering and operation data in order to face complexity and to improve operational efficiency?
- 3. Resolution overview: towards a shared framework for engineering and operation
- 4. Resolution details: principles of structuration



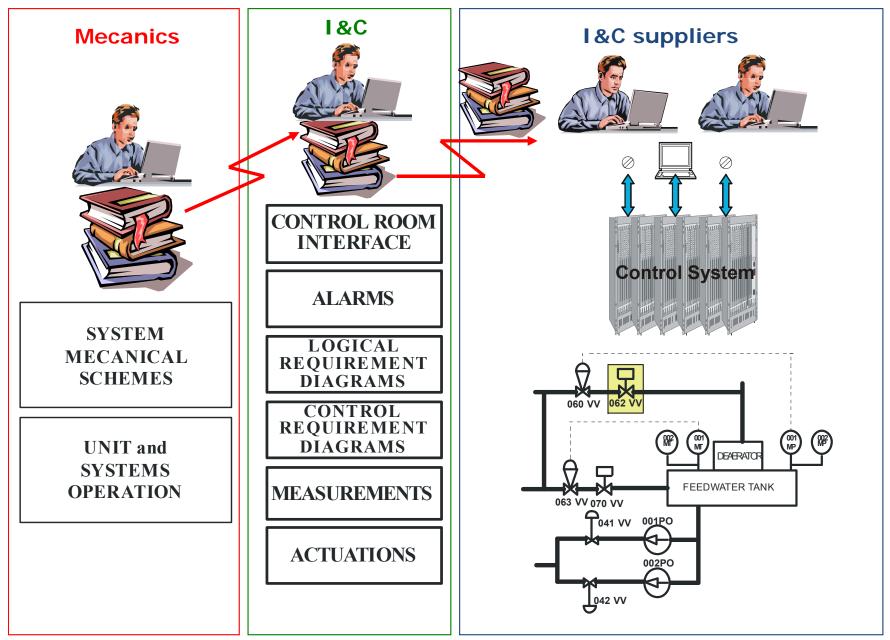
Situation: Engineering and operation

Mimics are Control Room driven **Engineering driven mimics** FROM SPECIFICATION down to COMISSIONNING **UNIT OPERATION** Requirements **Device suppliers** OUTAGE Mecanics CONTROL heterogeneous **ROOM** engineering **NORMAL ACCIDENT** descriptions MIMICS OPERATION **EMERGENCY** MIMICS **ALARMS** PROCEDURES PROCEDURES Instrumentation Automation I&C **SYSTEM** I&C **CONTROL SYSTEM** Engineering Remote Remote **I&C** interpretation Actuators Electricity Field measures Material **PROCESS** and actuations **PROCESS** Energy Removals Mecanics Engineering **P&ID** and engineering Information access is through driven text to describe **Control Room**



unit operation

Situation: heterogeneous Engineering frameworks



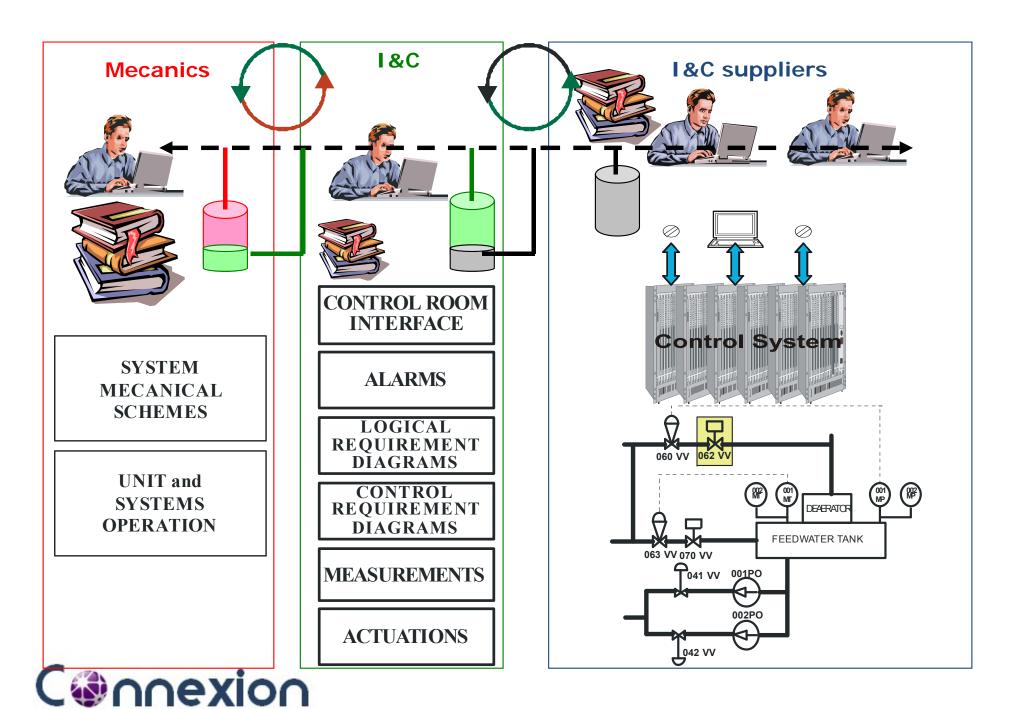


Engineering and unit operation diversity

- Device suppliers and operation point of views:
 - Heterogeneity of practices and models
 - Engineering domains (mecanics, electricity, I&C...)
 - Operations domains (control, maintenance, outage, tag out...)
 - Difficulty for operators to interpret engineering models
 - Cognitive load to build operation mental schemes
- → Need to structure a unique engineering and operation model
 - At system levels (Unit / Elementary System / Equipments...)
 - Based on the process as the « pivotal » element
 - Considering mental schemes of operators
 - Enabling simulation (for verification, validation and anticipation purposes)
 - Accessible for all engineering and operations actors



Towards a shared framework for engineering and operation



Operation activities driven information network

Remote operation activities

Maintenance



Outage



Tag out





Operation driven information network

Normal operation

Unit Functions

Basic operations
Field devices

Situation Assessment schemes

Procedure Action schemes Monitoring Surveillance schemes **Abnormal operation**

Alarms

incidental Accidental procedures









Field activities, maintenance and technical management



Scientific Problem overview

- System specification
 - System specification methods:
 - Based on industrial return of experience
 - Based on prescriptive workflows
 - System specification languages (SysML...):
 - Semi formal: many possible interpretations
 - Without associated methods
- → Identification and formalization of methodological components:
 - Modelling artefacts (specification, problem/solution spaces, prescription/description...)
 - Representation of artefacts using system specification languages
 - > Enrichment of langages with formalization and method
- → Proposal of architecture patterns based on:
 - Physics of the process to be modelled and controlled
 - Mental schemes

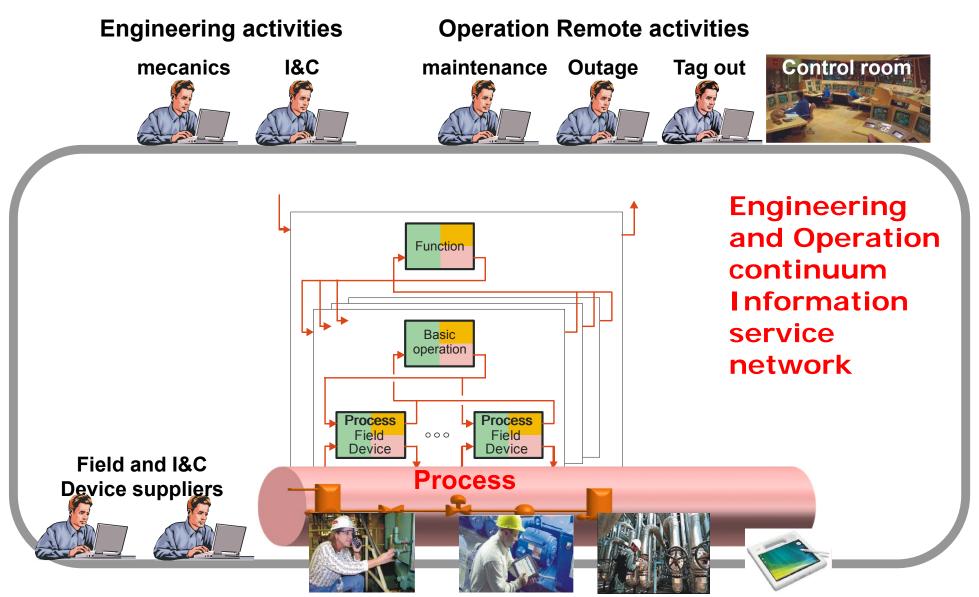


Requirements for architecture pattern proposal

- To satisfy engineering and operation activities
 - Different complementary point of views
 - Operation (operation requirements)
 - Functional (process functions)
 - Physical (hierarchical structure: Unit / Elementary System / Equipements)
 - → Need of a unified metamodel
 - Based on Systems Engineering objects metamodel
 - Considering (functional and physical) architecture of the process
 - Considering operational specific features (situation, action...)
 - Used as a common base for architecture patterns
 - → Need of a method to use architecture patterns



Engineering and operation driven information network



Engineering Field devices activities Operation Field activities (operation, maintenance...)



Conclusion

- Structuring engineering and operation views is central for the Connexion Cluster
 - Shared during the system life cycle (engineering, operations, trainning)
 - Used by various actors of the project working on
 - Innovative HMI
 - Control
- Connexion Cluster is formalizing this framework
 - Metamodel
 - Specification/modelling method
- Problems
 - Heterogeneity of formalisms used \rightarrow difficulty to ensure consistency



CONNEXION Cluster

Thank you very much for your attention!



