

The impact of the fluorescence yield on the reconstructed shower parameters of ultra-high energy cosmic rays

M. Monasor, J.R. Vázquez, D. García-Pinto, F. Arqueros

▶ To cite this version:

M. Monasor, J.R. Vázquez, D. García-Pinto, F. Arqueros. The impact of the fluorescence yield on the reconstructed shower parameters of ultra-high energy cosmic rays. Astroparticle Physics, 2010, 34 (6), pp.467. 10.1016/j.astropartphys.2010.10.009 . hal-00710478

HAL Id: hal-00710478

https://hal.science/hal-00710478

Submitted on 21 Jun 2012

HAL is a multi-disciplinary open access archive for the deposit and dissemination of scientific research documents, whether they are published or not. The documents may come from teaching and research institutions in France or abroad, or from public or private research centers.

L'archive ouverte pluridisciplinaire **HAL**, est destinée au dépôt et à la diffusion de documents scientifiques de niveau recherche, publiés ou non, émanant des établissements d'enseignement et de recherche français ou étrangers, des laboratoires publics ou privés.

Accepted Manuscript

The impact of the fluorescence yield on the reconstructed shower parameters of ultra-high energy cosmic rays

M. Monasor, J.R. Vázquez, D. García-Pinto, F. Arqueros


PII: S0927-6505(10)00206-9

DOI: 10.1016/j.astropartphys.2010.10.009

Reference: ASTPHY 1534

To appear in: Astroparticle Physics

Received Date: 28 September 2010
Revised Date: 18 October 2010
Accepted Date: 18 October 2010



Please cite this article as: M. Monasor, J.R. Vázquez, D. García-Pinto, F. Arqueros, The impact of the fluorescence yield on the reconstructed shower parameters of ultra-high energy cosmic rays, *Astroparticle Physics* (2010), doi: 10.1016/j.astropartphys.2010.10.009

This is a PDF file of an unedited manuscript that has been accepted for publication. As a service to our customers we are providing this early version of the manuscript. The manuscript will undergo copyediting, typesetting, and review of the resulting proof before it is published in its final form. Please note that during the production process errors may be discovered which could affect the content, and all legal disclaimers that apply to the journal pertain.

The impact of the fluorescence yield on the reconstructed shower parameters of ultra-high energy cosmic rays

M. Monasor^{a,b,*}, J. R. Vázquez^a, D. García-Pinto^a, F. Arqueros^a

^aDepartamento de Física Atómica, Molecular y Nuclear, Universidad Complutense de Madrid, Madrid, Spain

^bDepartment of Astronomy & Astrophysics, University of Chicago & Kavli Institute for Cosmological Physics, Chicago, U.S.A.

Abstract

An accurate knowledge of the fluorescence yield and its dependence on atmospheric properties such as pressure, temperature or humidity is essential to obtain a reliable measurement of the primary energy of cosmic rays in experiments using the fluorescence technique. In this work, several sets of fluorescence yield data (i.e. absolute value and quenching parameters) are described and compared. A simple procedure to study the effect of the assumed fluorescence yield on the reconstructed shower parameters (energy and shower maximum depth) as a function of the primary features has been developed. As an application, the effect of water vapor and temperature dependence of the collisional cross section on the fluorescence yield and its impact on the reconstruction of primary energy and shower maximum depth has been studied.

1. Introduction

Fluorescence telescopes record the longitudinal profile of extensive air showers induced by very energetic cosmic rays through the detection of the fluorescence light generated by secondary charged particles. This technique allows an accurate determination of the shower maximum depth $X_{\rm max}$. In addition, since the fluorescence intensity is proportional to the deposited energy, the integration in depth of the fluorescence profile allows a calorimetric determination of the shower energy. The total primary energy is later obtained by applying a correction accounting for the so-called missing energy. A key parameter for the reconstruction of the calorimetric energy is the fluorescence yield (FY), defined as the number of fluorescence photons emitted per unit deposited energy. The FY which depends on the atmospheric parameters (i.e. pressure P, temperature T, humidity) is measured in dedicated laboratory experiments. Presently one of the largest contributions to the total systematic error in the primary energy comes from the absolute value of this parameter. Also the uncertainties in the dependence of the FY on

Email address: monasor@uchicago.edu (M. Monasor)

Preprint submitted to Elsevier

^{*}Corresponding author

atmospheric parameters might have a non-negligible effect on both primary energy and $X_{\rm max}$ measurements.

In this paper a simple procedure to study the effect of the assumed fluorescence yield on the reconstructed shower parameters will be shown. Preliminary results were published in [1]. In section 2 a brief summary of the FY properties will be presented. In the next section the features of some data sets of FY commonly used will be described and compared. A simple method to evaluate the effect of the FY selection on shower reconstruction is shown in section 4. The shower development will be described by a Gaisser-Hillas profile. The effect of a variation in the FY (including its atmospheric dependence) is a change in the reconstructed longitudinal development of the deposited energy which can be easily evaluated. Results for the dependence of both reconstructed $X_{\rm max}$ and primary energy on the FY selection will be presented in section 5.

Keilhauer and Unger [2] have carried out a similar study focused on estimating the influence of the atmospheric conditions on the reconstructed shower parameters. However our approach is somewhat different since we only need the Gaisser-Hillas profile, while in [2] simulated showers are used for the analysis.

2. Air-Fluorescence Yield

Air-fluorescence in the near UV range is basically produced by the de-excitation of atmospheric nitrogen molecules excited by the shower electrons. The spectrum of fluorescence consists of a set of molecular bands represented by their wavelengths λ and therefore the total fluorescence yield Y in a given wavelength interval $\Delta\lambda$ can be obtained by adding up the contributions of all the molecular bands Y_{λ} .

$$Y(X) = \sum_{\Delta \lambda} Y_{\lambda}(X). \tag{1}$$

Excited molecules can also decay by collisions with an environmental molecule. Because of this effect, the FY in the absence of quenching Y^0_{λ} (that is, at null pressure) is reduced by the so-called Stern-Volmer factor.

$$Y_{\lambda}(P,T) = \frac{Y_{\lambda}^{0}}{1 + P/P'(\lambda,T)}.$$
(2)

The dependence of Y_{λ} on atmospheric conditions can be described by a single parameter, the characteristic pressure P' which is defined as the pressure for which both radiative and collisional de-excitation have the same probability. In general P' contains a contribution of all possible quenchers i (i.e., N_2 , O_2 , H_2O).

$$\frac{1}{P'} = \sum_{i} \frac{f_i}{P'_i}, \quad P'_i = \frac{kT}{\tau} \frac{1}{\sigma_{Ni} \bar{v}_{Ni}}, \quad \bar{v}_{Ni} = \sqrt{\frac{8kT}{\pi \mu_{Ni}}}.$$
 (3)

In the above expressions f_i is the fraction of molecules of type i in the mixture, σ_{Ni} is the collisional cross section which depends on the particular band, and v_{Ni} and μ_{Ni} are the relative velocity and reduced mass of the two body system N-i respectively; k is the Boltzman constant and τ the radiative lifetime of the corresponding level.

A number of experimental results of the FY in dry air are available (a review is presented in [3] and a critical comparison of the absolute measurements can be found in [4]). Usually the absolute values of Y_{λ} are measured at atmospheric pressure and room temperature and the P' parameters are evaluated at the same temperature. Equation (2) allows the determination of Y_{λ}^{0} and the dependence of the FY with pressure. Unfortunately measurements of the P' parameters show large discrepancies and therefore the Y_{λ}^{0} parameter is not suitable for comparison between different experiments.

According to expression (3), the P' value for dry air can be expressed as

$$\frac{1}{P'_{\text{air}}(\lambda, T)} = \frac{f_{\text{O}}}{P'_{\text{O}}(\lambda, T)} + \frac{f_{\text{N}}}{P'_{\text{N}}(\lambda, T)},\tag{4}$$

where $f_{\rm O}=0.21$ and $f_{\rm N}=0.79$ are the fraction of oxygen and nitrogen molecules in air respectively. Measurements of $P'_{\rm O}(\lambda)$ and $P'_{\rm N}(\lambda)$ are also available [5].

2.1. Humidity dependence

Water molecules are also effective quenchers for excited N_2 and therefore fluorescence emission is partly suppressed in humid air. The characteristic pressure for humid air $P'_{\text{hum}}(\lambda, T)$ can be calculated from equation (3) by including the water contribution. The relationship between the characteristic pressures of dry $P'_{\text{dry}}(\lambda, T)$ and humid air $P'_{\text{hum}}(\lambda, T)$ is

$$\frac{1}{P'_{\text{hum}}(\lambda, T)} = \frac{1}{P'_{\text{dry}}(\lambda, T)} \left(1 - \frac{P_{\text{w}}}{P} \right) + \frac{P_{\text{w}}}{P} \frac{1}{P'_{\text{w}}(\lambda, T)}, \tag{5}$$

where $P_{\rm w}$ is the partial pressure of water and $P'_{\rm w}$ is the characteristic pressure for fluorescence quenching by collisions with water molecules.

Measurements of P'_{w} values have been performed by several authors. The AIRFLY collaboration has published results for four bands at 293 K [6]. In ref. [5] experimental values of P'_{w} for three relevant bands are also reported. More details can be found in [3].

2.2. Temperature dependence

The T dependence of the fluorescence yield is given by equations (2) and (3). Neglecting the dependence of the collisional cross section on the kinetic energy of the colliders, P' is proportional to \sqrt{T} . Assuming a measurement of the characteristic pressure at a reference temperature T_0 , the T dependence of $P'_i(\lambda, T)$ is given by

$$P_i'(\lambda, T) = P_i'(\lambda, T_0) \sqrt{\frac{T}{T_0}}.$$
(6)

However, as it is well known, the average collisional cross section follows a behavior which can be described by a power law ($\sim T^{\alpha}$) [7]. Therefore equation (6) becomes

$$P_i'(\lambda, T) = P_i'(\lambda, T_0) \sqrt{\frac{T}{T_0}} \cdot \frac{T_0^{\alpha_\lambda^i}}{T^{\alpha_\lambda^i}} = P_i'(\lambda, T_0) \left(\frac{T_0}{T}\right)^{\alpha_\lambda^i - 1/2}.$$
 (7)

The dependence of the FY with both T and P can be easily predicted by combining equations (2), (3) and (7). The temperature dependence of the collisional cross section for

dry air has been measured recently by the AIRFLY collaboration and the corresponding values of α_{λ} parameter for four molecular bands have been published [6]. In principle, this parameter depends on the quencher (nitrogen, oxygen, water). However independent measurements of α_{λ}^{i} for each air component is difficult and usually it is assumed that α_{λ}^{i} takes the same value for all components. On the other hand α_{λ} values for water are not presently available. However, as we will show below all these uncertainties and approximations have a marginal impact on the shower reconstruction.

3. Air-fluorescence yield data

3.1. Required information

The reconstruction of the shower parameters requires the following information on the fluorescence yield.

- 1) The absolute value in dry air at a given pressure and temperature for all bands within the spectral range of the telescope. As an alternative, the absolute value for a reference transition (e.g. 337 nm) and the relative intensities of the bands at a given pressure will also provide the total fluorescence yield.
- 2) The values of P' in dry air at a reference temperature for all bands. Measurements of $P'_{N}(\lambda, T_0)$ and $P'_{O}(\lambda, T_0)$ could be also used for this purpose.
- 3) The values of $P'_{\mathbf{w}}(\lambda, T_0)$ for all wavelengths.
- 4) The T dependence of σ_{Ni} for all wavelengths. In principle α_{λ} values for each quencher would be needed, however this information is, at present, rather limited.

A data set containing 1) and 2) allows us to determine the total FY for dry air as a function of P at the reference temperature T_0 . Neglecting the T dependence of σ_{Ni} , the total FY can be calculated at any P and T condition. Adding 3), the air-fluorescence yield can be evaluated for humid air. Finally, 4) provides a more accurate extrapolation at temperatures far from the reference one (i.e. at high altitude).

Apart from pioneering works [8], in the last 10 years several measurements of the FY have been carried out in laboratory experiments injecting accelerated electrons into air targets [3]. Nowadays three data sets combining some of these measurements are mainly being used in cosmic ray experiments using fluorescence telescopes. They are those of Kakimoto-Bunner, Nagano and the combination Nagano-AIRFLY. These data sets are described below. In all of them the humidity effect is neglected and the T dependence of quenching is calculated assuming a constant collisional cross section. The effect of these approximations on the fluorescence yield is not negligible and will be also evaluated in this section.

3.2. Kakimoto-Bunner (K-B)

This FY data set which was used by the HiRes collaboration in 2001 [9] is a combination of fluorescence yield measurements of Kakimoto et al. [10] and the relative intensities of the molecular bands reported by Bunner [11].

Kakimoto et al. measured the absolute value of the air-fluorescence yield expressed in photons per meter ϵ_{λ} for the three primary molecular bands of nitrogen (337, 357)

and 391 nm) at 1000 hPa and 288 K. The remaining fluorescence bands are found to contribute with about a 30% of the total fluorescence photons when the filter employed in the HiRes telescopes (bandpass filter between 295 and 405 nm) is considered. As pointed out by [9], these data translate into an absolute FY contribution of 0.46 ph/m for these bands. The remaining fluorescence spectrum (13 bands) is distributed according to the relative intensities collected by Bunner [11].

Kakimoto et al. calculated the fluorescence efficiency of the primary bands (defined as the fraction of deposited energy emitted as fluorescence radiation) ϕ_{λ} as

$$\phi_{\lambda} = \frac{\epsilon_{\lambda}}{\rho \left(dE/dX \right)_{\text{dep}}} \cdot \frac{hc}{\lambda} \,, \tag{8}$$

where h is the Planck constant, c is the speed of light, $(dE/dX)_{dep}$ is the energy deposited by the electron per unit of atmospheric depth, and ρ is the air density.

Experimental results of pressure dependence for the primary bands are also reported by Kakimoto et al. In that work the FY is parameterized as

$$\epsilon_{\lambda}(P,T) = \frac{\rho A_{\lambda}}{1 + \rho B_{\lambda} \sqrt{T}}.$$
(9)

In this expression A_{λ} is the number of photons emitted per electron and unit column density (g/cm²) in the absence of quenching (i.e. P=0) and the B_{λ} parameter is related with the characteristic pressure through (2) and (3) by

$$B_{\lambda} = \frac{R_{\text{gas}}\sqrt{T}}{P'_{\text{air}}(\lambda, T)}, \qquad (10)$$

where $R_{\rm gas}$ is the specific gas constant.

The implementation of ϕ_{λ} and B_{λ} in equation (3) can be easily performed. Firstly, the fluorescence yield is related with the fluorescence efficiency by

$$Y_{\lambda} = \phi_{\lambda} \cdot \frac{\lambda}{hc} \,. \tag{11}$$

Therefore the Y_{λ}^{0} values can be obtained from the fluorescence efficiency at $P_{0}=1000$ hPa and the B_{λ} parameters at $T_{0}=288$ K from

$$Y_{\lambda}^{0} = \phi_{\lambda}(P_0) \frac{\lambda}{hc} \left(1 + \frac{P_0 B_{\lambda}}{R_{\text{gas}} \sqrt{T_0}} \right). \tag{12}$$

Finally, the values of P'_{λ} inferred from the reported B_{λ} parameters of Kakimoto *et al.* for the 337 nm band are used for all 2P components while that of the 391 nm is used for the 1N system.

3.3. Nagano

Nagano et al. [12] provided experimental results of ϵ_{λ} in dry air for 15 nitrogen bands at 1013 hPa and 293 K as well as the corresponding P'_{λ} values at the same temperature. Using these measurements, the authors calculate the fluorescence efficiency at null pressure ϕ^0_{λ} . The corresponding Y^0_{λ} values can be easily obtained applying expression (11). Notice that both Kakimoto et al. and Nagano et al. assume for this calculation that the energy lost by the electron is fully deposited in the field of view of the experimental set-up. Implication of this approximation has been discussed in [4], [13] and [14].

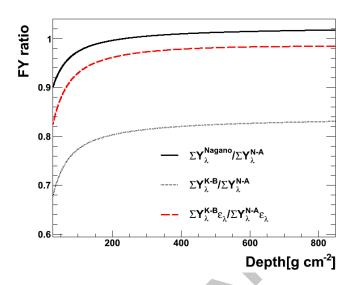


Figure 1: Ratio of Nagano and Kakimoto-Bunner fluorescence yields to that of Nagano-AIRFLY versus atmospheric depth. The ratio K-B/N-A of $\Sigma Y_{\lambda}(X)\varepsilon_{\lambda}$, also displayed, indicates that the effect of the optical efficiency (filter and telescope) reduces significantly the large disagreement in the total FY of both data sets.

3.4. Nagano-AIRFLY (N-A)

In this data set the absolute scale is given by the ϕ^0_{337} value reported by Nagano et al. for the 337 nm band which translates into a Y_{337} value of 6.38 ph/MeV at P_0 =800 hPa and T_0 =293 K. Relative intensities I_{λ} at T_0 and P_0 for 34 wavelengths and the corresponding $P'(\lambda)$ values in dry air at 293K reported by AIRFLY [15] are used to get a complete set. The corresponding Y^0_{λ} for any wavelength is thus obtained as

$$Y_{\lambda}^{0} = Y_{337}(P_0, T_0) \cdot I_{\lambda}(P_0, T_0) \cdot \left(1 + \frac{P_0}{P_{\text{air}}'(\lambda, T_0)}\right). \tag{13}$$

This data set is presently used by the Pierre Auger Observatory [16].

3.5. Comparison of data sets

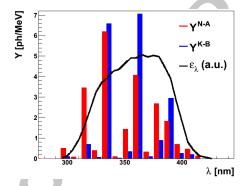
The FY for the above described data sets has been compared. In figure 1 the ratios $Y_{\text{Nagano}}/Y_{\text{N-A}}$ and $Y_{\text{K-B}}/Y_{\text{N-A}}$ against atmospheric depth are shown. The large deviations observed at low depth are due to discrepancies in the P' values in the data sets. Obviously these discrepancies have no relevant impact in shower reconstruction since in our energy range they take place before the development of the shower. On the other hand, at larger depths differences around 20% between N-A and K-B data sets are found while a relative small discrepancy of around 2% is observed between N-A and Nagano descriptions.

In practice the comparison between FY data sets should include other ingredients. Fluorescence photons generated by cosmic ray showers are detected with ground telescopes located at a large distance from the emission point and thus suffering a non-negligible attenuation which is wavelength dependent. In addition, the optical systems

of the telescope, including the filter, the mirror and the PMT photocathode have a response which is also wavelength dependent. Therefore the relative differences between two FY data sets are not directly translated to the energy reconstruction since the relative intensities of the molecular bands are modified by the detector efficiency. For instance, discrepancies between two data sets which only affect wavelength regions for which the filter has a low transmittance might have a marginal impact on energy reconstruction although the discrepancy in total FY is large. The parameter more closely related with possible deviations in the shower reconstruction is the product $Y_{\lambda}(X)\varepsilon_{\lambda}T_{\lambda}(X,X_0)$ where ε_{λ} is the optical efficiency of the telescopes including all components and $T_{\lambda}(X,X_0)$ represents the atmospheric transmittance between the emission point and the telescope location.

The effect of the optical filter is particularly relevant in the comparison between K-B and N-A data sets. As shown in figure 1 the large disagreement between them nearly disappears when the efficiency of the optical system of the Auger telescopes [17] is included. Figure 2 shows the fluorescence yield for both data sets (left) and the effect of the optical efficiency (right). Note that the large discrepancy in the bin centered at 317 nm is smoothed by the strong absorption of the filter at this wavelength. However the discrepancies at wavelengths with good transmission, and thus less sensitive to the filter, nearly compensate each other.

In a similar way, it has been shown [12] that the large disagreement between the Nagano and K-B data sets are significantly reduced when the optical efficiency of HiRes is included.



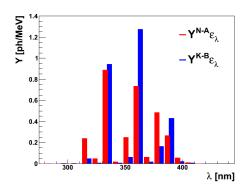


Figure 2: Fluorescence yield in absolute units versus wavelength for the N-A and K-B data sets (left). Since K-B intensities are given in 9 nm bins [9], the N-A fluorescence yields have been recalculated for the same wavelength bins for a better comparison. The effect of the Auger optical efficiency (black line) on the FY of both data sets is illustrated (right).

3.6. Effect of temperature and humidity on the FY

The above described data sets do not include the contribution of quenching by water molecules in humid air. In addition, the temperature dependence of the characteristic pressure is assumed to follow a \sqrt{T} law (i.e. α_{λ} is assumed to be zero). The effect of these approximations on the FY profile has been evaluated using the monthly average description for the atmosphere measured at the Auger site [18]. As an example, in figure 3 the effect of including the humidity and temperature corrections (December month) in the

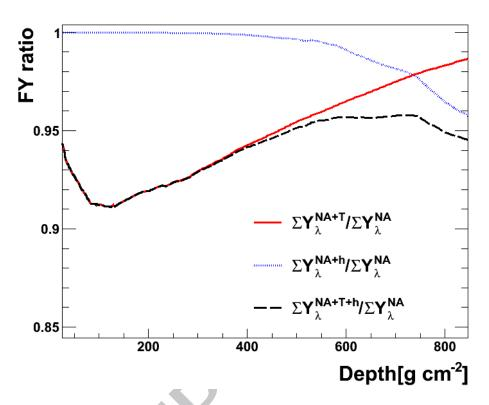


Figure 3: Effect of the humidity and a T-dependent collisional cross section on the N-A data set. In this plot the ratio of fluorescence yields for the month of December versus atmospheric depth is shown.

N-A data set is shown against atmospheric depth. For these calculations the quenching parameters of [6] have been used. As expected, humidity decreases the fluorescence yield at large depth (i.e. near ground) while the effect of the T term is only relevant at high altitudes. Neglecting the possible dependence of the collisional cross section N₂*-H₂O with T (i.e. assuming α_{λ} is zero for water), the total effect of humidity and temperature can be easily computed. The result is also shown in figure 3. A similar behavior has been found in a study carried out in [19] using several sets of fluorescence yield data including the temperature and humidity dependence of quenching from various authors.

As expected, neither the optical efficiency of the detector nor the atmospheric transmission introduce any significant effect in these results since atmospheric conditions (i.e. temperature and humidity) has a negligible impact on the fluorescence spectrum.

4. Method

In this note we propose a simple procedure to evaluate the effect of the fluorescence yield selection on the reconstruction of shower parameters. Assuming a certain longitudinal profile of deposited energy $\mathrm{d}E(X)/\mathrm{d}X$, the number of fluorescence photons generated per unit atmospheric depth is determined by the fluorescence yield in the wavelength in-

terval of the telescope.

$$\frac{\mathrm{d}n_{\gamma}^{\mathrm{gen}}}{\mathrm{d}X} = \frac{\mathrm{d}E}{\mathrm{d}X}Y(X). \tag{14}$$

The total calorimetric energy E can be obtained from the integral of the longitudinal profile and therefore

 $E = \int_0^\infty \frac{1}{Y(X)} \frac{\mathrm{d}n_{\gamma}^{\text{gen}}}{\mathrm{d}X} \mathrm{d}X. \tag{15}$

If the FY assumption is now changed to a new data set Y'(X), the profile of deposited energy consistent with the fluorescence profile is

$$\frac{\mathrm{d}E'}{\mathrm{d}X} = \frac{\mathrm{d}E}{\mathrm{d}X} \frac{Y(X)}{Y'(X)},\tag{16}$$

and thus the calorimetric energy associated to the new FY selection will be

$$E' = \int_0^\infty \frac{\mathrm{d}E}{\mathrm{d}X} \frac{Y(X)}{Y'(X)} \mathrm{d}X. \tag{17}$$

Therefore, in principle, the effect of changing the FY selection on the primary energy can be evaluated by comparing (15) and (17). On the other hand, the effect on the X_{max} value can be obtained by comparing the shape of the dE/dX and dE'/dX profiles.

Only a small fraction of the fluorescence photons generated by the shower reaches the PMT camera of the fluorescence detector. In the first place, the number of photons is strongly reduced by a factor $A/(4\pi R^2(X))$ where A is the area of the telescope and R is the distance from the emission point to the telescope location. In addition, as previously pointed out, the atmosphere scatters a non-negligible fraction of photons on their way to the telescope. Finally the optical elements of the telescope also absorb a certain fraction of those photons reaching the telescope window. Both atmospheric transmission and optical efficiency are wavelength dependent. Therefore the profile of deposited energy is calculated from the profile of observed photons using the expression

$$\frac{\mathrm{d}E}{\mathrm{d}X} = \frac{\mathrm{d}n_{\gamma}^{\mathrm{obs}}}{\mathrm{d}X} \cdot \frac{4\pi R(X)^{2}}{A} \cdot \frac{1}{\sum_{\Delta\lambda} \varepsilon_{\lambda} \cdot T_{\lambda}(X) \cdot Y_{\lambda}(X)},$$
(18)

and thus, relationship (16) becomes

$$\frac{\mathrm{d}E'}{\mathrm{d}X} = \frac{\mathrm{d}E}{\mathrm{d}X} \frac{\sum Y_{\lambda}(X) \cdot \varepsilon_{\lambda} \cdot T_{\lambda}(X)}{\sum Y_{\lambda}'(X) \cdot \varepsilon_{\lambda} \cdot T_{\lambda}(X)}.$$
(19)

Therefore the shower maximum depth has to be evaluated using (19) instead of (16) and the calorimetric energy E' inferred from the new FY selection is given by

$$E' = \int_0^\infty \frac{\mathrm{d}E}{\mathrm{d}X} \frac{\sum Y_{\lambda}(X) \cdot \varepsilon_{\lambda} \cdot T_{\lambda}(X)}{\sum Y_{\lambda}'(X) \cdot \varepsilon_{\lambda} \cdot T_{\lambda}(X)} \mathrm{d}X.$$
 (20)

The variation of both X_{max} and E due to a change in the FY selection is not sensitive to the fine details of the longitudinal development of dE/dX and thus instead of using real data or simulated showers it is easier and more convenient for this study to describe the

longitudinal development of deposited energy by a Gaisser-Hillas (GH) profile [20] given by

$$\frac{\mathrm{d}E}{\mathrm{d}X} = \left(\frac{\mathrm{d}E}{\mathrm{d}X}\right)_{X_{\mathrm{max}}} \left(\frac{X - X_0}{X_{\mathrm{max}} - X_0}\right)^{(X_{\mathrm{max}} - X_0)/\lambda} e^{\frac{X_{\mathrm{max}} - X}{\lambda}},\tag{21}$$

where X_0 and λ are shape parameters and $X_{\rm max}$ is the shower maximum depth.

We have studied the impact of the FY selection for proton and iron showers with zenith angle θ of 30° and 60° and fixed primary energies E_0 of 10¹⁹ and 10²⁰ eV. The corresponding calorimetric energies have been calculated assuming an invisible energy as parameterized by [21]. The values of X_0 , λ and $X_{\rm max}$ have been obtained by fitting the average longitudinal development of a sample of CORSIKA showers [22] to eq. (21). These longitudinal developments are fully compatible with those shown in [23]. The value of $({\rm d}E/{\rm d}X)_{X_{\rm max}}$ is obtained as a normalization constant to account for the total deposited energy.

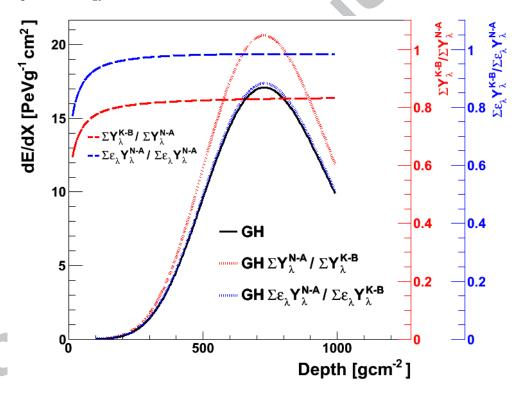


Figure 4: Comparison of FY N-A and K-B descriptions and their impact in the shower reconstruction for a $E=10^{19}$ eV proton shower with 30^o zenith angle (black profile). The total FY of K-B and N-A (red axis on the right) are significantly different and therefore with a large impact on the profile of deposited energy (red profile). When including the optical efficiency of the telescopes the FY ratio (blue axis on the right) is very close to one and their impact on deposited energy in nearly negligible (blue profile).

For a given energy, the shower reaches its maximum development at an altitude which grows with θ and therefore, since the FY varies with altitude (through pressure, temperature and humidity), the impact of the FY selection depends on the shower geometry. The

effect of atmospheric transmission increases with the distance between the telescope and the shower axis. Values of 10 and 30 km have been tried for this parameter. As already mentioned the atmosphere has been modeled using monthly average profiles measured at the Auger site [18].

As an example we show in figure 4 the effect in the profile of deposited energy of a 10^{19} eV proton shower when changing from $Y_{\lambda}^{N-A}(X)$ to $Y_{\lambda}^{K-B}(X)$ fluorescence yield. The black solid line is the GH profile for a shower with an E_0 value of 10^{19} eV. The red dashed line represents the ratio $Y_{\lambda}^{K-B}/Y_{\lambda}^{N-A}$ (red axis on the right) as a function of depth. Applying (16), the modified profile (i.e., the profile of deposited energy which would be obtained using the K-B fluorescence yield), has been calculated (red dotted line). The integral of this profile results in a total deposited energy significantly larger (by about a 20%). However when taking into account the effect of the optical efficiency, the ratio $\sum Y_{\lambda}^{K-B}(X) \cdot \varepsilon_{\lambda} / \sum Y_{\lambda}^{N-A}(X) \cdot \varepsilon_{\lambda}$ is close to unity except at very low atmospheric depth (dashed blue line measured in the blue axis on the right) and therefore the reconstructed profile from expression (19) (dotted blue) is nearly unaffected giving a deviation in the deposited energy around 2% in full agreement with previous studies [24]. The effect of the atmospheric transmission does not introduce significant differences between FY data sets in this case. This example has been calculated using the atmospheric profile of December. Similar results have been found for other seasons.

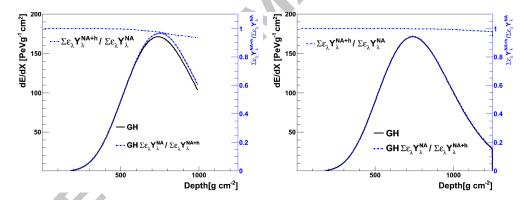


Figure 5: Effect of including the humidity contribution in the profile of energy deposited for 30° (left) and 60° (right) zenith angles for a Fe shower of 10^{20} eV. Notice that the dependence of the FY ratio with slant depth varies with the incoming angle. See text for details.

The effect of humidity and that of a T-dependent collisional cross section has also been studied with this method. Some typical examples are shown in figures 5 and 6. In figure 5 the effect of water vapor (December month) in the N-A data set for a Fe shower of 10^{20} eV and θ angles of 30° and 60° is studied. The development of the shower depends on the slant depth and therefore the smaller is θ , the closer to the ground the maximum shower development is reached. Since humidity is stronger at low altitudes, its effect is more important for vertical showers. In this case the calorimetric energy has to be increased by about a 4% at 30° while at 60° the correction is negligible (< 1%). On the contrary the effect of neglecting the T dependence of the collisional cross section is stronger at low temperatures (i.e. at high altitudes) since the T_0 value at which the FY is measured are close to that at ground. This feature can be observed in figure 6 for

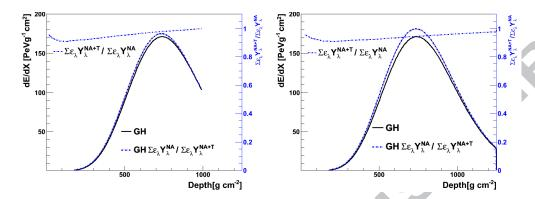


Figure 6: Effect of including the temperature dependence of the cross-section in the shower reconstruction for 30° (left) and 60° (right) zenith angles for the same case of figure 5. See text for details.

the same kind of shower assuming the same atmospheric profile. In this case the effect of temperature can be corrected by increasing E by about 2% (6%) at 30° (60°).

The corresponding effect of the correction on the shower maximum depth is also displayed in the above figures. As expected the $X_{\rm max}$ value increases (decreases) if the slope of the FY ratio versus depth function at $X=X_{\rm max}$ is negative (positive).

The longitudinal profiles have been calculated until the showers reaches ground level that in the case of the Auger site corresponds to a vertical atmospheric depth of about 880 gcm^{-2} .

5. Results

The method described above has been used to predict the impact of various FY assumptions on the shower reconstruction. The relative difference in reconstructed primary energy between several FY selections and the N-A one $\delta_E = (E_0 - E_0^{\rm N-A})/E_0^{\rm N-A}$ has been calculated as well as the absolute difference of the shower maximum depth $\Delta X_{\rm max} = X_{\rm max} - X_{\rm max}^{\rm N-A}$. The effect of the optical efficiency of the telescope [17] (in particular that of the filter) and the atmospheric absorption to these deviations has also been evaluated.

As already mentioned the contribution of the invisible energy has been calculated following the parameterization of [21]. Since typical variations in deposited energy due to the FY selection are smaller than 10% and the invisible energy contributes an amount ranging from 8% and 12%, the corresponding deviations in E_0 are smaller than the one of the calorimetric energy by as much as one percent unit.

In the first place the FY data sets of K-B and Nagano have been compared with the N-A one. The results for total energy are displayed in tables 1 (10^{20} eV) and 2 (10^{19} eV) while those of $X_{\rm max}$ are shown in tables 3 (10^{20} eV) and 4 (10^{19} eV). As can be seen in tables 1 and 2, the Nagano FY would lead to a small decrease in energy (around or smaller than 2%) without any additional relevant effect when the optical efficiency of the fluorescence telescope or the atmospheric transmission is included in the calculation. On the contrary, using the K-B FY would give rise to a significant energy increase of nearly 20%. However, as anticipated in the previous section, this deviation is reduced down to

	K-B/N-A				Nagano/N-A			
	30°		60°		30°		6	0°
	р	Fe	р	Fe	р	Fe	р	Fe
$Y_{\lambda}(X)$	19	19	19	20	-1	-1	-1	-1
$Y_{\lambda}(X) \cdot F_{\lambda}$	7	7	7	8	0	0	0	0
$Y_{\lambda}(X) \cdot \varepsilon_{\lambda}$	2	2	2	3	-2	-2	-1	-1
$Y_{\lambda}(X) \cdot \varepsilon_{\lambda} \cdot T_{\lambda}(X)$ (10km)	1	1	1	2	-2	-2	-1	-1
$Y_{\lambda}(X) \cdot \varepsilon_{\lambda} \cdot T_{\lambda}(X)$ (30km)	0	0	0	0	-2	-2	-2	-2

Table 1: Percentage differences $(100\delta_E)$ between the primary energy reconstructed using either K-B or Nagano instead of the N-A FY data set, for typical GH profiles of p and iron 10^{20} eV showers. These results have been obtained using the atmospheric profile of December. The effect of the filter F_{λ} , the total optical efficiency ε_{λ} and the atmospheric transmission T_{λ} assuming shower-telescope distances of 10 and 30 km is shown. Uncertainties in $100\delta_E$ are estimated in about ± 0.5 and thus null results represent energy deviations below 0.5%

		K-B	/N-A		Nagano/N-A			
	30°		60°		30°		6	0°
	р	Fe	p	Fe	р	Fe	р	Fe
$Y_{\lambda}(X)$	19	19	20	20	-1	-1	-1	-1
$Y_{\lambda}(X) \cdot F_{\lambda}$	7	7	8	8	0	0	0	0
$Y_{\lambda}(X) \cdot \varepsilon_{\lambda}$	2	2	3	3	-2	-2	-1	-1
$Y_{\lambda}(X) \cdot \varepsilon_{\lambda} \cdot T_{\lambda}(X)$ (10km)	1	1	2	2	-2	-2	-1	-1
$Y_{\lambda}(X) \cdot \varepsilon_{\lambda} \cdot T_{\lambda}(X) $ (30km)	0	0	0	0	-2	-2	-2	-2

Table 2: Same as table 1 for 10¹⁹ eV

about 2% when the optical efficiency of other components are included as pointed out by [24]. In particular the filter reduces this nearly 20% energy increase down to about 7%, with the optical efficiency of the remaining components of the telescope responsible for the further decrease down to that final 2%. The effect of the atmospheric transmission is basically negligible

In regard to $X_{\rm max}$ reconstruction, using the FY data sets of Nagano or K-B would decrease the shower maximum depth by about 1 gcm⁻² (see tables 3 and 4). The effect of the atmospheric transmission is nearly negligible. These results both of reconstructed energy and maximum depth are basically independent on primary energy and shower angle. As expected, they are also nearly independent of season.

The effect of the humidity and the T-dependent collisional cross section on the N-A data set has also been studied. As already mentioned these effects vary with geometry and season due to the different atmospheric conditions undergone by the shower track, as well as with the nature of the primary (mass and energy) due to the different longitudinal development.

When the water vapour quenching is taken into account, large deviations in the calorimetric energy (up to 7%) are found for humid months (e.g. February) and shower maximum close to ground (i.e., either high energy, light primary, vertical incidence or a combination of them). This deviation lowers down to about 1% at 60° . The effect of a collisional cross-section dependent on temperature ranges from 6.5% for inclined showers

	K-B/N-A				Nagano/N-A			
	$30^{\rm o}$		60°		30°		60	0_{o}
	р	Fe	р	Fe	р	Fe	р	Fe
$Y_{\lambda}(X)$	-1	-1	-2	-2	-1	-1	-1	-1
$Y_{\lambda}(X) \cdot F_{\lambda}$	-1	-1	-2	-2	-1	-1	-1	-1
$Y_{\lambda}(X) \cdot \varepsilon_{\lambda}$	-1	-1	-2	-1	0	0	-1	-1
$Y_{\lambda}(X) \cdot \varepsilon_{\lambda} \cdot T_{\lambda}(X)$ (10km)	0	0	-1	-1	0	0	-1	-1
$Y_{\lambda}(X) \cdot \varepsilon_{\lambda} \cdot T_{\lambda}(X) $ (30km)	1	0	-2	-2	0	0	-1	-1

Table 3: $\Delta X_{\rm max}$ differences (gcm⁻²) between the reconstructed values using K-B or Nagano instead the N-A data set, for typical GH profiles of p and iron 10^{20} eV showers. Uncertainties in $\Delta X_{\rm max}$ are estimated in about ± 0.5 gcm⁻². Null results represent absolute deviations below 0.5gcm⁻². More details on first column are given in table 1.

	K-B/N-A				Nagano/N-A			
	30°		60°		30°		60°	
	р	Fe	р	Fe	p	Fe	р	Fe
$Y_{\lambda}(X)$	-1	-1	-2	-2	-1	-1	-1	1
$Y_{\lambda}(X) \cdot F_{\lambda}$	-1	-1	-2	-2	-1	-1	-1	-1
$Y_{\lambda}(X) \cdot \varepsilon_{\lambda}$	-1	-1	-2	-2	0	-1	-1	-1
$Y_{\lambda}(X) \cdot \varepsilon_{\lambda} \cdot T_{\lambda}(X) $ (10km)	0	-1	-1	-1	0	-1	-1	-1
$Y_{\lambda}(X) \cdot \varepsilon_{\lambda} \cdot T_{\lambda}(X)$ (30km)	0	0	-2	-2	0	0	-1	-1

Table 4: Same as table 3 for 10^{19} eV.

to about 2% for vertical ones. The total effect in the primary energy is displayed for all months in figure 7. Excluding the February - May period, it ranges typically between 5.5 and 6.5%. Notice the significant variation of δ_E with season for vertical showers, which is due to the humidity effect.

The correction in shower maximum depth due to the temperature effect is $\Delta X_{\rm max} \approx 5$ gcm⁻², nearly independent on the shower and atmospheric features while the correction for the humidity effect ranges from about 8 gcm⁻² for vertical showers in austral summer down to about 1 gcm⁻² at 60°. The total $X_{\rm max}$ deviations including both effects are displayed for all months in figure 8. As can be seen in this figure, the corrections for inclined showers are negative and nearly season independent. This behaviour was expected since the slope of the function FY ratio versus depth is positive for the T effect (see figure 3) and, as already mentioned, the temperature profile is nearly constant along the year. On the contrary the correction for vertical showers is strongly dependent on the month again due to the humidity effect.

The experimental analysis of the fluorescence quenching due to water vapor as well as that of the temperature dependence of the quenching cross section is rather difficult. As a consequence these measurements are very scarce and subject to large uncertainties. The procedure presented here can be used for the evaluation of the effects of the errors in the $P'_{\rm w}$ and α parameters on the total uncertainty of the reconstructed values of the shower energy and $X_{\rm max}$. For this purpose we have recalculated δE and $\Delta X_{\rm max}$ after increasing (decreasing) α_{λ} by a factor 1.5 (0.5) and increasing (decreasing) $P'_{\rm w}$ by a factor 1.2 (0.8) for all molecular bands. In general the effect of such large eventual deviations

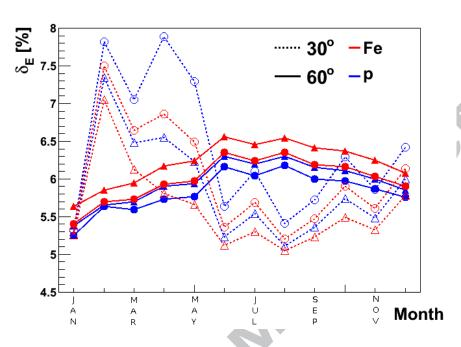


Figure 7: Percentage increase in reconstructed E_0 value when including humidity and a collisional cross section dependent on temperature to the N-A data set, versus month. Results are shown for both protons and Fe nuclei of 10^{19} eV (triangles) and 10^{20} eV (circles) energies.

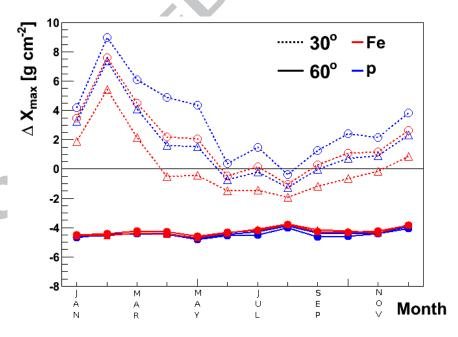


Figure 8: Increase of shower maximum depth due to humidity and a collisional cross section dependent on temperature to the N-A data set, versus month. See figure 7 for more details.

in these parameters is very small. The largest effect is found for high humidity months and/or showers more sensitive to T and humidity effects.

For instance for 30° protons of 10^{20} eV the 8% increase in energy for the February month would move within the 6% to 10% interval while the corresponding shift in maximum depth of $\Delta X_{\rm max} = 9~{\rm gcm^{-2}}$ remains unchanged. For the same kind of shower (p, 30°, 10^{20} eV) the 5% energy increase in the August month would be within the 3 to 6% interval and the negligible $X_{\rm max}$ effect reported in fig. 8 would be in between -2 and -1 gcm⁻². Finally for Fe showers of 60° and 10^{20} eV the 6% energy increase in August would be in between 3 and 9% and the corresponding $\Delta X_{\rm max} = -4~{\rm gcm^{-2}}$ value would be within the -5 to -1 gcm⁻² interval. Note that the above examples represent the cases with the largest dependence on possible uncertainties in the $P'_{\rm w}$ and α parameters.

6. Conclusions

A simple analytical method has been proposed to quantify the influence of the assumed FY on the shower reconstruction, in particular on primary energy and shower maximum depth. The longitudinal development of the shower is described by a Gaisser-Hillas profile which is slightly modified by a variation in the FY assumption. Several data sets of FY including absolute values, wavelength spectra, as well as pressure, temperature and humidity dependencies have been used for this study.

Using this simple procedure we have confirmed that the Nagano-AIRFLY, Nagano and Kakimoto-Bunner data sets lead to close values (within around a 2%) of the reconstructed energy, as long as the optical efficiency of the Auger telescopes is taken into account. The corresponding effects on $X_{\rm max}$ are typically smaller than 1 gcm⁻².

The dependence of the FY with atmospheric properties (P, T and humidity) and its effect on reconstructed parameters of the shower have also been analyzed. These effects, when combined, introduce typical deviations at the level of 6% in the reconstructed primary energy. However significantly larger deviations can be found for vertical showers (30°) in humid months. The deviations induced in X_{max} by temperature and humidity are opposite and they nearly cancel when combined. Deviations of about -4 gcm⁻² are found for inclined showers (60°) while for vertical ones the effect is strongly dependent on humidity with large positive deviations in some months.

These deviations in primary energy and X_{max} values are not negligible when compared with typical uncertainties (both systematic and statistical) in the reconstruction of the shower parameters. Notice, however, that they can be easily corrected as far as the temperature and humidity effects are included in the reconstruction algorithms. On the other hand, we have found that even relatively large uncertainties in the quenching parameters associated to humidity or the T-dependence of the collisional cross section have not a significant impact on the reconstructed parameters. In fact the derived systematic uncertainties are below 2% for primary energy and below 2cm^{-2} for X_{max} , and therefore they represent a small contribution to the total uncertainty in the reconstruction of the shower parameters.

The results shown here have been obtained from the whole longitudinal development of the fluorescence light. In a real case the reconstruction of the longitudinal development is restricted to an interval given by the field of view of the telescope. In addition, the contribution of Cherenkov light is a very important ingredient in the reconstruction of

real data [25] not used in our simple procedure. These simplifications could give rise to small discrepancies between the predictions of our simple algorithm and those from the analysis of real data. Nevertheless our results are basically in agreement with those of [2] obtained from a detailed reconstruction of a sample of MC events.

Acknowledgements

This work has been supported by the Spanish Ministerio de Ciencia e Innovacion (FPA2009-07772 and CONSOLIDER CPAN CSD2007-42) and "Comunidad de Madrid" (Ref.: 910600). M. Monasor acknowledges the "Consejería de Educación y Ciencia de Castilla-La Mancha" and the "Fondo Social Europeo" for a postdoctoral fellowship. Very fruitful discussion with our colleagues of the Auger collaboration are acknowledged, in particular with B. Keilhauer, J. Matthews, V. H. Ponce and M. Unger.

References

- [1] M. Monasor *et al.*, "The impact of the fluorescence yield on the reconstructed shower parameters of ultra-high energy cosmic rays", Proc. 31st ICRC, Lodz, Poland (2009).
- [2] B. Keilhauer and M. Unger, "Fluorescence emission induced by extensive air showers in dependence on atmospheric conditions", Proc. 31st ICRC, Lodz, Poland (2009).
- [3] F. Arqueros et al., Proc. 5th Fluorescence Workshop, El Escorial, Madrid, Nucl. Instr. and Meth. A 597 (2008) 1.
- [4] J. Rosado et al., Astropart. Phys. 34 (2010) 164.
- [5] T. Waldenmaier et~al., Astropart. Phys. **29** (2008) 205.
- [6] M. Ave et al. [AIRFLY Collaboration], Proc. 5th Fluorescence Workshop, El Escorial, Madrid, Nucl. Instrum. Meth. A 597 (2008) 50.
- [7] D. L. Holtermann et al., J. Chem. Phys. 77 (1982) 5327.
- [8] F. Arqueros et al., Proc. 5th Fluorescence Workshop, El Escorial, Madrid, Nucl. Instr. and Meth. A 597 (2008) 23.
- [9] B. Dawson, Private Communication.
- [10] F. Kakimoto et al., Nucl. Instr. and Meth. A 372 (1996) 527.
- [11] A. N. Bunner, "Cosmic Ray Detection by Atmospheric Fluorescence", Ph.D. Thesis, Cornell University, Ithaca, N.Y. (1967).
- $[12]\,$ M. Nagano, et~al. , Astropart. Phys. ${\bf 22}~(2004)~235.$
- [13] F. Arqueros et al., 43rd Rencontres de Moriond: Electroweak Interactions and Unified Theories, La Thuile, Italy (2008) (arXiv:0807.4824); F. Arqueros et al., New J. Phys. 11 (2009) 065011.
- [14] M. Nagano, New J. Phys. 11 (2009) 065012.
- [15] M. Ave et al. [AIRFLY Collaboration], Astropart. Phys. 28 (2007) 41.
- [16] J. Abraham et al. [Pierre Auger Collaboration], Physics Letters B 685 (2010) 239
- [17] J. Abraham et al. [Pierre Auger Collaboration], Nucl. Instrum. Meth. A 620 (2010) 227.
- [18] J. Abraham et al. [Pierre Auger Collaboration], Astropart. Phys. 33 (2010) 108.
- [19] B. Keilhauer et al., Proc. 5th Fluorescence Workshop, El Escorial, Madrid, Nucl. Instrum. Meth. A 597 (2008) 99.
- [20] T. Gaisser and G. Hillas, Proc. 15th International Cosmic Ray Conference, Plovdiv 8 (1977) 353.
- [21] C. Song et al., Astropart. Phys. 14 (2000) 7.
- [22] L. Perrone, S. Petrera and F. Salamida. Private Communication.
- [23] C. Song. Astropart. Phys. **22** (2004) 151.
- [24] F. Schüssler and M. Unger, Private Communication.
- [25] M. Unger et al., Nucl. Instr. and Meth. A588 (2008) 433.