

Oscillations and translation of a free cylinder in a confined flow

Maria Veronica d'Angelo, Jean-Pierre Hulin, Harold Auradou

▶ To cite this version:

Maria Veronica d'Angelo, Jean-Pierre Hulin, Harold Auradou. Oscillations and translation of a free cylinder in a confined flow. Physics of Fluids, 2013, 25, pp.014102. 10.1063/1.4775385 . hal-00673594

HAL Id: hal-00673594 https://hal.science/hal-00673594

Submitted on 23 Feb 2012

HAL is a multi-disciplinary open access archive for the deposit and dissemination of scientific research documents, whether they are published or not. The documents may come from teaching and research institutions in France or abroad, or from public or private research centers. L'archive ouverte pluridisciplinaire **HAL**, est destinée au dépôt et à la diffusion de documents scientifiques de niveau recherche, publiés ou non, émanant des établissements d'enseignement et de recherche français ou étrangers, des laboratoires publics ou privés.

Oscillations and translation of a free cylinder in a confined flow

Maria Veronica D'Angelo^{a)}

Grupo de Medios Porosos, Facultad de Ingeniería, Paseo Colon 850, 1063, Buenos Aires (Argentina) and

Univ Pierre et Marie Curie-Paris 6, Univ Paris-Sud, CNRS, F-91405. Lab FAST, Bât 502, Campus Univ, Orsay, F-91405 (France).

Jean-Pierre Hulin^{b)} and Harold Auradou^{c)}

Univ Pierre et Marie Curie-Paris 6, Univ Paris-Sud, CNRS, F-91405. Lab FAST, Bât 502, Campus Univ, Orsay, F-91405 (France).

(Dated: February 23, 2012)

An oscillatory instability has been observed experimentally on an horizontal cylinder free to move and rotate between two parallel vertical walls of distance H; its characteristics differ both from vortex shedding driven oscillations and from those of tethered cylinders in the same geometry. The vertical motion of the cylinder, its rotation about its axis and its transverse motion across the gap have been investigated as a function of its diameter D, its density ρ_s , of the mean vertical velocity U of the fluid and of its viscosity. For a blockage ratio D/H above 0.5 and a Reynolds number Re larger than 14, oscillations of the rolling angle of the cylinder about its axis and of its transverse coordinate in the gap are observed together with periodic variations of the vertical velocity. Their frequency f is the same for the sedimentation of the cylinder in a static fluid (U = 0) and for a non-zero mean flow $(U \neq 0)$. The Strouhal number St associated to the oscillation varies as 1/Re with : $St.Re = 3 \pm 0.15$. The corresponding period 1/f is then independent of U and corresponds to a characteristic viscous diffusion time over a distance $\sim D$, implying a strong influence of the viscosity. These characteristics differ from those of vortex shedding and tethered cylinders for which St is instead roughly constant with Re and higher than here.

 $^{^{\}rm a)} Electronic mail: vdangelo@fi.uba.ar$

^{b)}Electronic mail: hulin@fast.u-psud.fr

^{c)}Electronic mail: auradou@fast.u-psud.fr

I. INTRODUCTION

The influence of confinement on the motion of a cylinder facing a flow is relevant to many applications like the transport of particles or fibers in slits or the development and localization of bio films inside pores^{1,2}. Many studies have been devoted to this problem but dealt mostly with the determination of the forces on the cylinders (for instance, when they were left free to rotate or eccentered in a stationary flow).

In the studies of the hydrodynamical transport of confined cylinders³⁻⁶, it has usually been assumed that, in the absence of vortex shedding, the motion of the cylinder is steady: the cylinder translates with constant velocity and, in some cases, rotates with a constant angular velocity and at a fixed transverse distance from the mid plane of the gap.

Following these views, non-stationary flows would only appear at Reynolds numbers, Re, above the vortex shedding threshold. The present work demonstrates instead, at lower Reynolds numbers, a periodic non-stationary transport regime due to another type of flow instability strongly influenced by the viscosity.

Early studies of the torque and drag forces on a cylinder facing a flow have been performed in the Stokes regime or at relatively small Reynolds numbers. For particles placed in the centre of the channel, Faxen⁷ derived the expression of the drag for a confinement D/H less then 0.5; the case of higher confinements has been recently considered by Ben Richou and co workers^{8,9}. An eccentered cylinder experiences in addition a positive torque decreasing sharply in the vicinity of the walls^{3–6}; for a cylinder translating closely along a wall or held fixed in a Poiseuille flow, this torque tends to generate a rotation of sign opposite to that of contact rolling. This results from the backflow near the second wall and has a sizable influence on the force distribution on the cylinder¹⁰.

The displacement of a free cylinder released from an eccentric position inside a vertical gap has been computed by Hu⁶ for three values of the Reynolds number Re. For $Re \leq 5$, the cylinder reaches a final stable transverse position in the middle of the gap. For $Re \simeq 100$, instead, an off-axis cylinder rotates in the direction opposite to the previous one, resulting in a lift force oriented away from the axis: this was accounted for by the appearance of a recirculation zone¹¹. However, as the cylinder approaches one of the walls, the recirculation zone recedes because of the interaction between the wake and the wall boundary layer. The rotation and the lift force then change sign again, so that a stable off-axis position is finally

found.

Such observations are made at a Reynolds number close to the periodic vortex shedding regime¹² and are consistent with the conclusions of Zovatto and Pedrizzetti¹³ for a non rotating cylinder. Above the critical Reynolds number, vortex shedding may induce vibrations of frequency and amplitude depending on the mechanical properties of the system^{14–16}.

More recently, Semin et al¹⁷ observed that a tethered cylinder placed in a Poiseuille flow between vertical parallel planes oscillates spontaneously at Reynolds numbers below the threshold for vortex shedding: unlike in the present case, both the vertical and rolling motions of the cylinder were blocked.

The present work deals with an horizontal cylinder free to translate and rotate inside the gap of a vertical Hele Shaw cell. Either this cylinder sediments in a stationary fluid or is submitted to a vertical Poiseuille flow (*i.e.* transverse to its axis): the relative velocity of the cylinder and of the fluid is always below the threshold for vortex shedding. The transverse and vertical components of the motion of the cylinder and its rotation about its axis are studied: the influence of physical parameters such as the diameter and density of the cylinder and the viscosity of the fluid and of hydrodynamical variables like the flow velocity is particularly investigated.

II. DESCRIPTION OF THE EXPERIMENTAL SETUP

The experimental setup consists of a Hele Shaw cell placed vertically. Its height, width and aperture are respectively L = 350, W = 100 and H = 3 mm. The vertical sections of the cell have a Y-shape in their upper part; the upper end of the cell is at the bottom of a rectangular bath with a slit allowing for the flow of the fluid and the insertion of the cylinders. An upward flow may be imposed by a gear pump: the fluid velocity U is counted in this case as negative.

Table I lists the characteristics of the fluids used in the experiments; the viscosity is measured using a Contraves Low Shear-30 rheometer. In this study, the natrosol concentration is sufficiently low so that the fluids can be considered as Newtonian: at a given temperature, their viscosity is determined by the natrosol concentration (and increases with it). For shear rates ranging from 0.2 to 118 s⁻¹, the viscosity (see Tab. I) of the two natrosol solutions is indeed found to be constant (within ± 0.04 mPa.s). The density and temperature of the

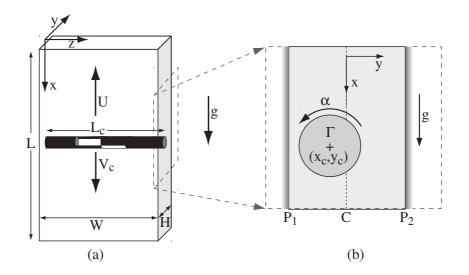


Figure 1. Experimental setup. a) Front view - U: mean flow velocity, V_{cx} : vertical component of the cylinder velocity. b) Side view - y_c : transverse position of the center of mass of the cylinder, Γ : Torque.

Fluids	$\rho_f \ ({\rm g/cm^3})$	μ (mPa.s)
WG	1.05	1.56
N1	0.998	1.11
N2	0.998	2.20

Table I. Physical properties of the fluids. density: ρ_f , viscosity: μ . Temperature 23°C. N1 and N2 correspond to natrosol solutions at respectively 1 and 2 g.l⁻¹. WG refers to a glycerol solution containing 20% in weight of glycerol.

solutions are measured prior to any set of experiments.

The cylinders are made of PMMA (density $\rho_s = 1.20 \text{ g.cm}^{-3}$) or of carbon ($\rho_s = 1.54 \text{ g.cm}^{-3}$); their diameter D ranges from 1.1 to 2.1 mm. Their length L_c is smaller than but as close as possible to the internal width W of the cell. Initially, they are placed in the upper bath with their principal axis horizontal and one lets them move down into the Y-shaped zone by reducing the flow rate Q. Then, Q may be adjusted so that the cylinder remains at a fixed level either at rest (state 0) or oscillates about its principal axis (state 1). Then, one may reduce Q (sometimes to zero) in order to analyze the motion of falling cylinders; in a part of the experiments, Q is increased again after the cylinder has reached the bottom of the cell for studying its upward motion ($V_{cx} < 0$).

The displacement of the cylinder is monitored by two cameras triggered synchronously; they image respectively the displacements in the plane (x, z) of the Hele Shaw cell and in the plane (x, y) of the gap (the axis y = 0 is in the midplane between the walls). Processing digitally the two sets of images gives first the instantaneous coordinates (x_c, y_c) of the center of mass of the cylinder in the (x, z) and (x, y) planes. The angle θ between its axis and the horizontal is also determined from the instantaneous location of its two ends in the (x, z) plane. In order to analyze the rotations of the cylinder around its axis, its length is divided into 4 domains of equal size. The two outside parts are painted in black and two black staggered stripes parallel to the axis are painted on the central portions. The rotation about the axis is analyzed from the variation with time of the local vertical distance between each of the stripes and the principal axis of the rod: this allows one to determine the rotation angle α and, therefore, the corresponding angular velocity $\dot{\alpha}$.

The Reynolds number Re is defined by:

$$Re = \rho_f |U^*| (H - D) / (2\mu), \tag{1}$$

in which (H-D)/2 is the width of the gap between the walls and the cylinder (when $y_c = 0$), U^* is the mean instantaneous vertical fluid velocity in this gap, ρ_f and μ are the fluid density and viscosity. The flow in the gap combines the component imposed by the pump and that induced by the vertical displacement of the cylinder. The velocity U^* is defined as :

$$U^* = \frac{H}{H-D}U - \frac{D}{H-D}V_{cx},\tag{2}$$

in which U is the mean velocity far from the cylinder and V_{cx} is the vertical component of its velocity.

Figure 2 displays experimental results obtained using a PMMA cylinder of diameter D = 1.45 mm and solution N1. Two distinct regimes are observed:

- at the beginning of this experiment $(t \leq 8 \text{ s})$, the cylinder is located midway between the two vertical walls $(y_c = 0 \text{ in Fig.2c})$; it does not roll about its principal axis ($\alpha = 0 \text{ in Fig.2b}$) and falls at a constant velocity (a linear regression gives $V_{cx} = 13.8 \text{ mm.s}^{-1}$).

- After about 8 s the motion of the cylinder suddenly shifts to an oscillating regime: both the angle α of the cylinder about its axis and the deviation δy_c from the mean transverse position in the gap oscillates with a well defined frequency. At the same time, the vertical translation velocity V_{cx} drops by more than 35%. These two regimes are discussed in detail in sections III and IV below.

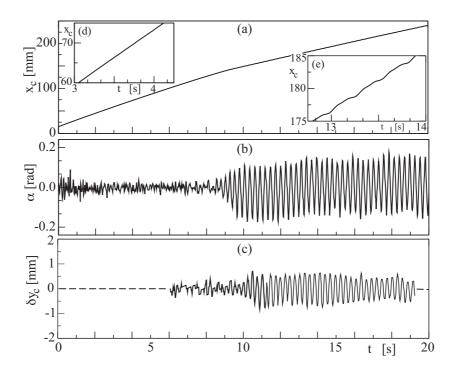


Figure 2. Experimental measurements obtained using solution N1 (see Tab. I) with D = 1.45 mm (D/H = 0.48) and U = -10.55 mm.s⁻¹. (a) x_c vs time t (s). (b) α vs t. (c) δy_c vs t.

III. MEAN VERTICAL TRANSLATION VELOCITY FOR LOW REYNOLDS NUMBERS AND MODERATE CONFINEMENT.

In the present section we are interested in the value of the vertical velocity V_{cx} of the cylinder, averaged over a time larger than the period of the oscillations (if present) but short enough to avoid the influence of global variations. In this section, "velocity" always refers to such an average: for instance in the case of Fig. 2, separate averages are computed before and after the appearance of the oscillations. The vertical velocity is obtained from the equilibrium condition of the gravity and the vertical drag force F_x (averaged over the same time lapse):

$$mg + F_x = 0; (3)$$

here, $m = \pi \Delta \rho (D/2)^2$ is the reduced mass per unit length (with $\Delta \rho = \rho_s - \rho_f$). For a cylinder moving at a constant velocity V_{cx} in a fluid flowing at a constant mean velocity U away from the cylinder, the drag may be written in the low Reynolds number limit and when the cylinder does not rotate :

$$F_x = -\lambda_s \mu V_{cx} + \lambda_p \mu U; \tag{4}$$

the parameters λ_s and λ_p reflect the influence of the geometrical confinement. For a long cylinder $(L_c \simeq W \gg D \text{ and } L_c \gg H)$, λ_s and λ_p are only functions of the ratio of the cylinder diameter D and of the cell aperture H^{18} . The vertical velocity of the cylinder is then:

$$V_{cx} = \frac{\lambda_p}{\lambda_s} U + V_{cx}^0, \tag{5}$$

in which

$$V_{cx}^0 = mg/(\lambda_s \mu) \tag{6}$$

is the velocity of the cylinder with no applied flow (U = 0).

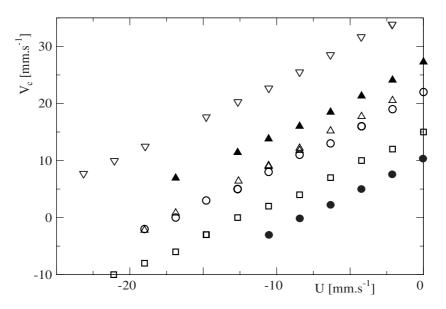


Figure 3. Vertical velocity V_{cx} of cylinders of diameter D in solutions N1 or N2 (see Tab. I) as a function of the fluid velocity U. Open symbols: oscillating cylinders; solid symbols: no oscillations. PMMA cylinders - (\triangle) , (\blacktriangle) : D = 1.45 mm (D/H = 0.48), N1; (\circ) , (\bullet) : D = 1.63 mm(D/H = 0.54), N1 for (\circ) and N2 for (\bullet) ; (\Box) : D = 2.1 mm (D/H = 0.7), N1. Carbon cylinder - (∇) : D = 1.45 mm (D/H = 0.48), N2.

Fig. 3 displays the variation of the velocity V_{cx} of the cylinder with the mean flow velocity U in the oscillation and stationary regimes. As predicted by Eq. (5) for viscous flows, V_{cx} increases linearly with U in both cases. For a same cylinder diameter (D = 1.45 mm) and a same fluid (N1) the velocity V_{cx} in the oscillation regime is lower than in the stationary one at all velocities U as suggested above ((Δ) and (\blacktriangle) symbols in Fig. 3); the slope of the variation with U is also slightly larger in the oscillation regime.

As also observed by Dvinsky and Popel³, the sedimentation velocity V_{cx}^0 in a stationary fluid (U = 0) decreases with the confinement: more generally, at a same velocity U, the cylinder velocity V_{cx} is always slightly lower for D/H = 0.54 than for D/H = 0.48 and significantly lower for D/H = 0.7 ((\triangle), (\circ) and (\Box) symbols in Fig. 3). This would have been the opposite for cylinders falling in a tank of size much larger than their diameter $(D/H \ll 1)$: in this unconfined case, the sedimentation rate increases with D because the mass m per unit of length varies faster (as D^2) than the drag force.

In the confined case, instead, Ben Richou et al.⁹ found numerically in the lubrication approximation that the geometrical factor λ_s increases like $D^{5/2}$ for D/H > 0.1. Combining the variations of m and λ_s in Eq. 6, the velocity V_{cx}^0 must then decrease with D (or equivalently with D/H) as is indeed observed.

Finally, the experiments confirm that increasing the fluid viscosity for a given cylinder reduces the value of V_{cx} and result in a transition from an oscillation to a stationary regime ((\circ) and (\bullet) symbols in Fig. 3). For a significantly larger cylinder density, V_{cx} increases strongly, even for more viscous fluids ((∇) symbols in Fig. 3).

In these experiments, the factor λ_s is deduced by means of Eq. 6 from the experimental data for V_{cx}^0 : the corresponding values are plotted in Fig. 4.

In both the stationary and oscillation regimes, the experimental variation of λ_s with D/His similar to that predicted by Ben Richou et al.^{8,9} (also plotted on the figure). The difference between the experimental and predicted values is at most 15%: it is likely due to inertial effects, in agreement with the variations of the drag with the Reynolds number reported by Hu⁶ and Ben Richou⁹. Note that the influence of the space between the ends of the rod and the lateral sides of the cell cannot account for this difference : the corresponding bypass flow would indeed instead reduce the measured value of λ_s (see Fig.9 in Ref. 18).

For D/H = 0.48, the transition from the stationary to the oscillation regime leads to a small increase (~ 15%) of λ_s . This variation reflects the complex interplay between the rolling motion of the cylinder and its displacement across the gap during the oscillations. The values in the two regimes are however remarkably similar.

The second geometrical factor λ_p is determined from the slope of the curves V_{cx} vs Uin Fig. 3; from Eq.(5), this slope must indeed be equal to λ_p/λ_s . Again, the experimental values of λ_p are higher than the theoretical ones due to inertial effects (Fig. 4).

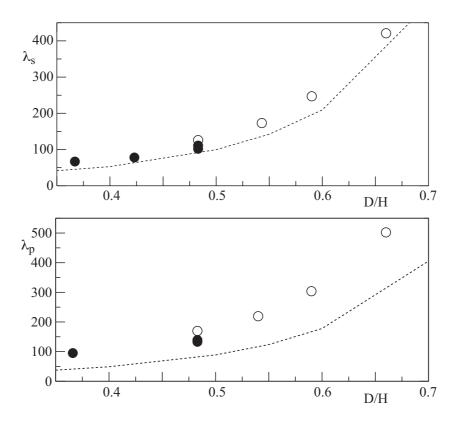


Figure 4. Top: Variations of λ_s (top) and λ_p (bottom) vs D/H. (\circ),(\bullet) : experimental values of λ_s (top) and λ_p respectively with and without oscillations; dashed lines: numerical data from ref.⁹ (for λ_s) and ref.⁸ (for λ_p).

IV. OSCILLATION REGIME

A. Time variation of the transverse displacement in the gap

Examples of variations with time of the transverse displacement δy_c of the cylinder from its mean position in the gap are displayed in Fig. 5 for different flow velocities U. The amplitude of the oscillations close to the threshold $(U \sim -2 \text{ mm.s}^{-1})$ is small (~ 0.3 mm) but it increases rapidly with U and reaches a saturation value of the order of 1.3 mm for $U \leq -4 \text{ mm.s}^{-1}$. This maximum is close to the clearance between the cylinders and the cell walls $(H - D \simeq 1.55 \text{ mm})$: it corresponds then to cylinders coming very close to the walls during their motion as shown by the curve corresponding to Re = 19. Fig.5 also shows that the period of the oscillation is equal within 10 % for U = -12 and -4 mm.s^{-1} and only 25 % lower for -2 mm.s^{-1} . This variation with the velocity is qualitatively much slower than for vortex shedding and tethered cylinders (see 17 and references therein.

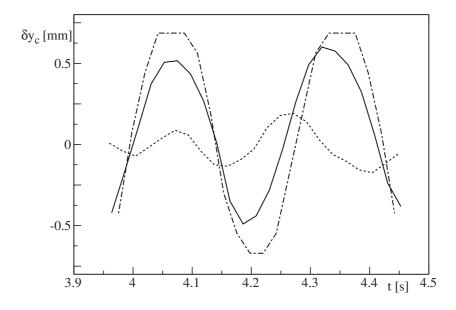


Figure 5. (a) variation of the transverse deviation δy_c of a PMMA cylinder (D = 1.45 mm) in the gap as function of time for different mean velocities U of solution N1. Dashed line: ($U = -2 \text{ mm.s}^{-1}$, Re = 14), solid line: ($U = -4 \text{ mm.s}^{-1}$, Re = 15), dashed dotted line: ($U = -12 \text{ mm.s}^{-1}$, Re = 19).

The transverse velocity $d\delta y_c/dt$ reaches a maximum $|V_{cy}^0|$ for $\delta y_c \simeq 0$. The values of $|V_{cy}^0|$ measured for different cylinders in both solutions N1 and N2 are plotted in Fig. 6 as a function of the Reynolds number Re. After a sharp increase over a narrow range of Re values (14 < Re < 15), $|V_{cy}^0|$ reaches a constant limit. This upper value decreases as the diameter D of the cylinder increases ((Δ) and (\circ) symbols in Fig. 6); it depends also on the cylinder density and on the fluid viscosity ((Δ) and (∇) symbols).

B. Time variation of the roll angle α .

The variations with time of the both the roll angle α and the transverse displacement δy_c are plotted in Fig. 7. Both parameters vary periodically with the same frequency but the shape of the variation of α is more triangular. This reflects very fast changes of the direction of the rotation which last for less than 0.05 s: they take place shortly after the distance between the cylinder and the cell walls has reached its minimal value ($\simeq 200 \,\mu$ m).

As the cylinder moves towards one of the walls, it rotates always in the direction opposite to the local vorticity corresponding to the mean flow (see Fig.1); the rotation changes direction while it moves away so that it is again opposite to the local vorticity when it reaches

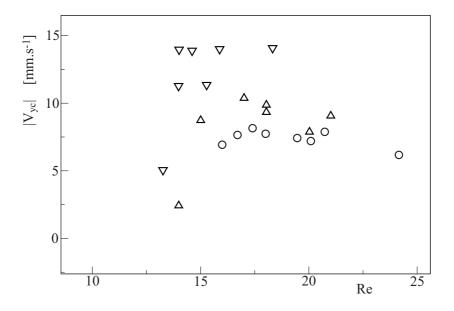


Figure 6. Maximum velocity $|V_{cy}|^0$ of the transverse oscillations inside the gap as a function of the Reynolds number Re defined by Eq. 1. (\triangle), (\circ): PMMA cylinders of respective diameters D = 1.45 and D = 1.63 mm in solution N1. (∇): carbon cylinder in solution N2 (D = 1.45 mm).

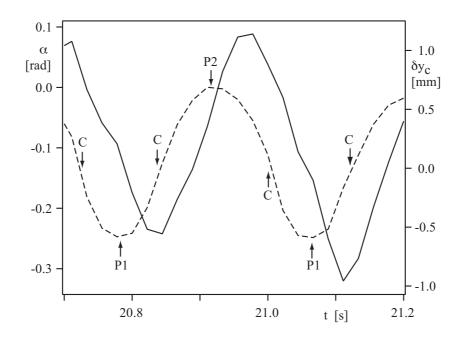


Figure 7. Oscillations of a PMMA cylinder D = 1.45 mm in solution N1 flowing at U = -12.7 mm.s-1 (Re = 18). Solid line: roll angle α ; dashed line: transverse displacement δy_c . The origin of the α axis is arbitrary.

the other wall. The corresponding absolute tangential velocity $|\dot{\alpha}|D/2$ of the surface of the cylinder at that time is close to 9 mm.s⁻¹ and is of the order of the absolute flow velocity |U|. Note that the velocity of the cylinder surface facing the nearest wall has always the same sign: both the rotation direction and the side of the cylinder involved change indeed from one half period to the next.

C. Variation of the vertical velocity of the particle

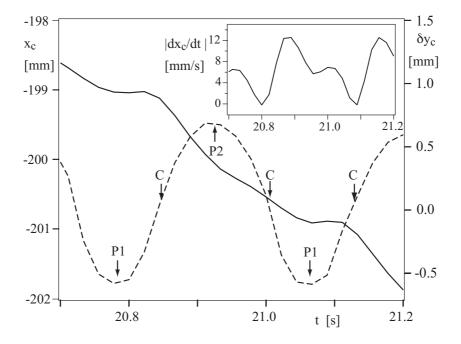
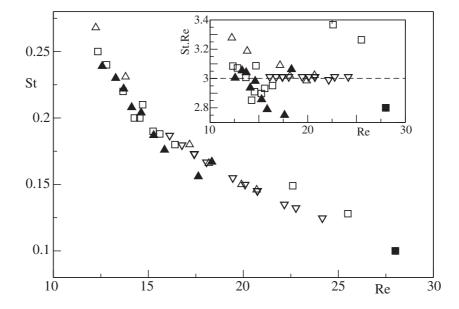


Figure 8. Time variation of the vertical coordinate x_c (solid line) and of the transverse displacement δy_c (dashed line) as a function of time for the same experiment as in Fig. 7. Inset : variation of the absolute value vertical velocity $V_{cx} = dy_c/dt$ as a function of time.

Figure 8 displays the vertical position of the cylinder as a function of time during three oscillations together with the corresponding position of the particle in the gap. In this oscillation regime, the vertical coordinate x_c of the cylinder still follows a global linear trend with time but the velocity $V_{cx} = dx_c/dt$ displays significant oscillations clearly visible in the inset of Fig.8. These variations reflect those of the drag as the cylinder moves across the gap.

The variation with time of the absolute velocity $|V_{cx}|$ displays two minima for each period of the oscillation when the cylinder is near the first or the second wall ((P1) and (P2) respectively). One of the minima is close to zero and the other much shallower, suggesting a lack of symmetry of the oscillation with respect to the mid-plane; this may indicate an offset of the mean transverse location of the cylinder from the mid plane or an asymmetry of the experimental setup. The absolute velocity has also two maxima during each period: again, the maximum following the lowest minimum of the velocity is significantly shallower than the other.



D. Variation of the oscillation frequency with the flow parameters.

Figure 9. Variation of the Strouhal number St = fD/U as a function of Re for different cylinders and Natrosol concentrations. Inset: variation of the product St.Re as a function of Re. Open symbols: PMMA cylinders of diameters: (\triangle) D = 1.45 mm, (∇) D = 1.63 mm, (\Box) D = 1.77 mmand solution N1; (\blacktriangle): carbon cylinder of diameter D = 1.45 mm and solution N2; (\blacksquare): PMMA cylinder of diameter D = 1.77 mm and solution WG.

In the oscillatory regime, it is convenient to characterize the variations of the frequency f by those of the dimensionless Strouhal number:

$$St = \frac{f.D}{|U^*|} \tag{7}$$

Figure 9 displays the variations of St with the Reynolds number Re for all the experiments realized. Despite the use of fluids and cylinders of different characteristics, all data follow

a same master curve. The value of St decreases from 0.25 to 0.1 as Re increases from 12 to 30. The inset of figure 9, shows that the product St.Re is nearly constant with Re and equal to 3 ± 0.15 . The frequency f of the oscillation is then given by:

$$f = \frac{6\nu}{D^2 \left(\frac{H}{D} - 1\right)} : \tag{8}$$

with $\nu = \mu/\rho_f$. While f depends on the fluid viscosity, on the diameter of the cylinder and on the ratio H/D, it is thefore almost independent of the velocity of the fluid (as suggested above by Fig. 5).

V. DISCUSSION AND CONCLUSION

The experiments reported here have demonstrated that cylinders free to rotate and translate in a vertical confined Hele Shaw cell may display oscillations at Reynolds numbers 10 < Re < 30, well below those corresponding to vortex shedding¹⁹. These oscillations are observed over a broad range of values of the confinement parameter 0.37 < D/H < 0.7 and for different fluid viscosities ν . In contrast to the instability observed for tethered cylinders in a similar geometry¹⁷, the present one induces additional oscillations at the same frequency f of both the roll angle of the cylinders about their axis and their translation velocity.

A remarkable feature is the weak dependence of the frequency f on the velocity U while, for tethered cylinders, it varies linearly with U; f is in particular the same for a cylinder sedimenting in a static fluid (U = 0) and for an imposed mean flow ($U \neq 0$). For a given velocity the frequency f is also significantly smaller than for a tethered cylinder and the maximum amplitude of the oscillations of the transverse velocity is reached at a lower Reynolds number (see Fig. 6). One deals therefore with a very different type of instability.

Quantitatively, f is related to U, D and H/D by Eq. (8). This formula implies that f is proportional to the inverse of the characteristic viscous diffusion time $\tau_d = D^2/\nu$ over the diameter D of the cylinder; the proportionality coefficient (H/D - 1)/6 accounts for the blockage of the flow by the cylinder. In terms of dimensionless variables, the Strouhal number St is not constant but increases from 0.1 to 0.25 with Re (Fig. 9); for tethered cylinders, instead, St varies slowly and is significantly higher (0.65 $\leq St \leq 0.75$). Here, the relevant combination is the product StRe of the Strouhal and Reynolds numbers which is proportional to $1/\tau_d$ and constant with Re.

These results have direct implications on the transverse velocity in the gap at large amplitudes: assuming a constant absolute value of $|V_{cy}|$ during the oscillations, it can be estimated by $|V_{cy}| \simeq 2f(H - D)$. Using Eq. (8), this leads to:

$$|V_{cy}| \simeq \frac{6\nu}{D}.\tag{9}$$

The velocity $|V_{cy}|$ is then also independent of the mean flow velocity (and, therefore, of the Reynolds number for a given viscosity ν): this is indeed observed in Fig.6 for $Re \geq 15$. Eq. 8 also predicts that $|V_{cy}|$ increases with ν and decreases as the diameter D increases, also in agreement with the data plotted in Fig. 6.

The variations with time of the transverse displacement in the gap and of the rolling angle are antisymmetrical with respect to the midplane: the absolute transverse and rotational velocities are the same when the cylinder moves towards a wall or away from it. This symmetry is not as well satisfied by the vertical velocity component (and therefore by the vertical drag force on the cylinder).

The above results suggest that the growth of the oscillations of the cylinder is determined by the relative values of their period 1/f and of τ_d . At low f values ($\ll 1/\tau_d$), momentum diffusion is fast enough so that the flow field around the cylinder reaches a quasistatic profile identical to that of a fixed cylinder at the same location. At high frequencies ($f \gg 1/\tau_d$), there is a phase shift between the motion of the cylinder and the corresponding variations of the flow and pressure fields (particularly in quasiparallel flow regions in the gaps between the cylinder and the walls). At Reynolds numbers large enough (here ≥ 14) so that non linear terms appear, the resulting force on the cylinder may then change sign due to the phase shift and amplify the oscillations instead of damping them.

At the largest values of the confinement parameter D/H, more complex dynamical phenomena were observed. In addition to the instability reported above, the cylinder displayed flutter with lower frequency oscillations of its angle with respect to the horizontal and of its lateral position. Numerous studies have analyzed similar motions involving the coupling between the vertical motion of objects and lateral oscillations: these are encountered in such problems as the fluttering motion of falling leaves or paper sheets^{20,21} or that of bubbles rising in a liquid²². It will be necessary in future work to quantify the effect of the confinement on these observations and consider the low Reynolds limit.

Finally, we considered only cylinders of length L_c close to the width W of the cell. With

shorter cylinders for which $L_c < W$, the bypass of the flow between the tips of the cylinders and the lateral walls will reduce the influence of the flow blockage and thus influence the motion. This, too, represents an important parameter of the problem.

ACKNOWLEDGMENTS

We thank R. Pidoux, L. Auffay and A. Aubertin for realizing and developing the experimental set up and B. Semin for his careful reading of the manuscript and his useful comments. We acknowledge the RTRA Triangle de la Physique and the LIA PMF-FMF (Franco-Argentinian International Associated Laboratory in the Physics and Mechanics of Fluids). The work of one of us (VD) was supported by a Bernardo Houssay grant allocated by the Argentinian and French ministries of research.

REFERENCES

- ¹R. Rusconi, S. Lecuyer, L. Guglielmini and H. Stone, "Laminar flow around corners triggers the formation of biofilm streamers," J. R. Soc. Interface 7, 1293–1299 (2010).
- ²N. Autrusson, L. Guglielmini, S. Lecuyer, R. Rusconi and H. A. Stone, "The shape of an elastic filament in a two-dimensional corner flow," Phys. Fluids **23** (2011).
- ³A.S. Dvinsky and A.S Popel, "Motion of a rigid cylinder between parallel plates in Stokes flow. Part 1: motion in a quiescent fluid and sedimentation," Computers and Fluids **15**, 391–404 (1987).
- ⁴A.S. Dvinsky and A.S Popel. 'Motion of a rigid cylinder between parallel plates in Stokes flow. Part 2: Poiseuille and Couette flow," Computers & Fluids **15**, 405–419 (1987).
- ⁵E. Eklund and A. Jernqvist, "The motion of a neutrally buoyant circular cylinder in bounded shear flows," Chem. Engng. Sci. **49**, 3765–3772 (1994).
- ⁶H.H. Hu, "Motion of a circular cylinder in a viscous liquid between parallel plates," Theoret. Comput. Fluid Dynamics **7**, 441–455 (1995).
- ⁷H. Faxén, "Forces exerted on a rigid cylinder in a viscous fluid between two parallel fixed planes," Proc. R. Swed. Acad. Eng. Sci. 187, 1–13 (1946).
- ⁸A.B. Richou, A. Ambari, and J.K. Naciri, "Drag force on a circular cylinder midway

between two parallel plates at very low Reynolds numbers. Part 1: Poiseuille flow (numerical)," Chem. Eng. Sci. **59**, 3215–3222 (2004).

- ⁹A. B. Richou, A. Ambari, M. Lebey, and J. K. Naciri, "Drag force on a cylinder midway between two parallel plates at $Re \ll 1$. Part 2: moving uniformly (numerical and experimental)," Chem. Eng. Sci. **60**, 2535–2543 (2005).
- ¹⁰S. Champmartin, A. Ambari and N. Roussel, "Flow around a confined rotating cylinder at small Reynolds number," Phys. Fluids 59, 103101 (2007).
- ¹¹H. Juarez, L.R. Scott, R. Metcalfe, B. Bagheri, "Direct simulation of freely rotating cylinders in viscous flows by high-order finite element methods," Computers and Fluids 29, 547–582 (2000).
- ¹²M. Sahin and R. G. Owens, "A numerical investigation of wall effects up to high blockage ratios on two-dimensional flow past a confined circular cylinder," Phys. Fluids 16, 1–25 (2004).
- ¹³L. Zovatto and G. Pedrizetti, "Flow about a circular cylinder between parallel walls," J. Fluid Mech. 440, 1305–1320 (2001).
- ¹⁴D. Shiels, A. Leonard and A. Roshko, "Flow-induced vibration of a circular cylinder at limiting structural parameters," J. Fluids Struct. 15, 3–21 (2001).
- ¹⁵C.H.K. Williamson and R. Govardhan, "A brief review of recent results in vortex-induced vibrations," J. Wind Eng. Ind. Aerodyn. **96**, 713–735 (2008).
- ¹⁶M. P. Païdoussis, S.J. Price, E. de Langre, "Fluid-Structure Interactions Cross-Flow-Induced Instabilities," Cambridge University Press, Cambridge, UK (2011).
- ¹⁷B. Semin, A. Decoene, J.P. Hulin, M.L.M. Francois and H. Auradou, "New oscillatory instability of a confined cylinder in a flow below the vortex shedding threshold," J. Fluid Mech. **690**, 345–365 (2012).
- ¹⁸B. Semin, J-P. Hulin and H. Auradou, "Influence of flow confinement on the drag force on a static cylinder," Phys. Fluids **21**, 103604 (2009).
- ¹⁹C.H.K. Williamson, "Vortex dynamics in the cylinder wake," Annu. Rev. Fluid. Mech. 28, 477-539 (1996).
- ²⁰Y. Tanabe and K. Kaneko, "Behavior of a falling paper," Phys. Rev. Lett. **73**, 1372–1375 (1994).
- ²¹A. Belmonte, H. Eisenberg and E. Moses, "From flutter to tumble, Inertial Drag and Froude Similarity in Falling Paper," 81, 345–348 (1998).

²²J. Magnaudet and I. Eames, "The motion of high-Reynolds-number bubbles in inhomogeneous flows," Annu. Rev. Fluid Mech. **32**, 659–708 (2000).