

Effect of School on Interest in Natural Sciences: A comparison of the Czech Republic, Germany, Finland and Norway based on PISA 2006

Josef Basl

► To cite this version:

Josef Basl. Effect of School on Interest in Natural Sciences: A comparison of the Czech Republic, Germany, Finland and Norway based on PISA 2006. International Journal of Science Education, 2011, 33 (01), pp.145-157. 10.1080/09500693.2010.518641 . hal-00658171

HAL Id: hal-00658171 https://hal.science/hal-00658171

Submitted on 10 Jan2012

HAL is a multi-disciplinary open access archive for the deposit and dissemination of scientific research documents, whether they are published or not. The documents may come from teaching and research institutions in France or abroad, or from public or private research centers. L'archive ouverte pluridisciplinaire **HAL**, est destinée au dépôt et à la diffusion de documents scientifiques de niveau recherche, publiés ou non, émanant des établissements d'enseignement et de recherche français ou étrangers, des laboratoires publics ou privés.



Effect of School on Interest in Natural Sciences: A comparison of the Czech Republic, Germany, Finland and Norway based on PISA 2006

Journal:	International Journal of Science Education
Manuscript ID:	TSED-2010-0322-A
Manuscript Type:	Special Issue Research Paper
Keywords :	scientific literacy, international comparative studies
Keywords (user):	interest in science, school effects, large-scale studies





Effect of School on Interest in Natural Sciences: A comparison of the Czech Republic, Germany, Finland and Norway based on PISA 2006

Abstract

The theme of this paper is student interest in future natural sciences-related careers. It is based on data from the Programme for International Student Assessment (PISA) survey that in 2006 focused attention on the science literacy achievements of students. The paper uses the methods of linear regression modelling and structural equation modelling in analysing the impact of student family background on the formation of interest in future science-related educational and occupational careers relative to the impact of school characteristics. An almost negligible impact of family on interest formation was found in the Czech Republic, Germany, Finland and Norway. On the other hand, the impact of school from the point of view of preparing students for future educational and career trajectories was found to be strong in all countries studied due to their influence on the degree of student awareness of science-related career opportunities ('science', as used in this paper, refers to the natural sciences). From the educational policy point of view, the results support the importance of career guidance.

URL: http://mc.manuscriptcentral.com/tsed Email: editor_ijse@hotmail.co.uk

Despite the need to understand an ever-broader spectrum of themes in the area of natural and technical sciences in today's world, the Organisation for Economic Co-operation and Development (OECD, 2007) has reported that the Czech Republic has seen a decreasing proportion of university students majoring in technical and science subjects (Palečková, 2007). This is a trend that is present in most developed countries, as shown by international studies (Eurydice, 2006; OECD, 2007).

In the context of an assumption that individual countries cannot prosper unless they support education and training to produce top experts in science and technical subjects, we can still observe differences among countries in student proportions by university subject. For example, in Czech Republic universities, 12% of students take medical subjects and 15% take technical subjects; in Germany it is 16% and 15% and in Finland 18% and 25% (OECD, 2009c).

In the Czech Republic, interest in studying technical and science subjects at universities has been relatively low in the past decade. This is evident in the proportion of students trying to achieve admission to various subject areas. For the past 10 years, demand has been much higher in the case of <u>law studies</u> (with admission success rates fluctuating between 20% and 30%) compared with <u>natural science</u> and <u>technical science</u> subjects (with the success rate fluctuating around 60 to 70 %; Institute for Information on Education (IIE), 2008a, 2008b). In other words, natural sciences have not been in style over the last 10 years in the Czech Republic. This is one of the reasons why, in this paper, we try to identify the potential causes of the relatively low interest among 15-year-old students in further science-related education and careers.

At the same time, demand in the labour market has shown the complete opposite trend. Although graduates of natural sciences have higher average incomes than graduates of the humanities or social sciences, employers have been pointing out a shortage of qualified graduates. Unfortunately, the fields of natural sciences and engineering are perceived as 'too

difficult' by many young people. The Czech ministry of education wants to change this image: In 2009, it started a project focused on preparation and launched a publicity drive.

Research Background

Generally, there are several reasons for countries and governments to support the creation of a positive relationship with science in young people. The endeavour to strengthen the science expert base should be one of the key aspects of this trend (OECD, 2007). With a positive relationship to science, there is a higher probability of students being motivated to choose science-related further education or careers than would be the case otherwise. Baram-Tsabari and Yarden (2009) have found that interest in science influences educational and career choices. To a degree, interest in science also correlates positively with science literacy scores when the so-called top performers are concerned (OECD, 2009a, p. 12). Apart from this, a report on the outcomes of the Programme for International Student Assessment (PISA) study of 2006 discusses the great potential of schools to support student interest in science by providing information on science-related career opportunities (OECD, 2007). In many countries, there is a correlation between the relationship to science and student socioeconomic background (OECD, 2007).

Apart from the effect of family background (OECD, 2007), the effects of school climate and instructional processes are also taken into account. Simpson and Oliver (1990) point out that science education at the elementary school level, where there is a focus on the instructional aspect, significantly influences interest in science. Further, according to Mistler-Jackson and Songer (2000), the perception of a positive learning environment has a strong potential in fostering science motivation and achievement.

As stated above, interest in science from the viewpoint of anticipated future career has a positive correlation to the results achieved in science literacy testing. Although the Czech Republic's PISA 2006 science literacy results were above the OECD average (Palečková,

2007), the latest findings of the Trends in International Mathematics and Science Study (TIMSS) 2007 international survey raises concerns in regard to decreasing interest in science and technical subjects. In this international comparison, Czech students achieved above average science results in both the fourth and eighth grades (Martin, Mullis, & Foy, 2008), but the mathematics results were below average for the fourth grade and average for the eighth grade (Mullis, Martin, & Foy, 2008). The decline of Czech students' average achievement over time is particularly alarming. Whereas in 1995 Czech students' average scores were significantly higher than the international average in both the areas monitored (mathematics, science), in 2007, only students in science maintained this position (Tomášek, 2008). In the case of the Czech Republic, this was one of the most significant average score decreases when compared to other European or OECD countries.

Data and Methods

Focus of Analyses and Data Used

The analyses presented in this text were performed on the dataset of the PISA 2006 international survey. The PISA survey focuses on testing the science, mathematics and reading literacy of 15-year-old students. The survey has been conducted since 2000 in three-year cycles, each time focusing on one of the subject domains in more depth than the other two. In 2006, science was the major domain.

We used the methods of correlation analysis, linear regression modelling and structural equation modelling to analyse the data. All analyses pertain to the individual student level. Analyses were conducted using the SPSS software package. To weight the cases, the variable 'final student weight' was used. To treat missing values, 'pairwise exclusion' was used. Plausible values were not a part of the analyses.

Research hypotheses. The research hypotheses defined below are based on several assumptions discussed in the research background section. In terms of interest in future science-

related education and career, we consider the impact of parents and schools as two important factors. In relation to the presupposed endeavour of states to educate experts in science, we focus primarily on students who attained the best science literacy test scores.

The analyses performed are based on the following hypotheses, formulated using the above assumptions:

- 1. The impact of family background and the impact of school on student interest in future science-related education and careers are equally strong.
- 2. There is a positive relationship between the level of parental educational attainment and occupational status and student interest in future science-related education and careers.
- 3. Students achieving the best science literacy test scores display higher interest in future science-related education and careers than students achieving at lower levels.
- 4. Girls display lower interest in future science-related education and careers than boys.

Countries considered. The PISA 2006 science literacy achievements are expressed using scores or proficiency levels. There are six proficiency levels, and levels 5 and 6 correspond to the best scores. Students achieving these levels are referred to as high achievers or top performers (OECD, 2009a, 2009c). The proportions of high achievers from individual countries correspond to the proportion of students who have mastered the science competences and knowledge very well, and therefore have good prerequisites to excel in science in the future and to contribute to an increase in their country's potential (Palečková, 2007).

In the framework of the analyses, the situation in the Czech Republic is compared to three other countries in order to embed it in an international context. Given the analytical focus on high achievers (proficiency levels 5 and 6), the countries for comparison were selected according to this criterion.

The following countries were selected for comparison with the Czech Republic's situation:

1. Germany: The proportion of high-achievers is similar to the Czech Republic.

2. Finland: The proportion of high-achievers is higher than in the Czech Republic.

3. Norway: The proportion of high-achievers is lower than in the Czech Republic.

Table 1 illustrates the distribution of the proportions of students achieving the two highest proficiency levels in the countries considered.

[Insert table 1 about here]

Analyses

For the purposes of the analyses presented here, interest in science-related careers as a dependent variable (study and occupation considered) is expressed by the four variables included in question 29 of the student questionnaire. All of these variables are covered by the index <u>future-oriented science motivation</u> (SCIEFUT; for details see Table 2)¹. All of the items used were reverse scored so that positive index scores represent higher levels of motivation (OECD, 2009b).

[Insert table 2 about here]

Linear Regression Modelling

For the regression model dealing with the situation in the Czech Republic (for variables see Table 2), the forward stepwise method was applied. On that basis, we can state that the most important influence on student interest in science-related future education and careers (Table 3) is the level of awareness of science-related career opportunities (variable CARINFO). The

¹ The variables were created by the PISA Consortium and are part of the PISA 2006 international dataset (OECD, 2009b).

variable explains almost 15% of the variance in the dependent variable. The second most important explanatory variable was found to be the CARPREP variable (how school prepares students for future education and career), explaining the level to which the school prepares students for future education and careers. Third is the variable expressing whether the student belongs in the highest scoring student group from the point of view of science literacy (variable PL_high). The model shows that science literacy test scores increase with interest in science-related careers. Next, we controlled for the students' gender and family background (highest attained parent education and highest parent occupational status).

[Insert table 3 about here]

In total, the model (Table 3) explains almost 20% of the dependent variable variance, which indicates moderate explanatory power. It is possible to say, however, that the variables HISEI (highest attained parent occupational status) and HISCED (highest educational attainment of parents), related to student family background, do not have an important influence on explained variance. In the case of the highest parent occupational status, we even observe a negative impact on the explained variable (Table 3).

The same model was used to compare the results of the Czech Republic with Germany, Finland and Norway. The model containing all variables mentioned explains almost 20% dependent variable variance (19.8%) in the case of Germany and the same applies for Finland (19.4%). The model for Norway does not contain the HISEI variable because it was not statistically significant. The resulting model explains 17.2% of the dependent variable variance.

As was the case with the Czech Republic, variables representing family background do not explain much of the extra dependent variable variance in any of the compared states. In each of the three compared states, the most important influence was found in the awareness level of the science-related career opportunities (variable CARINFO). This is consistent with the Czech Republic. However, unlike the Czech Republic, for Germany, Finland and Norway (Table 4), the second most important influence was found for variable PL_high, the variable indicating whether or not the student belonged to the group with the highest science literacy test scores.

[Insert table 4 about here]

The variable CARPREP, indicating the degree to which the school prepares students for their future education and career, takes third position in explanatory power for the dependent variable in all three compared countries. The three variables mentioned above, in combination, explain 18.9% of the dependent variable variance for Germany, 18.7% for Finland and 16.7% for Norway. As in the Czech Republic's case, other variables accounted for in the model bring significantly lower explanatory power for the dependent variable.

Other differences can be observed as to students' gender, which is controlled for in the model. In the Czech Republic and Finland, higher interest in future science-related careers can be seen in girls, while higher interest was found in boys in the cases of Germany and Norway.

Structural Equation Modelling

The issues were also examined using the method of structural equation modelling. Following the research question and hypotheses, a diagram was created depicting the causal model of analysed relations. A structural equation modelling method using the AMOS software was chosen.

[Insert figure 1 about here]

Following the hypotheses and the causal model (Figure 1), a structural model was derived of family background impact on the interest in future science-related careers. The model defines a latent variable indicating student family background (FamB) measured by the highest attained parent education (HISCED) and highest attained parent occupational status (HISEI). The latent variable indicating student interest in future science-related career (SCIEFUT) is measured by four variables (indicating responses to the following four statements: I would like to study science after secondary school; I would like to work in a career involving science; I would like to spend my life doing advanced science; I would like to work on science projects as an adult).

The third latent variable, indicating student awareness of science-related career opportunities (CARINFO), is measured using four variables (for the wording of the questions see Table 2). The last latent variable, representing how the school prepares students for their future educational and career trajectory (CARPREP), is also measured using four variables (for the wording of these questions see Table 2). To keep the model simple, gender of students was not considered, as we tried to focus mainly on the influences of school and family background.

[Insert figure 2 about here]

The model (Figure 2) corresponds to the assumption that student interest in future science-related careers is influenced by family background and school. For both aspects, we observed their direct impact on interest (variable SCIEFUT) and their indirect impact on interest through the level of student awareness of science-related career opportunities (variable CARINFO).

[Insert table 5 about here]

Based on the structural analysis results (Figure 2), it can be concluded that in the Czech Republic, there is no significant impact of family background on student interest in future science-related careers. Moreover, direct family background impact on interest (SCIEFUT) was not statistically significant (Table 5). Structural equation modelling confirmed the finding reached in regression modelling, i.e. that student interest in future science-related careers is significantly influenced by school and in particular by the degree to which the school prepares students for their future education and careers.

It needs to be noted that there are also some limitations to the analyses. PISA does not provide direct and objective measures, as items included in the variables CARPREP and CARINFO are self-reports expressed by students. Next, the cross-sectional arrangement of the data does not allow us to see which students actually did pursue a science-oriented educational pathway. We only can work with their plans and aspirations.

Discussion and Conclusions

Some authors point out that it is more accurate to monitor interest in science for each science subject separately (Prokop, Tuncer, & Chudá, 2007). However, the data used for our analyses does not allow this. We do not consider this to be a serious shortcoming of our research conclusions because the issue of (dis)interest in science is often discussed on a more general level without distinguishing individual sub-areas. Moreover, it needs to be taken into account that in many countries, science is taught as an integrated subject, not as individual subjects.

Impact of family background on future science-related study and/or career has not been demonstrated by our analyses. Our findings, nevertheless, show a fairly strong influence of school in this respect. We have found that the interest in future careers is significantly

International Journal of Science Education

influenced by the degree to which the school prepares students for future education and careers. The school, then, also influences a more general indicator--the level of awareness of sciencerelated career opportunities, which is also crucial for interest.

This finding seems to be important, at least in the context of the Czech Republic, from the point of view of educational policy. In this respect, the results of our analysis support activities that are usually referred to as career counselling or guidance. In the Czech Republic, this is an area which has begun to develop and be supported only in the last five years. It is also obvious from the international comparison that the role of school in the formation of interest in future science-related careers is irreplaceable.

Although our findings are rather surprising, as some significant influence of parents on interest in future science-related careers was expected, the fact that the effect of school was found to be much more important is good in relation to possible policy provisions. In general, the influence that a school may have on students and activities that schools can develop are both seen as more effective indicators of future science career aspirations than the occupational status and education levels of parents.

As far as possible future research is concerned, we think that there should be a focus on the best-performing students in science literacy and analysis of whether they later on actually choose a science-related educational and professional career or not. A study using a longitudinal survey arrangement would be suitable for this purpose.

Acknowledgments

The work on this text was supported from grant no 403/08/0109 (GA ČR).


References

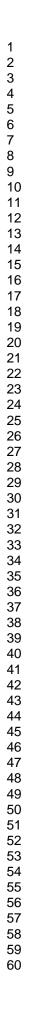
Baram-Tsabari, A., & Yarden, A. (2009). Identifying meta-clusters of students' interest in science and their change with age. *Journal of Research in Science Teaching*, 46(5), 537-569.

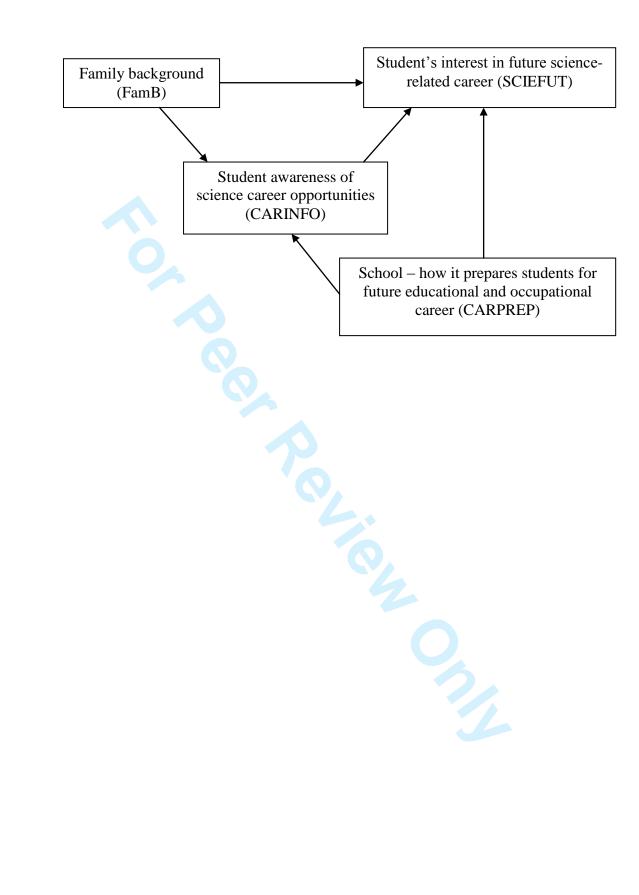
Eurydice. (2006). Science teaching in schools in Europe: Policies and research. Brussels, Belgium: Eurydice.

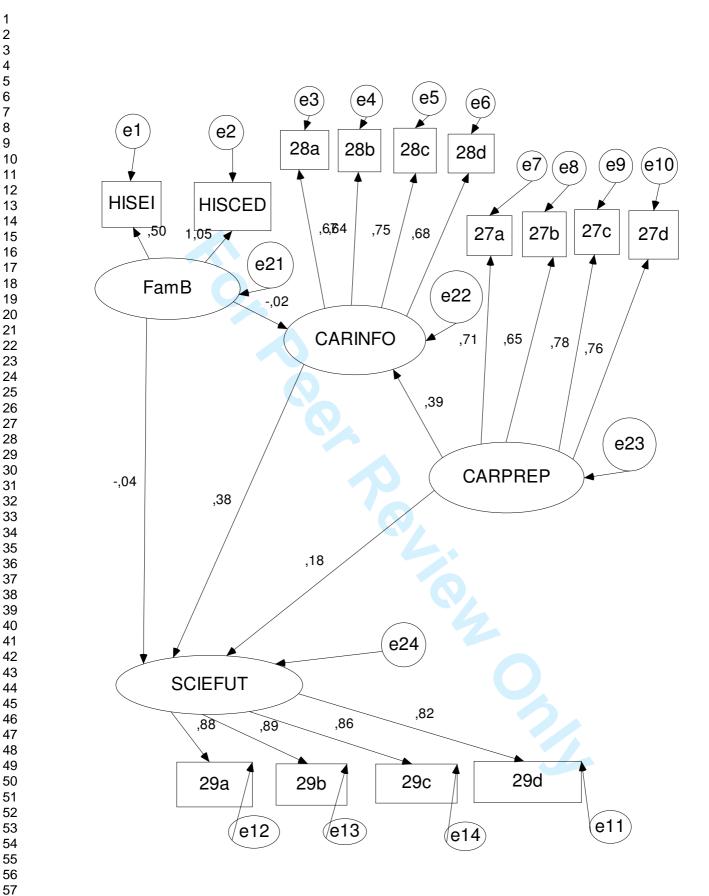
- Institute for information on Education. (2008a). *Statistická ročenka školství 2007/2008: výkonové ukazatele* [Statistical yearbook of education 2007/2008]. Prague, the Czech Republic: ÚIV.
- Institute for information on Education. (2008b). [*Vývojová ročenka školství v České republice* 2001/02 – 2006/07] [Developmental Yearbook of Education in the Czech Republic 2001/02 – 2006/07]. Prague, the Czech Republic: ÚIV.
- Martin, M. O., Mullis, I. V. S., & Foy, P. (2008). *TIMSS 2007 international science report: Findings from IEA's trends in international mathematics and science study at the fourth and eight grades.* Chestnut Hill, MA: Boston College.
- Mistler-Jackson, M., & Songer, N. B. (2000). Student motivation and internet technology: Are students empowered to learn science? *Journal of Research in Science Teaching*, 37(5), 459-479.
- Mullis, I. V. S., Martin, M. O., & Foy, P. (2008). *TIMSS 2007 international mathematics report: Findings from IEA's trends in international mathematics and science study at the fourth and eight grades.* Chestnut Hill, MA: Boston College.
- Organisation for Economic Co-operation and Development. (2007). *PISA 2006 science competencies for tomorrow's world* (Vol. 1). Paris: OECD Publishing.

Organisation for Economic Co-operation and Development. (2009a). Top of the class: High
performers in science in PISA 2006. Paris: OECD Publishing.
Organisation for Economic Co-operation and Development. (2009b). PISA 2006 technical
report. Paris: OECD Publishing.
Organisation for Economic Co-operation and Development. (2009c). Education at a Glance
2009. Paris: OECD Publishing.
Palečková, J. (2007). Hlavní zjištění výzkumu PISA 2006. Poradí si žáci s přírodními vědami?
[Main findings from the PISA 2006 survey: Do Czech students cope with science?] .
Prague, the Czech Republic: ÚIV.
Prokop, P., Tuncer, G., & Chudá, J. (2007). Slovakian students' attitudes toward biology.
Eurasia Journal of Mathematics, Science and Technology Education, 3(4), 287-295.
Simpson, R. D., & Oliver, J. S. (1990). A summary of major influences on attitude toward and
achievement in science among adolescent students. Science Education, 74(1), 1-18.
Tomášek, V. (2008). Výzkum TIMSS 2007: Obstojí čeští žáci v mezinárodní konkurenci?
[TIMSS 2007 survey: How competent are Czech students to prevail within an
international competition?]. Prague, the Czech Republic: ÚIV.









Chi-square=1057,1 df=72 p=0.000 GFI=0.974

Table 1.

Proportion of Students who Achieved the Two Highest Proficiency Levels (Selected

Countries)

Country	Mean score	S.E. % at proficiency level 5			% at proficiency level 6	S.E.
Czech Republic	513	3.5	9.8	0.9	1.8	0.3
Finland	563	2.0	17.0	0.7	3.9	0.3
Germany	516	3.8	10.0	0.6	1.8	0.2
Norway	487	3.1	5.5	0.4	0.6	0.1
OECD average	500	0.5	7.7	0.1	1.3	0.0

Source: PISA 2006.

Table 2.

Variables Used for Regression Modelling

Туре	Variable label	What it measures	Values	Items
Dependent	SCIEFUT	Interest in future science-related education and careers (student)	Standardised index (range from -1.42 to 2.27)	I would like to study science after secondary school; I would like to work in a career involving science, I would like to spend my life doing advanced science; I would like to work on science projects as an adult (all of these have response categories: strongly agree, agree, disagree, strongly disagree).
Independent	HISEI	Highest parent occupational status	Values from 16 to 90	
	HEDRES	Highest parent education attainment	Standard ISCED categories	
	Gender	Gender of student	0=male, 1=female	
	PL_high	If student achieved proficiency level 5 or 6 in the science literacy test	0=no, 1=yes	
	CARINFO	Level of awareness of science-related career opportunities	Standardised index (range from -2.43 to 2.53)	 (a) <science-related careers=""> that are available in the job market</science-related> (b) Where to find information about <science-related careers=""></science-related> (c) The steps a student needs to take if they want a <science-related career></science-related (d) Employers or companies that hir people to work in <science-related careers></science-related Item categories were 'Very well informed', 'Fairly informed', 'Not well informed' and 'Not informed at all'; all items were inverted for scaling.
	CARPREP	Level to which the school prepares students for future education and career	Standardised index (range from -2.92 to 1.95)	 (a) The subjects available at my school provide students with the basic skills and knowledge for a <science-related career=""></science-related> (b) The <school science=""> subjects at my school provide students with the</school>

basic skills and knowledge for many different careers (c) The subjects I study provide me with the basic skills and knowledge for a <science-related career=""> (d) My teachers equip me with the basic skills and knowledge I need for a <science-related career=""> Item categories were 'strongly agree', 'agree', 'disagree' and</science-related></science-related>
agree', 'agree', 'disagree' and 'strongly disagree'; all items were inverted for scaling.

Table 3.

Regression Model for the Czech Republic (PISA 2006)

Table 4.

Regression Model for Germany, Finland, Norway (PISA 2006)

	Germany				Finland				Norway			
	Unst. Coeff.			Stand. Coeff.	Unst. Coeff.		Stand. Coeff.		Unst. Coeff.			Stand. Coeff.
	В	Std. Error	R Square (cumul.)	Beta	В	Std. Error	R Square (cumul.)	Beta	В	Std. Error	R Square (cumul.)	Beta
(Constant) SCIEFUT	-0.398	0.004			-0.651	0.015			-0.401	0.020		
Student information on science- related careers (CARINFO)	0.346	0.001	0.142	0.318	0.295	0.004	0.106	0.288	0.277	0.004	0.128	0.295
PL 5 and 6 (PL_high)	0.524	0.003	0.177	0.161	0.546	0.008	0.182	0.255	0.640	0.017	0.154	0.145
School preparation for science- related careers (CARPREP)	0.108	0.001	0.189	0.116	0.067	0.004	0.187	0.067	0.123	0.004	0.167	0.124
Gender	-0.145	0.002	0.194	-0.071	0.076	0.006	0.191	0.044	-0.076	0.008	0.170	-0.039
Highest educational level of parents (HISCED)	0.030	0.001	0.197	0.045	0.033	0.003	0.193	0.046	0.052	0.004	0.172	0.053
Highest parental occupational status (HISEI)	0.002	0.000	0.198	0.037	0.002	0.000	0.194	0.046	not sig.			



Table 5.

Overview of Standardised Effects and Their Significance (CR, PISA 2006)