

A stochastic collocation method combined with a reduced basis method to compute uncertainties in numerical dosimetry

Amine Drissaoui, François Musy, Laurent Nicolas, Ronan Perrussel, Damien

Voyer

▶ To cite this version:

Amine Drissaoui, François Musy, Laurent Nicolas, Ronan Perrussel, Damien Voyer. A stochastic collocation method combined with a reduced basis method to compute uncertainties in numerical dosimetry. Compumag 2011, Jul 2011, Sydney, Australia. pp.n°593. hal-00649773

HAL Id: hal-00649773 https://hal.science/hal-00649773

Submitted on 8 Dec 2011

HAL is a multi-disciplinary open access archive for the deposit and dissemination of scientific research documents, whether they are published or not. The documents may come from teaching and research institutions in France or abroad, or from public or private research centers. L'archive ouverte pluridisciplinaire **HAL**, est destinée au dépôt et à la diffusion de documents scientifiques de niveau recherche, publiés ou non, émanant des établissements d'enseignement et de recherche français ou étrangers, des laboratoires publics ou privés.

A Stochastic Collocation Method combined with a Reduced Basis Method to compute uncertainties in numerical dosimetry

A. Drissaoui^{*}, F. Musy[§], L. Nicolas^{*}, R. Perrussel^{*}, and D. Voyer^{*}

^{*}Laboratoire Ampère (UMR CNRS 5005) / [§]Institut Camile Jordan (UMR CNRS 5208)

CNRS-Université de Lyon-Ecole Centrale de Lyon, 69134, Ecully France

Amine.Drissaoui@ec-lyon.fr

Abstract — In this paper, a reduced basis method is introduced to deal with a stochastic problem in a numerical dosimetry application in which the field solutions are computed using an iterative solver. More precisely, the computations already performed are used to build an initial guess for the iterative solver. It is shown that this approach reduces significantly the computational cost with the same accuracy.

I. INTRODUCTION

The lack of knowledge on the electric parameters of tissues raises an issue in computational electromagnetic applications such as numerical dosimetry [1]. The Stochastic Collocation Method (SCM) is an "attractive" technique to deal with this kind of problem because existing deterministic solvers can be readily applied like in the Monte Carlo sampling [2]. In our case, we use the Smolyak Adaptive Algorithm (SAA) [3] which enables to build the solution gradually by an adaptive choice for the realizations of the input random parameters (these realizations will be called here the "collocations points"). Every step of the SAA involves several collocation points, and each of them requires a deterministic computation that can be numerically expensive in realistic applications. When the deterministic computations are performed sequentially using an iterative solver, the computations already performed could be used to reduce the numerical cost. The authors of [4] proposed to choose as the initial guess for the iterative solver the previous computed solution for which the collocation point is "close" to the next considered point. Here, we propose to compute an initial guess with the Reduced Basis Method (RBM). Moreover, the RBM is coupled with an A Posteriori Error Indicator (APEI) to choose the next collocation point.

First we review some aspects of the RBM, see also [5]. Numerical experiments on a wave equation problem show that the computational cost of the solver can be significantly reduced.

II. REDUCED BASIS METHOD

A. Finite element approximation

We are interested to solve the wave equation for the electric field E in a domain $\Omega = \bigcup_{i=1}^{p} \Omega_i$, where the Ω_i are non-overlapping subdomains. Each subdomain Ω_i is characterized by a constant electric parameter $\tilde{\epsilon}^i = \epsilon_0 \epsilon_r^i + \sigma^i / j\omega$, where ϵ_0 denotes the vacuum permittivity, ϵ_r^i the relative permittivity, σ^i the conductivity, and ω the angular frequency.

In the stochastic context, the parameters ε_r^i and σ^i are considered as independent random variables. For a given

realization of these random variables, the weak formulation on a conforming Finite Element (FE) space X_h can be written:

 $\begin{aligned} a(E(\tilde{\varepsilon}), E', \tilde{\varepsilon}) &= f(E') \quad \forall E' \in X_h, \tilde{\varepsilon} = (\tilde{\varepsilon}^1, \dots, \tilde{\varepsilon}^p) \quad (1) \\ \text{with:} \quad a(E, E', \tilde{\varepsilon}) &= a_1(E, E') - \sum_{i=1}^p \omega^2 \mu_0 \tilde{\varepsilon}^i a_2^i(E, E') + BT, \\ a_1(E, E') &= \int_{-\infty}^{\infty} \nabla \times E_i \nabla \times E' dx. \end{aligned}$

$$a_1(E, E') = \int_{\Omega} V \times E \cdot V \times E \cdot dX,$$

$$a_1^i(E, E') = \int_{\Omega} E \cdot E' dX \cdot 1 \le i \le n$$

$$a_2(E, E) = \int_{\Omega_i} E E dx \quad 1 \le 1 \le p,$$

А

and $f(E') = -j\omega\mu_0 \int_{\Omega} J_s \cdot E' dx$.

 $\nabla \times$ denotes the curl operator, . the canonical inner product, μ_0 the vacuum permeability, J_s the electric current source, and BT the boundary term. The solution of (1) leads to a large sparse linear system:

$$(\tilde{\epsilon}) E = F. \tag{2}$$

For example, a 3D dosimetry problem in a human head [1] involves several million unknowns. Thus, we compute the solution using an iterative solver.

B. Reduced basis approximation

Suppose that the problem (1) has been solved for N values of the parameters $\tilde{\epsilon}$. In the reduced basis formulation, the local FE space X_h in problem (1) is replaced by a space of functions $X_{BR} \subset X_h$ spanned by the N known solutions. The reduced basis formulation is then:

 $a(E_{BR}(\tilde{\epsilon}), E', \tilde{\epsilon}) = f(E') \quad \forall E' \in X_{BR}.$ (3) In order to reduce the iteration number of the solver of (2), we choose as the initial guess the solution of (3).

Usually, the space X_{BR} has a much smaller dimension than the dimension n of X_h (N is between 10 and 100).

Moreover, the bilinear form a given in (1) is decomposed into forms which are independent of the parameter $\tilde{\epsilon}$. Thus, given $X_{BR} = \text{span}\{E_h(\tilde{\epsilon}_1), ..., E_h(\tilde{\epsilon}_N)\}$, we can pre-assemble in an offline procedure corresponding matrices:

$$\begin{split} A_{1j,k} &= a_1 \left(E_h(\tilde{\epsilon}_j), E_h(\tilde{\epsilon}_k) \right) \quad 1 \leq j,k \leq N, \\ A_{2i,k}^i &= a_2^i \left(E_h(\tilde{\epsilon}_i), E_h(\tilde{\epsilon}_k) \right) \quad 1 \leq j,k \leq N, 1 \leq i \leq p. \end{split}$$

Note that this assembling depends on n, but once the matrices are assembled the computational cost for the solution of (3) is independent of n.

C. A posteriori error indicator

Every step of the SAA involves a set of collocation points Σ . An APEI is introduced to order the set Σ as usually done in the RBM [6]. Our error indicator is defined by using the residual of the linear system (2):

$$\eta(\tilde{\varepsilon}) = \| A(\tilde{\varepsilon}) \widetilde{E}_{BR}(\tilde{\varepsilon}) - F \| \quad \forall \tilde{\varepsilon} \in \Sigma,$$

where $\widetilde{E}_{BR}(\widetilde{\epsilon})$ represents the projection of $E_{BR}(\widetilde{\epsilon})$ into X_h , and $\|.\|$ is the euclidian norm. In a similar way to (4), we pre-compute in an offline procedure the quantities related to this residual. Then, we choose $\tilde{\epsilon}_m = \operatorname{argmax}_{\tilde{\epsilon} \in \Sigma}(\eta(\tilde{\epsilon}))$ as the next collocation point for which system (2) has to be solved. This approach is described in Algorithm A1:

Given X_{BR} and Σ .
for $i = 1,, size(\Sigma)$
for each $\tilde{\varepsilon} \in \Sigma$ do
Compute $E_{BR}(\tilde{\epsilon})$ solution of (3)
$\eta(\tilde{\epsilon}) = \ A(\tilde{\epsilon}) \tilde{E}_{BR}(\tilde{\epsilon}) - F \ $
end
$\tilde{\varepsilon}_{m} = \operatorname{argmax}_{\tilde{\varepsilon} \in \Sigma}(\eta(\tilde{\varepsilon}))$
Solve (2) with $\tilde{\epsilon}_m$ and $\tilde{E}_{BR}(\tilde{\epsilon}_m)$ as the initial guess
$X_{BR} \leftarrow \text{span}(X_{BR}, E(\tilde{\epsilon}_m))$
$\Sigma \leftarrow \Sigma - \{\tilde{\varepsilon}_m\}$
end
Algorithm A1: use of the APEI

III. DOSIMETRY PROBLEM

The example concerns a 2D problem of hyperthermia where an electromagnetic wave illuminates a tumor in a patient (see Fig. 1). We consider that the relative permittivity and conductivity of 4 tissues are random variables with uniform laws:

 $\epsilon_r^i \sim U(\epsilon_{r_{\min}}^i, \epsilon_{r_{\max}}^i)$, and $\sigma^i \sim U(\sigma_{\min}^i, \sigma_{\max}^i)$ $1 \le i \le 4$. For this problem, the solution of (2) is computed by using the Conjugate Orthogonal Conjugate Gradient (COCG) [7].

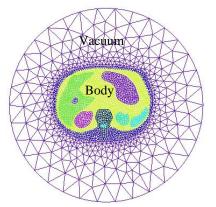


Fig. 1. Mesh for the considered problem

To test the efficiency of the RBM, 4 strategies to choose the initial guess are tested:

- (i) the zero vector,
- (ii) the nearest previous solution [4] with the following distance:

$$d(\tilde{\boldsymbol{\epsilon}}_{s},\tilde{\boldsymbol{\epsilon}}_{t}) = \sum_{i=1}^{4} \frac{(\epsilon_{rs}^{i} - \epsilon_{rt}^{i})^{2}}{(\epsilon_{rmax}^{i} - \epsilon_{rmin}^{i})^{2}} + \sum_{i=1}^{4} \frac{(\sigma_{s}^{i} - \sigma_{t}^{i})^{2}}{(\sigma_{max}^{i} - \sigma_{min}^{i})^{2}},$$

(iii) the reduced basis approximation without using APEI,

(iv) the reduced basis approximation by using APEI.

The efficiency of each approach is evaluated by a convergence study of the COCG in computing the 17 collocation points generated by the two first steps of the SAA. The relative residual of the COCG is fixed to 10^{-6} . Results are reported in Fig. 2: solution using the RBM approximation needs less iterations than (i) and (ii). It appears that SCM combined with a RBM reduces the number of iterations. The total number of the iterations to

solve the 17 linear systems (2) is: (i) 4284, (ii) 3403, (iii) 2550, and (iv) 2502 iterations.

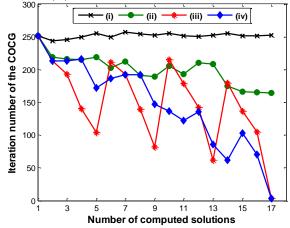
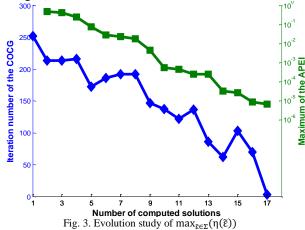


Fig. 2. Iteration number of the solver vs. the number of computed solutions

The value of the maximum of the APEI is reported in Fig. 3: it appears that it decreases monotically. The trend is nearly the same for the number of iteration in strategy (iv) (see Fig. 3).



IV. REFERENCES

- A. Hadjem, D. Lautru, C. Dale, M.-F. Wong, V. Fouad Hanna, and J. Wiart, "Study of Specific Absorption Rate (SAR) Induced in Two Child Head Models and in Adult Heads Using Mobile Phones," *IEEE Transactions Microwave Theory and Techniques*, vol.53, no.1, 2005.
- [2] D. Xiu, "Fast Numerical Methods for Stochastic Computations: A Review," *Communications In Computational Physics*, vol.5, no.2, pp. 242–272, 2009.
- [3] D. Voyer, L. Nicolas, R. Perrussel, and F. Musy, "Comparison of methods for modeling uncertainties in a 2d hyperthermia problem," *Progress In Electromagnetics Research B*, vol.11, pp. 189-204, 2009.
- [4] H. Zhu, X. Zeng, W. Cai, X. Luo, J. Xue, and D. Zhou, "A sparse grid based spectral stochastic collocation method for variationsaware capacitance extraction of interconnects under nanometer process technology," *Proceedings of the conference on Design, automation and test in Europe*, pp. 1514–1519, 2007.
- [5] G. Rozza, D.B.P. Huynh, and A.T. Patera, "Reduced basis approximation and a posteriori error estimation for affinely parametrized elliptic coercive partial differential equations," *Arch. Comput. Methods Eng.*, vol.15, no.3, pp. 229–275, 2008.
- [6] Fares, J.S. Hesthaven, Y. Maday, and B. Stamm, "The reduced basis method for the electric field integral equation," *Scientific Computing Group, Brown University*, no.2010-15, April 2010.
- [7] Van der Vorst, H. A. and J. B. M. Melissen, "A Petrov-Galerkin type method for solving Ax = b, where A is symmetric complex," *IEEE Trans. Mag.*, vol.26, no.2, pp. 706–708, 1990.