

Insights on the Milky Way bulge formation from the correlations between kinematics and metallicity

C. Babusiaux, A. Gómez, V. Hill, F. Royer, M. Zoccali, F. Arenou, R. Fux, A. Lecureur, M. Schultheis, B. Barbuy, et al.

▶ To cite this version:

C. Babusiaux, A. Gómez, V. Hill, F. Royer, M. Zoccali, et al.. Insights on the Milky Way bulge formation from the correlations between kinematics and metallicity. Astronomy and Astrophysics - A&A, 2010, 519, pp.77. 10.1051/0004-6361/201014353. hal-00630831

HAL Id: hal-00630831

https://hal.science/hal-00630831

Submitted on 17 Sep 2021

HAL is a multi-disciplinary open access archive for the deposit and dissemination of scientific research documents, whether they are published or not. The documents may come from teaching and research institutions in France or abroad, or from public or private research centers. L'archive ouverte pluridisciplinaire **HAL**, est destinée au dépôt et à la diffusion de documents scientifiques de niveau recherche, publiés ou non, émanant des établissements d'enseignement et de recherche français ou étrangers, des laboratoires publics ou privés.



DOI: 10.1051/0004-6361/201014353

© ESO 2010



Insights on the Milky Way bulge formation from the correlations between kinematics and metallicity*

C. Babusiaux¹, A. Gómez¹, V. Hill², F. Royer¹, M. Zoccali³, F. Arenou¹, R. Fux⁴, A. Lecureur¹, M. Schultheis⁵, B. Barbuy⁶, D. Minniti^{3,8}, and S. Ortolani⁷

- ¹ GEPI, Observatoire de Paris, CNRS, Université Paris Diderot, 5 Place Jules Janssen, 92190 Meudon, France e-mail: [Carine.Babusiaux;Ana.Gomez;Frederic.Royer;Frederic.Arenou]@obspm.fr
- Laboratoire CASSIOPEE, University of Nice Sophia Antipolis, CNRS, Observatoire de la Côte d'Azur, BP 4229, 06304 Nice Cedex 4, France
 - e-mail: vanessa.hill@oca.eu
- ³ P. Universidad Católica de Chile, Departamento de Astronomía y Astrofísica, Casilla 306, Santiago 22, Chile e-mail: [mzoccali;dante]@astro.puc.cl
- ⁴ Observatoire de Genève, Université de Genève, 51 Ch des Maillettes, 1290 Sauverny, Switzerland
- Observatoire de Besançon, CNRS UMR6091, BP 1615, 25010 Besançon, France e-mail: mathias.schultheis@obs-besancon.fr
- ⁶ Universidade de São Paulo, IAG, Rua do Matão 1226, São Paulo 05508-900, Brazil e-mail: barbuy@astro.iag.usp.br
- Universita di Padova, Vicolo dell'Osservatorio 5, 35122 Padova, Italy e-mail: sergio.ortolani@unipd.it
- ⁸ Vatican Observatory, V00120 Vatican City State, Italy

Received 4 March 2010 / Accepted 12 May 2010

ABSTRACT

Context. Two main scenarios for the formation of the Galactic bulge are invoked, the first one through gravitational collapse or hierarchical merging of subclumps, the second through secular evolution of the Galactic disc.

Aims. We aim to constrain the formation of the Galactic bulge through studies of the correlation between kinematics and metallicities in Baade's Window ($l = 1^{\circ}$, $b = -4^{\circ}$) and two other fields along the bulge minor axis ($l = 0^{\circ}$, $b = -6^{\circ}$ and $b = -12^{\circ}$).

Methods. We combine the radial velocity and the [Fe/H] measurements obtained with FLAMES/GIRAFFE at the VLT with a spectral resolution of $R = 20\,000$, plus for the Baade's Window field the OGLE-II proper motions, and compare these with published N-body simulations of the Galactic bulge.

Results. We confirm the presence of two distinct populations in Baade's Window found in Hill et al. (2010, A&A, submitted): the metal-rich population presents bar-like kinematics while the metal-poor population shows kinematics corresponding to an old spheroid or a thick disc. In this context the metallicity gradient along the bulge minor axis observed by Zoccali et al. (2008, A&A, 486, 177), visible also in the kinematics, can be related to a varying mix of these two populations as one moves away from the Galactic plane, alleviating the apparent contradiction between the kinematic evidence of a bar and the existence of a metallicity gradient. Conclusions. We show evidence that the two main scenarios for the bulge formation co-exist within the Milky Way bulge.

Key words. Galaxy: bulge - Galaxy: formation - Galaxy: abundances - Galaxy: kinematics and dynamics

1. Introduction

Although the Milky Way bulge is our closest opportunity to study in detail such a complex chemo-dynamical system, its formation and evolution is still poorly understood. Indeed the high extinction, the crowding, and the superposition of multiple structures along the line of sight make studies of the inner Galactic regions challenging. Two main scenarios have been invoked for bulge formation. The first is gravitational collapse (Eggen et al. 1962) or hierarchical merging of subclumps (Noguchi 1999; Aguerri et al. 2001). There the bulge formed before the disc and the star-formation time-scale was very short. The resulting stars are old (>10 Gyr) and have enhancements of α elements relative to iron which are characteristic of classical bulges. The other scenario is a secular evolution of the disc through a bar forming a

pseudo-bulge (see, e.g. Combes et al. 1990; Norman et al. 1996; Kormendy & Kennicutt 2004; Athanassoula 2005). After the bar formation it heats in the vertical direction (Combes & Sanders 1981; Merrifield 1996) giving rise to the typical boxy/peanut aspect. Observational data of individual stars in our Galaxy provide evidence of both scenarios. The presence of a bar in the inner Galaxy has been first suggested by de Vaucouleurs (1964) from gas kinematics and has been confirmed since then by numerous studies including infrared luminosity distribution (e.g. Blitz & Spergel 1991), photometric data (e.g. Stanek et al. 1994; Babusiaux & Gilmore 2005; Benjamin et al. 2005), OH/IR and SiO-maser kinematics (e.g. Habing et al. 2006), stellar kinematics (e.g. Rangwala et al. 2009) and microlensing surveys (e.g. Alcock et al. 2000). Several triaxial structures may even coexist within the Galactic inner regions (Alard 2001; Nishiyama et al. 2005; López-Corredoira et al. 2007). The boxy aspect of the bulge, detected in near-infrared light profile (Dwek et al. 1995),

^{*} Based on ESO-VLT observations 71.B-0617, 73.B-0074, and Paris Observatory GTO 71.B-0196.

also argues for a secular formation of the bulge. On the other hand, from medium and high-resolution spectroscopic data enhancements of α elements have been observed (McWilliam & Rich 1994; Zoccali et al. 2006; Fulbright et al. 2007; Lecureur et al. 2007) suggesting a short formation time-scale. The discovery of a possible dwarf remnant in the bulge by Ferraro et al. (2009) also argues for a hierarchical merging scenario. A metallicity gradient has been observed in the minor-axis direction of the bulge (Zoccali et al. 2008) favouring a bulge formation through dissipational collapse. Recently some observed similarities between the $[\alpha/Fe]$ bulge trend and the trend of the local thick stars (Meléndez et al. 2008; Ryde et al. 2010; Alves-Brito et al. 2010) suggest that the bulge and the local thick disc experienced similar chemical evolution histories. Concerning the age, colour-magnitude diagrams show that most of the Galactic bulge stars are older than 10 Gyr (Ortolani et al. 1995; Feltzing & Gilmore 2000; Zoccali et al. 2003; Clarkson et al. 2008) although an intermediate-age population exists (van Loon et al. 2003; Groenewegen & Blommaert 2005).

Chemo-dynamical modelling of disc galaxy formation in a Cold Dark Matter (CDM) universe stresses that both types of bulges can coexist in the same galaxy. In the Samland & Gerhard (2003) simulation the bulge contains two stellar populations, an old population formed during the collapse phase and a younger bar population, differing in the $[\alpha/Fe]$ ratio. Nakasato & Nomoto (2003) suggest that the Galactic bulge may consist of two chemically different components: one rapidly formed through subgalactic clump merger in the proto-Galaxy, and the other one formed later in the inner region of the disc. The [Fe/H] abundance of the merger component tends to be smaller than that of the second component. Recently Rahimi et al. (2010) simulated bulges formed through multiple mergers and analysed the chemical and dynamical properties of accreted stars with respect to locally formed stars: accreted stars tend to form in early epochs and have lower [Fe/H] and higher [Mg/Fe] ratios, as expected.

Exploring correlations of abundances and kinematics in Baade's Window, Soto et al. (2007) suggest a transition in the kinematics of the bulge, from an isotropic oblate spheroid to a bar, at [Fe/H] = -0.5 dex. Their study was based on 315 K and M giants with proper motions of Spaenhauer et al. (1992), radial velocities of Sadler et al. (1996) and low-resolution abundances of Terndrup et al. (1995) re-calibrated with the iron abundances scale of Fulbright et al. (2006). Similar conclusions were obtained earlier by Zhao et al. (1994) using a sample of 62 K giants who pointed out the triaxiality of the bulge from kinematics in Baade's Window and that the metal-poor and metal-rich populations were not drawn from the same distribution.

We here analyse the correlations between kinematics and metallicity along three different minor-axis fields: Baade's Window $(b = -4^\circ)$, $b = -6^\circ$ and $b = -12^\circ$, for which [Fe/H] abundances (Zoccali et al. 2008, hereafter Paper I; and Hill et al. 2010, hereafter Paper III) and radial velocities data for about 700 stars have been determined. Paper II obtained [Fe/H] and [Mg/H] metallicity distributions for red clump stars in Baade's Window and showed that the sample seems to be separated into two different populations in the metallicity distributions. We here use the kinematic properties of the samples to confirm and constrain the nature of these two populations in Baade's Window and study their relative proportion change along the bulge minor axis fields of Paper I. The paper is organized as follows: Sect. 2 summarizes the data used in this study. In Sect. 3 we analyse Baade's Window by combining our spectroscopic data with OGLE proper motion data. In Sect. 4 we analyse the radial velocity versus metallicity trend along the bulge minor axis. In

Sect. 5 we compare our data with some published *N*-body models. Section 6 discusses our results.

2. Data

The different samples are described in detail in Papers I and II. Only a brief summary is given here. Paper I samples consist of K giants (called RGB samples below) observed in the following fields: Baade's Window (l = 1.1, b = -4.0: 194 stars); $b = -6^{\circ} (l = 0.2, b = -6.0: 201 \text{ stars}) \text{ and } b = -12^{\circ}$ (l = 0.0, b = -12.0: 99 stars). All stars have photometric V, I data coming from different sources (for details see Paper I and Paper II) and 2MASS J, H, K data. The spectra have been obtained with VLT/FLAMES-GIRAFFE spectrograph in Medusa mode at a resolution of about 20000. The sample of Paper II, observed in the same conditions, contains 219 red clump stars (called RC data in what follows) in Baade's Window ($l = 1.0^{\circ}$, $b = -3^{\circ}.9$). Iron abundances have been obtained with a mean accuracy of about 0.2 dex, depending on the value of [Fe/H], more metal-rich stars have the largest errors. In order to increase the statistics, we combined the two samples of Baade's Window (RC sample of Paper II and RGB sample of Paper I). Due to a difference in the reduction process, the two original MDs were not totally compatible. We therefore used in this combination the new reduction of the RGB sample made with the Paper II automatic reduction process (see Sect. 5.1.4 of Paper II), which lead to two compatible MDs, which we can therefore combine in Sect. 3 of this study. However, we note that according to the Besançon model (Robin et al. (2003), see Fig. 9 of Paper II and Fig. 10 of Paper I), the two selections have slightly different mean distance and contamination. In Sect. 4 the other minor axis fields at $b = -6^{\circ}$ and $b = -12^{\circ}$ are compared with the Baade's Window data and, to be consistent, we will use only the original RGB data of Baade's Window computed in Paper I in this comparison.

Radial velocities were obtained with the cross-correlation tool available in the GIRAFFE reduction pipeline (Royer et al. 2002). The individual spectra were cross-correlated with a box-shaped template corresponding to a K0 giant star. For each target, the barycentric radial velocities derived for each exposure were combined into an average velocity, and the standard deviation was used as an error estimate. The median error of the combined velocities range from 0.26 to 0.43 km s⁻¹ for the different fields. Throughout this paper, $V_{\rm r}$ stands for the heliocentric radial velocity.

OGLE-II proper motions (Sumi et al. 2004) are only available for the Baade's Window field. We removed stars with less than 100 data points used in the proper motion computation. Those removed stars are either near the edge of the CCD image or CCD defects or affected by blending. In the present paper the mas/yr has been converted in km s⁻¹ assuming a distance to the Galactic Centre of 8 kpc (1 mas/yr = $37.9 \,\mathrm{km \, s^{-1}}$). The mean error on the proper motions of our sample is 1.24 mas/yr, i.e. 47 km s⁻¹. We worked on the relative values of the proper motions as provided in the catalogue. Section 6 of Sumi et al. (2004) details how one can transform the catalogue into an inertial frame based on the measured proper motions for the Galactic Centre (GC). Our data cover fields BUL_SC45 and BUL_SC46, which do not show any difference in the proper motions of the GC (Table 3 of Sumi et al. 2004) so that the relative zero-points from these two fields do not need to be taken into account.

Throughout this paper errors will be computed from a bootstrap analysis using 1000 samplings of the datasets.

3. Analysis of Baade's Window

Our sample of 340 stars in Baade's Window is at present the largest one that has proper motions, radial velocities and homogeneous iron abundances determinations. This sample combines both the Baade's Window dataset of Paper I (RGB sample) and the dataset of Paper II (RC sample) with metallicities derived in an homogeneous way by Paper II. We computed the proper motion dispersions following the equations in Spaenhauer et al. (1992):

$$\sigma_{\mu}^{2} = \frac{1}{(n-1)} \sum_{i=1}^{n} (\mu_{i} - \bar{\mu})^{2} - \frac{1}{n} \sum_{i=1}^{n} \xi_{i}^{2}$$
 (1)

with μ_i and ξ_i the individual proper motions and their measurement errors. We assume that the measurement errors are uncorrelated. For the radial velocity dispersion computation the errors can be neglected compared to the intrinsic dispersion.

The covariance σ_{lb}^2 , used in the computation of correlations between the different velocity components and in the velocity ellipsoid angles, also needs to be corrected from measurement errors due to the transformation from image coordinates to galactic proper motions. Indeed we have

$$\mu_l = l_\alpha \, \mu_\alpha + l_\delta \, \mu_\delta$$

$$\mu_b = b_\alpha \, \mu_\alpha + b_\delta \, \mu_\delta$$

with the errors in the equatorial proper motions un-correlated (Sumi 2010, private communication), which implies

$$\sigma_{lb}^{2} = \text{cov}(\mu_{l}, \mu_{b}) - \frac{1}{n} \sum_{i=1}^{n} (l_{\alpha} b_{\alpha} \xi_{\alpha i}^{2} + l_{\delta} b_{\delta} \xi_{\delta i}^{2}), \tag{2}$$

with $\xi_{\alpha i}$ and $\xi_{\delta i}$ the individual measurement errors of the equatorial proper motions. In Baade's Window $l_{\alpha} b_{\alpha} = -l_{\delta} b_{\delta} = -0.426$.

Our Baade's Window radial velocity measurements $\sigma_r = 111 \pm 4 \text{ km s}^{-1}$, $\langle V_r \rangle = 9 \pm 6 \text{ km s}^{-1}$ excellently agree with previous studies: Howard et al. (2008): $\sigma_r = 112 \pm 10 \text{ km s}^{-1}$, $\langle V_r \rangle = -5 \pm 14 \text{ km s}^{-1}$, Rangwala et al. (2009): $\sigma_r = 112 \pm 3 \text{ km s}^{-1}$, $\langle V_r \rangle = -1 \pm 5 \text{ km s}^{-1}$, and other measurements listed in Rangwala et al. (2009). The proper motion dispersions $\sigma_l = 3.13 \pm 0.16$ mas/yr and $\sigma_b = 2.50 \pm 0.10$ mas/yr also excellently agree with the high-accuracy *HST* measurements of Kozłowski et al. (2006): $\sigma_l = 2.87 \pm 0.08$, $\sigma_b = 2.59 \pm 0.08$ mas/yr.

3.1. Kinematics versus metallicity

Figure 1 plots the dispersion of velocity components along the line-of-sight (σ_r) , the galactic longitude (σ_l) and the galactic latitude (σ_b) as a function of [Fe/H]. The figure shows that σ_r increases with metallicity, while σ_l decreases. No significant variation of σ_b is seen. To quantify if these variations are indeed significant, we used the F-test to compare the variances of the velocity distributions for the first and last 33% quantiles ([Fe/H] < -0.14 and [Fe/H] > 0.30): σ_r and σ_l are indeed significantly different (p-value = 0.04 and 0.01 respectively), while the variation in σ_b is not significant (p-value = 0.2). These results do not confirm those of Soto et al. (2007). Their study, based on a compiled sample of proper motions, radial velocities and low-resolution abundances, showed only a rather shallow variation in σ_b , in the sense that the more metal-poor stars have a higher σ_b value. The discrepancies with the study of Soto et al. (2007) may partly come from the sample itself. Our results are

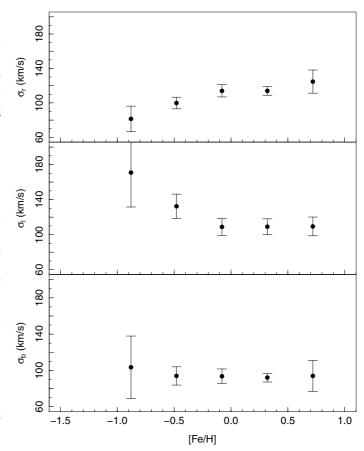


Fig. 1. Dispersion of the radial (σ_r) and tangential velocities (σ_l, σ_b) as a function of metallicity in Baade's Window by bins of 0.4 dex.

based on more accurate and homogeneous spectroscopic data. The different contamination of the sample by foreground objects may also be another source of discrepancy. Recently, Clarkson et al. (2008) constructed the $\{l,b\}$ velocity ellipse as a function of line-of-sight distance from HST proper motions and estimated photometric parallaxes in the Sagittarius Window and demonstrated that its properties are sensitive to the distance to the considered objects. They concluded that the depth-integrated velocity ellipsoid of a small population of objects should be treated with caution. Half of our sample are red clump stars, while Soto et al. (2007) studied M giants, so we expect our sample to be less biased towards closer stars.

Below we analyse the shape and the orientation of the velocity ellipsoid for the data sets quoted in Table 1. From the whole sample, the observed anisotropy in $\sigma_l/\sigma_b = 1.25 \pm 0.09$ agrees well with the results of Spaenhauer et al. (1992), Feltzing & Johnson (2002), Kuijken & Rich (2002) and Kozłowski et al. (2006). We also detected an anisotropy in $\sigma_b/\sigma_r = 0.86 \pm 0.05$ and not a significant one in $\sigma_l/\sigma_r = 1.07 \pm 0.07$. Because the kinematic properties of the whole sample is an average of the properties of distinct populations, we analyse the shape of the velocity ellipsoid of the two metallicity samples.

The metal-poor sample ([Fe/H] < -0.14) shows a σ_l higher than the other components, $\sigma_r \simeq \sigma_b$, and an anisotropy in $\sigma_l/\sigma_b = 1.34 \pm 0.17$ (confirmed by an F-test with a 98% confidence) and in $\sigma_l/\sigma_r = 1.39 \pm 0.16$ (an F-test cannot be performed here due to the large difference in the errors in the proper motion and radial velocity measurements). Following Zhao et al. (1996), the observed anisotropies for the metal-poor sample $(\sigma_l/\sigma_b \simeq \sigma_l/\sigma_r)$ may be interpreted in terms of rotation

Table 1. Baade's Window velocity ellipsoid parameters.

[Fe/H] (dex)	N	$\sigma_{\rm r}$ (km s ⁻¹)	σ_l (km s ⁻¹)	σ_b (km s ⁻¹)	C_{lr}	C_{br}	C_{lb}	l _v (°)	θ_{br} (°)	θ_{lb} (°)
all <-0.14 >0.30	340 112 111	111 ± 4 99 ± 6 121 ± 6	119 ± 6 138 ± 12 107 ± 6	95 ± 4 103 ± 7 94 ± 6	-0.28 ± 0.05 -0.16 ± 0.09 -0.41 ± 0.09	0.21 ± 0.06 0.11 ± 0.10 0.28 ± 0.09	-0.22 ± 0.07 -0.18 ± 0.12 -0.27 ± 0.10	-38 ± 5 -13 ± 9 -36 ± 5	27 ± 7 36 ± 19 24 ± 7	-22 ± 6 -16 ± 10 -32 ± 9
Zhao96	_	113	140	106	-0.21					
Fux99 all spheroid disc	1171 571 600	122 122 122	135 131 137	117 127 107	-0.13 -0.01 -0.24	0.03 -0.01 0.07	-0.08 -0.03 -0.13	-25 -1 -31	10 -16 13	-13 -17 -13

Notes. N is the number of stars, σ_r , σ_l , σ_b are the velocity dispersions, C_{lr} , C_{br} , C_{lb} are the cross-correlation terms, $l_v = \theta_{lr}$, θ_{br} , θ_{lb} are the velocity ellipsoid angles. The values are computed for the full data set, the first and the last 33% quantiles of the metallicity distribution. The values predicted by the dynamical models of Zhao (1996) and Fux (1999), discussed in Sect. 5, are also provided. The velocity ellipsoid parameters of the Fux (1999) model are provided for all the stellar particles and also separately for the stellar particles originally in the disc and in the old spheroid.

broadening: as Baade's Window passes close to the minor axis of the bulge, only σ_l should be broadened by the rotation, which is indeed what is observed. However, a possible contamination with foreground thick disc stars higher than expected would also contribute to an increase in σ_l .

For the metal-rich sample ([Fe/H] > 0.30) the shape of the velocity ellipsoid is significantly different from the metal-poor sample. We observe for the metal-rich population $\sigma_{\rm r} > \sigma_l > \sigma_b$, and that $\sigma_{\rm r}$ is higher (with 96% confidence) and σ_l is lower (with 99% confidence) than the observed values for the metal-poor sample. In the case of a bar, the velocity dispersion along the bar major axis is expected to be much larger than its azimuthal dispersion, which is itself smaller than its vertical dispersion. If the bar was pointing nearly end-on, that would mean $\sigma_{\rm r} > \sigma_l > \sigma_b$, which is what we observe. The anisotropy in $\sigma_b/\sigma_{\rm r} = 0.78 \pm 0.08$ observed for the metal-rich sample may be explained by the flattening of the bar-driven population.

The Baade's Window velocity ellipsoid shows the characteristics of a non-axisymmetric system. We now analyse the orientation of the velocity ellipsoid. We first examine the correlations between the different velocity components. The obtained cross-correlation terms $(C_{xy} = \sigma_{xy}^2/(\sigma_x \sigma_y), \sigma_{xy}^2)$ being the covariance) are given in Table 1.

 C_{lb} is higher than the results of Kozłowski et al. (2006) ($C_{lb} = -0.10 \pm 0.04$) and Rattenbury et al. (2007) ($C_{lb} = -0.16 \pm 0.03$). We note that Rattenbury et al. (2007) used the same OGLE-II data but selected only stars with errors in the proper motion smaller than 1 mas/yr, introducing a bias towards closer stars, but reducing the impact of the correction described in Eq. (2).

A decrease with metallicity of the correlations between the velocity components seems to be present in our sample. We now quantify the observed correlations in terms of velocity ellipsoid angles in Table 1 with

$$\tan(2\theta_{xy}) = \frac{2\sigma_{xy}^2}{|\sigma_x^2 - \sigma_y^2|} \,. \tag{3}$$

Below we will call the vertex deviation $l_v = \theta_{lr}$, which is the orientation of the axis of the velocity dispersion tensor in the radial-longitudinal velocity plane illustrated in Fig. 2 for the whole sample. Table 1 and Fig. 3 show that the metal-poor sample is consistent with no vertex deviation (Pearson's correlation p-value = 0.1), while the metal-rich sample shows a significant vertex deviation ($l_v = -36^\circ \pm 5$ with a Pearson's correlation p-value of 5×10^{-5}). This confirms the results of

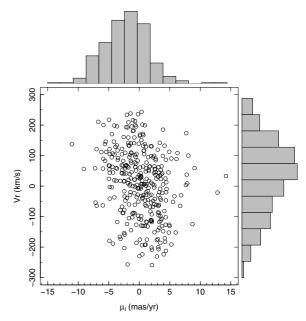


Fig. 2. $V_{\rm r}$ and μ_l distributions in Baade's Window.

Soto et al. (2007) and is a clear indication that the metalrich part of our sample is kinematically under the influence of the bar. The metal-rich sample may consist essentially of stars formed by the secular disc evolution. Bars are intrinsically non-isotropic, the intrinsic velocity ellipsoid is longer in the radial direction (e.g. Zhao et al. 1996) in agreement with our results. Figure 3 indicates that the bar influence can already be seen at $[Fe/H] \sim -0.1$ dex. But we note that a small fraction of stars showing a correlation have a large influence on the overall correlation of a sample. We used the particles of the Fux (1999) model described in Sect. 5 to test that indeed less than 30% of stars of disc/bar particles are needed to introduce a significant correlation (p-value < 0.05) in the disc/bar plus spheroid sample.

Our derived value of $\theta_{lb} = -22^{\circ} \pm 6^{\circ}$ is consistent with the results of Clarkson et al. (2008) ($\theta_{lb} = -34^{\circ} \pm 8^{\circ}$) and Kozłowski et al. (2006) ($\theta_{lb} = -24^{\circ}$). It shows a significant variation with metallicity. The Pearson's correlation test indicates a correlation with 99% confidence for the metal-rich sample, while the metal-poor sample correlation is not significant (p-value = 0.1).

We measured θ_{br} for the first time. The Pearson's correlation test does not show a significant correlation between μ_b and V_r for the metal-poor sample (p-value = 0.3), while it finds

C. Babusiaux et al.: Insights on the Milky Way bulge formation from the correlations between kinematics and metallicity

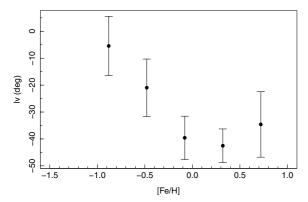


Fig. 3. Vertex deviation l_v in Baade's Window as a function of metallicity by bins of 0.4 dex.

the correlation to be significant for the metal-rich sample with 99.9% confidence.

Following Paper II, we applied the SEMMUL Gaussian components decomposition algorithm (Celeux & Diebolt 1986) to the [Fe/H] distribution of the full Baade's Window sample and find a decomposition fully compatible with the Paper II results (which were based on the red clump sample only): the decomposition clearly identifies two populations, in roughly equal proportions, a metal-poor component $(46 \pm 3\%)$ of the sample, $\langle [Fe/H] \rangle = -0.32 \pm 0.02$) with a large dispersion $(0.23 \pm 0.01 \text{ dex})$ and a metal-rich component $(54 \pm 3\% \text{ of the})$ sample, $\langle [Fe/H] \rangle = 0.30 \pm 0.01$) with a small dispersion $(0.11 \pm 0.01 \text{ dex})$. The variation of the kinematic properties between the metal-rich and the metal-poor parts of the sample studied here suggests different formation scenarii for those populations. The metal-poor component of our sample shows σ_l higher than σ_r and σ_b , $\sigma_r \simeq \sigma_b$, a strong anisotropy in σ_l/σ_b and σ_l/σ_r and no correlations between the velocity components. This population can be interpreted as a spheroidal population with the velocity anisotropy due mostly to rotation that broadens the observed σ_l component. The metal-rich population shows significant anisotropy and correlation between all the velocity components. In particular the strong vertex deviation indicates that it can be interpreted as a bar-driven population.

3.2. Kinematics versus distance

We used our red clump stars sample to probe the kinematics against distance. Red clump stars should indeed allow to measure the velocity shift between the two bar streams (Mao & Paczyński 2002; Rangwala et al. 2009). As the stars form, the bar streams in the same sense as the Galactic rotation, and because the bar is in the first quadrant, the stars on the near side of the bar are expected to go towards us, while stars on the far side should move away from us. The actual velocity shifts between these two streams constrains the bar orientation angle.

The Besançon model confirms that our red clump sample should be nicely centred around the Galactic Centre (see Fig. 9 of Paper II). The magnitude I is less sensitive than magnitude K to both the metallicity and the age for ages older than \sim 4 Gyr (Salaris & Girardi 2002). Moreover the I magnitude is more sensitive to the extinction, which itself increases with distance, leading the I magnitude to be much more sensitive to distance than K. No differential extinction pattern is seen in the region of our sample (Sumi 2004).

We cut our sample into bright and faint stars on the first and last 25% quantile of our I magnitude distribution (Fig. 4)

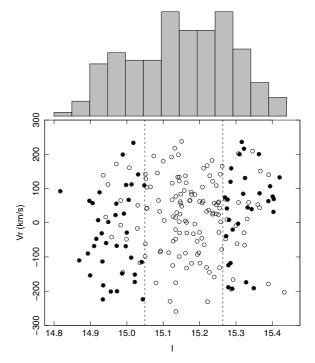


Fig. 4. Distribution of the I magnitude and V_r in the Baade's Window red clump sample. The dotted lines represent the first and last 25% quantiles of the I magnitude distribution. The filled dots correspond to stars with [Fe/H] > -0.09 used in Table 2.

Table 2. Baade's Window red clump mean velocities for the faint and bright stars in magnitude I (first and the last 25% quantiles) for stars with [Fe/H] > -0.09 (33% quantile of the [Fe/H] distribution).

	N	$V_{ m r}$	μ_l	μ_b
		$(km s^{-1})$	(mas/yr)	(mas/yr)
all	134	7 ± 10	0.4 ± 0.3	-0.1 ± 0.2
I < 15.05	37	-32 ± 20	0.7 ± 0.5	-0.4 ± 0.4
I > 15.26	30	38 ± 22	-0.2 ± 0.6	0.2 ± 0.5

and computed the mean velocities. Without selection in metallicity, the Welch Two Sample t-test does not indicate that the mean values between the bright and the faint samples are significant (p-value = 0.1 for V_r , 0.1 for μ_l and 0.8 for μ_b). By removing the metal-poor stars (selecting [Fe/H] > -0.09, which corresponds to the 66% quantile of the [Fe/H] distribution), the Welch Two Sample t-test becomes significant on the radial velocities (p-value = 0.02 for V_r , 0.2 for μ_l and 0.4 for μ_b). The resulting values are presented in Table 2. The numbers go in the expected direction, which is a negative V_r and a positive μ_l for the near stream and a positive V_r with a negative μ_l for the far stream. Note that the mean proper motions quoted in Table 2 are relative. By removing the metal-rich stars from the sample (selecting [Fe/H] < 0.33, which corresponds to the 66% quantile of the [Fe/H] distribution), the Welch Two Sample t-test does not distinguish differences between the faint and the bright sample (p-value = 0.5 for V_r , 0.2 for μ_l and 0.9 for μ_b). This again confirms our interpretation of the metal-rich population of Baade's Window being associated to the bar and the metal-poor population to a spheroidal population.

This shift was not seen in the radial velocities of Rangwala et al. (2009). They argue that this may be because Baade's Window population is the superposition of an old spheroidal population and a bar population, which we here confirm.

Table 3. Summary of the bulge minor axis fields (Paper I) characteristics. z_{GC} is the height of the field along the bulge minor axis, assuming a distance Sun – Galactic Centre of 8 kpc.

Field	l	b	z_{GC}	N	$\langle V_{ m r} angle$	σ_{r}	Skew	Kurtosis
	(°)	(°)	(pc)		$(km s^{-1})$	$(km s^{-1})$		
$b = -4^{\circ}$	1.1	-4.0	606	194	5 ± 7	104 ± 5	-0.07 ± 0.1	-0.54 ± 0.2
$b = -6^{\circ}$	0.2	-6.0	844	201	-10 ± 6	83 ± 4	0.01 ± 0.1	-0.19 ± 0.2
$b = -12^{\circ}$	0.0	-12.0	1700	99	-14 ± 8	80 ± 8	0.38 ± 0.4	1.71 ± 0.7

Notes. N is the number of stars. $\langle V_r \rangle$ is the mean heliocentric velocity.

No correlation of the kinematics with the magnitude I can be seen for the RGB sample. We note that the RGB sample is biased towards closest stars. According to the Besançon model, the median distance difference between the RC and the RGB sample is expected to be 1 kpc (see Fig. 9 of Paper II for the RC and Fig. 10 of Paper I for the RGB sample). This bias in distance is not significant in the mean kinematics of the RGB sample ($V_r = 3 \pm 8 \text{ km s}^{-1}$, $\mu_l = 0.6 \pm 0.3 \text{ mas/yr}$, $\mu_b = 0.5 \pm 0.2 \text{ mas/yr}$).

4. Radial velocity versus metallicity along the bulge minor axis

We now wonder whether the two distinct stellar populations found in the previous section are present all along the bulge minor axes. We analyse the radial velocity distribution behaviour of the fields of Paper I, presented in Table 3. To be consistent with the $b=-6^{\circ}$ and $b=-12^{\circ}$ metallicity distribution, we will use only the RGB sample of Baade's Window with the original metallicity distribution function of Paper I. Paper I showed a variation of the metallicity distribution with height z above the Galactic mid-plane (Fig. 5). In this section we combine the metallicity data with radial velocity data. Figure 6 shows the radial velocity dispersion as a function of metallicity.

We first compare the kinematic behaviour along the bulge minor axis (Table 3) with previous results from the literature. We saw in Sect. 3 that our Baade's Window radial velocity dispersion excellently agrees with previous measurements. At $b=-6^{\circ}$ our radial velocity dispersion is lower than the BRAVA measure $(\sigma_r=108\pm7~{\rm km\,s^{-1}},$ Howard et al. 2008). The decrease of the radial velocity dispersion with galactic latitude we observe is consistent with the SiO maser measurements of Izumiura et al. (1995).

All fields show a negligible skew, while the kurtosis is different. This variation of the kurtosis was not detected in Howard et al. (2008). At $b = -12^{\circ}$ the distribution is significantly pointy (with 99.3% confidence according to the Anscombe-Glynn kurtosis test), indicating that the kinematics are significantly affected by the disc. At $b = -6^{\circ}$ the kurtosis becomes consistent with zero. In Baade's Window the distribution is significantly flattened (with 93% confidence in the RGB sample and 99.8% in the red clump sample). Sharples et al. (1990) and Rangwala et al. (2009) also measured a skew consistent with zero and kurtosis significantly negative in Baade's Window, indicating that the distributions are flat-topped rather than peaked. Rangwala et al. (2009) concludes that this seems to be consistent with a model of the bar with stars in elongated orbits forming two streams at different mean radial velocities, broadening and flattening the total distribution.

We now analyse kinematic data versus metallicity. The mean radial velocities do not show significant variation with metallicity in any of our fields. Figure 6 shows that the velocity dispersion at the rich end decreases significantly with latitude. However, the velocity dispersion on the metal-poor end does not

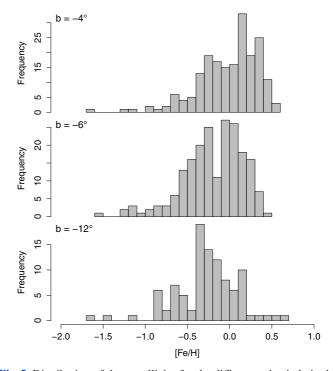


Fig. 5. Distribution of the metallicity for the different galactic latitudes of Paper I.

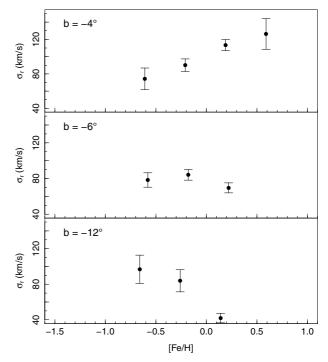


Fig. 6. Dispersion of the radial velocity for the different galactic latitudes as a function of metallicity by bins of 0.4 dex.

vary significantly with latitude. Summing all stars with [Fe/H] < -0.5 dex in all fields leads to $\sigma_r = 97 \pm 7 \text{ km s}^{-1}$.

The field $b=-6^\circ$ is close enough to Plaut's Window ($l=0^\circ$, $b=-8^\circ$) so that we can compare our results to the proper motion study of Vieira et al. (2007). The Besançon model indicates a mean distance of our selected bulge stars to be 6.5 kpc, compatible with the Vieira et al. (2007) selection. Their metallicity distribution is compatible with ours. They do not find any change in the proper motion dispersion as a function of metallicity either. They found $\sigma_l=102\pm3~{\rm km\,s^{-1}}$ and $\sigma_b=88\pm3~{\rm km\,s^{-1}}$ at $b=-8^\circ$, we obtain $\sigma_r=83~{\rm km\,s^{-1}}$ at $b=-6^\circ$, leading to a full picture coherent with the predictions of the model of Zhao (1996) of $\sigma_b\sim\sigma_r$ and $\sigma_l>\sigma_b$ at these latitudes (see the bottom of Fig. 6 of Zhao 1996).

We have seen in the previous section that Baade's Window kinematic behaviour as a function of metallicity can be interpreted as a mix of two populations, a metal-poor component with kinematics that can be associated to an old spheroid population and a metal-rich component with bar-driven kinematics. In this light we can interpret the variation with galactic latitude of both the metallicity distribution function (Fig. 5) and the kinematics as a function of metallicity (Fig. 6) as the bar population disappearing while moving away from the plane. At high latitudes the foreground disc component dominates the metal-rich part of the kinematic behaviour. The metal-poor component associated with the old spheroid stays present along the bulge minor axis.

We obtained an estimation of the variation of the populations with latitude by using the SEMMUL Gaussian components decomposition in the metallicity distribution of the Paper I samples. Table 4 gives the decomposition of the Baade's Window RGB sample. The proportion of the metal-rich component is higher than in the red clump sample of Paper II and its spread in metallicity is also higher, most probably due to a difference in the sample selection, which is biased towards stars closer to the Sun in the RGB sample. Although both samples are not exactly on the same scale at the high-metallicity end (cf. Sect. 5.1.4 of Paper II), the mean metallicities for the metal-poor population is extremely similar in both samples (see also the decomposition of the full Baade's Window sample on the same metallicity scale at the end of Sect. 3.1). At $b = -6^{\circ}$ the Wilks' test allows us to keep a solution with three components presented in Table 5 rather than the two components. Population A and population B could correspond to the population A and B observed in Baade's Window. The mean metallicities are coherent although their spread is smaller. The radial velocity dispersions of population A are identical. The radial velocity dispersion of population B decreases at $b = -6^{\circ}$ as expected for a bar-like kinematic behaviour (see Fig. 8 and associated text). Population C represents only $6 \pm 2\%$ of the sample with a low mean metallicity of -1.1 ± 0.1 dex and a high-velocity dispersion of 127 ± 26 km s⁻¹, which could therefore be associated to the halo. The Besançon model prediction of only $0.4 \pm 0.1\%$ of halo star in the sample could therefore have been underestimated. This population could also have been hidden in the population A at $b = -4^{\circ}$. Selecting all stars with [Fe/H] < -0.9 in our three fields we obtain 16 stars with a radial velocity dispersion of $\sigma_r = 116 \pm 21 \text{ km s}^{-1}$, which is coherent with the solar neighbourhood velocity dispersions measured in this metallicity range (e.g. Chiba & Beers 2000: $\sigma_U \sim 110 \pm 10 \, \mathrm{km \, s^{-1}}$) containing both thick disc and halo stars. We are not in a position to clearly associate this population either to the halo or to a metal-poor thick disc in our inner galactic samples. SEMMUL did not converge on the $b = -12^{\circ}$ field due to the smaller number of stars and the higher contamination with thin, thick discs and halo stars expected in this field. At $b = -12^{\circ}$

Table 4. SEMMUL Gaussian components decomposition of field $b = -4^{\circ}$, RGB sample only.

Pop	[Fe/H]	$\sigma_{ ext{[Fe/H]}}$	%	$\sigma_{ m r}$
A	-0.31 ± 0.05	0.39 ± 0.02	33 ± 3	88 ± 8
В	0.13 ± 0.02	0.23 ± 0.01	67 ± 3	109 ± 7

Notes. The radial velocity dispersion σ_r is given in km s⁻¹.

Table 5. SEMMUL Gaussian components decomposition of field $b = -6^{\circ}$.

Pop	[Fe/H]	$\sigma_{ ext{[Fe/H]}}$	%	$\sigma_{ m r}$
С	-1.09 ± 0.07	0.24 ± 0.01	6 ± 2	127 ± 26
A	-0.27 ± 0.02	0.24 ± 0.01	64 ± 3	83 ± 5
В	0.14 ± 0.02	0.13 ± 0.01	30 ± 3	70 ± 6

Notes. The radial velocity dispersion σ_r is given in km s⁻¹.

the metal-rich component present at $b=-4^\circ$ and $b=-6^\circ$ seems to have fully disappeared. The metal-rich velocity part of the velocity dispersion corresponds to a disc-like component (see next section), while the metal-poor part shows a velocity dispersion still coherent with the metal-poor population of $b=-4^\circ$ and $b=-6^\circ$, although we cannot distinguish a spheroid and a thick disc contribution.

5. Comparison with dynamical models

In this section we combine the full Baade's Window sample of Sect. 3 with the $b = -6^{\circ}$ and $b = -12^{\circ}$ fields of Sect. 4.

We first compared our kinematics with the model of Zhao (1996) in Baade's Window (Table 1) and along the minor axis (Fig. 7). The model of Zhao (1996) is a 3D steady-state stellar model using a generalized Schwarzschild technique consisting of orbital building blocks within a bar and a disc potential. We find a very good agreement between our data and this model. Figure 7 also shows the very good agreement of our radial velocity distribution along the minor axis with the BRAVA data (Howard et al. 2008, 2009). These comparisons are done on global kinematics, while we have shown here that several populations are present in these data.

The N-body dynamical model of Fux (1999) allows us to compare the kinematic properties of the particles that were originally in the disc to those in the old spheroid. This model is a 3D self-consistent, symmetry-free N-body and smooth particle hydrodynamics code. It contains 3.8 million particles: a dark halo, a disc, a spheroid, and a gas component. Following Howard et al. (2009) we used the model c10t2066 described in Fux (1999), which assumes a bar angle of 20° and a distance to the Sun of 8 kpc. We selected particles at a distance from the Sun 6 < r < 10 kpc in a cone selection of 0.5 degree radius for $|b| < 7^{\circ}$ and in a cone selection of 1 degree for $|b| > 7^{\circ}$ to permit us to work with a sample away from the plane large enough (this larger cone leads to 209 particles at $b = -12^{\circ}$). We computed statistical uncertainties of the model by bootstrap of 2-3 km s⁻¹ in the velocity dispersions and 5° in the velocity ellipsoid angles for the disc/bar, 20° for the spheroid.

Table 1 shows the predictions of the model of Fux (1999) in Baade's Window. In this field the model contains 50% of stars from the spheroid and 50% from the disc/bar population, equivalent to the SEMMUL Gaussian components decomposition we obtained for the red clump sample in Paper II. The velocity dispersions of the model are slightly higher than our observed ones and the velocity component correlations are lower.

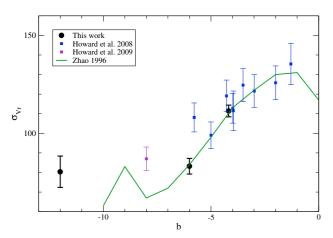


Fig. 7. Radial velocity dispersion along the bulge minor axis compared to the BRAVA data (Howard et al. 2008, 2009) and the model of Zhao (1996).

The velocity dispersions of the metal-rich population correspond to the disc/bar particles except for σ_l , which is higher in the model. Both metal-rich observations and disc/bar particles show a correlation of the velocity components, but the correlations in the observations are higher. The vertex deviation is however identical in the model and the observations. The metal-poor component show smaller velocity dispersions in σ_r and σ_b than the spheroid model particles. As expected the model does not show any correlations in the velocity components of the spheroid particles, in line with our metal-poor sample.

Figure 8 shows the strong decrease in radial velocity dispersion predicted by the Fux model for the disc/bar population while moving away from the plane. In the plane the predicted dispersion is larger for the disc/bar than the spheroid one, due to the influence of the bar driven orbits. At high latitude the σ_r dispersion is small for the bar/disc component, following a disc-like behaviour. The spheroid population keeps the same velocity dispersion along the minor axis. In Fig. 8 we over-plotted the Fux model radial velocity dispersions with our data for the full sample, the metal-rich and the metal-poor parts, as defined by the 33% and 66% quantiles in the [Fe/H] distribution. For the metalrich part we observe a strong decrease of the metallicity dispersion while going away from the plane, which is coherent with the behaviour of the disc/bar particles of Fux model. For the metalpoor part we observe a constant velocity dispersion, similar to the spheroid particles of the Fux model, but with a mean velocity dispersion of about 20 km s⁻¹ lower than the model. It is this difference of velocity dispersion for the metal-poor component which leads to a too high global velocity dispersion of the Fux model compared to the BRAVA data, which in turn lead Howard et al. (2009) to an interpretation different from ours: at $b = -8^{\circ}$ the radial velocity distribution is compatible with the disc/bar component of the Fux model without the need for an old spheroid component. However, with a velocity dispersion for the spheroid of $\sim 100 \text{ km s}^{-1}$ instead of $\sim 120 \text{ km s}^{-1}$ the global velocity dispersion would be coherent with the full Fux model (spheroid+disc). The use of the Besançon model adds support to the interpretation that the decrease in $\sigma_{\rm r}$ with latitude, seen in disc/bar particles of Fux (1999) and in our metal-rich samples, can be due to the disc replacing the bar in the sample: according to the Besançon model, the thin disc contamination of our sample at $b = -6^{\circ}$ was expected to be of 10% with a $\sigma_{\rm r} = 62 \, \rm km \, s^{-1}$ and 19% at $b = -12^{\circ}$ with $\sigma_{\rm r} = 47 \, {\rm km \, s^{-1}}$.

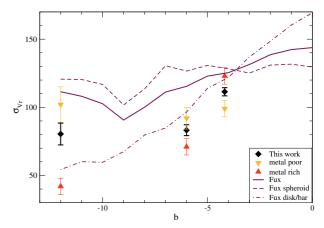


Fig. 8. Radial velocity dispersion along the bulge minor axis compared with the model of Fux (1999). The metal-poor and metal-rich population are defined by the 33% and 66% quantile of the [Fe/H] distribution.

6. Discussion

Our analysis of the kinematics as a function of metallicity in Baade's Window shows that our sample can be decomposed into two distinct populations, for which we suggest different formation scenarii. The metal-poor component does not show any correlation between its velocity components and is therefore consistent with an isotropic rotating population. Paper II showed that this component is enriched in [Mg/Fe]. We interpret this population as an old spheroid with a rapid time-scale formation. The metal-rich component shows a vertex deviation consistent with that expected from a population with orbits supporting a bar. Paper II showed that this component has a [Mg/Fe] near solar. We interpret this population as a pseudo-bulge formed over a long time-scale through disc secular evolution under the action of a bar. This pseudo-bulge is gradually disappearing when moving away from the Galactic plane.

In this context we can give a new consistent interpretation of the metallicity gradient in the bulge. A metallicity gradient is indeed visible in the bulge when observing further away from the plane than Baade's Window (Frogel et al. 1999 and Paper I), while in the inner regions ($|b| \le 4^{\circ}$) no gradient in metallicity has been found (Ramírez et al. 2000; and Rich et al. 2007). This can be understood if the bar as well as the old spheroid population are both present in the inner regions, leading to a constant metallicity at $|b| \le 4^\circ$, while the bar influence gradually fades further away from the plane than Baade's Window. At high latitudes only the old spheroid remains: the mean metallicity of the outer bulge measured by Ibata & Gilmore (1995) of [Fe/H] ~ -0.3 dex corresponds very well to our metal-poor population. This scenario is also consistent with the distribution of bulge globular clusters of Valenti et al. (2009) who found no evidence for a metallicity gradient but all their clusters with [Fe/H] > -0.5 dexare located within ($|b| \le 5^{\circ}$).

Concerning the age of the two populations, we expect the spheroid component to be old, while the pseudo-bulge component may contain both the old stars of the inner disc redistributed by the bar and younger stars whose formation has been triggered by the bar gas flow. van Loon et al. (2003) found that although the bulk of the bulge population is old, a fraction of the stars are of intermediate age (1 to 7 Gyr). Groenewegen & Blommaert (2005) observed Mira stars of ages 1–3 Gyr at all latitudes from -1.2 to -5.8 in the OGLE-II data. Uttenthaler et al. (2007) found four bulge stars with ages lower than 3 Gyr at a latitude of $b = -10^{\circ}$. Bensby et al. (2010) found three

microlensed bulge dwarfs with ages lower than 5 Gyr. 87% of the variable stars detected by Kouzuma & Yamaoka (2009) are distributed within $|b| \leq 5^{\circ}$, and most of them should be largeamplitude and long-period variables such as Mira variables or OH/IR stars. This intermediate age population has been shown to trace the Galactic bar (van Loon et al. 2003; Izumiura et al. 1995; Groenewegen & Blommaert 2005; Kouzuma & Yamaoka 2009), although providing a larger bar angle (\sim 40°) than studies based on older tracers such as red clump stars (~20°, Stanek et al. 1994; Babusiaux & Gilmore 2005). This discrepancy in the bar angle could well be explained if the old tracers probed a mix of spheroid and bar structures, while the young tracers only probe the bar (although biases on the longitude area surveyed also need to be taken into account, see Nishiyama et al. 2005). If this intermediate age population were associated to a part of the bar component, their presence in the CMDs would decrease while going away from the plane as the main bar component and would therefore be a small fraction of the CMD of Zoccali et al. (2003) at $b = -6^{\circ}$. Clarkson et al. (2008) obtained a proper motion decontaminated CMD with a well defined old turn-off in an inner field ($l = 1^{\circ}$, $b = -3^{\circ}$). However, we would expect an intermediate age population associated with the bar to be metalrich, which, due to the age-metallicity degeneracy, would imply that this population could be hidden in the CMD of Clarkson et al. (2008) if its contribution is small enough compared to the bulk of the bulge population. The new filter combination proposed by the ACS Bulge Treasury Programme to break the agemetallicity-temperature degeneracy (Brown et al. 2009) should provide new insights into this issue.

We note that in Baade's Window neither the kinematics nor the chemistry allow us to distinguish what we call the old spheroid to the thick disc. The mean metallicity of the solar neighbourhood thick disc is however lower (e.g. Fuhrmann 2008 derived [Fe/H] = -0.6 and [Mg/H] = -0.2) than the mean metallicity of our metal-poor population ([Fe/H] = -0.27 dex and [Mg/H] = -0.04, Paper II). Meléndez et al. (2008), Ryde et al. (2010), Bensby et al. (2010) and Alves-Brito et al. (2010) observed similarities between the metallicity of the bulge and the metallicity of thick disc stars for metal-poor stars. The sample of Ryde et al. (2010) contains 11 of our stars all with less than solar metallicity. Simulations of the formation of thick stellar discs by rapid internal evolution in unstable, gas-rich, clumpy discs (Bournaud et al. 2009) show that thick discs and classical bulges form together in a time-scale shorter than 1 Gyr, which explains the observed abundance similarities.

The coexistence of classical and pseudo bulge has been observed in external galaxies (Prugniel et al. 2001; Peletier et al. 2007; Erwin 2008) and obtained by N-body simulations (Samland & Gerhard 2003; Athanassoula 2005). The chemical and dynamical model of Nakasato & Nomoto (2003) suggests the presence of two chemically different components in the bulge as we found, one formed quickly through the subgalactic clump merger in the proto-Galaxy, and the other formed gradually in the inner disc. But they do not have a bar in their model. They fitted the kinematics of Minniti (1996) well who observed at $l = 8^{\circ}$, $b = 7^{\circ}$ a decrease of $\sigma_{\rm r}$ with metallicity, which is coherent with what we observed at $b = -12^{\circ}$ and that Nakasato & Nomoto (2003) defined the bulge radius as R < 2 kpc. The chemo-dynamical model of Samland & Gerhard (2003) predicts the different characteristics of our sample: their total bulge population contains two stellar populations: a metal-rich population ([Fe/H] > 0.17) with $[\alpha/Fe]$ < 0 associated with the bar, and an old population that formed during the proto-galactic collapse, with a high $[\alpha/Fe]$ and a [Fe/H] corresponding to the

"thick disc" component. Their model also predicts the resulting apparent metallicity gradient along the bulge minor axis (their Fig. 13).

Our study highlights the importance to combine metallicity to 3D-kinematic information to disentangle the different bulge populations. This approach needs to be extended to various galactic longitudes. Gaia will not only provide those, but also allow us to determine the distances (probing the different structures along the line of sight and removing distance induced biases) and work on an impressively large sample of uncontaminated bulge stars.

Acknowledgements. M.Z. and D.M. are supported by FONDAP Center for Astrophysics 15010003, the BASAL Center for Astrophysics and Associated Technologies PFB-06, the FONDECYT 1085278 and 1090213, and the MIDEPLAN MilkyWay Millennium Nucleus P07-021-F.

Aguerri, J. A. L., Balcells, M., & Peletier, R. F. 2001, A&A, 367, 428

References

```
Alard, C. 2001, A&A, 379, L44
Alcock, C., Allsman, R. A., Alves, D. R., et al. 2000, ApJ, 541, 734
Alves-Brito, A., Melendez, J., Asplund, M., Ramirez, I., & Yong, D. 2010, A&A,
  513, A35
Athanassoula, E. 2005, MNRAS, 358, 1477
Babusiaux, C., & Gilmore, G. 2005, MNRAS, 358, 1309
Benjamin, R. A., Churchwell, E., Babler, B. L., et al. 2005, ApJ, 630, L149
Bensby, T., Feltzing, S., Johnson, J. A., et al. 2010, A&A, 512, A41
Blitz, L., & Spergel, D. N. 1991, ApJ, 379, 631
Bournaud, F., Elmegreen, B. G., & Martig, M. 2009, ApJ, 707, L1
Brown, T. M., Sahu, K., Zoccali, M., et al. 2009, AJ, 137, 3172
Celeux, G., & Diebolt, J. 1986, Rev. Stat. Appl., 34, 35
Chiba, M., & Beers, T. C. 2000, AJ, 119, 2843
Clarkson, W., Sahu, K., Anderson, J., et al. 2008, ApJ, 684, 1110
Combes, F., & Sanders, R. H. 1981, A&A, 96, 164
Combes, F., Debbasch, F., Friedli, D., & Pfenniger, D. 1990, A&A, 233, 82
de Vaucouleurs, G. 1964, in The Galaxy and the Magellanic Clouds, IAU Symp.,
  20, 195
Dwek, E., Arendt, R. G., Hauser, M. G., et al. 1995, ApJ, 445, 716
Eggen, O. J., Lynden-Bell, D., & Sandage, A. R. 1962, ApJ, 136, 748
Erwin, P. 2008, in IAU Symposium, ed. M. Bureau, E. Athanassoula, &
  B. Barbuy, IAU Symp., 245, 113
Feltzing, S., & Gilmore, G. 2000, A&A, 355, 949
Feltzing, S., & Johnson, R. A. 2002, A&A, 385, 67
Ferraro, F. R., Dalessandro, E., Mucciarelli, A., et al. 2009, Nature, 462, 483
Frogel, J. A., Tiede, G. P., & Kuchinski, L. E. 1999, AJ, 117, 2296
Fuhrmann, K. 2008, MNRAS, 384, 173
Fulbright, J. P., McWilliam, A., & Rich, R. M. 2006, ApJ, 636, 821
Fulbright, J. P., McWilliam, A., & Rich, R. M. 2007, ApJ, 661, 1152
Fux, R. 1999, A&A, 345, 787
Groenewegen, M. A. T., & Blommaert, J. A. D. L. 2005, A&A, 443, 143
Habing, H. J., Sevenster, M. N., Messineo, M., van de Ven, G., & Kuijken, K.
  2006, A&A, 458, 151
Hill, V., Lecureur, A., Gómez, A., et al. 2010, A&A, submitted, Paper III
Howard, C. D., Rich, R. M., Reitzel, D. B., et al. 2008, ApJ, 688, 1060
Howard, C. D., Rich, R. M., Clarkson, W., et al. 2009, ApJ, 702, L153
Ibata, R. A., & Gilmore, G. F. 1995, MNRAS, 275, 605
Izumiura, H., Deguchi, S., Hashimoto, O., et al. 1995, ApJ, 453, 837
Kormendy, J., & Kennicutt, Jr., R. C. 2004, ARA&A, 42, 603
Kouzuma, S., & Yamaoka, H. 2009, AJ, 138, 1508
Kozłowski, S., Woźniak, P. R., Mao, S., et al. 2006, MNRAS, 370, 435
Kuijken, K., & Rich, R. M. 2002, AJ, 124, 2054
Lecureur, A., Hill, V., Zoccali, M., et al. 2007, A&A, 465, 799
López-Corredoira, M., Cabrera-Lavers, A., Mahoney, T. J., et al. 2007, AJ, 133,
  154
Mao, S., & Paczyński, B. 2002, MNRAS, 337, 895
McWilliam, A., & Rich, R. M. 1994, ApJS, 91, 749
Meléndez, J., Asplund, M., Alves-Brito, A., et al. 2008, A&A, 484, L21
Merrifield, R. M. 1996, in Barred Galaxies, ed. R. Buta, D. A. Crocker, & B. C.
  Elmegreen (San Francisco: ASP), IAU Colloq., 157, 179
Minniti, D. 1996, ApJ, 459, 579
Nakasato, N., & Nomoto, K. 2003, ApJ, 588, 842
Nishiyama, S., Nagata, T., Baba, D., et al. 2005, ApJ, 621, L105
Noguchi, M. 1999, ApJ, 514, 77
```

Norman, C. A., Sellwood, J. A., & Hasan, H. 1996, ApJ, 462, 114

A&A 519, A77 (2010)

Ortolani, S., Renzini, A., Gilmozzi, R., et al. 1995, Nature, 377, 701
Peletier, R. F., Falcón-Barroso, J., Bacon, R., et al. 2007, MNRAS, 379, 445
Prugniel, P., Maubon, G., & Simien, F. 2001, A&A, 366, 68
Rahimi, A., Kawata, D., Brook, C. B., & Gibson, B. K. 2010, MNRAS, 401, 1826

Ramírez, S. V., Stephens, A. W., Frogel, J. A., & DePoy, D. L. 2000, AJ, 120, 833

Rangwala, N., Williams, T. B., & Stanek, K. Z. 2009, ApJ, 691, 1387 Rattenbury, N. J., Mao, S., Debattista, V. P., et al. 2007, MNRAS, 378, 1165 Rich, R. M., Origlia, L., & Valenti, E. 2007, ApJ, 665, L119 Robin, A. C., Reylé, C., Derrière, S., & Picaud, S. 2003, A&A, 409, 523 Royer, F., Blecha, A., North, P., et al. 2002, in SPIE Conf. Ser., 4847, ed. J.-L. Starck, & F. D. Murtagh, 184 Ryde, N., Gustafsson, B., Edvardsson, B., et al. 2010, A&A, 509, A20 Sadler, F. M., Rich, R. M., & Terndrup, D. M. 1996, AJ, 112, 171

Sadler, E. M., Rich, R. M., & Terndrup, D. M. 1996, AJ, 112, 171 Salaris, M., & Girardi, L. 2002, MNRAS, 337, 332

Samland, M., & Gerhard, O. E. 2003, A&A, 399, 961

Sharples, R., Walker, A., & Cropper, M. 1990, MNRAS, 246, 54 Soto, M., Rich, R. M., & Kuijken, K. 2007, ApJ, 665, L31 Spaenhauer, A., Jones, B. F., & Whitford, A. E. 1992, AJ, 103, 297 Stanek, K. Z., Mateo, M., Udalski, A., et al. 1994, ApJ, 429, L73 Sumi, T. 2004, MNRAS, 349, 193 Sumi, T., Wu, X., Udalski, A., et al. 2004, MNRAS, 348, 1439 Terndrup, D. M., Sadler, E. M., & Rich, R. M. 1995, AJ, 110, 1774 Uttenthaler, S., Hron, J., Lebzelter, T., et al. 2007, A&A, 463, 251 Valenti, E., Ferraro, F. R., & Origlia, L. 2009, MNRAS, 402, 1729 van Loon, J. T., Gilmore, G. F., Omont, A., et al. 2003, MNRAS, 338, 857 Vieira, K., Casetti-Dinescu, D. I., Méndez, R. A., et al. 2007, AJ, 134, 1432 Zhao, H. S. 1996, MNRAS, 283, 149 Zhao, H., Spergel, D. N., & Rich, R. M. 1994, AJ, 108, 2154 Zhao, H., Rich, R. M., & Biello, J. 1996, ApJ, 470, 506 Zoccali, M., Renzini, A., Ortolani, S., et al. 2003, A&A, 399, 931 Zoccali, M., Lecureur, A., Barbuy, B., et al. 2006, A&A, 457, L1 Zoccali, M., Hill, V., Lecureur, A., et al. 2008, A&A, 486, 177, Paper I