# SYNTHESIS OF 2-DIETHOXYPHOSPHORYL-2-METHYL-5-PHENYL-3,4-DIHYDRO-2*H*-PYRROLE-1-OXIDE (DEPMPO-Ph): A NEW RADICAL SPIN-TRAP

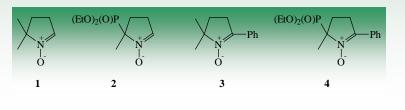
## Gilles Olive, François Le Moigne, Anne Mercier and Paul Tordo

Laboratoire Structure et Réactivité des Espèces Paramagnétiques, CNRS UMR 6517, Chimie, Biologie et Radicaux Libres, Universités d'Aix-Marseille I et III, Centre de St Jérôme, Service 521, Avenue Escadrille Normandie-Niemen, 13397 Marseille Cedex 20, France.

### Introduction

Oxygen-centered radicals are suspected to play an important role in number of pathological processes as inflammatory processes, cancers, during the ischemia-reperfusion, *etc* ... The ESR spin-trapping method has been extensively used to study their role. Numerous spin traps have been prepared but the most widely used was the 2,2-dimethyl-3,4-dihydro-2*H*-pyrrole-1-oxide (DMPO) **1**. However, **1** is known to present some limitations such as its sensitivity to nucleophilic addition of water, decomposition of the superoxide spin adduct of DMPO-OO(H) to give DMPO-OH and the low persistence of DMPO-OO(H) (60 s at pH 7.0). In the search of new nitrones, we previously reported the synthesis and the features of the spin-trap 2-diethoxyphosphoryl-2-methyl-3,4-dihydro-2*H*-pyrrole-1-oxide (DEPMPO) **2**.<sup>1</sup> With DEPMPO **2**, the persistence of the superoxide adduct DEPMPO-OO(H) was shown to be about 15 times higher than that of DMPO-OO(H) in phosphate buffer at pH 7, and no significant decomposition of DEPMPO-OO(H) into DEPMPO-OH adduct was observed. In 1994, Janzen *et al.* reported the synthesis of 2,2-dimethyl-5-phenyl-3,4-dihydro-2*H*-pyrrole-1-oxide (DMPO-Ph) **3**<sup>2</sup>, and he found that the persistence of **3**-OO(H) was improved compared to that of DMPO-OO(H). This could be explained by preventing the disproportionnation reaction of the spin adducts. Furthermore, the replacement of the  $\beta$  hydrogen atom by an alkyl or aryl group leads to a simplification of the ESR signal of spin adducts and can hence improve the signal to noise ratio. Furthermore, the 5- phenyl group will not favour dimerization processes as described for a methyl group in the same position. <sup>3</sup>

The introduction of a phenyl group will also increase the lipophilicity, which can favour the trapping of radicals generated in lipid-rich locations. Furthermore, the potentialities of lipophilic nitrones as neuroprotective agents<sup>4,5</sup> is largely investigated. We report here the synthesis of a new phosphorylated spin-trap, the 2-diethoxyphosphoryl-2-methyl-5-phenyl-3,4-dihydro-2*H*-pyrrole-1-oxide **4**.



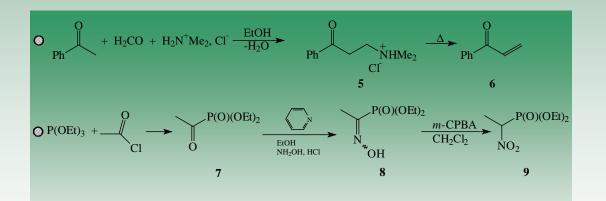
#### **Synthesis**

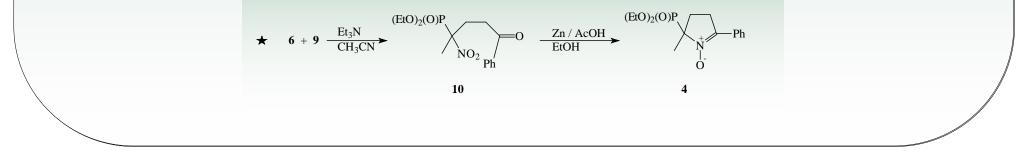
The direct synthesis by the addition of phenylmagnesium<sup>2</sup> bromide over nitrone **2** gave a mixture of 9 products (detected in  $^{31}$ P) in which the intermediate hydroxylamine was not identified. The synthesis of **4** was then carried out using a convergent synthesis, which is summarized in scheme below.

The synthesis of **5** was carried out by a Mannich addition, according to ref. 6, in 65 % yield. Preparation of **6** was achieved by collecting the distillate between 62 and 77 °C from the pyrolysis of **5** (230 °C, 1.5 mmHg).<sup>6</sup> **6** was obtained in 63% yield and was pure by <sup>1</sup>H- and <sup>13</sup>C-NMR.

The procedure developed by  $Zon^7$  was followed for the synthesis of **9**. After purification **8** is obtained in 79 % yield. The oxidation of **8** led to **9** (60 % yield, purity about 95 %).

The Michael addition was achieved using a catalytic amount of triethylamine in acetonitrile as solvent .<sup>8</sup> A mixture of **6** and **9** was stirred at room temperature for 3 days, to afford the  $\gamma$  nitro ketone **10** in 71 % yield. Cyclization was achieved by zinc / acetic acid in ethanol at 4 °C during 48 h.<sup>9</sup> After purification by silica gel chromatography (ether as eluent) to give the title coumpound **4** in 22 % yield.





#### References

- (1) Barbati, S.; Clément, J. L.; Olive, G.; Roubaud, V.; Tuccio, B.; Tordo, P. In Free Radicals in Biology and Environment; Minisci, F., Ed.; Kluwer Academic Publishers: Dordrecht / Boston / London, 1997; Vol. 27 3. High Technology, p 39-47.
- (2) Janzen, E. G.; Zhang, Y.-K.; Haire, D. L. J. Am. Chem. Soc. 1994, 116, 3738-3743.
- (3) Janzen, E. G.; Zhang, Y.-K.; Arimura, M. Chem. Lett. 1993, 497-500.
- (4) Floyd, R. A. Adv. Pharmacol. 1997, 38, 361-378.
- (5) Hensley, K.; Carney, J. M.; Stewart, C. A.; Tabatabaie, T.; Pye, Q.; Floyd, R. A. International Review of Neurobiology 1997, 40, 299-317.
- (6) Furniss, B. S.; Hannaford, A. J.; Rogers, V.; Smith, P. W. G.; Tatchell, A. R. In Vogel's Textbook of pratical organic chemistry; 4th edition ; Longman: London and New-York, 1978, p 815-816.
- (7) Zòn, J. Synthesis 1984, 661-663.
- (8) Ono, N.; Kamimura, A.; Miyake, H.; Hamamoto, I.; Kaji, A. J. Org. Chem. 1985, 50, 3692-3698.
- (9) Haire, D. L.; Hilborn, J. W.; Janzen, E. G. J. Org. Chem. 1986, 51, 4298-4300.