

# THE RELATIONSHIP BETWEEN BULLYING ROLES AND CHILDREN'S EVERYDAY DYADIC INTERACTIONS

Suzanne Marguerite Murphy, Dorothy Faulkner

# ► To cite this version:

Suzanne Marguerite Murphy, Dorothy Faulkner. THE RELATIONSHIP BETWEEN BULLYING ROLES AND CHILDREN'S EVERYDAY DYADIC INTERACTIONS. Social Development, 2011, 20 (2), pp.272. 10.1111/j.1467-9507.2010.00597.x. hal-00609005

# HAL Id: hal-00609005 https://hal.science/hal-00609005

Submitted on 17 Jul 2011

**HAL** is a multi-disciplinary open access archive for the deposit and dissemination of scientific research documents, whether they are published or not. The documents may come from teaching and research institutions in France or abroad, or from public or private research centers.

L'archive ouverte pluridisciplinaire **HAL**, est destinée au dépôt et à la diffusion de documents scientifiques de niveau recherche, publiés ou non, émanant des établissements d'enseignement et de recherche français ou étrangers, des laboratoires publics ou privés.



# THE RELATIONSHIP BETWEEN BULLYING ROLES AND CHILDREN'S EVERYDAY DYADIC INTERACTIONS

Journal:	Social Development
Manuscript ID:	SODE-09-0004.R4
Manuscript Type:	Original Manuscript
Keywords:	Bullying, Communication, Peers/peer relations, Collaboration, Social interaction



## **Social Development**

#### Abstract

This study investigated the behaviour and communication of seven- to eight-year-old children during a dyadic computer task. The children participating were identified by peers as (a) initiators of bullying ('Bullies'), (b) defenders of those victimised ('Defenders') and (c) those who generally do not take on a consistent role in relation to bullying ('Non-Role' children). Children were videotaped during the task and the interaction was coded, 34 dyads participated. Defenders used significantly higher levels of supportive communication such as explanation and guidance than Bullies. The task performance of dyads consisting of Defenders with Non-Role children was significantly superior to that of dyads comprising Bullies plus Non-role children. The behaviour of the Non-Role children was influenced according to whether they were working with a Bully, a Defender or another Non-Role child. The study suggests that the roles that children adopt in relation to bullying influence their behaviour in other, non-bullying contexts.

Bullying is a complex social phenomenon influenced by the behaviours and characteristics of the peer group as a whole.. Children adopt a variety of roles in relation to bullying, for example, they can act as initiators, assistants or defenders, (e.g. Salmivalli, Lagerspetz, Bjorkqvist, Osterman & Kaukiainen, 1996, Sutton & Smith, 1999), and may passively or actively encourage, resist or deliberately avoid participating in bullying episodes.

In order to understand why children adopt these roles, considerable research has been devoted to understanding how individual differences in cognitive and social information processing skills; moral understanding and social goals relate to variables such as sociometric status, age, gender, interpersonal awareness, social prestige and reputation (e.g. Arsenio & Lemerise, 2001; Crick & Dodge, 1994; Sijtsema, Veenstra, Lindberg & Salmivalli, 2009; Sutton, Smith & Swettenham, 2001). The focus of the present study, however, was on children's behaviours during collaborative work and the influence that bullying roles may have on these.

A number of methods have been used with the aim of investigating and understanding bullying behaviour and its impact on children's lives. Frequently, questionnaires or interviews accessing peer-, teacher- and self-report of bullying behaviour have been used. More rarely, observational methods have been used, for example, video recordings of playground bullying (Hawkins, Pepler, & Craig, 2001; Pepler & Craig, 1995). Until now, video recording methods have not been used to study different bullying roles during interaction on classroom tasks. It is our view that it is important to learn more about how children who adopt different roles during bullying behave at times when bullying is not necessarily taking place, such as during collaborative work. Children spend a great deal of time together on a daily basis over several years at school, and behaviours during both bullying and non-bullying episodes are likely to influence each other. Both Harach and Kuczynski (2005) and the Social Information Processing Model as put forward by Crick and Dodge (1994) maintain that interpersonal exchanges are transactional and that relationships are influenced by a shared history of previous interactions.

The links between bullying roles and collaborative work have rarely been examined but Cowie and colleagues (Cowie & Berdondini, 2001; Smith, Cowie & Berdondini, 1994)

## Social Development

interviewed bullies, victims and bystanders about their reactions to cooperative group work. They found that although most children felt positive about group work, bullies strongly disliked it. Our aim was to extend this initial work by observing the behaviour of different bullying roles during a dyadic collaborative task. Success on these kinds of tasks is particularly sensitive to the communications used by participants, so we sought to investigate this specific aspect in detail.

#### **Characteristics of Bullying Roles**

The Participant Roles Scale (PRS) was developed by Salmivalli et al. (1996) to investigate bullying roles. The PRS took the form of a questionnaire designed to elicit nominations for the individuals in a class from their peers regarding bullying behaviours and was originally administered to twelve- to fourteen-year-old children. Salmivalli et al. (1996) distinguished six participant roles that children adopt in bullying situations as follows: Bully (ringleader; initiator of bullying episodes), Assistant (is actively involved in bullying episodes but assisting a ringleader), Reinforcer (provides an audience and possibly encouragement), Victim (target of bullying behaviour), Defender (supporter of a victim) and Outsider (a child who remains uninvolved). The categories were found to be non-exhaustive, and a proportion of children remained unclassified (Non-role children). Non-role children were considered not to have a role as they received equal nominations for more than one role, or, alternatively, very few nominations for any of the roles.

Generally, three types of bullying are recognised; physical (e.g. hitting, kicking), verbal (e.g. teasing, name-calling) and relational (e.g. social exclusion, rumour-mongering). Salmivalli et al. (1996) included a description of bullying for children at the start of the questionnaire encompassing these three types.

Sutton and Smith (1999) replicated Salmivalli et al.'s (1996) findings with an adapted instrument and found similar roles with seven- to ten-year-old children. A further study (Sutton, Smith, & Swettenham, 1999) supported the validity of Salmivalli et al.'s (1996) distinction between Ringleaders and their followers (Assistants and Reinforcers). They found that on theory of mind tests Ringleaders scored higher than children in *all* the other participant role categories. Sutton et al. (1999) proposed therefore, that the respect and possibly fear

that Ringleaders command from their peers was partly dependent on a good understanding of others' states of mind.

Goossens, Olthof and Dekker (2006) and Salmivalli et al. (1996) also conducted sociometric tests with their samples and found that bullies tended to be unpopular whereas defenders tended to be popular children. However, more recently, Sijtsema et al. (2009) found that, in adolescence, bullies may enjoy higher levels of *perceived* popularity but that defenders generally score highly on sociometric popularity at all ages. Salmivalli et al. (1996) suggest that because popular children have high sociometric status they may have less to fear from bullies if they try to protect a victim.

#### **Communication in Interactive Collaborative Tasks**

Research into collaborative learning has identified behaviours and communication styles that are associated with the creation of productive relationships (e.g. Joiner, Littleton, Faulkner & Miell, 2000). In collaborative dyads, productive relationships are characterised by communication that incorporates effective questioning, explanation and clarification of ideas; that offers direction and guidance and the constructive discussion of disagreements (Barron & Foot, 1991; Kruger, 1993).

Communication in collaborative tasks has been extensively studied in relation to cognitive variables such as verbal ability but has less commonly been examined in relation to social variables. There is no previous research looking at bullying roles. However, a small number of studies have examined performance and communication on collaborative tasks in relation to sociometric status (Markell & Asher, 1984; Murphy & Faulkner, 2000, 2006). Using a shape-matching task, Murphy and Faulkner (2006) found gender differences between matched-gender dyads of popular with unpopular children (ages five- to seven-years). Popular girls' performance on the task was significantly better. They were found to use significantly more directives and reminders of task rule. They also discussed disagreements and were generally more helpful and supportive to their partners than popular boys or unpopular children of both genders.

Markell and Asher (1984) paired popular children and unpopular children with average children (ages 10- 11-years) for a series of jigsaw-puzzle tasks. The communication between dyads comprising an unpopular and an average child was asymmetric, with

## Social Development

unpopular children using fewer directives, more agreements and more speech acts focussed on their partners' activities rather than their own. By contrast, dyads consisting of a popular and an average child were relatively egalitarian in these respects.

Finally, Murphy and Faulkner (2000) in a dyadic referential communication task with children (ages five- to six-years) reported that popular children used fewer disagreements overall but importantly, a significantly higher proportion of these were discussed as opposed to non-discussed than were those of the unpopular children.

To summarise, the literature examining communication in collaborative tasks consistently suggests that directives, guidance, questions, discussion of disagreements and explanation and clarification are elements that are associated with successful task outcomes and peer popularity.

#### **Bullying Roles and Interactive Collaborative Tasks**

Smith et al. (1994) reported that children who bully try to dominate and sabotage collaborative work. Cowie and Berdondini (2001) found, from interviews with 8- to 11-yearolds, that bullying children were more likely to express contempt for others and interrupt them during group work than were other children. These attitudes would seem unlikely to foster the effective collaborative activity we have described above which results from being able to share ideas and engage in constructive discussion of each other's ideas (Kruger, 1993; Mercer, 1995). We wished here to extend the findings of Cowie and Berdondini (2001) by examining communication during interactive work in more detail. In particular, we wished to compare the behaviour of bullies with that of defenders in a communicative and collaborative context. Whereas bullies disrupt group work, Salmivalli et al. (1996) surmise that defenders are popular, high status children. It seems reasonable to explore therefore, whether defenders are likely to be assertive, helpful and therefore successful in the context of shared work. Another question we wished to examine was the effect on communication for non-role children of working with either a bully or defender. As there are likely to be a large number of Non-role children in any one class their responses to different partners are therefore of interest and importance.

#### Predictions

- The task performance of Defenders and their partners will be superior to that of Bullies and Bully-partners as measured by number of moves on the task.
- At the level of the dyad, a greater proportion of communication features associated with effective collaboration will be observed for Defenders with Non-Role partners than for Bullies with Non-Role partners.
- 3. Similarly, at an individual level, a greater proportion of communication features associated with effective collaboration will be observed for Defenders than for Bullies.
- There will be differences in the verbal communication of the Non-Role partners of Bullies and the Non-Role partners of Defenders in comparison with each other.
- 5. There will also be differences in the verbal communication of the Non-Role partners of Bullies compared with that of Non-Role children paired with each other and Non-Role partners of Defenders compared with Non-Role children paired with each other.

#### Method

#### **Participants**

A total of 193 children from Year 3 in seven different primary schools in Hertfordshire, UK were invited to participate. Class sizes were average for the UK and varied between 24 and 29 pupils per class.

Children were recruited through active parental permission using the opt-in consent procedure. Letters describing the study, its ethical considerations and safeguards, together with consent forms were sent to the parents/carers of 193 children. Participation was voluntary; children with parental consent were also asked whether they wished to participate. A typical participation rate of 73.6% was obtained (Warden & McKinnon, 2003) giving a total sample pool of 142 children (51% boys), between 6 years 9 months and 9 years 0 months (M = 7 years 7 months, SD = 4.25 months). For children without parental permission, 43% were boys. There was no significant difference in the ages of children with and without parental permission.

#### Overview of Sampling Procedures

In order to select a sample of children to take part in the main study, all 142 children from the sample pool were individually tested by the first author to ascertain firstly, their

Deleted: aged

3 4

5

6 7

8 9

10

11 12

13 14

15

16 17

18 19

20

21

22

23

24

25

26

27

28

29

30

31

32

33

34

35

36

37

38

39

40

41

42

43

44

45 46

47

48 49

50 51

## Social Development

participant role status (PRS) according to the definitions given by Salmivalli et al. (1996) and secondly, their verbal ability. An adapted form of the PRS interview suitable for use with 7 – 10 year old children (Sutton & Smith, 1999) was used to identify a sample of children with the role status 'Bully' or 'Defender' and a sample of 'Non-Role' children. The British Picture Vocabulary Scale II (BPVS II; Dunn, Dunn, Whetton & Burley, 1997) was used to measure verbal ability. All data were collected by means of individual interviews with each child. The interviews took place in a quiet place in the each child's school where privacy could be guaranteed and lasted approximately 30 minutes. <u>Children were assigned to dyads on the basis of their PRS categories and dyads were matched for gender and BPVS scores.</u> The interview also included a sociometric interview (Coie, Dodge & Coppotelli, 1982) and the Social Behaviour Scale (prosocial subscale) (Warden & Mackinnon, 2003). These were not used <u>for the purposes of selecting participants for the main study but took up about 10</u>

#### Sampling Measures and Scoring Procedures

**Participant role status.** The Participant Roles Scale (PRS) questionnaire (Salmivalli et al. 1996) adapted for use with 7 – 10 year-old children by Sutton and Smith (1999) was used to determine children's role or non-role status according to the following subscales:

Bully - A child who initiates or takes the lead in bullying incidents

Assistant - A child who joins in the bullying but who does not initiate it

Reinforcer - A child who incites the bully and provides an audience

Defender - A child who sticks up for or consoles the victim

Outsider - A child who actively ignores bullying situations by staying away

Victim - A child who is nominated as someone who gets bullied

Sutton and Smith (1999) reported moderate to good internal reliability for these six subscales (Cronbach's alphas: Bully  $\alpha$  .85, Reinforcer  $\alpha$  .88, Assistant  $\alpha$  .67, Defender  $\alpha$  .80, and Outsider  $\alpha$  .55. For the present study, Cronbach's alphas were: Bully  $\alpha$  .90, Reinforcer  $\alpha$  .56, Assistant  $\alpha$  72, Defender  $\alpha$  .88, and Outsider  $\alpha$  .42. The victim subscale consists of a single item therefore  $\alpha$  not applicable).

For Sutton and Smith's (1999) adapted version of the PRS, children are asked in an interview to provide peer nominations in relation to a set of 21 behavioural descriptions

## Deleted: to select

#### Deleted: but took

Deleted: Children identified as either Bullies or Defenders were matched with a Non-Role child to form dyads, then, from the remaining pool of children, as many Non-Role children were matched into dyads as possible until the pool was exhausted Children were matched on the basis of verbal ability to form same-gender dyads. The mean score for the BPVS across the sample of 142 children was 95.51 (SD = 38.25) with scores ranging from 70.00 to 133.00. Children within dyads were matched so that they did not differ by more than 5 points on the BPVS scale. Sixty-eight children from the original sample pool were identified as being eligible to participate in the main study. Children were allocated to the dyads as follows: ¶ 10 Bully plus Non-Role dyads (10 boy-dyads, 0 girl-dyads) ¶ 13 Defender plus Non-Role dyads (5 boy-dyads, 8 girl-dyads)¶ 11 Non-role plus Non-Role dyads (2 boy-dyads, 9 girl-dyads)¶ Equal distribution of gender across the different dyads was attempted as far as possible but, as we had no female Bullies in our sample, this was not entirely possible.

relating to the various role descriptions described above. We requested nominations from both sexes; children could provide as many nominations for each role as they wished.

As interviewing children about bullying amongst their classmates is a sensitive subject, the first author used the following procedure for the PRS interview to minimise ethical problems (such as children feeling that they might be 'telling tales' on classmates). A set of cards was prepared, with one card for every child in the class bearing the child's name. On the reverse of the card was a unique number identifying this child. The cards were laid out face up by the interviewer who read out the names on each card and checked that the children were able to identify each of their classmates by reading the names on the cards. The children were then asked to provide nominations. They could generally do this easily but were given additional explanation by the researcher if necessary. The children were asked to find the card bearing the name of the child they were nominating, and then asked to read the number on the reverse aloud to the researcher. It was emphasised to the children that they were not to disclose the name on the card to the interviewer. This procedure ensured that the child's confidentiality was protected and that the researcher conducting the interviews remained blind to the PRS status of each child. As an additional precaution the interviewer was seated behind a low screen where the children's faces but not the cards were visible to her.

Scoring procedure. Previous authors (Salmivalli et al. 1996; Sutton & Smith, 1999) have employed PRS scores to allocate children to the categories 'Bully', 'Defender' etc. using one of two methods: Z-scores standardised over the whole class or absolute (percentage) numbers of nominators. Goossens et al. (2006) reviewed these methods and recommended the absolute method on the grounds that it avoids the problem of very high scorers masking scores for other children in the class. We therefore used the absolute method and allocated children to a particular role if they were nominated by 25% or more of their classmates for that role and by less than 25% for any other role.

In total, 21 children were identified as Bullies from the total pool of 142. Using an allocation rate of 25% is highly conservative compared to previous studies such as Salmivalli et al. (1996) and Sutton et al. (1999). Therefore, relatively fewer children were allocated to the roles compared to <u>children in these studies</u>. The following numbers of children met the

#### Formatted: Font: Not Italic

Deleted: Salmivalli et al. (1996) used scores for the children that were standardised by class to allocate children to the participant roles. The exception to this was the 'victim' role where a child was allocated to this role if he/she was nominated by 30% or more of his/her classmates regardless of any other nominations they received. Sutton and Smith (1999) investigated different methods for allocating children to roles with their adapted instrument including standardisation by class, standardisation across the entire sample, no standardisation and factor roles but did not recommend any particular method. Goossens et al. (2006) compared relative (standardised z-scores) and absolute (percentage) methods of assigning roles using the PRS and recommend use of the latter. They argue that by creating z-transformations by class, all the PRS roles are filled and hence one is assuming that every class will have all or most of the roles represented but that it is entirely possible that some classes may not have children in some of the roles e.g. there may be no Bullies or Defenders in some classes. Furthermore, the presence of extremely high scorers for a role in a class may mask the presence of other children who would otherwise fill that role. Hence, we allocated children to a particular role if they were nominated by 25% or more of their classmates for that role and by less than 25% for any other role, with the exception of victims where we followed Salmivalli et al. (1996) and allocated children if they received 30% or more nominations. Goossens et al. (2006) investigated the use of 10%, 15% and 20% of nominations for allocation, and concluded that 15% or 20% are advantageous because this results in fewer children meeting the criteria for allocation to more than one role. As we were undertaking an observational study, we wished to use a high nomination rate (25%) for allocation to roles in order to select the most representative children within each role. Using this method for allocation, none of the children met the criteria for more than one role.

60

## Social Development

criteria for the other PRS roles: Assistant 4, Reinforcer 1, Outsider 0, Defender 25, Victim 1. The remainder of the children did not meet any criteria for any of the roles and hence remained unclassified (Non-Role children).

**Verbal ability.** The British Picture Vocabulary Scale II (BPVS II; Dunn et al. 1997) was used as the measure of verbal ability. The BPVS is a norm-referenced, standardized assessment of receptive (spoken) vocabulary for Standard English for use with children ages between 3 years 0 months and 15 years 8 months. This test was administered and scored according to the instructions provided in the testing manual. The manual provides norms and verbal mental age equivalents for these scores. According to the manual the BPVS has a normal distribution and good reliability (Cronbach's alpha  $\alpha$  0.93, median split-half = 0.86).

Additional measures. To obtain a sociometric popularity measure (as per Coie et al., 1982) the children were first asked to nominate three children that they liked the most and liked the least in their class. They were then asked to nominate children according to the Social Behaviour Scale (Warden & Mackinnon, 2003), we used the prosocial subscale only. These measures were used to provide information on the characteristics of the sample, not to select children for participation in the main study.

Scoring procedure for additional measures. Allocation to the categories of Popular, Unpopular, Neglected, Controversial and Average for the sociometric test was calculated according to binomial probability as described by Newcombe and Bukowski (1983). This was in preference to the standardisation procedure described by Coie et al. (1982) to overcome the problems associated with standardisation between school classes that vary (see Newcombe & Bukowski, 1983 for full details). Scores for the Social Behaviour Scale were calculated as described by the authors of the scale, Warden and Mackinnon (2003).

#### Study Design

Our first aim was to compare the performance and behaviour of Bullies and Defenders on a dyadic collaborative task when these children were working with a Non-role child. Our second aim was to compare the performance and behaviour of Non-role children according to whether they were working with Bullies, Defenders or other Non-role children. All comparisons were between-subjects. Children in the dyads were classmates and therefore known to each other. Deleted: ¶

**Deleted:** Children were selected for participation in the study on the basis of their PRS status (Bully, Defender or Non-Role) and three types of dyads were constructed consisting of (a) a Bully plus a Non-role child (Bully-Non-Role dyads), (b) a Defender plus a Non-role child (Defender-Non-Role dyads) or (c) two Non-role children (Non-role plus Non-Role dyads).

Children identified as either Bullies or Defenders were matched with a Non-Role child to form dyads, then, from the remaining pool of children, as many Non-Role children were matched into dyads as possible until the pool was exhausted. Children were matched on the basis of verbal ability to form same-gender dyads. The mean score for the BPVS across the sample of 142 children was 95.51 (SD = 38.25) with scores ranging from 70.00 to 133.00. Children within dyads were matched so that they did not differ by more than 5 points on the BPVS scale. Sixty-eight children from the original sample pool were identified as being eligible to participate in the main study. Children were allocated to the dyads as follows:

10 Bully plus Non-Role dyads (10 boy-dyads, 0 girl-dyads)

13 Defender plus Non-Role dyads (5 boy-dyads, 8 girl-dyads)

11 Non-role plus Non-Role dyads (2 boy-dyads, 9 girl-dyads)

Equal distribution of gender across the different dyads was attempted as far as possible but, as we had no female Bullies in our sample, this was not entirely possible.

Data were also collected on the children's sociometric popularity and prosocial behaviour for comparison with previous research. However participants were selected on the PRS categories and matched on verbal ability, and not selected on popularity or prosocial behaviour.

Role allocation, matching and selection of dyads were undertaken by the second author so that the first author (who administered the PRS and BPVS instruments, supervised the collaborative computer task and coded and analysed the videotapes) remained blind to the role status of the 68 children selected to participate in the main study.

#### Main Study Procedure

The 34 dyads were invited to play the 'Shopping Task' collaborative computer game. The children played the game at their own schools in an area where they were used to working but where interruptions by other children were minimised.

For this task pairs of children were given a shopping list containing six items and were instructed to take a 'car' around a 'town' to collect the items from the shops and place them into their shopping basket. Each dyad used a single mouse to navigate the car around an interactive town map that contained various landmarks, including several shops. The **Deleted:** To control for possible effects of verbal ability on the task, dyads were matched on their BPVS scores.

## Social Development

screen display also featured a 'Yellow Pages' reference section that could be consulted to identify which shops contained various items, and a shopping basket that allowed children to see which items on the list they had already collected (see Figure 1). Instructions about sharing the mouse and collecting the different items were left deliberately vague so that children would be obliged to negotiate these aspects of the task for themselves. It was emphasised to the children that the purpose of the task was to collect all the items on the list in the fewest possible moves. A counter on the computer display gave the children feedback about how many moves they had made. Children completed the game when they had collected all six items which was generally in about 10 minutes. Children had one practice trial with an experimenter supervising to familiarise themselves with the task and were then videotaped whilst undertaking the experimental trial without supervision. The researcher remained nearby to intervene if necessary, this happened on only one occasion when one of the children wandered away.

The interviewer and supervisor of the 'Shopping Task' was the first author. Training was accomplished simultaneously with piloting for the adapted questionnaire, the card numbering system and the shopping game task. Problems with procedures or interviewing could thus be addressed before commencing the main study. Piloting was carried out with a class of children who did not participate in the main study.

#### Experimental Measures and Scoring Procedures for Main Shopping Task Study

Radziszewska and Rogoff (1988) established that the Shopping task can be used successfully to investigate collaboration and joint problem solving for a similar age group to that participating in this study. Pilot testing indicated that our computerised version of this task was highly appealing to children. We collected the following measures: \_Task performance, mouse possession and observational measures of verbal communication.

**Task performance.** The total number of moves made to and from the shops was recorded by our computer program and provided a measure of performance.

**Mouse possession.** Two different measures were used for mouse possession: (a) The percentage of time that each child had the mouse in their hand as seen on the videotapes, (b) the number of turns taken by each child. The children generally took turns to collect each of the items on the shopping list. The total number of turns almost always

Deleted: ¶

corresponded to the number of items on the shopping list (i.e. six). There were, however, some instances where one child kept possession of the mouse throughout the game. In these cases the child was coded as taking six turns and the partner as none. In one case the children took seven turns in total where they mistakenly collected the wrong shopping item and then corrected their mistake, in this case the total number of turns was coded.

Coding was undertaken by the first author and a research assistant coded 10% of the tapes for inter-rater reliability. Training of the research assistant was brief as coding for mouse possession was straightforward; the children passed the mouse back and forth to each other quite clearly except for one dyad who could not be coded as their hands were obscured on the tape. Inter-rater agreement for percentage of time children had mouse possession r = .97, p\_< .0001, the Kappa value for the turn-taking code was <u>excellent (Kappa = .96)</u>.

**Observational measures of verbal communication.** The total interaction for each dyad was used for verbal analysis and all of the children's conversation was transcribed. Transcripts were checked for accuracy against the videotapes by the authors and segmented into thought units. A thought unit is one expressed idea or fragment, as defined by Gottman and Parkhurst (1980) and Gottman and Parker (1986). The transcripts were then coded with each thought unit receiving a code. Coders used the transcript and videotape simultaneously to make coding decisions; all coders were blind to the children's PRS status. For the coding of thought units the value of Kappa was .88.

*Coding and analysis.* Our coding system was based on similar systems we used for previous observations of interactive tasks (Murphy & Faulkner 2000, 2006). We included codes to reflect aspects of verbal communication known to impact task performance and working relationships: Questions, explanation, directives, guidance, and discussed disagreements. We also included codes categorising particular communications specific to the computerised Shopping Task (see Appendix 1).

Directives were coded as 'Demands'. Our system initially differentiated between strong demands ('Do that') and softened 'polite' demands ('Could you help me, please?'). However there were no significant differences between these types of demands so they were combined and reported together. 'Directive-Guidance' was a sub-category of 'Demands' **Deleted:** for the full system with coding descriptions

## Social Development

which related specifically to instances where one child was giving his/her partner guidance on using the mouse to 'navigate' around the town map. 'Information' referred to all factual statements not covered by other codes, 'Explanatory-Information' was a sub-category representing all task-specific information concerned with organising, monitoring or explaining the task. Questions were initially coded into three types but questions of all kinds were unusual during this particular task and so were finally summed together for analysis. Agreements and disagreements were coded in relation to either (a) the decision to be made about the action to be taken next on the task ('Agreement-Action', 'Disagreement-Action'), which meant complying or not complying to a partner's demand or (b) matters of fact about the task ('Agreement-Fact', 'Disagreement-Fact'), such as the location of a particular item on the map which did not involve compliance. Disagreements' and 'Non-Discussed Disagreements'.

We coded positive and negative 'Feeling Statements' that indicated children's reactions to the task and/or each other and 'You and Me' statements where children commented on aspects of their shared experience. The latter were rare and are not reported further. 'Off-task Talk' referred to all conversation that was not task-related.

The first coder was the first author and ten percent of the videotapes were coded by a research assistant to test inter-rater reliability. The two coders used the codes together with examples from the transcripts and video data and discussed interpretation. They then practiced coding transcripts and videotapes together until good agreement was reached. Kappa values for the codes were as follows: Demands .89, Directive-Guidance .87, Feeling Statements .92, Agreement-Action .89, Agreement-Fact .95, Disagreement-Action .58, Disagreement-Fact .66, Discussed-Disagreement .88, Non-Discussed Disagreement .92, Information .87, Explanatory-Information Statements .82, Questions .98, Off-Task Talk .94.

Results

**Participant Characteristics** 

Deleted: ¶ Thought Units .88,

Table 1 shows characteristics of participants in terms of age, gender, verbal ability (BPVS score), popularity (sociometric status) and prosocial score. Although Bullies in the 'Shopping Task' sample were somewhat older than the other children, age differences between the groups were not significant. An ANOVA showed significant differences between the different PRS categories (F(4, 63) = 8.46, p < .001) for BPVS scores, post-hoc (Bonferroni) tests indicated significant differences between Defenders and Bullies (p < .001), Defenders and Bully-partners (p < .01), Bullies and Defender-partners (p < .001). For prosocial scores, an ANOVA was again significant (F(4, 63) = 4.31, p\_<.01) and post hoc (Bonferroni) tests show significant differences between Defenders and Bullies (p\_<\_.01), Defenders and Bully-partners (p\_<.05) and Defenders and Non-role pairs (p\_<.05).

### Shopping Task Performance

The aim of the 'Shopping Task' was to collect all six items into the shopping basket in as few moves as possible. Our first prediction was that collaboration between Defenders and their partners would be more effective than between Bullies and Bully-partners as measured by performance on the task.

Defender-Non-Role dyads achieved the best mean performance as they completed the task in the fewest number of moves (M = 69.30, SD = 12.51), Bully-Non-Role dyads showed the worst performance (M = 112.00, SD = 48.42) with Non-Role plus Non-Role dyads performing intermediately (M = 98.55, SD = 38.28). An ANOVA showed significant differences for PRS categories (F(3,37) = 3.31, p\_<\_.05) and post-hoc tests indicate a significant difference between defender dyads and bully dyads (p\_<\_.05). A multiple regression analysis (entry method) was carried out with performance (number of moves) as the dependent variable. The predictor variables were age, gender, BPVS score and PRS role (there were no highly correlated variables, correlation coefficient between age and BPVS was r = .02, nonsignificant). Mean age and mean BPVS score for the dyad were used. Dummy variables were created for the Bully, Defender and Non-role categories, and for gender. The deviation method was used in preference to a reference category for the PRS dummy variables. Regression diagnostics were run, including checks for outliers and influential cases, and the data were to be found suitable for such analyses.

## Social Development

Table 2 shows that at the first stage of the hierarchical regression, where the Defender variable, Bully variable and Non-Role variable are compared with each other, both the Defender and Bully variables contribute significantly to performance on the task, but the Bully variable accounts for a significant decrease in performance whereas the Defender variable accounts for a significant improvement in performance. The Defender variable remained significant even when age, gender and verbal ability (as measured by BPVS score) were introduced individually. However, the Bully variable remained significant only after the introduction of the age variable but was non-significant after the introduction of gender and verbal ability. It is important to note however, that although gender differed between Bullies and Defenders (all Bullies were boys) and Bullies' verbal ability scores were significantly lower than those of Defenders, neither gender nor verbal ability had a significant effect on performance in the regressions.

#### **Mouse Possession**

Children were keen to play the game and eager to take their own turn with the mouse. However, there were no significant differences on any of the measures used for mouse possession between any of the groups of children.

#### Verbal Communication Measures

Our second, third and fourth predictions stated that Defender-Non-role dyads would use a greater proportion of communication features known to be associated with effective collaboration than would Bully-Non-role dyads both at dyadic and individual level. Hence, a series of planned two-way comparisons for each communication code was carried out (a) between Defender-Non-role dyads and Bully-Non-role dyads, (b) between individual Bullies and Defenders and, (c) between individual Bully-partners and Defender-partners. Bonferroni's adjustment was not used for these comparisons (Field, 2005). Our fifth and final prediction concerned comparisons between (d) individual Bully-partners and individual children in Non-role plus Non-role dyads. Again two-way planned comparisons were used without Bonferroni's adjustment. For all verbal communication measures non-parametric tests were used as the data did not meet the assumptions of normal distribution.

As described above, speech was divided into thought units for coding. Bully-Non-Role dyads had the highest mean number of thought units (M = 91.60, SD = 32.38) and Defender-Non-role dyads the fewest (M = 73.88, SD = 27.83) with Non-role plus Non-role dyads showing an intermediate number (M = 88.36 SD = 27.99). However none of these differences were significant. Verbal interaction codes have been expressed as a percentage of the total number of the child's thought units.

Verbal communication measures: Dyads.

Defender-Non-role dyads and Bully-Non-role dyads. Mann-Whitney tests show that Defender-Non-Role Dyads used significantly more Directive-Guidance (M = 8.38, SD =4.71) than Bully-Non-Role dyads (M = 4.44, SD = 1.92, Mann-Whitney U = 17.50, p < .01, r = -.61). Also, Defender-Non-Role dyads were significantly more likely to agree to proposed actions (Agreement-Action M = 3.97, SD = 2.13, Mann-Whitney U = 26.0, p < .05, r = -.50) and were less likely to disagree to factual statements (Disagreement-Fact M = 1.50, SD =1.17, Mann-Whitney U = 59.5, p < .05, r = -.49) than Bully-Non-Role dyads (M = 1.83 SD = 1.48 and M = 3.85, SD = 2.28 respectively). Although Bully-Non-Role dyads engaged in more Off-Task Talk on average than Defenders, there was wide individual variation in this and the difference was not significant. Our second prediction is therefore partially borne out for Directive-Guidance which has been previously associated with effective collaboration, although there were no differences on other measures such as Explanatory-Information Statements. There were no differences between the dyads for use of any of the Feeling Deleted: ¶ Statements. The behaviour of the Non-role plus Non-role dyads mirrors that of their Deleted: performance on the Shopping Task and generally falls between the Bully-Non-role dyads and Defender-Non-role Dyads.

#### Verbal communication measures: Individuals.

There were no significant differences in the use of Demands, Questions, Information Statements or Feeling Statements by any of the children. Table 3 shows means and standard deviations for all individual verbal communication measures.

**Defenders and Bullies.** Defenders were found to use significantly more Directive-Guidance (Mann-Whitney U = 34.00, p < .05, r = -.40), and Explanatory-Information Statements (Mann-Whitney U = 35.00, p < .05, r = -.38) and significantly fewer total

disagreements (Mann-Whitney U = 20.00, p < .001, r = .58) and Disagreement-Facts (Mann-Whitney U = 63.50, p < .001, r = -.67) than Bullies. Bullies also tended to engage in more Off-Task Talk than Defenders, however, as with the dyadic data, there was wide individual variation and differences were not significant. In *absolute* terms, Bullies used more disagreements overall and were found to use more Discussed-Disagreements than Defenders. However, when differences in the *proportion* of disagreements that were Non-Discussed versus Discussed were examined; it was found that for Bullies the mean proportion was 0.66, whereas for Defenders it was 0.32. Bullies used a significantly higher *proportion* of Non-Discussed Disagreements than Defenders (Mann-Whitney U = 34.50, p < .05, r = -.39). Hence, our third prediction, that individual Defenders would use more effective communication than Bullies was therefore strongly supported as the use of directives, guidance, discussed disagreements and explanation have all been shown to be linked with successful collaborative relationships.

**Defender-partners and Bully-partners.** Our fourth prediction was concerned with differences in the behaviours of the Non-Role children depending on whether they were partnered with a Bully or a Defender. Partners within dyads tended to mirror each other in the use of Off-Task Talk with Bully-partners using much more of this type of talk than Defender-partners although differences did not reach significance.

Bully-partners used significantly more Explanatory-Information Statements than Defender-partners, (Mann-Whitney U = 37, p < .05, r = -.33), furthermore, they used more than all the other groups of children, including Defenders. Bully-partners and Defenderpartners used similar proportions of Non-Discussed- to Discussed-Disagreements with no significant differences.

Defender-partners use significantly more total agreements, Agreements-Action and Agreements-Fact, than Bully-partners (Mann-Whitney U = 21.0, p < .01, r = -.57 Mann-Whitney U = 19.0, p < .001, r = -.60 and Mann-Whitney U = 37.0, p < .01, r = -.36 respectively). Bully-partners showed very low levels of all types of agreement, again they differed from all the other children in this respect.

Asymmetry within the Dyads. The exceptionally high use of Explanatory-Information Statements and exceptionally low use of Agreement-Actions by Bully-partners that we

observed was explored further by examination of the use of the different forms of communication between children within the same dyad. Comparisons were made between Bullies and their partners, and Defenders and their partners. There were two significant differences between Bullies and their partners; Bully-partners used significantly more Explanatory-Information Statements than Bullies (Mann-Whitney U = 17.0, p < .05, r = -.55) and significantly less total agreement (Mann-Whitney U = 21.00, p < .05, r = -.49), Agreement-Action (Mann-Whitney U = 21.0, p < .05, r = -.43) and Agreement-Fact (Mann-Whitney U = 26.0, p < .05, r = -.40). There were no significant differences for any measures between Defenders and their partners.

*Bully-partners and Non-role plus Non-role children* Differences once more emerged between children in Non-Role plus Non-Role dyads and Bully-partners. Bullypartners use significantly fewer total agreement and Agreement-Action (Mann-Whitney U =50.0, p < .01, r = -.43, Mann-Whitney U = 51.0, p < .01, r = -.42 respectively) and near significantly more Explanatory-Information Statements (Mann-Whitney U = 70.0, p = .055, r = -.28). All other measures were non-significant.

Defender partners and Non-Role plus Non-Role children. There were no significant differences between children in Non-Role plus Non-Role dyads and Defender-partners on any measures.

#### Discussion

The study had two main aims: (a) to compare the behaviour and communication of Bullies and Defenders when working on an interactive task (b) to examine the behaviour and communication of the Non-Role partners of the Bullies and Defenders on this task.

As we had predicted, Defenders generally used more of the communications associated with successful performance on collaborative tasks than did Bullies. Examples of this were the provision of guidance for their partners on navigating the 'car' around the 'town' (directive-guidance), high use of explanation (explanatory-information) and when disagreements arose they were dealt with by discussion rather than by disparaging or ignoring partners' views.

Non-Role children's behaviour appeared to be highly influenced by their partners. There were no significant differences in the communication of Non-Role children partnered

## Social Development

with Defenders or other Non-Role children. When these Non-Role children were with Bullies, however, they used very high levels of explanation and very low levels of all kinds of agreement compared to the Non-Role children partnered with Defenders and other Non-Role children.

Performance was also directly affected by composition of the dyads; dyads comprising a Defender and a Non-Role child achieved the best performance on the task, Bully-Non-Role dyads the worst with Non-Role plus Non-Role dyads in-between. These differences in performance remained significant after controlling for the verbal ability, age and gender of the dyads. The behaviour of the children in each of the PRS categories is considered further.

#### Defenders

Defenders' behaviour during the interactive task was generally consistent with the confident but also empathic role that other studies have reported them as adopting in bullying situations. They scored very highly on the prosocial scale as one may expect from children who aid those in distress in bullying situations. They were less likely to disagree with their partners than Bullies and their use of Explanatory-Information Statements provided support for their partners. When they did disagree, a significantly lower proportion of their disagreements compared with those of Bullies were of the non-constructive, non-discussed kind. Their high use of Directive-Guidance is helpful but as it requires telling the partner where to move the mouse it also requires a certain amount of confidence. Directives tend to be used by more self-assured, popular children (Murphy & Faulkner, 2006). Use of these communications was reflected in the current study by the Defender-Non-Role dyads' superior performance on the task.

#### Bullies

The behaviour of Bullies in the collaborative task was less obviously related to the role they are typically reported as adopting during bullying situations. Bully-Non-Role dyads had the poorest performance on the task of any of the dyads. Bullies disagreed with their partners more and a significantly higher proportion of their disagreements, as opposed to Defenders' disagreements, were of the unsupportive, non-discussed kind. They also gave significantly fewer helpful explanations (Explanatory-Information) and were less likely to give

partners navigational instructions (Directive-Guidance) than the Defender children.

However, it is also interesting to reflect on the measures on which Bullies did not differ from the other children where differences might have expected. Bullies did not use demands or express negative or positive feeling statements to a greater extent than the other children. Also, Bullies and Defenders showed similar amounts of agreement and Bullies did not take control of the mouse any more than the other children. Therefore, rather than demonstrating overt negative behaviour, Bullies showed a lack of the positive kinds of behaviour demonstrated by Defenders. It is possible that class peer relationships could be moulded by what individuals fail to do as much as by what they actually do. Bullies did not reinforce hostile relationships during the task, but on the other hand, they did not appear to take the opportunity of a positive situation to ameliorate relationships with their peers either. Whether they were unwilling or unable to do so is impossible to determine from our observations. However Cowie and Berdondini (2001) found that Bullies expressed contempt and showed little concern for others' feelings during cooperative group work, thereby suggesting low motivation to build positive relationships. Bullies in our sample were also generally quite unpopular (six out of ten scored above the threshold for unpopularity).

However, it is also possible that Bullies experience other, additional difficulties with this kind of task. Monks, Smith and Swettenham (2005) have suggested that Bullies have problems with executive control and planning. It is possible, therefore, that Bullies may have encountered cognitive or executive difficulties with the Shopping Task as successful performance requires a degree of planning. The performance of the Bully-Non-Role dyads on the shopping task was the worst of all the dyads. As all the children enjoyed the task, we surmise that this indicates that the Bullies had more problems executing the task, rather than that they were unwilling to carry it out. It may be that Bullies' cognitive problems necessitated the very high level of compensatory Explanatory-Information Statements used by the Bully-partners (higher than any of the other children).

Some support for this suggestion comes from Monks et al. (2005) who found that aggressors (ages four- to six-years) obtained lower scores than other children on a range of theory of mind tests as well as on inhibitory control and planning tasks, although not to a significant extent. This was in contrast to Sutton et al.'s (1999) study showing that Bullies

## **Social Development**

(ages seven- to ten-years) have superior theory of mind skills. However, Coolidge, DenBoer and Segal (2004) also found links between bullying behaviour and executive function deficits, including decision-making, planning and organisational problems, and social misjudgements for 11-15 –year-old adolescents.

Perhaps these disparate findings can be reconciled by the results of Kaukiainen et al. (2002) who found two groups of Bullies in a sample of 11- to 12-year-olds: one 'socially unskilled' group, characterised by learning difficulties and low social intelligence, the other a 'socially skilled' group without learning difficulties and with average social intelligence.

The Bullies in our study appear to ressemble Kaukiainen et al.'s (2002) first group, suggesting that they may have inferior theory of mind, inhibitory control and planning skills comparable to those of Monks et al.'s (2005) sample. This would certainly account for their poor performance on the task. A study by Ciairano, Visu-Petra, and Settanni (2007) demonstrating that children's behaviour on a cooperative puzzle task was linked to executive inhibitory control lends further support for this interpretation.

#### Non-Role Children

According to their peer nominations, Non-Role children do not consistently adopt a particular role in bullying situations but may adopt different roles on different occasions. This would suggest that their behaviour is flexible and influenced by those around them and the situations in which they find themselves. This appeared to be supported by our findings; Non-Role children partnered with either a Defender or another Non-Role child behaved similarly to each other but the Non-Role children partnered with Bullies behaved very differently. It should be remembered that Bullies and their Non-role partners were matched on verbal ability (BPVS score) and therefore Non-role children working with Bullies had lower verbal ability than Non-role children working with either Defenders or other Non-role children. In spite of this, they used very high levels of Explanatory-Information Statements, higher than all other children. However, they used only moderate levels of Directive-Guidance. It seems puzzling on first consideration that, as both these forms of communication are concerned with providing explanatory-Information) but low levels of the other (Directive-Guidance). When seeking to understand this, it may be worth considering Bullies' probable reputations within

the peer group. Directive-Guidance, as it involves telling a partner what to do and taking charge to a certain extent is a rather more assertive communication strategy than use of Explanatory-Information Statements. Hence Non-role children may well have hesitated to use this Directive-Guidance strategy with children who are known to bully. At the same time the apparent over-reliance on Explanatory-Information Statements may well indicate that these were used in instances where the other dyads would have used a mixture of Directive-Guidance and Explanatory-Information.

One of the effects on a Non-Role child of working with a Bully rather than another child may therefore be a reduced flexibility in the kinds of communication he or she feels able to use. It is interesting to note also that Bully-partners showed very low levels of agreement with their partners, compared to Non-Role children working with other children. It is possible that Bully-partners may have felt cautious about disagreeing outright and were instead using the more indirect, less assertive strategy of failing to agree. One possible interpretation of these interactional behaviours was that the Non-Role children were wary of asserting themselves with Bullies.

#### Limitations

We would express caution about the generalisability of these findings to bullying behaviour at other ages and in other social situations for a number of reasons:

1. In order to obtain the sample size required for the dyadic Shopping Task we needed to interview 142 children individually. Furthermore, supervision of the computer task and subsequent coding of the videotaped material was labour-intensive. By necessity therefore, the sample size for the Shopping Task was relatively small consisting of 34 dyads (68 individuals). Furthermore, we did not manage to recruit any female bullies and were therefore unable to balance the 3 dyad-types for gender. In spite of this, our study was sufficiently powered to obtain consistent and statistically significant results and we were able to control for the effects of gender when exploring factors relating to performance. However, it would be prudent not to assume very broad generalisability without replication with larger samples.

2. We took measures of the children's sociometric popularity and prosocial behaviour. This provided some data on the characteristics of our sample, but could not be used in the

## **Social Development**

analyses relating to verbal communication as dyads were neither matched nor selected for participation on these criteria, resulting in high intra-dyadic variation on these measures. However, bearing in mind the interesting relationships between bullying, popularity and prosocial behaviour, future research may wish to investigate the interplay of these factors on communication using samples of greater size than in the present study.

3. Another consideration to be borne in mind is that we sought to create a situation that was similar to an everyday interactional context. The extent to which we succeeded in achieving this is difficult to determine, but it should be remembered that the interaction we observed was (a) dyadic and (b) composed of researcher-selected children. Findings from this study may not apply to group interactions or to naturally-occurring dyads.

#### Conclusion

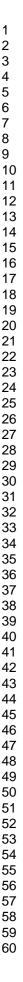
We hoped to shed some light on possible links between communication during collaborative interactions of children and the roles that they adopt in bullying contexts. To our knowledge this is not a subject that has been explored before. However, some significant and interesting findings have emerged that warrant further investigation. Recent bullying prevention programmes advocate involving the entire peer group rather than focusing exclusively on children who bully and their victims. One of the aims of this approach is to undermine the respect and fear that children who bully appear to command. Harach and Kuczynski (2005) have maintained that relationships are formed from an accumulation of interactions over time and we have shown that there are significant differences in the interactions of children even at times when bullying is not taking place. Perhaps then, to deal with bullying effectively, attention needs to be focused on children's interactions in a variety of contexts as well as during actual instances of bullying.

## References

- Arsenio, W. F., & Lemerise, E. A. (2001). Varieties of childhood bullying: Values, emotion processes, and social competence. *Social Development, 10*(1), 59-73.
- Barron, A., & Foot, H. (1991). Peer tutoring and tutor training. *Educational Research*, *33*(3), 174–185.
- Ciairano, S., Visu-Petra, L., & Settanni, M. (2007). Executive inhibitory control and cooperative behavior during early school years: A follow-up study. *Journal of Abnormal Child Psychology*, *35*, 335–345. doi:10.1007/s10802-006-9094-z
- Coie, J. D., Dodge, K. A., & Coppotelli, H. (1982). Dimensions and types of social status: A cross-age perspective. *Developmental Psychology*, 18, 557–570.
- Coolidge, F. L., DenBoer, J. W., & Segal, D. (2004). Personality and neuropsychological correlates of bullying behavior. *Personality and Individual Differences, 36,* 1559–1569.
- Cowie, H., & Berdondini, L. (2001). Children's reactions to cooperative group work: A strategy for enhancing peer relationships among bullies, victims and bystanders. *Learning and Instruction*, *11*, 517–530.
- Crick, N. R., & Dodge, K. A. (1994). A review and reformulation of social informationprocessing mechanisms in children's social adjustment. *Psychological Bulletin, 115*(1), 74-101.

## Social Development

- Dunn, L. M., Dunn, L. M., Whetton. C., & Burley, J. (1997). *British Picture Vocabulary Scale* (*Rev.Ed.*). Windsor, UK: NFER-Nelson.
  - Field, A. (2005). *Discovering statistics using SPSS (Second Edition)*. London, UK: Sage Publications.
  - Goossens, F. A., Olthof, T., & Dekker, P. H. (2006). New Participant Role Scales: Comparison between various criteria for assigning roles and indications for their validity. *Aggressive Behaviour*, *32*, 343-357.
  - Gottman, J. M., & Parker J. G. (Eds.). (1986). *Conversations of friends*. Cambridge, UK: Cambridge University Press.
  - Gottman, J. M., & Parkhurst J. (1980). The development of friendship and acquaintanceship processes. In A. Collins (Ed.), *Minnesota symposia on child psychology, Vol. 13* (pp.197-253). Hillslade, NJ: Erlbaum.
  - Harach, L. D., & Kuczynski, L. J. (2005). Construction and maintenance of parent-child relationships: Bidirectional contributions from the perspective of parents. *Infant and Child Development, 41*, 327-343. doi:10.1002/icd.393
  - Hawkins, D.L., Pepler, D.J., & Craig, W.M. (2001). Naturalistic observations of peer interventions in bullying. *Social Development*, *10*(4), 512 527.
  - Joiner, R., Faulkner, D. Littleton, K., & Miell, D. (Eds.). (2000). *Rethinking collaborative learning.* London: Free Association Press.
  - Kaukiainen, A., Salmivalli, C., Lagerspetz, K., Tamminen, M., Vauras, M., Maki, H., &
    Poskiparta, E. (2002). Learning difficulties, social intelligence and self-concept:
    Connections to bully-victim problems. *Scandinavian Journal of Psychology, 43*, 269–278.
  - Kruger, A. (1993). Peer collaboration: Conflict, co-operation or both? *Social Development*, *2*, 165–182.
  - Markell, R., & Asher, S. (1984). Children's interactions in dyads: Interpersonal influence and sociometric status. *Child Development*, 55, 1412–1424.
  - Mercer, N. (1995). *The guided construction of knowledge: Talk among teachers and learners*. Clevedon: Multilingual Matters.



Monks, C. N., Smith, P. K., & Swettenham, J. (2005). Psychological correlates of peer victimisation in preschool: Social cognitive skills, executive function and attachment profiles. *Aggressive Behavior*, *31*, 571–588.

- Murphy, S., & Faulkner, D. (2000). Learning to collaborate: Can young children develop better communication strategies through collaboration with a more popular peer? *European Journal of Psychology of Education*, *15(4)* 389 404.
- Murphy, S., & Faulkner, D. (2006). Gender differences in verbal communication between popular and unpopular children during an interactive task. *Social Development, 15(1)* 83 109.
- Newcombe, A.F., & Bukowski, W.M. (1983). Social impact and social preference as determinants of children's peer group status. *Developmental Psychology, 19*(6), 856-867.
- Pepler, D. J., & Craig, W. (1995). A peek behind the fence: naturalistic observations of aggressive children with remote audiovisual recording. *Developmental Psychology*, 31, 548-553.
- Radziszewska, B., & Rogoff, B. (1988). Influence of adult and peer collaborators on children's planning skills. *Developmental Psychology, 24,* 840–848.
- Salmivalli, C., Lagerspetz, K., Bjorkqvist, K., Osterman, K., & Kaukiainen, A. (1996). Bullying as a group process: Participant roles and their relations to social status within the group. *Aggressive Behavior, 22*, 1–15.
- Sijtsema, J. J., Veenstra, R., Lindberg, S., & Salmivalli, S. (2009). Empirical test of bullies' status goals: Assessing direct goals, aggression, and prestige. *Aggressive Behavior*, <u>35(1)</u>, 57-67.
- Smith, P. K., Cowie, H., & Berdondini, L. (1994). Cooperation and bullying. In P. Kutnick, & C. Rogers (Eds.), *Groups in schools*. London: Cassell.
- Sutton, J., & Smith, P. K. (1999). Bullying as a group process: An adaptation of the Participant\_\_\_\_\_\_\_ Role Scale approach. *Aggressive Behavior*, *25*(2), 97-111.
- Sutton, J., Smith, P. K., & Swettenham, J. (1999). Social cognition and bullying: Social inadequacy or skilled manipulation? *British Journal of Developmental Psychology*, *17*(3), 435–450.

Deleted: Monks, C. N., Smith, P. K., & Swettenham, J. (2005). Psychological correlates of peer . victimisation in preschool: Social cognitive skills, executive function and attachment . profiles. *Aggressive Behavior*, *31*, 571–588. ¶

Deleted: ¶

Deleted: Sijtsema, J. J., Veenstra, R., Lindberg, S., & Salmivalli, S, (2009). Empirical test of bullies' status goals: Assessing direct goals, aggression, and prestige. *Aggressive Behavior, 35*(1), 57-67.¶

## **Social Development**

1 2 3 4 5 6 7 8 9 10 1 12 13 14 5 16 17 8 9 20 21 22 32 4 25 6 27 8 9 30 31 32 33 4 35 6 37 38 39 40 1 42 43 44 5 46 47 48	<ul> <li>Sutton, J., Smith, P. K., &amp; Swettenham, J. (2001). 'It's easy, it works, and it makes me feel good': A response to Arsenio and Lemerise. <i>Social Development</i>, <i>10</i>(1), 74-78.</li> <li>Warden, D., &amp; Mackinnon, S. (2003). Prosocial children, bullies and victims: An investigation of their sociometric status, empathy and social problem-solving strategies. <i>British Journal of Developmental Psychology</i>, <i>21</i>, 367-385.</li> </ul>	
48 49		
50 51 52		
53 54 55	2	7

# Table 1.

Characteristics of Shopping Task participants

	Ν	Age (months)	Gender	BPVS scores	Popularity	Prosocial
		M(SD)		M(SD)	category	scores
Bullies	10	94.70 (3.40)	10 male	88.30 <sup>b</sup> (1.89)	6unpopular	6.60 <sup>e</sup> (4.22)
			0 female		4 average	
Defenders	13	92.85 (4.45)	5 male	100.85 <sup>a</sup> (7.18)	1 popular	17.23 <sup>c</sup> (12.44)
			8 female		12 average	
Bully-	10	90.90 (4.01)	10 male	91.10 <sup>b</sup> (5.49)	10 average	7.40 <sup>d</sup> (4.40)
partners			0 female			
Defender-	13	92.62 (4.13)	5 male	101.46 <sup>a</sup> (7.47)	13 average	9.23 (5.96)
partners			8 female			
Non-role	22	91.77 (3.16)	2 male	95.14 (7.78)	1 popular	8.86 <sup>d</sup> (5.63)
pairs			9 female		21 average	

Significant differences within columns between superscripts: a and b = p < 0.05, c and d = p < 0.05, c and e p < 0.01.

т	ał	١e	2	
- 1	aı	лe	;	•

Hierarchical Regression Analysis of Variables Predicting Task Performance.

Predictor		$R^2$	F(df)	β	В
I step		0.23	4.59(2, 31)*		
	Non-role			5.26	.12
	Bully			18.71	.39*
	Defender			-23.97	53**
lla step		0.23	3.05(3, 30)*		
	Non-role			6.04	.13
	Bully			18.28	.40*
	Defender			-24.32	54**
	Age			1.17	.07
IIb step		0.23	3.00(3, 30)*		
	Non-role			3.70	.08
	Bully			20.90	.45
	Defender			-24.60	54**
	Gender			4.58	.06
IIc step		0.23	2.96(3, 30)*		
	Non-role			5.26	.12
	Bully			18.72	.40
	Defender			-23.99	5*
	BPVS			0.00	.00

\* p < .05, \*\* p < .01. Step IIa  $\Delta$  R<sup>2=</sup>.013, Step IIb  $\Delta$  R<sup>2=</sup>.002, Step IIc  $\Delta$  R<sup>2=</sup>.004.

## Table 3.

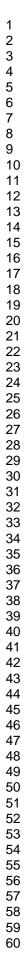
Verbal Communication Measures by Individual: Frequency of Observations Expressed as a Percentage of Total Number of Thought Units.

	Non-Role +	Defender-	Bully-	Defenders	Bullies
	Non-Role	partners	partners	M(SD)	M (SD)
	dyad <i>M</i> ( <i>SD</i> )	M(SD)	M (SD)		
Demands	10.31 (4.73)	7.59 (5.95)	10.70 (7.06)	8.18 (4.95)	9.13 (6.25)
Directive-	6.59 (7.59)	7.15 (7.13)	5.38 (4.73)	9.60 <sup>b</sup> (7.45)	3.51 <sup>ª</sup> (3.62)
Guidance Information	43.25 (8.83)	48.39 (10.69)	49.19 (13.83)	44.79 (9.56)	39.97 (9.80)
Explanatory-	15.60 (7.81)	15.10 <sup>d</sup> (6.46)	19.97 <sup>b,c</sup> (6.34)	18.70 <sup>b</sup> (9.24)	10.97 <sup>a</sup> (5.81)
Information Off-Task Talk	3.44 (3.88)	1.84 (3.54)	5.68 (10.06)	2.07 (4.91)	7.47 (9.85)
Questions	13.75 (6.96)	13.36 (5.78)	12.50 (8.38)	13.21 (6.63)	12.91 (3.58)
Agreements	6.75 <sup>a</sup> (3.08)	8.64 <sup>e</sup> (4.84)	3.69 <sup>b,f</sup> (2.79)	7.08 (3.07)	8.15 <sup>ª</sup> (4.49)
(total) Agreements-	2.33 <sup>a</sup> (1.69)	4.23 <sup>g</sup> (3.43)	0.75 <sup>b,h</sup> (0.86)	3.71 (3.14)	2.92 <sup>a</sup> (2.85)
Action Agreements -	4.42 (2.68)	4.42 <sup>e</sup> (2.57)	2.94 <sup>b,f</sup> (2.07)	3.37 (2.81)	5.23 <sup>a</sup> (2.78)
Facts Disagreements	4.13 (3.16)	3.30 (2.57)	4.58 (3.93)	2.30 <sup>h</sup> (1.68)	6.38 <sup>g</sup> (6.64)
(total) Disagreements-	2.09 (1.97)	1.15 (1.78)	1.41 (1.62)	1.11 (1.14)	1.84 (2.60)
Action Disagreements-	2.04 (1.95)	1.80 (1.58)	3.16 (3.08)	1.20 <sup>h</sup> (1.12)	4.54 <sup>g</sup> (2.28)
Facts N	22	13	10	13	10

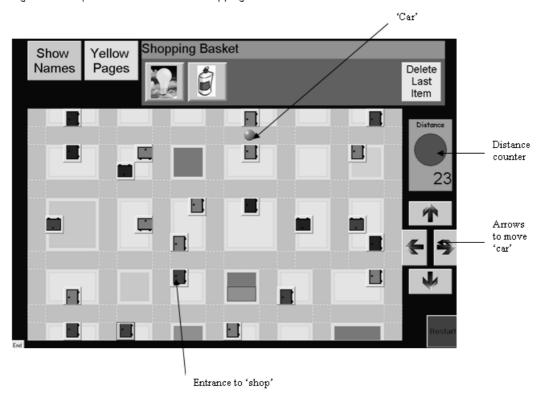
Information includes Explanatory-Information statements. Significant differences within rows between superscripts: a

and b = p < .05, c and d = p < .05, e and f = p < .01, g and h = p < .001.









# Appendix 1

Coding System for Computerised Shopping Task

PRIMARY VERBAL CODES	EXAMPLES
Demands	
Directives	You do that
	Let me have my turn now, please?
Directive-Guidance (sub-category).	Go left, now up, up, go in there.
Guidance and direction specifically for	
the partner whilst using the mouse.	
You and Me statements	We're both in the same class
Information exchange	
Information. Factual statements, not	The grocery store's got apples
expressing feeling, not covered by	l dunno
above categories.	
Explanatory-Information (sub-category	Got to get the last item now, nearly
of Information). Task monitoring, task	finished.
organisation, explanation concerned	52, too much (referring to counter in
with carrying out the task. Not	game).
expressing feeling.	
Feeling Statements	
Positive feeling, self-focused	I like this game, it's cool
Negative feeling, self-focused	I'm getting bored doing this
Positive feeling, other-focused	Great! You're doing it right.
Negative feeling, other-focused	You're stupid
Off-Task Talk	
Off-task talk.	I'm going swimming tomorrow

1	
2 3 4	
3	
1	
4	
5 6 7 8	
6	
7	
R	
0	
9	
1	0
1	1
1	2
4	~
1	3
1	4
1	5
1	6
1	7
1	( ()
1	8
1	9
2	0123456789012345678901234
2	1
2	-
2	2
2	3
2	4
2	5
2	6
2	0
2	7
2	8
2	9
2	ñ
3	0
3	1
3	2
3	3
2	1
2	4
3	5
3	6
3	7
3	2 3 4 5 6 7 8
	9
4	0
4	1
4	2
4	3
	4
4	
4	6
4	
4	
4	
5	0
	1
5	
-	
5	
5	4
5	5
5	Â
5	7
5	1
5	
5	9
	0
0	0

Questions	
Question for information	What does this one do?
Request for repetition	What?
Question for agreement (tag question)	Right?
Agreements and disagreements	
(First coding)	
Agreement-Action - agree to act,	OK, you can have the next go.
comply to a demand	
Agreement-Fact - agree to a matter of	Yes, you're right, it is in there.
fact	
Disagreement-Action – disagreeing to	No, you can't have the next go.
take action, refusal to comply a	I'm not going to the jewellery shop
demand	
Disagreement-Fact, disagreement	It isn't in that shop, it's in the other one
about a matter of fact.	
Disagreements (Second coding)	
Discussed Disagreement	You can't, you have to find it first, then
	you can do that bit
Non-Discussed Disagreement	No
	I'm not doing it