

## Long wave runup on random beaches

Denys Dutykh, Céline Labart, Dimitrios Mitsotakis

## ▶ To cite this version:

Denys Dutykh, Céline Labart, Dimitrios Mitsotakis. Long wave runup on random beaches. 2011. hal-00606627v1

# HAL Id: hal-00606627 https://hal.science/hal-00606627v1

Preprint submitted on 6 Jul 2011 (v1), last revised 29 Sep 2011 (v3)

**HAL** is a multi-disciplinary open access archive for the deposit and dissemination of scientific research documents, whether they are published or not. The documents may come from teaching and research institutions in France or abroad, or from public or private research centers.

L'archive ouverte pluridisciplinaire **HAL**, est destinée au dépôt et à la diffusion de documents scientifiques de niveau recherche, publiés ou non, émanant des établissements d'enseignement et de recherche français ou étrangers, des laboratoires publics ou privés.

#### LONG WAVE RUNUP ON RANDOM BEACHES

### DENYS DUTYKH\*, CÉLINE LABART, AND DIMITRIOS MITSOTAKIS

ABSTRACT. The estimation of the maximum wave sunup height is a problem of practical importance. Most of the analytical and numerical studies are limited to a constant slope plain shore and to the classical Nonlinear Shallow Water (NSW) equations. However, in nature the shore is characterized by some roughness. In order to take into account the effects of the bottom rugosity various ad-hoc friction terms are usually used. In this paper we study the effect of the roughness of the bottom on the maximum runup height. A stochastic model is proposed to describe the bottom irregularity and its effect is quantified using Monte-Carlo simulations. For the discretization of the NSW equations we employ modern finite volume schemes. Moreover, the results of the random bottom model are compared with the more conventional approaches.

#### Contents

1.	Introduction	]
2.	Mathematical model and results	2
3.	Conclusions	7
Acl	Acknowledgements	
Ref	erences	8

#### 1. Introduction

The estimation of the long wave runup on a sloping beach is a practical problem which attracts nowadays a lot of attention due in part to the intensive human activity in coastal areas. The main demand comes from the coastal and civil engineering but also from coastal communities which are exposed to the tsunami wave hazard [SB06]. Consequently, a lot of effort is devoted to the development of fast and accurate estimation methods of the wave runup and horizontal excursion over a sloping beach [TS96, KS06, DP08, MS10]. In general this problem is solved in simplified geometries (e.g. constant slope beach) and in the framework of Linear or Nonlinear Shallow Water (LSW, NSW) equations. However, more general situations may require the application of other models and different numerical techniques (see e.g. [LWL02, MBFS07, DPD10, DKM11] and the references therein).

In practice, the available data are always subject to some uncertainties. For example, the bathymetry is known only in a discrete number of scattered points, while in reality the

Key words and phrases. tsunami waves; runup; random bottom.

<sup>\*</sup> Corresponding author.

Parameter	Value
Domain half-length, $L$ , m	17.0
Bottom slope, $\tan \delta$	0.06
Gravity acceleration, $g$ , m/s <sup>2</sup>	1.0
Water depth at the left end, $d_0$ , m	1.0
Incoming wave amplitude, $a_0$ , m	0.15
Incoming monochromatic wave frequency, $\omega_0$ , s <sup>-1</sup>	0.2
Number of control volumes, $N$	1000
Number of Monte-Carlo runs, $M$	1000

Table 1. Various parameters used in this study.

shores are characterized by some rugosity. The missing information can be modeled by the inclusion of random effects. These circumstances have lead several authors to consider water wave propagation in random media [GJP93, dBCDE+08, Nac10]. In the present study we model the natural beach roughness by small random perturbations of the smooth average bottom profile. The long wave dynamics are described by classical NSW equations. We note that the dispersive effects could also be included (see [DKM11]), however they do not modify qualitatively the presented below results. The main effect of the dispersion is a small reduction of the maximum runup height due to the wave energy flux to shorter wavelengths.

## 2. Mathematical model and results

Consider an incompressible perfect fluid layer bounded below by the solid bottom d(x) and above by the free surface  $\eta(x,t)$ . In the present study we are interested in the long wave regime which is described by the NSW equations:

$$H_t + (Hu)_x = 0, (2.1)$$

$$(Hu)_t + \left(Hu^2 + \frac{g}{2}H^2\right)_x = gHd_x - gH\mathcal{S}_f, \tag{2.2}$$

where  $H(x,t) = d(x) + \eta(x,t)$  is the total water depth and u(x,t) is the depth-averaged fluid velocity. The channel bottom d(x) is assumed to be a sloping beach described by the depth function  $d(x) = d_0 - \tan \delta \cdot (x + \ell)$ , where  $\delta$  is the constant bottom slope and  $\ell$  is the half-length of the physical domain. Parameters  $d_0$ ,  $\ell$ ,  $\delta$  are chosen so that a dry sloping area is below the still water level (see Table 1). The term  $\mathcal{S}_f$  is included to model some friction effects and it will be taken zero unless otherwise noted. We consider the Boundary Value Problem (BVP) posed on the one-dimensional interval  $\mathcal{I} = [-\ell, \ell]$ , where on the right boundary  $x = \ell$  we impose the so-called wall boundary condition  $u(\ell,t) = 0$  (in our simulations the wave front does not achieve this point), while on the left end  $x = -\ell$  we generate an incoming wave of height  $\eta(-L,t) = -a_0 \sin(\omega_0 t) \mathcal{H}(T_0 - t)$ , where  $\mathcal{H}(t)$  is the Heaviside step-function and  $T_0 = 2\pi/\omega_0$  is the wave period. In other words, we generate a shorewared traveling, one-period monochromatic leading depression wave. The values of the various physical and numerical parameters used in this study are given in Table 1.

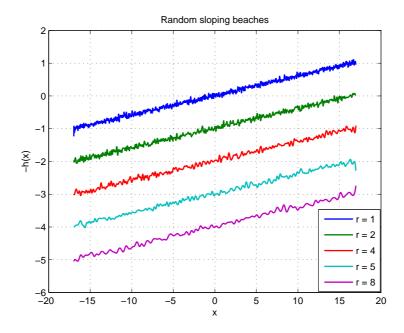


FIGURE 1. A sample realization of random bottoms for  $\sigma = 5 \times 10^{-2}$  and various values of the regularity parameter r = 1, 2, 4, 5 and 8 starting correspondingly from the top.

The interval  $\mathcal{I}$  is divided into cells  $\mathcal{C}_i = [x_{i-\frac{1}{2}}, x_{i+\frac{1}{2}}]$  of length  $\Delta x_i = x_{i+\frac{1}{2}} - x_{i-\frac{1}{2}}$  and  $x_i = \frac{1}{2} \left( x_{i-\frac{1}{2}} + x_{i+\frac{1}{2}} \right)$  denotes the midpoint of  $\mathcal{C}_i$ ,  $i = 1, \ldots, N$ . Without any loss of generality we assume the partition of cells  $\mathcal{T} = \{\mathcal{C}_i\}_{i=1}^N$  is uniform. In order to model the bottom roughness we construct a random perturbation in the following way. Let us fix an integer number  $r \geq 1$  which will be referred to as the regularity parameter. Then, on each cell  $\{\mathcal{C}_{jr}\}_{j=1}^m \subset \mathcal{T}$ , with  $m = \lfloor \frac{N}{r} \rfloor$ , we generate a normally distributed pseudorandom variable  $\xi_j \sim \mathcal{N}(0, \sigma^2)$ , where the parameter  $\sigma$  characterizes the perturbation magnitude since  $|\xi_j| < 1.96 \cdot \sigma$  with probability 95%. Constructed in this way random vector  $\boldsymbol{\xi} = \{\xi_j\}_{j=1}^m$  is interpolated on the whole grid using cubic splines, for example, to obtain a particular realization of micro irregularities. The discrete bathymetry function becomes  $d_i = d_0 - \tan \delta \cdot (x_i + \ell) + \xi_i$  on each cell  $\mathcal{C}_i$ . Several realizations of the random bottom for various values of r are shown on Fig. 1. If r = 1 we obtain a white noise while increasing this parameter is equivalent to the application of a spectral filtering operation (see Fig. 2).

The hyperbolic system of NSW equations is discretized using the finite volume method, cf. [DKM11]. Specifically we use the characteristic flux approach, [GKC01], combined with the UNO2 space reconstruction procedure, [HO87]. The well-balancing of the scheme is achieved by applying the well known hydrostatic reconstruction method [AB05]. For the time discretization we use the 3rd order Bogacki-Shampine Runge-Kutta scheme with adaptive time step selection.

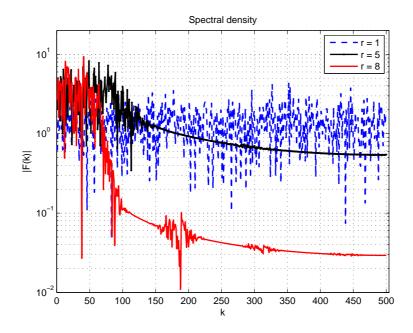


FIGURE 2. Spectral density of the bottom perturbation for several values of the regularity parameter r = 1, 2, 8 (starting from the top).

Once the parameters  $\sigma$  and r have been chosen, we can generate a particular realization of the rough sloping beach and solve the BVP to determine the maximum wave runup. The shoreline motion for one particular realization with  $\sigma = 10^{-2}$  and r = 1 is represented on Fig. 3. For comparison, the shoreline behaviour in the idealized smooth bottom case is also represented on Fig. 3 with the blue dashed line. One can see that the main effect of the bottom rugosity is the reduction of the maximum wave runup height  $R_{\text{max}}$ . In this particular simulation the wave runup has been reduced by a factor of 2 approximatively. Sometimes this effect is referred to as the apparent diffusion, cf. [Nac10]. Intuitively we can understand this outcome since a wave dissipates more energy due to the interaction with these micro irregularities.

One of the main questions we address here is to quantify the runup reduction when the bottom roughness varies. Our approach consists of performing direct numerical simulations of this process over random bottoms instead of adding some ad-hoc terms to model this roughness. We will return to this point below. In probabilistic terms we would like to estimate the expectation  $\mathbb{E}(R_{\text{max}})$  over all possible realizations of the random bottom noise.

Since a random bottom perturbation is constructed in the discrete space, the dimension of the random parameters vector  $\boldsymbol{\xi} \in \mathbb{R}^m$  scales with the number of control volumes N in our spatial discretization of the interval  $\mathcal{I}$ . More precisely  $m = \lfloor N/r \rfloor$ , where  $r \geq 1$  is the noise regularity parameter introduced above. The discrete space in our simulation has the dimension N which is typically of the order  $10^3$  (see Table 1). This value is imposed by the accuracy requirements of our direct simulations and this rather high dimension is

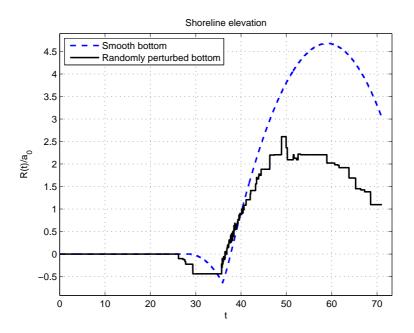


FIGURE 3. The shoreline motion in the case of a smotth shore (the blue dashed line) and a particular realization of the random bottom with  $\sigma = 10^{-2}$ , r = 1 (black solid line).

a limiting factor for the choice of the expectation  $\mathbb{E}(R_{\text{max}})$  numerical method estimation. Popular nowadays the polynomial chaos expansion method does not apply if the number of random parameters is typically greater than two. The Quasi-Monte-Carlo approach fails for dimensions higher than 200 because of substantial difficulties to generate a low discrepancy sequence of random vectors of such a large dimension. Consequently, we are limited to the standard Monte-Carlo method which is not sensitive to the stochastic problem dimension. However, we can apply a variance reduction method described below.

In order to estimate  $\mathbb{E}(R_{\max})$ , we simulate M random bottom realizations, and for each case j we compute numerically the maximum runup  $R_{\max}^{(j)}$ . We approximate  $\mathbb{E}(R_{\max})$  by the mean  $S_M := \frac{1}{M} \sum_{j=1}^M R_{\max}^{(j)}$ . According to the central limit theorem we know that  $\mathbb{E}(R_{\max})$  belongs to the interval  $\left[S_M - 1.96\sqrt{\frac{\sigma_M^2}{M}}, S_M + 1.96\sqrt{\frac{\sigma_M^2}{M}}\right]$  with a 95% level of confidence, where  $\sigma_M^2 := \frac{1}{M-1} \sum_{j=1}^M (R_{\max}^{(j)} - S_M)^2$  is an unbiased converging estimator of the variance of  $R_{\max}$ . To reduce the size of the confidence interval, we can either increase M (which requires more computational time) or try to find a random variable with mean  $\mathbb{E}(R_{\max})$  and variance smaller than  $\operatorname{Var}(R_{\max})$ . We opt for the second possibility – the so-called variance reduction technique. Since  $R_{\max}$  can be seen as a function  $R(\boldsymbol{\xi})$ , where  $\boldsymbol{\xi}$  follows a centered Gaussian law  $\mathcal{N}(\mathbf{0}_m, \sigma^2 \mathcal{I}_m)$ , we can use the adaptive importance sampling technique proposed in [LL11]. This method uses the fact that:  $\forall \boldsymbol{\theta} \in \mathbb{R}^m$ ,  $\mathbb{E}(R(\boldsymbol{\xi})) = \mathbb{E}(R(\boldsymbol{\xi} + \boldsymbol{\theta})e^{-\boldsymbol{\theta}\cdot\boldsymbol{\xi}-\frac{|\boldsymbol{\theta}|^2}{2}})$ . Then, one can construct an algorithm which finds the parameter vector  $\boldsymbol{\theta}^*$  minimizing the

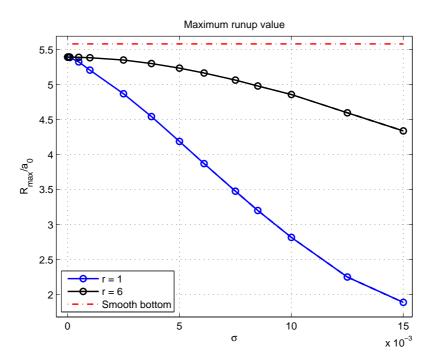


FIGURE 4. Maximum runup value as a function of the perturbation characteristic magnitude  $\sigma$  for the irregular case r=1 (blue line) and the regularized noise r=6 (black line). For comparison, the red dash-dotted line represents the maximum runup value for the smooth bottom case.

variance of  $H(\boldsymbol{\theta}, \boldsymbol{\xi}) := R(\boldsymbol{\xi} + \boldsymbol{\theta}) e^{-\boldsymbol{\theta} \cdot \boldsymbol{\xi} - \frac{|\boldsymbol{\theta}|^2}{2}}$ . Then, the average value  $\mathbb{E}(R_{\text{max}})$  is approximated by  $\overline{S}_M := \frac{1}{M} \sum_{j=1}^M H(\boldsymbol{\theta}_{j-1}, \boldsymbol{\xi}_j)$ , where  $\{\boldsymbol{\theta}_j\}_{j=1}^M$  is a sequence converging to  $\boldsymbol{\theta}^\star$ . We refer to [LL11, Section 2.2] for theoretical results on the central limit theorem in this adaptive case where the random variables are not independent anymore. This algorithm allows us to reduce the variance by a factor of two approximatively. In our computations the confidence interval length has never exceeded 0.5% of the corresponding maximum runup value with parameter M specified in Table 1.

Monte-Carlo simulation results are presented on Figs. 4 and 5. The dependence of the maximum runup  $R_{\text{max}}$  value on the roughness magnitude  $\sigma$  for two fixed values of the noise regularity r=1 and 6 is shown on Fig. 4. On the other hand, the dependence of  $R_{\text{max}}$  on the regularity parameter r for several fixed values of  $\sigma$  is represented on Fig. 5. We can see that the bottom roughness reduces significantly the wave runup height while the noise regularization has an antagonistic effect.

Since stochastic Monte-Carlo simulations of the bottom rugosity are computationally expensive, various friction ad-hoc terms are used to model these effects. The following examples can be routinely found in the literature:

Chézy law::  $S_f = c_f \frac{u|u|}{H}$ , where  $c_f$  is the Chézy friction coefficient

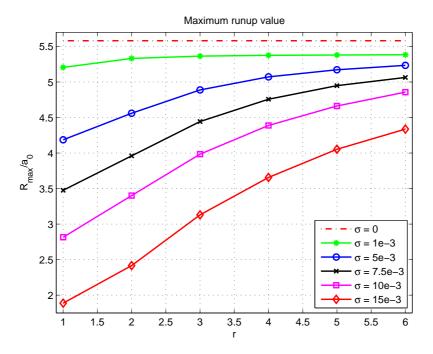


FIGURE 5. The maximum runup value as a function of the regularity parameter r for several values of the perturbation magnitude  $\sigma$  (increasing from the top).

**Darcy-Weisbach law::**  $S_f = \frac{\lambda u|u|}{8H}$ , where  $\lambda$  is the resistance value determined according to the Colerbrook-White relation:  $\frac{1}{\sqrt{\lambda}} = -2.03 \log \left(\frac{c_f}{14.84H}\right)$ 

**Manning-Strickler law::**  $S_f = c_f^2 \frac{u|u|}{H^{\frac{4}{3}}}$ , where  $c_f$  is the Manning roughness coefficient.

The friction coefficient  $c_f$  measures the bottom roughness as the parameter  $\sigma$  in our random bottom roughness construction. Consequently, we can ask the same question: how does the maximum runup value depend on the friction coefficient  $c_f$  if this term is incorporated into the model? We perform a series of deterministic numerical simulations for various values of  $c_f$  and the maximum wave runup  $R_{\text{max}}$  was measured. The numerical results are presented on Fig. 6. We can see that Chézy and Darcy-Weisbach laws provide a strong friction which reduces considerably the maximum runup height. However, the Manning-Strickler law shows qualitatively a very similar behaviour to the results predicted by our stochastic model in the non-regularized case r = 1.

#### 3. Conclusions

In the present study we considered the long wave runup problem over rough bottoms. Specifically, we proposed a stochastic model to mimic the natural bottom roughness. Using

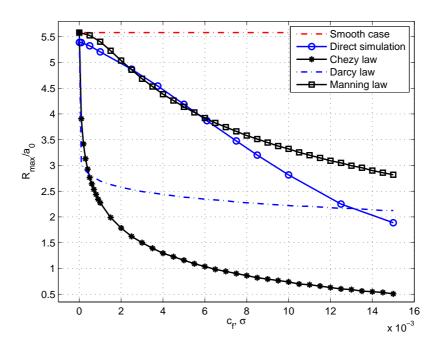


FIGURE 6. Comparison of the runup reduction effect for various ad-hoc friction terms and the random bottom perturbation model in the non-regularized case r = 1. The horizontal axis represents the friction coefficient  $c_f$  for deterministic computations and  $\sigma$  for the random roughness model (blue solid line).

the Monte-Carlo variance reduction technique, we quantified the maximum wave runup behavior for various practically important values of the noise magnitude and regularity  $\sigma, r$ . The maximum runup is monotonically decreasing as the bottom roughness parameter  $\sigma$  increases. However, this apparent dissipative effect is reduced when the noise regularity r is increased. Our stochastic computations were compared to several simulations using classical friction terms routinely used to model the bottom rugosity. A very good qualitative agreement (for r=1) was obtained with the Manning-Strickler law, while the Chézy and Darcy-Weisbach laws provide too strong momentum damping.

#### ACKNOWLEDGEMENTS

D. Dutykh acknowledges the support from French Agence Nationale de la Recherche, project MathOcean (Grant ANR-08-BLAN-0301-01) and CNRS PICS project No. 5607. The authors thank Professors W. Craig, E. Pelinovsky and O. Goubet for helpful discussions.

## REFERENCES

- [AB05] E. Audusse and M.-O. Bristeau. A well-balanced positivity preserving "second-order" scheme for shallow water flows on unstructured meshes. J. Comput. Phys, 206:311–333, 2005. 3
- [dBCDE<sup>+</sup>08] A. de Bouard, W. Craig, O. Diaz-Espinosa, P. Guyenne, and C. Sulem. Long wave expansions for water waves over random topography. *Nonlinearity*, 21(9):2143–2178, 2008. 2
- [DKM11] D. Dutykh, Th. Katsaounis, and D. Mitsotakis. Finite volume schemes for dispersive wave propagation and runup. *Journal of Computational Physics*, 230:3035–3061, 2011. 1, 2, 3
- [DP08] I. Didenkulova and E. Pelinovsky. Run-up of long waves on a beach: the influence of the incident wave form. *Oceanology*, 48(1):1–6, 2008. 1
- [DPD10] D. Dutykh, R. Poncet, and F. Dias. Complete numerical modelling of tsunami waves: generation, propagation and inundation. *Accepted to Eur. J. Mech. B/Fluids*, http://arxiv.org/abs/1002.4553, 2010. 1
- [GJP93] B. Gurevich, A. Jeffrey, and E. Pelinovsky. A method for obtaining evolution equations for nonlinear waves in random medium. *Wave Motion*, 17(5):287–295, 1993. 2
- [GKC01] J.-M. Ghidaglia, A. Kumbaro, and G. Le Coq. On the numerical solution to two fluid models via cell centered finite volume method. *Eur. J. Mech. B/Fluids*, 20:841–867, 2001. 3
- [HO87] A. Harten and S. Osher. Uniformly high-order accurate nonscillatory schemes, I. SIAM J. Numer. Anal., 24:279–309, 1987. 3
- [KS06] U. Kanoglu and C. Synolakis. Initial value problem solution of nonlinear shallow water-wave equations. *Phys. Rev. Lett.*, 97:148501, 2006. 1
- [LL11] B. Lapeyre and J. Lelong. A framework for adaptive Monte-Carlo procedures. *Monte Carlo Methods Appl.*, 17(1):77–98, 2011. 5, 6
- [LWL02] P. J. Lynett, T. R. Wu, and P. L. F. Liu. Modeling wave runup with depth-integrated equations. *Coastal Engineering*, 46(2):89–107, 2002. 1
- [MBFS07] F. Marche, P. Bonneton, P. Fabrie, and N. Seguin. Evaluation of well-balanced bore-capturing schemes for 2d wetting and drying processes. *Int. J. Numer. Methods Fluids*, 53(5):867–894, 2007. 1
- [MS10] P. A. Madsen and H. A. Schaffer. Analytical solutions for tsunami runup on a plane beach: single waves, n-waves and transient waves. 645:27–57, 2010. 1
- [Nac10] A. Nachbin. Discrete and continuous random water wave dynamics. Discrete and Continuous Dynamical Systems (DCDS-A), 28(4):1603–1633, 2010. 2, 4
- [SB06] C.E. Synolakis and E.N. Bernard. Tsunami science before and beyond Boxing Day 2004. *Phil. Trans. R. Soc. A*, 364:2231–2265, 2006. 1
- [TS96] S. Tadepalli and C.E. Synolakis. Model for the leading waves of tsunamis. *Phys. Rev. Lett.*, 77:2141–2144, 1996. 1

LAMA, UMR 5127 CNRS, UNIVERSITÉ DE SAVOIE, CAMPUS SCIENTIFIQUE, 73376 LE BOURGET-DU-LAC CEDEX, FRANCE

 $E ext{-}mail\ address: Denys.Dutykh@univ-savoie.fr} \ URL: http://www.lama.univ-savoie.fr/~dutykh/$ 

LAMA, UMR 5127 CNRS, UNIVERSITÉ DE SAVOIE, CAMPUS SCIENTIFIQUE, 73376 LE BOURGET-DU-LAC CEDEX, FRANCE

E-mail address: Celine.Labart@univ-savoie.fr
URL: http://www.lama.univ-savoie.fr/~labart/

IMA, University of Minnesota, 114 Lind Hall, 207 Church Street SE, Minneapolis MN 55455, USA

E-mail address: dmitsot@gmail.com

URL: http://sites.google.com/site/dmitsot/