

# Acrylamide in cereal and cereal products: a review on progress in mitigation.

Erik J.M. Konings, Peter Ashby, Colin Gregory Hamlet, Geoff A.K. Thompson

# ▶ To cite this version:

Erik J.M. Konings, Peter Ashby, Colin Gregory Hamlet, Geoff A.K. Thompson. Acrylamide in cereal and cereal products: a review on progress in mitigation.. Food Additives and Contaminants, 2007, 24 (S1), pp.47-59. 10.1080/02652030701242566 . hal-00577528

# HAL Id: hal-00577528 https://hal.science/hal-00577528

Submitted on 17 Mar 2011

**HAL** is a multi-disciplinary open access archive for the deposit and dissemination of scientific research documents, whether they are published or not. The documents may come from teaching and research institutions in France or abroad, or from public or private research centers. L'archive ouverte pluridisciplinaire **HAL**, est destinée au dépôt et à la diffusion de documents scientifiques de niveau recherche, publiés ou non, émanant des établissements d'enseignement et de recherche français ou étrangers, des laboratoires publics ou privés.

# **Food Additives and Contaminants**



# Acrylamide in cereal and cereal products: a review on progress in mitigation.

Journal:	Food Additives and Contaminants
Manuscript ID:	TFAC-2007-013
Manuscript Type:	Review
Date Submitted by the Author:	10-Jan-2007
Complete List of Authors:	Konings, Erik; Food and Consumer Product Safety Authority (VWA), Research & Development Ashby, Peter; Cereal Partners Worldwide Hamlet, Colin; RHM Technology Ltd, Chemistry; RHM Technology, RHM Group Ltd Ltd, Chemistry Thompson, Geoff; Group Danone
Methods/Techniques:	mitigation
Additives/Contaminants:	Acrylamide
Food Types:	Cereals



http://mc.manuscriptcentral.com/tfac Email: fac@tandf.co.uk

1 2 3	1	Acrylamide in cereal and cereal products: a review on progress in
4 5	2	mitigation.
6 7	3	
8 9	4	E. J. M. Konings* <sup>1</sup> , P. Ashby <sup>2</sup> , C. G. Hamlet <sup>3</sup> , and G.A.K. Thompson <sup>4</sup> .
10 11	5	
12 13	6	<sup>1</sup> Food and Consumer Product Safety Authority, region South, the Netherlands
14	7	<sup>2</sup> Cereal Partners Worldwide, 2 Albany Place, 28 Bridge Road East, Welwyn Garden City,
15 16	8	Herts AL7, UK
17 18	9	<sup>3</sup> RHM Technology, RHM Group Ltd, Lord Rank Centre, Lincoln Road, High Wycombe,
19 20	10	Bucks HP12 3QR, UK
21 22	11	<sup>4</sup> Group Danone, 17 bd Haussmann, 75009 Paris, France
23 24	12	
25	13	*Address corresponding author: PO Box 2168, 5600 CD, Eindhoven, the Netherlands
26 27 28 29 30 31	14	*Phone: +31 40 2911 500
	15	*Fax: +31 40 2911 600
	16	*Email: Erik.Konings@vwa.nl>
32 33	17	
34 35	18	Running title: acrylamide mitigation in cereal products
36	19	
37 38	20	
39 40	21	
41 42	22	
43 44	23	
45 46	24	
47 48	25	
49	26	
50 51 52 53 54 55 56 57 58 59 60	27	1

1 2		
3	1	
4 5	2 3	Abstract
6 7		
8 9	4	In March 2006 a joint workshop was organized by the European Commission and the
10	5	Confederation of EU food and drink industries (CIAA) to discuss the key knowledge and
11 12	6	achievements in the mitigation of acrylamide. This paper focuses on the progress made with
13 14	7	cereal products. At present the mitigation options available are applicable to a limited
15	8	number of cereal products and are product specific. The following are the most promising:
16 17	9	Adjustment of time and temperature during baking.
18 19	10	Extend fermentation times where feasible.
20 21	11	Substitution of ammonium bicarbonate with alternatives where this is feasible.
22 23	12	Avoid or minimise use of reducing sugars where possible.
24	13	• Maintenance of uniform control of the colour and avoidance of very high baking
25 26	14	temperature where possible.
27 28	15	The most promising near term technical solution is the use of asparaginase. This enzyme
29 30	16	has potential to achieve 60-90% reductions for some products made from dough or batters
31 32	17	which can be held for a time. In the longer term the optimisation of agronomy and plant
33 34	18	breeding for wheat has potential to reduce acrylamide for all foods on any scale whether
35 36	19	domestic or industrial. Importantly, nutritional and toxicological issues other than acrylamide
37	20	must also be considered so as to ensure that steps taken to reduce acrylamide do not have
38 39	21	other adverse effects on the diet.
40 41	22	
42 43	23	Keywords :- Acrylamide, asparagine, asparaginase, cereals, cereal products, mitigation,
44 45	24	processing, recipe, yeast.
46		
47 48		
49 50		
51 52		
53		2
54 55		
56 57		
58 59		
60		

# **Food Additives and Contaminants**

# 1 Introduction

In a status report of December 2004, the Confederation of the food and drink industries of the EU (CIAA) reported the progress made until that date in lowering acrylamide levels in the major food categories of concern (CIAA 2004). In March 2006 a joint workshop was organized by the European Commission and the CIAA for government, industry and academia to discuss the key knowledge and achievements to date, results of the current studies and projects, opportunities, gaps and constraints. One aim of the workshop was to update the toolbox approach on acrylamide (CIAA 2005) and this was published in October 2006 (CIAA 2006a).

Following the workshop, a number of detailed actions were agreed at the latest Expert Committee on Environmental and Industrial Contaminants meeting of the EU Commission so as to ensure that voluntary measures such as the toolbox approach are effectively applied by food operators and their effects monitored. These actions include the development of a European monitoring programme, contribution to the development and future distribution of sector specific brochures giving guidance to small and medium sized food operators on how to take steps to minimise acrylamide formation, and the development of a European framework on consumer advice for home cooking. These actions will be carried out in close co-operation with the relevant stakeholder organisations (SANCO 2006). Since 2003 both the European Commission and the World Health Organization posted calls for data and placed their spreadsheets for the submission of data on the web. The goal of the databases is to collect data for a reliable estimation of the exposure of consumers to acrylamide via the food chain (Lineback et al., 2005)

25 This paper focuses on issues, achievements and results of current studies and projects on 26 cereal and cereal products since the publication of the CIAA toolbox in 2005. Furthermore, 27 aspects of future issues and gaps in knowledge are discussed.

# 1 Progress to date

3 Cereal foods encompass a vast range of different products with many ingredients, 4 processes, recipes and scales of operation. Research has confirmed that there is no simple 5 route to reduce acrylamide. To date a limited number of successes, for example through 6 work on raising agents, have been achieved. Asparaginase also looks very promising for the 7 near future and longer-term work on generating cereal varieties naturally low in asparagine 8 may prove successful

Within the CIAA toolbox, four key compartments encompassing 13 different parameters
have been listed with the potential for reduction of acrylamide:

21 12 - Agronomical 

13 - Recipe

- 14 Processing
  - Final preparation

16 Stadler and Scholz (2004) and Stadler (2005) summarized the most important findings with 17 regard to formation and possible mitigation of acrylamide in cereal products and bakery 18 products. Raw materials, ingredients and processing conditions were taken into account. 19 The text below focuses on issues since that date.

21 Kinetic / predictive modelling tools

11 It is now widely accepted that acrylamide is primarily formed in cereal products from asparagine reacting with an intermediate, which is typically a carbonyl source formed from a reaction between amino acids and reducing sugars. The simplest possible reaction scheme for the formation of acrylamide is summarised in figure 1.

# [insert Figure 1 about here]

28 The value of these simplified reaction schemes or kinetic models lies in their predictive 29 applications for "what-if" experiments to determine conditions that can lead to reduced

# **Food Additives and Contaminants**

acrylamide. Sadd and Hamlet (2005) and Wedzicha et al. (2005) validated traditional kinetic models for the formation and loss of acrylamide in wheat and rye products and demonstrated that levels of acrylamide in cereal products are limited by amino acids running out as well as direct decay or loss of the acrylamide produced. Corradini and Peleg 2006 used mathematical simulations based on Fermian decay to demonstrate how temperature can be controlled to minimise acrylamide without losing the desirable effects of a heat process. Perhaps the most interesting finding from these model studies, however, was that the levels of Maillard products (browning) do not necessarily align with acrylamide levels (Sadd and Hamlet 2005; Hamlet et al. 2005b); low moisture content is a more important promoter of acrylamide than temperature, so crust moisture is a key factor controlling acrylamide levels, and this accounts for much of the variation seen between different types of cereal products.

Agronomical parameters

The determinant factor for acrylamide in cereal products is free asparagine. The free asparagine content varies widely. There is not enough information available to determine a clear trend: wheat has been reported at 69 to 443 mg kg<sup>-1</sup>, while in rye the concentration ranged from 319-791 mg kg<sup>-1</sup> (Amrein et al., 2004; Springer et al. 2003; Taeymans et al., 2004; Hamlet et al. 2005). . Investigations of Claus et al. (2006) (unpublished data) revealed a significant impact of cultivar and fertilisation on acrylamide levels in bakery products due to variations in the asparagine and crude protein contents of the raw material. A recent publication (Muttucumaru et al. 2006) suggests that sulphate deficiency in soils causes wheat to accumulate asparagine. The effects of sulphate were greater than varietal differences. 

Breakfast cereal manufacturers using wheat sourced from the neighbourhood of their factories have observed significant changes in acrylamide content from season to season as shown in table 1 and the CIAA status report 2004 (CIAA 2004).

[insert table 1 about here]

# **Food Additives and Contaminants**

The implication is that the asparagine content of wheat is significantly influenced by seasonal factors. Earlier studies showed that the ash content of flour influenced acrylamide content in bakery products. Flours high in ash have significantly elevated amino acid contents, resulting in higher acrylamide contents. Furthermore, dusting of the breads with flour prior to baking elevates acrylamide contents significantly (Claus et al. 2006). Aspects of recipe and process are discussed for biscuits, bread and breakfast cereals, as progress in mitigation due to changes in these key parameters may differ for each product group. Formatted Recipe and process parameters Biscuits Figure 2 shows the effect of recipe changes on the acrylamide content of wheat crackers (Vass et al. 2004). [insert figure 2 about here] Vass et al. (2004) concluded that the application of an asparaginase during dough preparation can reduce the acrylamide content of cracker products by at least 70%. The baking agent ammonium hydrogencarbonate (NH<sub>4</sub>HCO<sub>3</sub>) promotes acrylamide formation and its replacement is another way to limit acrylamide. Alternatives, which have been tried with varying levels of success, include sodium bicarbonate +/- acidulants in combination with other changes, disodium diphosphate, sodium bicarbonate and organic acids or potassium bicarbonate with potassium bitartrate. However these alternatives are generally slower to generate gas and often require acid addition to speed carbonation and can leave a residue which may create adverse flavours, texture and colour. Minimizing reducing sugars in the ingredients or the use of a sucrose solution instead of inverted sugar syrup can also help to produce crackers with lower acrylamide content. Two earlier papers reported the effect of 

http://mc.manuscriptcentral.com/tfac Email: fac@tandf.co.uk

# **Food Additives and Contaminants**

carbonate or bicarbonate salts on acrylamide formation in wheat based model systems (Amrein et al. 2004; Biedermann et al. 2003) and both found that ammonium bicarbonate greatly enhanced the amount of acrylamide in recipes containing added reducing sugar. It was noted that both ammonium and added reducing sugar was required to enhance the acrylamide formation mechanism. Levine and Smith (2005) reported that ammonium bicarbonate in a recipe, which did not contain added reducing sugar failed to give an increase in acrylamide relative to the basic wheat/water recipe. This is important since the added sugar used in the majority of biscuit recipes is sucrose, a non-reducing sugar. Cysteine, sodium bisulfite, and ascorbate also enhanced elimination. Asparagine, but not reducing sugar, caused a large increase in acrylamide formation.

Amrein et al. (2004) reported that ammonium bicarbonate strongly enhanced acrylamide formation in gingerbread and that replacement with sodium hydrogencarbonate as baking agent reduced the acrylamide concentration by >60%. Free asparagine was a limiting factor for acrylamide formation, but the acrylamide content could also be lowered by replacing reducing sugars with sucrose or by adding organic acids. Acrylamide concentration and browning intensity both increased with baking time and correlated with each other. 

Results from monitoring activities of the Food and Consumer Product Safety Authority (VWA) in the Netherlands showed a decrease (p<0.05) in acrylamide levels of Dutch spiced cake available on the Dutch market in 2006 (table 2). According to the information on the product label, ammonium bicarbonate is not used anymore in products analysed in 2006, while product labels of the same products in 2003, which were high in acrylamide, showed the use of ammonium bicarbonate. Dutch spiced cake accounts for 16% of the total acrylamide exposure from foods for the whole population in the Netherlands (Konings et al. 2003).

# [insert table 2 about here]

In the UK an on-going study (Hamlet et al. 2005) is looking at the relationship between acrylamide in retail products and declared raising agents, and researching ways of counteracting the negative effects of added ammonium.

1 Graf et al. (2006) showed that replacement of ammonium bicarbonate reduced 2 acrylamide by 70% in semi-finished biscuits at an industrial scale. The use of sucrose 3 instead of inverted sugar syrup had a similar effect. Addition of extra tartaric acid reduced 4 acrylamide by about one-third.

5 The addition of ingredients inhibiting acrylamide formation by reaction with precursors 6 of acrylamide may be more suitable, eg. flavenoids in apples, tea leaves and onions might 7 react with asparagine (Claus et al. 2006).

A wide range of different processing techniques are used in the manufacture of biscuits in order to arrive at the different shapes, textures and flavours typical of such disparate products as shortbread, sandwich creams, crackers, soft cookies, digestives, crackers, gingerbreads crispbreads etc. The influence of the different mixing and forming operations on acrylamide levels in the finished product is far from understood. Some multifactorial experiments carried out by Danone looking at the role of mixing time, pH and fructose content at the dough mixing stage of a model short sweet biscuit recipe have shown that these factors interact strongly to influence final acrylamide levels, but without a clear explanation for the magnitude or the direction of the effects. The work does highlight however the impact which the condition of the dough during processing can have on acrylamide production and perhaps suggests that the state of ingredients entering the mixer - syrup, powder, solution - and the impact of physical factors such as work and temperature on the dough are areas needing further study. That they do influence acrylamide formation is probably one of the reasons why measured acrylamide in different batches of the same finished product are found to vary so widely.

Although changes in the oven baking profile resulted in significant reduction of acrylamide in non-fermented crispbread, less positive results have been achieved with other biscuit products. Most manufacturers who have optimized their oven process so as to increase heat flux in zone 1 and/or decrease it in later zones to balance the overall heat flux, have found that reductions in acrylamide are marginal (10-20%) and that they must also accept an increase in product moisture and/or a lighter colour in order to achieve this

# **Food Additives and Contaminants**

reduction. It also must often be accompanied by adjustments to raising agents and dosing points, dough forming modifications and extended baking times. Given the substantial acrylamide variability between and within batches of biscuits, often +/- 20%, these mitigation measures based on changes to oven baking profile look weak. Crispbread Fermented crispbread generally contains substantially less acrylamide than non-fermented crispbread, but each has it's own distinctive characteristics (CIAA, 2006b). Changes to the oven baking profile have been suggested as one possible route towards reduction of acrylamide (CIAA Toolbox), and a recent survey carried out by the EU Association of Chocolate, Biscuit and Confectionery Industries (CAOBISCO) assessed the extent to which manufacturers have found success with this, as with other, possible mitigation measures. In the case of non-fermented crispbread changes to the oven profile have led to significant (25 - 75%) reduction in acrylamide. Mustafa et al. (2005) described that added asparagine had a significant effect on the formation of acrylamide in rye crispbread, although surprisingly the addition of fructose did not have an effect on the formation of acrylamide. Added oat-bran concentrate was added for its water-binding capacity, and the enzyme lichenase was used to selectively degrade ß-glucan into fragments that were expected to influence viscosity and water-binding capacity, but these did not influence acrylamide content. Bread In the UK most commercial bread is produced by a rapid mechanical dough 

development procedure, i.e. the Chorleywood baking process (Chamberlain et al. 1962) and the levels of acrylamide formed in these breads are typically very low (Food Standards

Agency 2005). Hamlet et al. (2003; 2005b; 2006) investigated the factors contributing to the low levels of acrylamide generated in UK commercial and domestic breads. In addition to a dilution of acrylamide (formed exclusively in the crust) by the acrylamide free crumb, it was shown that the Statutory addition of calcium (carbonate) to flour (see figure 7), yeast fermentation (see figure 8) and oven profiling were the main controlling parameters.

Extensive fermentation with yeast may be one possible way to reduce acrylamide content in bread by reducing free asparagine (Fredriksson et al. 2004; Hamlet et al. 2005a, b), an important precursor for acrylamide in cereal products. The content of free asparagine was determined by Fredriksson (2004) in 11 milling fractions from wheat and rye. Whole grain wheat flour contained 0.5 g kg<sup>-1</sup> and whole grain rye flour 1.1 g kg<sup>-1</sup>. The lowest content was found in sifted wheat flour (0.2 g kg<sup>-1</sup>). Wheat germ had the highest content (4.9 g kg<sup>-1</sup>). Fermentation (baker's yeast or baker's yeast and sourdough) of doughs made with the different milling fractions was performed to investigate whether the content of free asparagine was reduced by this process. In general, most of the asparagine was utilized after 2 hr of fermentation with yeast. Sourdough fermentation, on the other hand, did not reduce the content of free asparagine as efficiently but had a strong negative impact on asparagine utilization by yeast. This indicated that this type of fermentation may result in breads with higher acrylamide content than in breads fermented with yeast only. The effect of fermentation time on acrylamide formation in yeast-leavened bread was studied in a model system. Compared with short fermentation time, longer fermentation reduced acrylamide content in bread made with whole grain wheat 87%. For breads made with rye bran, the corresponding reduction was 77%.

In laboratory and small scale trials several groups have reported that added amino acids can reduce acrylamide (Amrein et al 2004; Bråthen et al. 2005). Cysteine competes with asparagine for reducing sugars in the Maillard reaction; and the thiol group may react with the double bond of acrylamide. On the other hand its application in dough is limited because cysteine also reacts with gluten proteins, which has a significant impact on the rheological properties of the wheat gluten network and hence the quality of the product.

# **Food Additives and Contaminants**

Bråthen et al. (2005) described that the addition of glycine during dough making significantly reduced acrylamide in both flat breads and bread crusts. In bread crusts the reduction of acrylamide ranged from 50 to >90%, depending on the baking condition. In flat bread the reduction varied between 60 and >95%. However these reductions require relatively high dosages of amino acids, e.g. 80-400 mmol kg<sup>-1</sup> (Hamlet 2005b), and unpleasant odours can occur at these levels of addition (Claus et al. 2006). 

The pH value of the dough is another factor affecting acrylamide formation. Lowering the pH values in dough can decrease acrylamide (Claus et al. 2006; Hamlet et al 2005b). This can be accomplished by adding consumable acids such as citric acid or by lactic fermentation, as applied during sourdough preparation. It is well known that pH is an important determinant of the rate and formation of key Maillard reaction intermediates, e.g. Schiff base formation and the acidic medium can also lead to deamination of asparagine. The practical pH range required to produce viable bread dough is however very limited and hence this application may be more suitable as a surface treatment. 

Surdyk et al. (2004) studied the effects of asparagine, fructose and baking conditions on acrylamide content in yeast-leavened wheat bread. More than 99% of the acrylamide was found in the crust. Added asparagine dramatically increased the content of acrylamide in crusts dry matter, while added fructose did not influence the content. The effects of temperature and time of baking were studied in another experiment. Mainly temperature (above 200°C) but also time increased the acrylamide content in crust dry matter, and a significant interaction was seen between these two factors. When baked at different conditions with the same ingredients, a highly significant relationship between colour and acrylamide content in crust was found. Added asparagine, however, did not increase colour.

Time and temperature parameters are strongly affecting acrylamide formation. In order to obtain products that are low in acrylamide, while still being acceptable to the consumer, reduced temperatures and prolonged baking times should be given priority (Claus et al. 2006). However, acrylamide is subject to partial degradation when the surface

temperature exceeds 180°C, probably due to polymerisation (Claus et al. 2006) and
 volatilisation.

Acrylamide formation not only depends on temperature as such, but also on heat transfer to the product. Tunnel or travelling ovens are used for large scale commercial bread production (e.g. in the UK) and these can use both radiant and convective heat transfer. For smaller scale bread production, two types of oven are usually used. In the traditional deck oven heat is transferred mainly by radiation, while air circulation is used in the convection oven. Compared to the situation in the deck oven, heat transfer is accelerated in the convection oven, which results in faster drying of the product surface and thus in facilitating acrylamide formation. Therefore, acrylamide levels in bread baked in a convection oven are usually higher than those in bread originating from conventional baking processes (Claus et al. 2006). In model systems with cakes of wholemeal wheat, and wholemeal rye, it was concluded that acrylamide production was maximized between 25 and 30 minutes, followed by a slow linear reduction. Acrylamide did not occur to a large degree until the moisture contents of the cakes fell below 5% (Elmore et al.2005).

16 • Breakfast Cereals

Glycine can reduce the acrylamide content of a breakfast cereal although at higher concentrations a very bitter taste develops (Lagrange J. and Vickers C., 2006 personal communication). Acceptable tasting flakes could be made with a reduction of up to half or three quarters of acrylamide. However the toaster operation had to be radically altered. It is known that glycine gives rise to the carcinogen formaldehyde on heating (Low et al. 2006 and Davies and Wedzicha 1994); it may be that this is so volatile (bp  $-19.3^{\circ}$ C) that it is lost in processing. However, further work is required to assure that this is the case when it pervades a food rather than being a surface treatment. Figure 3 shows the effect of glycine addition on acrylamide formation.

[Insert figure 3 about here]

Page 13 of 43

1

2

3

7

1 2

# **Food Additives and Contaminants**

3
4
5
6
4 5 6 7 8 9 10 11 12 13 14 15 16 17 18 9
0
0
3
10
11
12
13
14
15
16
17
18
19
20
21
20 21 22 23 24 25 26 27 28 29 30 31 32 33 34 35 36
23
24
25
26
20
20
20
29
30
31
32
33
34
35
35 36 37 38 39
37
38
39
40
41
42
43
44
45
46
47
48
49
49 50
51
51 52
52 53
54
55
56
57
58
59

28

60

Wheat flakes were made on a pilot scale, those with more than 3g glycine per kilo dry weight of ingredients were unacceptably bitter. We should not lose sight of the effect of the choice of grain. Wheat is the dominant

grain and dominates in bread and biscuit. The experience of sectors, which use other grains,
is enlightening. Figure 4 shows the acrylamide content of a breakfast cereal made to the
same process but from four different grains.

# [insert figure 4 about here]

8 One cannot substitute rice or oats for wheat and hope to have the same food. 9 However, figure 4 makes the point that wheat stands out from the other common grains. It 10 prompts the suggestion that if the agronomists could develop wheat that contained no more 11 asparagine than rice then more would be achieved than by any other measure presently 12 available. It is certainly desirable that plant breeders monitor new varieties in development to 13 assure that they do not inadvertently increase their asparagine content.

14 Fredriksson et al. (2004) have reported that the germ and the bran of wheat contain 15 more asparagine than the endosperm. Thus the use of refined flour would be expected to 16 yield less acrylamide than wholemeal flour. Industrial experience in this area indicates the 17 difficulty of writing general rules about recipe and process. One breakfast cereal 18 manufacturer recently adapted its extrusion-puff recipes to contain up to 25% wholegrain 19 wheat. The change was assessed for potential impact on acrylamide formation. The results 20 in table 3 show that wholemeal does not in all circumstances give rise to more acrylamide. 21 Results were also provided by a manufacturer who had experimented with wholegrain 22 biscuits; in this case wholemeal does give rise to more acrylamide. The difference may arise 23 from the fact that the mode of extrusion used creates gelatinised starch but with relatively 24 low thermal input and there is little maillard reaction. Such products are very pale unless 25 cocoa or one of the permitted yellow or brown colours is used. In contrast the biscuit was made by a high temperature short time process that generates a significant brown maillard 26 27 colour.

#### [insert table 3 about here]

1 There are many processes in use and even within a process e.g. extrusion puffing 2 there are many variations in how it is affected. Thus some manufacturers extrude at or near 3 final product moisture, others extrude at higher moisture and toast the product to the target 4 moisture.

Many processes involve two cooking steps, a pressure-cooking of dough or grain then toasting after the dough is formed into a flake or other form. Several fundamentally different toasting processes are in use e.g baking ovens, rotary toasters and fluidised bed systems. Observations made by Cereal Partners Worldwide indicate that although most acrylamide forms in toasting, there can be measurable amounts (50-100 µg kg<sup>-1</sup>) formed in at moisture content from 10% to the low 30s%. It should not be assumed that acrylamide only forms at very low moisture content. That said, there is no doubt that most acrylamide forms in the toaster. Manufacturers normally control the process to deliver a uniform and tightly defined target colour. Too light a colour is associated with a higher moisture content, weak or raw taste and shorter storage life. Too dark a colour is associated with complaints of over-baked taste and, of course with too low a moisture content and reduced yield.

16 A detailed study of oven baking was made because this platform lends itself better to 17 instrumental measurement in process than other types of toaster. Figure 5 shows the 18 influence of oven temperature on formation of acrylamide in a baked cereal product.

#### [insert figure 5 about here]

The results in figure 5 clearly demonstrate that lower temperatures are associated with less acrylamide formation. The most interesting feature was that the system was already at the lowest temperature at which the product successfully bakes, it was set to this point some years ago as part of a project to minimise energy consumption. Some other manufacturers have reported similar findings (personal communication). Simply reducing the temperature of an oven can be very costly for a manufacturer because the throughput is reduced and one may not be able to meet demand. Thus some points in figure 5 would reduce factory output to a third of normal. A more sophisticated approach reducing temperature but compensating by increasing airflow and adjusting humidity can avoid the

# **Food Additives and Contaminants**

1		
2 3	1	problem of longer bake times. However, it requires an oven capable of such regulation and a
4	2	scientific capability probably beyond the reach of smaller businesses.
5 6	3	A summary of major papers on mitigation of acrylamide in cereals and cereal
7 8	4	products since 2004 is given in table 4.
9 10	5	[insert table 4 about here]
11 12	6	
13		
14 15		
16 17		
18		
19 20		
21 22		
23		
24 25		
26 27		
28 29		
30		
31 32		
33 34		
35		
36 37		
38 39		
40 41		
42		
43 44		
45 46		
47		
48 49		
50 51		
52 53		
54		15
55 56		
57 58		
59		
60		

## Knowledge gaps and mitigation challenges

Modifications of conventional technologies and the use of novel ingredients may alter the sensory properties of products. Consumers are quick to pick up changes in a well-liked foodstuff and generally reject and complain about it. Furthermore, changes to production lines may be associated with higher costs or with loss of capacity such that manufacturers run out-of-stock. Simple reduction of toasting/baking temperature generally reduces capacity. Therefore the ideal changes to a recipe from a manufacturing perspective would

9 be:

- Availability of grains with little or no asparagine content
  - The ability to destroy asparagine through a simple addition

• The ability to destroy acrylamide or one of its precursors by a simple ingredient addition

#### 15 Risks and benefits

Scientists and regulators now recognise the need to include the so called "risk / risk" and "risk / benefit" analyses in potential mitigation strategies for acrylamide. These strategies need to consider whether inventions to reduce the risk of acrylamide might increase the risk of other process contaminants, e.g. furan or 3-monochloropropane-1,2-diol (3-MCPD), as well as the impact on health benefits associated with nutrition. The Process-Related Compounds Task Force of The International Life Science Institute (ILSI) started a new project in 2005. This project focuses on 'Risk-benefit analysis of mitigation measures'. The deliverable of this project will provide a useful tool for risk assessors and risk managers to help in science-based decision making and it can be used as a basis for education and communication to food processors and consumers.

• Impact of mitigation on the possible formation of other of other process contaminants.

While strategies to reduce all process-derived contaminants based on temperature moderation are well defined (Arrhenius temperature dependence), i.e. reducing temperature will reduce acrylamide, the impact of recipe interventions on all known contaminants is not clear. For example, investigations have shown that extended yeast fermentation (Frederickson 2004; Hamlet et al. 2005a), pH reduction (Hamlet et al. 2005b) and the addition of sodium chloride or glycerol (FEI / BLL 2005) can individually reduce acrylamide formation in baked cereal products. However, all of these interventions can also lead to significant increases in the generation of the process contaminant 3-MCPD in cereal products (Hamlet et al. 2004; Hamlet et al. 2005c). An example of the effects of changing dough pH on both acrylamide and 3-MCPD can be seen in figure 6. 

## [insert figure 6 about here]

Impact on nutrition.

It is known that asparagine is naturally concentrated in the bran and the germ of wheat (Taeymans et al. 2004). One might be concerned that this could give rise to increased levels of acrylamide in wholegrain or bran enriched products. However, there is much science that testifies to the health benefits associated with these products e.g. from cereal antioxidants and fibre. Many epidemiological studies demonstrate that diets richer in wholegrain or fibre are associated with benefits such as reduced risk of cardiovascular disease, type 2 diabetes and overweight (Slavin 2004, Pereira et al. 2004). Intervention studies are in progress to identify the causality of the effects and work such as the European Healtgrain projects (www.healthgrain.org) seeks to identify the specific chemical entities in bran and germ that drive the benefit. Careful consideration of the evidence for a significant overall benefit of fibre and wholegrain is needed should we consider moving to more refined (lower bran) flours to reduce acrylamide. Further work such as that reported in table 3

#### **Food Additives and Contaminants**

demonstrates that unrefined flour does not invariably lead to a higher acrylamide concentration. Statutory (Statutory Instrument (SI 1998)) or additional fortification of flours with sodium chloride (FEI / BLL 2005), divalent metal ions (Hamlet et al. 2005b) and the replacement of ammonium raising agents by sodium raising agents (Amrein et al., 2004) have been beneficial in reducing acrylamide in some bakery products. For example, figure 7 shows the effect of divalent metal ion additions on acrylamide generation in wheat bread doughs. However, these metals are also important micronutrients and the impact on nutrition from increasing e.g. calcium levels to reduce acrylamide formation will need careful consideration.

## [insert figure 7 about here]

Impact on Maillard reaction products (MRP).

In addition to the colours, tastes, and odours desired by producers and consumers of cereal products alike, other positive effects such as antioxidant activity (AOA) have also been attributed to MRPs. Some of these MRPs have beneficial effects on human health (Lindenmeier et al. 2002, Nicoli et al. 1997, Yen et al. 2005) as well as contributing to the shelf life of cooked products (Manzocco et al. 2000). Consequently strategies to reduce acrylamide formation by temperature and recipe modifications e.g. limiting reducing sugars, can impact significantly on AOA (Suma et al. 2006).

Future outlook. Our objective should be to reduce acrylamide without compromising the safety (toxicological), quality (organoleptic properties) and nutritional aspects of cereal products and to achieve this, it will be necessary to engage experts from all these areas.

24 Agronomic factors

26 One promising approach to reduce acrylamide in cereals products is to reduce the 27 amount of asparagine that can react with reducing sugars. While investigations into the use 28 of the enzyme asparaginase have shown a good potential for this purpose in some cereal

# **Food Additives and Contaminants**

products, little is known about the factors that affect the natural variations in asparagine levels, both within and between cereal cultivars (Hamlet et al. 2005a). As we approach the fifth crop year since the acrylamide issue, asparagine data for varieties of wheat, mill fractions and other grains is still sparse.

Future outlook. More analytical effort is required to understand the apparent seasonal variation in asparagine, the effect of milling interactions and the impact of environmental factors on asparagine levels. There is a need to develop low asparagine cereal varieties that retain the desired yield, milling and baking characteristics. Consequently, breeding programs are needed, including the application of marker assisted breeding, which, in some markets, will raise an interesting debate concerning acrylamide and genetically modified organisms. An early dialogue with all crop breeders in conjunction with DG Agriculture should also be established to ensure that accidental increases in asparagine levels do not result from current breeding programmes.

16 Recipe factors

18 • Yeast.

Bakers yeast (*Saccharomyces cerevisciae*) can selectively consume asparagine and trials with model breads have shown reductions of up to 80% for a proof time of 60 min (Hamlet et al. 2005b). Investigations with yeast variants have shown that: a) asparagine consumption is proportional to yeast addition level; and b) the rate of consumption of asparagine is equivalent for both yeast low and high gassing yeasts (see figure 8). Consequently it should be possible to optimise for both yeast gassing and asparagine reduction and this behaviour should be explored further with yeast manufacturers.

[insert figure 8 about here]

Asparaginase.

Removal of asparagine by the degradation of the amide moiety can be accomplished by the use of the enzyme asparaginase, which catalyses the hydrolysis of Asn to asparatic acid . In fact, L-asparaginase is widely used for the treatment of leukaemia (Friedman et al. 2003) and its therapeutic basis exploits the greater dependence of the malignant cells on an exogenous source of Asn compared to normal cells. Zyzac et al. (2003) demonstrated that asparaginase pre-treatment of a potato product could produce an Asn reduction of 88%, and a corresponding acrylamide reduction of greater that 99% in the cooked material. Although laboratory trials have been encouraging for bakery products, commercial scale trials are required to demonstrate the effectiveness of asparaginases, particularly in low moisture products such as biscuits types. Since one of the known minor side effects of clinical asparaginase treatment is allergenicity, an evaluation of the safety of treated foods will be required. Commercial food grade asparaginases are expected to be available shortly although regulatory approvals may be prolonged. When and if it is accepted there is a good reason to believe that the enzyme could allow "standard" recipes to be used so that the sensory quality of the food is unchanged. Process factors: From laboratory trials to commercial production. Ways to reduce acrylamide are often demonstrated on a laboratory scale, but they also need to be feasible in a commercial environment. Sadd and Hamlet (2005) demonstrated that acrylamide formation is very sensitive to small changes in moisture, particularly at the lower range of moisture contents. Furthermore, changes to mitigate for acrylamide e.g. increasing moisture and decreasing temperature were also favourable for reducing other processing contaminants such as a 3-MCPD (figure 9). Although optimisation of moisture control can achieve a 15-20 % reduction in acrylamide in laboratory trials, this does not necessarily carry over into an industrial production environment where commercial ovens may not have the necessary degree of control.

# **Food Additives and Contaminants**

Although yeast has the potential to reduce asparagine in fermented dough, trials have shown that this does not necessarily equate to less acrylamide in the cooked product. When the yeast-fermented doughs were baked to generate acrylamide the corresponding reduction in acrylamide was less than expected due to the release of fructose by yeast early in the fermentation cycle (Hamlet et al. 2005a). Furthermore the addition of bakery fat also reduced the effectiveness of asparagine removal by yeast (Hamlet et al. 2005b) indicating that this application may not be effective in high fat products such as biscuits. Dough is complex and dynamic system and further work will be required to understand and optimise processes to minimise acrylamide.

[insert figure 9 about here]

#### 20 11 22 12

# 12 Conclusions

There are a limited number of successes for particular products. They are achieved in the areas of recipe and processing. There are some promising leads for future, for example asparaginase. We need more involvement of agriculture not only in hope of developing crops, but also to avoid steps backward from the crops (asparagine is going up and down). Involvement of experts in nutrition could help assure mitigation steps would not cause an inverse negative effect in diet. Finally, we need a mechanism to assure that mitigation of acrylamide does not enhance other process contaminants.

Cereal foods represent a very large and diverse range of raw materials and processes and it
 is likely that each product / technology will require individual optimisation.

While we await the conclusions from further toxicological studies it is important that the cereals sector continues to take the issue of acrylamide seriously and proactively investigates how to reduce acrylamide in affected products. Regardless of the acrylamide issue, cereals play an important role in the diet. In the meantime, the general advice to consumers should be to continue to eat a varied diet composed of foods from many sources and with moderate consumption of fried and fatty foods.

1		
2 3	1	References
4 5	2	Amrein, T. M., Schonbachler, B., Escher, F., and Amado, R., 2004, Acrylamide in
6	3	gingerbread: critical factors for formation and possible ways for reduction. Journal of
7 8	4	Agricultural and Food Chemistry. 52, 4282-4288.
9 10	5	Biedermann, M., and Grob, K., 2003, Model studies on acrylamide formation in potato,
11 12	6	wheat flour and corn starch; ways to reduce acrylamide contents in bakery ware.
13	7	Mitteilungen Gebiete Lebensmittel Hygiene, 94, 406-422.
14 15	8	Bråthen, E., Kita, A., Knutsen, S. H., and Wicklund, T., 2005, Addition of glycine reduces the
16 17	9	content of acrylamide in cereal and potato products. Journal of Agricultural and Food
18 19	10	Chemistry, 53, 3259-3264.
20 21	11	Chamberlain, N., Collins, T. H., and Elton, G. A. H., 1962, The Chorleywood bread process.
22	12	Bakers Digest, 36, 52.
23 24	13	CIAA, 2004, Acrylamide status report December 2004: a summary of the efforts and
25 26	14	progress achieved to date by the European Food and Drink Industry (CIAA) in
27 28	15	lowering levels of acrylamide in food. Brussels: Confederation of the food and drink
29 30	16	industries of the EU (CIAA).
31	17	CIAA, 2005, The CIAA acrylamide toolbox. Brussels: Confederation of the food and drink
32 33	18	industries of the EU (CIAA).
34 35	19	CIAA, 2006a, The CIAA acrylamide toolbox. Brussels: Confederation of the food and drink
36 37	20	industries of the EU (CIAA).
38 39	21	CIAA 2006b, The CIAA acrylamide toolbox for the reduction of acrylamide in biscuits,
40	22	crackers & crispbreads. Brussels: Confederation of the food and drink industries of
41 42	23	the EU (CIAA).
43 44	24	Claus, A., Carle, R., and Schieber, A., 2006, Reducing acrylamide in bakery products. New
45 46	25	Food, 2, 10-14.
47 48	26	Corradini, M.G., Peleg, M., 2006, Linear and non-linear kinetics in the synthesis and
49	27	degradation of acrylamide in foods and model systems. Crit. Rev. Food Science. And
50 51	28	Nutrition., 46 (6): 489-517.
52 53		
54 55		22
56 57		
58		
59 60		

Page 23 of 43

# **Food Additives and Contaminants**

1		
2 3	1	Davies, C.G.A., and Wedzicha, B.L., 1994, Ascorbic acid browning: the incorporation of $C_1$
4	2	from ascorbic acid into melanoidins. Food Chemistry, 49, 165-167.
5 6	3	Elmore, J. S., Koutsidis, G., Dodson, A. T., Mottram, D. S., and Wedzicha, B. L., 2005,
7 8	4	Measurement of acrylamide and its precursors in potato, wheat, and rye model
9 10	5	systems. Journal of Agricultural and Food Chemistry, 53, 1286-1293.
11 12	6	FEI / BLL, 2005, Development of new technologies to minimise acrylamide in food. Report
13	7	(AiF-FV 108 ZBG) prepared by the Research Association of the German Food
14 15	8	Industry (FEI) and the German Federation of Food Law (BLL). Bonn, Germany: FEI /
16 17	9	BLL.
18 19	10	Food Standards Agency, 2005, Analysis of total diet study samples for acrylamide number
20 21	11	Food Surveillance Information Sheet No. 71/05, January 2005. Available at:
22	12	http://www.food.gov.uk/multimedia/pdfs/fsis712005.pdf [accessed October 2006].
23 24	13	Frederickson H., Tallving, J., Rosén, J., and Åman, P., 2004, Frementation reduces free
25 26	14	asparagine in dough and acrylamid content in bread. Cereal Chemistry, 81 (5), 650-
27 28	15	653.
29 30	16	Friedman, M., 2003, Chemistry, biochemistry, and safety of acrylamide: a review, Journal of
31 32	17	Agricultural and Food Chemistry, 51, 4504-4526.
33	18	Graf , M., Amrein, T.M., Graf, S., Szalay, R., Escher, F., and Amadò, R. 2006. Reducing the
34 35	19	acrylamide content of a semi-finished biscuit on industrial scale., LWT Food Science
36 37	20	and Technology , 39, 724-228.
38 39	21	Hamlet, C. G., and Sadd, P. A., 2003, Acrylamide generation in bread and toast. Report No
40 41	22	C005 compiled for the Federation of Bakers. High Wycombe, UK: RHM Technology.
42	23	Hamlet, C. G., Sadd, P. A., and Gray, D. A., 2004, Generation of monochloropropanediols
43 44	24	(MCPDs) in model dough systems. 1. Leavened doughs. Journal of Agricultural and
45 46	25	Food Chemistry, 52, 2059-2066.
47 48	26	Hamlet, C. G., Sadd, P. A., and Liang, L., 2005a, Wheat variation, proving and acrylamide
49 50	27	formation in bread. In: R. E. Poms and S. P. Cauvain, eds., Cereals – the future
51	28	challenge, ICC conference, 3-6 July 2005. Vienna: ICC, p. 87.
52 53		
54 55		23
56 57		
58 59		
60		

# **Food Additives and Contaminants**

1		
2 3	1	Hamlet, C. G., Baxter, D. E., Sadd, P. A., Slaiding, I., Liang, L., Muller, R., Jayaratne, S. M.,
4 5	2	and Booer, C., 2005b, Exploiting process factors to reduce acrylamide in cereal-
6	3	based foods: project codes C03032 and C03026. Report No C014 prepared for the
7 8	4	UK Food Standards Agency. High Wycombe, UK: RHM Technology.
9 10	5	Hamlet, C. G., and Sadd, P. A., 2005c, Effects of yeast stress and pH on 3-MCPD producing
11 12	6	reactions in model dough systems. Food Additives and Contaminants, 22, 616-623.
13	7	Hamlet, C. G., Jayaratne, S. M., and Morrison, C., 2006, Processing contaminants in bread
14 15	8	from bread making machines. Report No C03020 compiled for the UK Food
16 17	9	Standards Agency. High Wycombe, UK: RHM Technology.
18 19	10	Konings, E.J.M., Baars, A.J., van Klaveren, J.D., Spanjer, M.C., Rensen, P.M., Hiemstra, M.,
20 21	11	van Kooij, J.A., and Peters, P.W., 2003, Acrylamide exposure from foods of the
22	12	Dutch population and an assessment of the gonsequent risk. Food and Chemical
23 24	13	Toxicology, 41, 1569-1576.
25 26	14	Levine, R. A., and Smith, R. E., 2005, Sources of variablity of acrylamide levels in Cracker
27 28	15	Model. Journal of Agricultural and Food Chemistry, 53, 4410-4416.
29 30	16	Lindenmeier, M., Faist, V., and Hofmann, T., 2002, Structural and functional
31 32	17	characterization of pronyl-lysine, a novel protein modification in bread crust
33	18	melanoidins showing in vitro antioxidative and phase I/II enzyme. Journal of
34 35	19	Agricultural and Food Chemistry, 50, 6997-7006.
36 37	20	Lineback, D., Wenzl, T., Ostermann O.P., de la Call, B., Anklam, E., and Taeymans, D.,
38 39	21	2005, Overview of acrylamide monitoring databases. Journal of AOAC International,
40 41	22	88, 1, 246-252.
42	23	Low, M.Y., Koutsidis, G., Parker, J.K., Elmore, J.S., Dodson, A.T., and Mottram, D.S., 2006,
43 44	24	Effect of citric acid and glycine addition on acrylamide and flavor in a potato model
45 46	25	system. Journal of Agricultural and Food Chemistry, 54, 5976-5983.
47 48	26	Manzocco, I., Calligaris, S., Mastrocola, D., Nicoli, M. C., and Lerici, C. R., 2000, Review of
49 50	27	non-enzymatic browning and antioxidant capacity in processed foods. Trends in
51	28	Food Science and Technology, 11, 340-346.
52 53		24
54 55		24

http://mc.manuscriptcentral.com/tfac Email: fac@tandf.co.uk

Page 25 of 43

1		
2 3	1	Mustafa, A., Andersson, R., Rosén, J., Kamal-Eldin, A., and Åman, P., 2005, Factors
4	2	influencing acrylamide content in rye crispbread. Journal of Agricultural and Food
5 6	3	Chemistry, 53, 5985-5989.
7 8	4	Muttucumaru, N., Halford, N. G., Elmore, J. S., Dodson, A. T., Parry, M., Shewry, P. R., and
9 10	5	Mottram, D. S., 2006, Formation of high levels of acrylamide during the processing of flour
11 12	6	derived from sulfate-deprived wheat. Journal of Agricultural and Food Chemistry, 54, 8951-
13	7	8955.
14 15	8	Nicoli, C., Anesa, M., Parpinel, M. T., Franceschi, S., and Lerici, C. R., 1997, Loss and/or
16 17	9	formation of antioxidants during food processing and storage. Cancer Letters, 114,
18 19	10	71-74.
20 21	11	Pereira, M., O'Reilly, E., Augustsson, K., Fraser, G.E., Goldbourt, U., Heitmann, B.L.,
22	12	Hallmans, G., Knekt, P., Liu, S., Pietinen P., Spiegelman, D., Stevens, J., Virtamo, J.,
23 24	13	Willitt, W.C., and Ascherio, A.,, Dietary fiber and risk of coronarry heart dissease: a
25 26	14	pooled analysis of cohort studies, 2004, Archives Inetrnal Medicine, 164, 370-376.
27 28	15	Sadd, P. A., and Hamlet, C. G., 2005, The formation of acrylamide in UK cereal products.
29 30	16	In: M. Friedman and D. S. Mottram, eds., Chemistry and Safety of Acrylamide in
31	17	Food. New York: Springer, vol. 561, pp. 415-430.
32 33	18	SANCO, 2006, Summary record of the Standing Committee on the Food Chain and animal
34 35	19	health held in Brussels on 23 June 2006, section toxicological safety of the food
36 37	20	chain – D.1(06)D/411990. Brussels: DG SANCO.
38 39	21	Slavin , J., 2004, Whole grain and human health. Nutrition Research Reviews, 19, 99-110.
40	22	Springer, M., Fischer, T., Lehrack, A., and Freund, W., 2003, Development of acrylamide in
41 42	23	baked products. Getride. 57, 274-278.
43 44	24	Stadler, R. H., and Scholz, G., 2004, Acrylamide: an update on current knowledge in
45 46	25	analysis, levels in food, mechanisms of formation, and potential strategies of control.
47 48	26	Nutrition Reviews, 62 (12), 449-467.
49	27	Stadler, R. H., 2005, Acrylamide formation in different foods and potential strategies for
50 51	28	reduction. Advances in Experimental Medicine and Biology, 561, 157-69.
52 53		
54 55		25
56 57		
58		
59 60		

1		
2 3	1	Statutory Instrument, 1998, The bread and flour regulations SI 1998/1411998. London: the
4 5	2	Stationery Office.
6	3	Summa, C., Wenzl, T., Brohee, M., De La Calle, B., and Anklam, E., 2006, Investigation of
7 8	4	the correlation of the acrylamide contant and the antioxidant activity of model
9 10	5	cookies. Journal of Agricultural and Food Chemistry, 54, 853-859.
11	6	Surdyk, N., Rosén, J., Andersson, R., and Åman, P., 2004, Effects of asparagine, fructose,
12 13	7	and baking conditions on acrylamide content in yeast-leavened wheat bread. Journal
14 15	8	of Agricultural and Food Chemistry, 52, 2047-2051.
16 17	9	Taeymans, D., Wood, J., Ashby, P., Blank, I., Studer, A., Stadler, R., Gondé, P., Eijck, P.,
18	10	Lalljie, S., Lingnert, H., Lindblom, M., Matissek, R., Müller, D., Tallmadge, D.,
19 20	11	O'brien, J., Thompson, S., Silvani, D., and Whitmore, T., 2004, A Review of
21 22	12	Acrylamide: An Industry Perspective on Research, Analysis, Formation, and Control.
23 24	13	Critical Reviews in Food Science and Nutrition, 44, 323-347.
25 26	14	Vass, M., Amrein, T. M., Schönbächler, B., Esher, F., and Amadòm R., 2004, Ways to
27	15	reduce the acrylamide formation in Cracker Products. Czech Journal of Food
28 29	16	Science, 22, 19-21.
30 31	17	Wedzicha, B.L., Mottram, D.S., Elmore, J.S., Koutsidis, G, Dodson, A.T., 2005, Kinitic
32 33	18	models as a route to control acrylamide formation in food. Advances in Experimental
34	19	. Medcine and. Biology., 561: 235-53.
35 36	20	Yen, W. J., Wang, B. S., Chang, L. W., and Duh, P. D., 2005, Antioxidant properties of
37 38	20	roasted coffee samples. Journal of Agricultural and Food Chemistry, 53, 2658-2663.
39 40	21	Toasted conce samples, Journal of Agricultural and Food Chemistry, 35, 2000-2003.
41 42		
43		
44 45		
46 47		
48 49		
50		
51 52		
53 54		26
55 56		
57 58		
59		
60		

# **Food Additives and Contaminants**

# Tables

Table 1: The effect of the seasons on acrylamide levels of two breakfast cereals made by different processes but using the same wheat supply. Application of the t-test to the pooled data confirms that 2004 is different from 2003 and 2005 (P<0.05).

Mean Acry	lamide Levels in µ	ug/kg ± 95% CI	
Year of Harvest	A	В	
2003	117 ± 24 (n = 4)	212 ± 21 (n = 4)	
2004	85 ± 22 (n = 5)	145 ± 47 (n = 5)	
2005	145 ± 33 (n = 6)	253 ± 71 (n = 6)	
			27

able 2. Monitoring	g results of acrylamide in	Dutch spiced cake a	available on the Dutch
arket.			
Year	Number of samples	Acrylamide µg kg-1 Mean	Acrylamide µg kg-1 Range
2002 2003	13 10	1018 796	260-1410 300-1480
2006	15	353	271-521
			20
			28

# **Food Additives and Contaminants**

Table 3. Effect of adding wholegrain to recipes. The number analysed refers to the number of trials with distinct batches of raw materials. (The results for breakfast cereal are from trials made by Cereal Partners Worldwide. Those for biscuit were provided by a biscuit manufacturer).

VVI	olegrain %	Acrylamide ug kg⁻¹	Standard deviation ug kg <sup>-1</sup>	Number analysed
Cereal 1	0	121	24	8
Cereal 1	25	114	25	7
Cereal 2	0	69	1	5
Cereal 2	12	44	7	6
Biscuit	-	75 - 302		4
Biscuit	+	1144 - 1275		4

Table 4 Summary of major papers on mitigation of acrylamide (AA) in cereals and cereal products since 2004.

Application	Outcome	Reference
Recipe for crackers	Asparaginase decreased AA by 70%.	Amrein et al. 2004
	Replacement of ammonium carbonate by sodium hydrogencarbonate and reducing	
	sugars by sucrose decreased AA with 80%. Decreasing free asparagine and reducing	
	sugars in ingredients + lower temperature during baking decreased AA by 50%.	
Acrylamide in model	Water management may be key factor in controlling levels in foods.	Sadd and Hamlet, 2005
systems		Ciessarová et al. 2006
Acrylamide in cracker	Use of NaHCO <sub>3</sub> eliminated acrylamide. To lesser extent, NH <sub>4</sub> HCO <sub>3</sub> , cysteine, sodium	Levine et al. 2005
model	bisulfite and ascorbate enhanced elimination. Some ingredients: citric acid, ferulic acid,	
	and NaCl were found to decrease AA produced but had no effect on elimination.	
Fermentation of dough	Reduction of free asparagine (asn) in dough by (longer) fermentation time resulted in	Fredriksson et al. 2004
	breads with reduced AA.	Hamlet et al. 2005a
AA in yeast-leavened	Added asn increased content of AA, while added fructose did not influenced content.	Surdyk et al. 2004
wheat bread	Temperature and baking time increased AA content in crust. Added asn did not influence	
	colour.	

Table 4 Continued...

AA was proportional to added asn. Asn variation was measured in eight cultivars:	Hamlet et al. 2005a
asn was as variable within as between. Sugars showed less variation and fructose	
had the most impact on acrylamide. Yeast fermentation decreased asn & hence AA,	
but the effect was offset by increased fructose release by yeast.	
Ammonium hydrogencarbonate enhanced AA formation. Use of hydrogencarbonate	Amrein et al. 2004
reduced AA formation by>60%. Free asn was limiting factor, but AA can also be	
lowered by replacing reducing sugars by sucrose.	
Review of occurrence of AA in bakery products and recommendations for minimizing	Claus et al. 2006
levels including agronomical, recipe and processing parameters.	
Baking time and temperature increased AA. Added asn had significant effect on	Mustafa et al 2005
formation of AA, but fructose didn't. Added oat-bran with high content of mixed-	
linkage ß-glucan did not influence the AA content in breads.	
AA formation maximized between 25-30 min of cooking, followed by a slow linear	Elmore et al. 2005
reduction.	
Mitigation in industry-scale based on the optimization of baking agent, reducing	Graf et al. 2006
sugars, and organic acid is feasible and compliant to high-quality standards.	
Addition of glycine to dough resulted in 50->90% AA reduction in bread crusts. In flat	Bråthen et al. 2005
breads, reduction varied between 60 and >95%.	
	<ul> <li>had the most impact on acrylamide. Yeast fermentation decreased asn &amp; hence AA, but the effect was offset by increased fructose release by yeast.</li> <li>Ammonium hydrogencarbonate enhanced AA formation. Use of hydrogencarbonate reduced AA formation by&gt;60%. Free asn was limiting factor, but AA can also be lowered by replacing reducing sugars by sucrose.</li> <li>Review of occurrence of AA in bakery products and recommendations for minimizing levels including agronomical, recipe and processing parameters.</li> <li>Baking time and temperature increased AA. Added asn had significant effect on formation of AA, but fructose didn't. Added oat-bran with high content of mixed-linkage ß-glucan did not influence the AA content in breads.</li> <li>AA formation maximized between 25-30 min of cooking, followed by a slow linear reduction.</li> <li>Mitigation in industry-scale based on the optimization of baking agent, reducing sugars, and organic acid is feasible and compliant to high-quality standards.</li> <li>Addition of glycine to dough resulted in 50-&gt;90% AA reduction in bread crusts. In flat</li> </ul>

## Figure captions

Figure 1. Minimum reaction scheme used to model acrylamide formation a bakery products (adapted from Sadd and Hamlet 2005; Wedzicha et al. 2005) Figure 2. The effect of recipe changes on the acrylamide content of wheat crackers

Figure 3. The effect of glycine on acrylamide formation. (Lagrange J. and Vickers C of Cereal Partners Worldwide)

Figure 4. The acrylamide content of breakfast cereal made to a common recipe and process but with different grains. (The experiments were made by Besson A. and Byrne S. in trials by Cereal Partners Worldwide).

Figure 5. The influence of oven temperature on formation of acrylamide in a baked cereal product. Points in red indicate that the product tasted raw; in blue that the baked taste was acceptable. (The experiments were made by Cereal Partners Worldwide in conjunction with Thistle Consulting and Prof. D. Mottram of the Department of Food Science ar Reading University).


Figure 6. Effects of initial dough pH on acrylamide and 3-MCPD generation in wheat bread doughs.

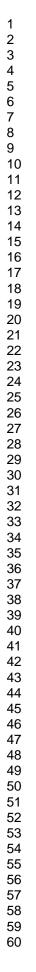
Figure 7. Effect of divalent metal ion additions on acrylamide generated in wheat bread doughs.


Figure 8. Effects of high (control) and low gassing rate bakers yeasts on asn levels in yeasted wheat bread doughs.

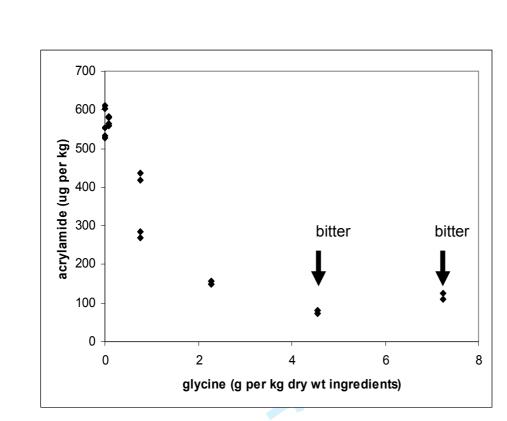
Figure 9. Effects of moisture and temperature on acrylamide (solid contours) and 3-MCPD (dashed contours) generated in wheat doughs. Data from: Sadd and Hamlet 2005; Hamlet et al.2004.















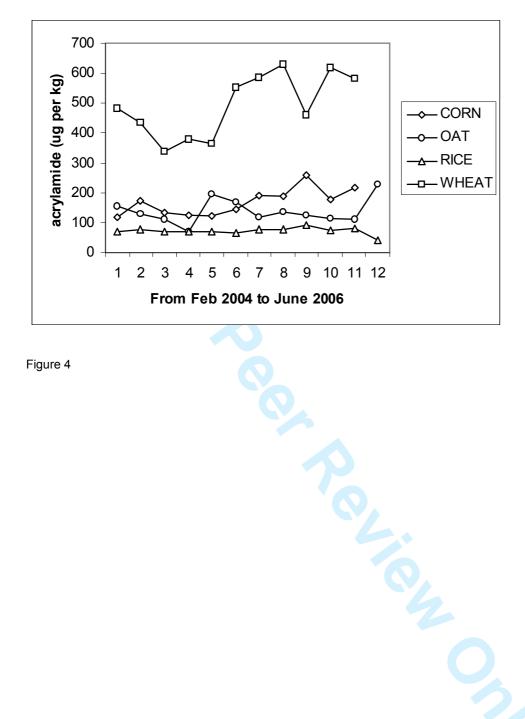


Figure 4

For Peer Review Only

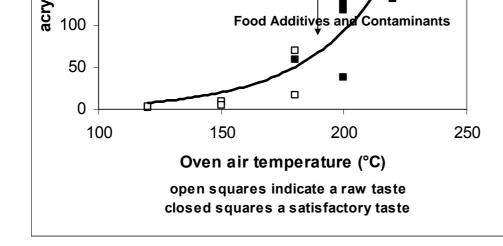
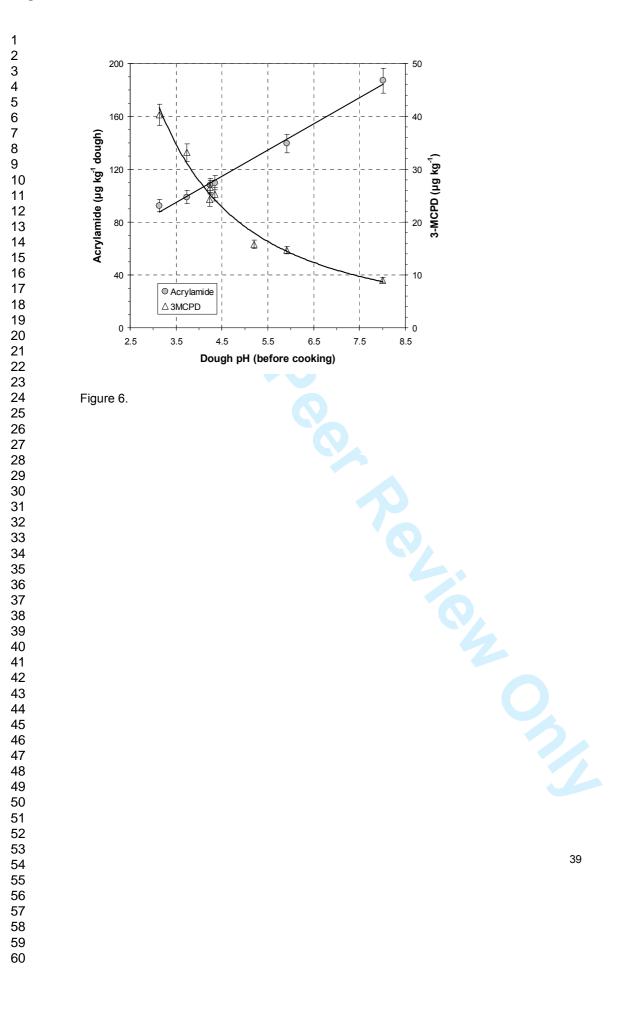
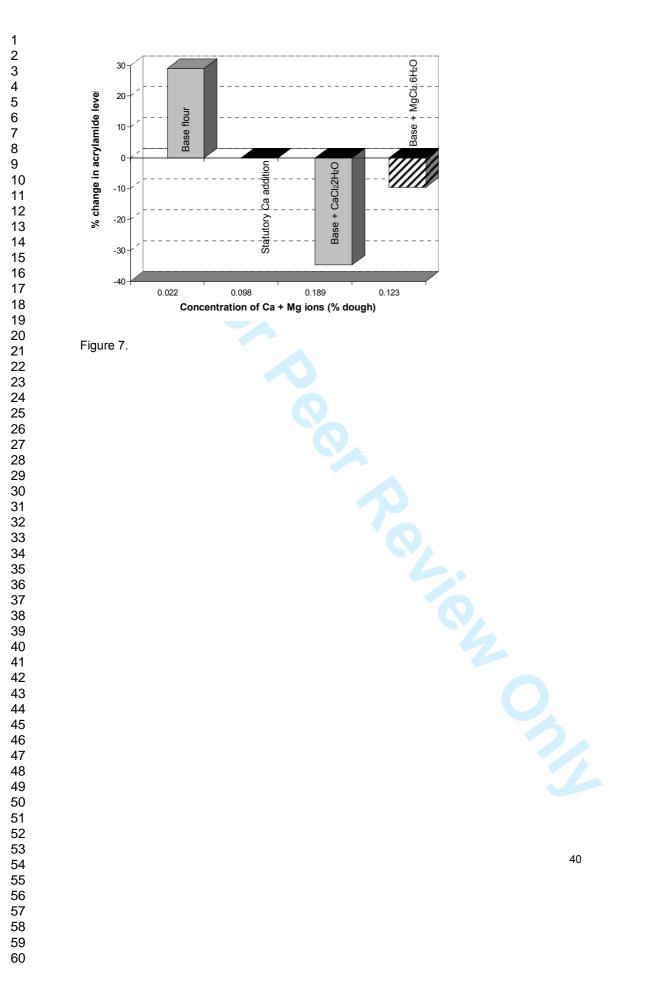
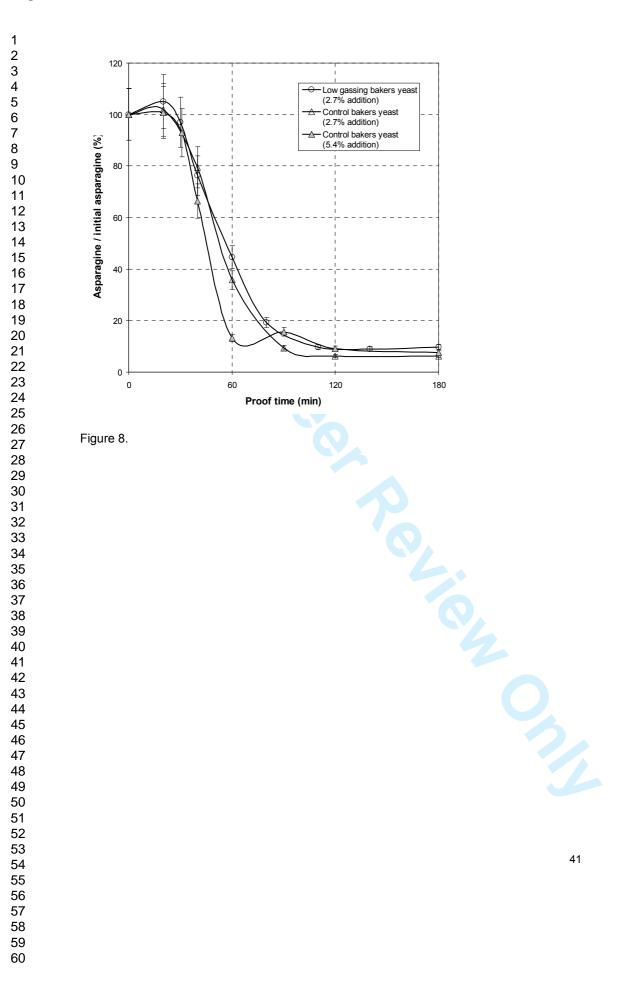


Figure 5.







for peer periew only

