

# Impact and tensile properties of PLA/Cordenka and PLA/flax composites

Benjamin Bax, Jörg Müssig

#### ▶ To cite this version:

Benjamin Bax, Jörg Müssig. Impact and tensile properties of PLA/Cordenka and PLA/flax composites. Composites Science and Technology, 2009, 68 (7-8), pp.1601. 10.1016/j.compscitech.2008.01.004 . hal-00575241

### HAL Id: hal-00575241 https://hal.science/hal-00575241

Submitted on 10 Mar 2011

**HAL** is a multi-disciplinary open access archive for the deposit and dissemination of scientific research documents, whether they are published or not. The documents may come from teaching and research institutions in France or abroad, or from public or private research centers. L'archive ouverte pluridisciplinaire **HAL**, est destinée au dépôt et à la diffusion de documents scientifiques de niveau recherche, publiés ou non, émanant des établissements d'enseignement et de recherche français ou étrangers, des laboratoires publics ou privés.

#### Accepted Manuscript

Impact and tensile properties of PLA/Cordenka and PLA/flax composites

Benjamin Bax, Jörg Müssig

 PII:
 S0266-3538(08)00016-X

 DOI:
 10.1016/j.compscitech.2008.01.004

 Reference:
 CSTE 3941

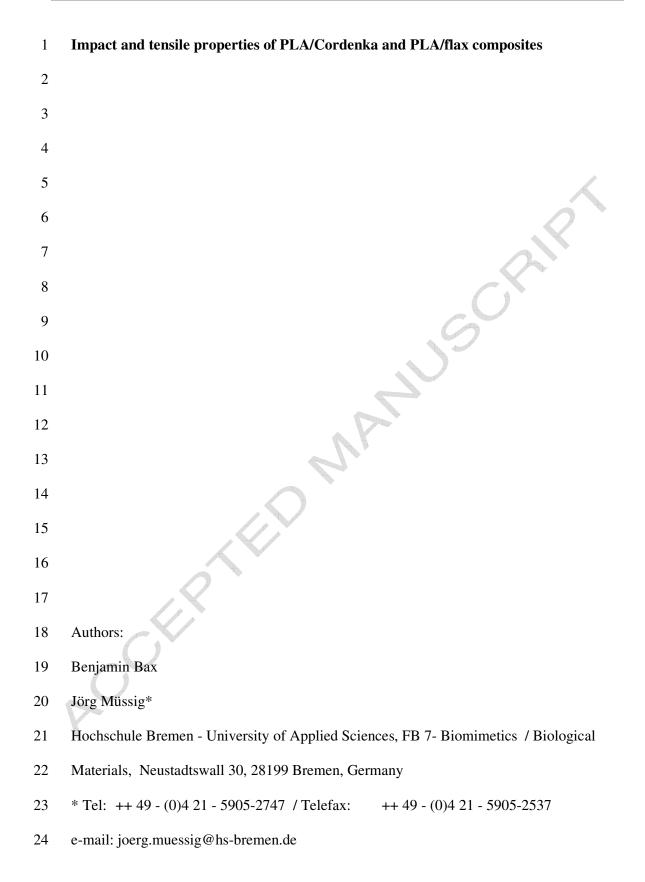
To appear in: Composites Science and Technology

Received Date:18 May 2007Revised Date:9 January 2008Accepted Date:13 January 2008



Please cite this article as: Bax, B., Müssig, J., Impact and tensile properties of PLA/Cordenka and PLA/flax composites, *Composites Science and Technology* (2008), doi: 10.1016/j.compscitech.2008.01.004

This is a PDF file of an unedited manuscript that has been accepted for publication. As a service to our customers we are providing this early version of the manuscript. The manuscript will undergo copyediting, typesetting, and review of the resulting proof before it is published in its final form. Please note that during the production process errors may be discovered which could affect the content, and all legal disclaimers that apply to the journal pertain.



1 2 Abstract 3 The interest for biodegradable polymers and natural fibre reinforced polymers has 4 recently grown because of increasing environmental concerns. But the impact properties 5 of bast fibres reinforced polymers cannot reach the levels of traditional fibre reinforced 6 polymers. 7 PLA (polylactic acid) was reinforced with Cordenka rayon fibres and flax fibres, 8 respectively. The mechanical properties of these composites which are examples for 9 completely biodegradable composites were tested and compared. The samples were 10 produced using injection moulding. The highest impact strength  $(72 \text{ kJ/m}^2)$  and tensile 11 strength (58 MPa) were found for Cordenka reinforced PLA at a fibre-mass proportion 12 of 30%. The highest Young's modulus (6.31 GPa) was found for the composite made of 13 PLA and flax. A poor adhesion between the matrix and the fibres was shown for both 14 composites using SEM. The promising impact properties of the presented 15 PLA/Cordenka composites show their potential as an alternative to traditional 16 composites. 17 18 Keywords: A. Short-fibre composites; B. Impact behaviour; D. Scanning electron 19 microscopy (SEM); E. Injection moulding; Natural fibre 20 21 22 23

1

#### 2 Introduction

3	The use of traditional composites made of glass, aramid or carbon fibre reinforced
4	plastics have recently been discussed critically because of increasing environmental
5	consciousness [1]. Thus, the recent research and development efforts have led to new
6	products based on natural resources. Some of these are biodegradable polymers like
7	PLA (polylactic acid), cellulose esters, polyhydoxyalkanoates and starch polymers.
8	Furthermore, natural fibre-reinforced polymers made with natural fibres like flax, hemp,
9	kenaf, jute or cotton fibres are important research and development (R&D)
10	achievements. Composites made of natural fibres and biopolymers are completely
11	biodegradable and are called "green composites" because of their environmentally
12	beneficial properties [2].
13	The lower price in manufacturing as well as the better performance of traditional,
14	petrochemical plastics compared to polymers based on natural resources are the
15	outcome of the R&D efforts of several decades, whereas only recently scientists have
16	been trying to improve biopolymers which came to public only a few years ago so that
17	they can become cheaper and more competitive [1]. Natural fibres as reinforcement for
18	petrochemical polymers like PP (polypropylene) have already been established in the
19	automotive industry [3]. Natural fibres themselves are fibre-reinforced structures in
20	which the cellulose content and the angle of microfibrils influence their mechanical
21	properties [4].
22	The only thermoplastic polymer based on natural resources which can be produced with
23	a capacity of over 140,000 tons per year is PLA. Because of this and because of its
24	properties it is one of the most promising biopolymers [5]. The low emission of

- 3 -

1	greenhouse gases and the low amount of energy used for PLA production are also
2	interesting factors [6]. Only its high price (1.80 - 4.00 Euro/kg) compared to the price of
3	petrochemical thermoplasts lowers its competitiveness [5]. But a decrease of the price is
4	expected with increasing demand and increasing R&D achievements in the next years
5	[7].
6	PLA is a thermoplast which can either be synthesised by condensation of lactic acid or
7	ring opening polymerisation of lactide which is the diester of lactic acid. Lactic acid is a
8	chiral organic acid which mainly occurs in the L-form. It is produced by fermentation of
9	dextrose which itself is gained from annually renewable resources like corn [8].
10	Mohanty et al. [1] give a good overview on the research on green composites up to the
11	year 2000. But PLA has become an important part of R&D in the recent years because
12	of the benefits listed above. Mechanical tests on natural fibre reinforced PLA have been
13	performed with different types of fibres like kenaf [9, 10], jute [11], flax [12] abaca
14	[13], hemp [7] and Cordenka rayon fibres [14].
15	Not much literature on the adhesion between the matrix and the fibres in "green
16	composites" has been published, although it determines their mechanical properties
17	significantly. Most publications are based on the interaction between fibres and
18	polyoelfins. It is known that natural fibres have a poor adhesion to hydrophobic
19	matrices like PP because of their hydrophilic nature [15]. Because of the hydrophilic
20	nature of PLA, Heinemann and Fritz assumed a better interaction between PLA and
21	natural fibres than between PP and natural fibres [5]. Nevertheless, Oksman et al. found
22	long fibre pull-outs and clean fibre surfaces in the fracture surface of the PLA/flax fibre
23	composite which proves a poor adhesion between the fibres and the matrix [12].

1	The insufficient impact strength of biodegradable composites, which plays an important
2	practical role for example in housings of portable electronic devices, prevents a broader
3	field of application. Thus, this work deals with the mechanical properties of PLA/flax
4	and PLA/Cordenka (a rayon fibre that is usually used to reinforce tires) composites. The
5	testing methods are the Charpy impact test and the tensile test. A relation between the
6	fibre-mass proportion and the mechanical properties of the composites is analysed.
7	Furthermore, the fracture surfaces of the composites are investigated using SEM.
8	
9	Materials and methods
10	Materials
11	Polymer / Polylactide
12	NatureWorks <sup>TM</sup> PLA Polymer 6202D by the company Cargil Dow LLC was used as the
13	matrix material. This thermoplast has a density of 1.24 g/cm <sup>3</sup> , a melt temperature of
14	160-170 °C and a glass transition temperature of 60-65 °C. A tensile strength of 44.46
15	MPa, a Young's modulus of 3.11 GPa and an impact strength of 16.13 kJ/m <sup>2</sup> was
16	measured for this material in a former publication [7]. The used PLA was in fibre form.
17	Ingeo fibre type SLN2660D (company: Far Eastern Textile Ltd., Taipei, Taiwan) is a
18	medium denier (0.67 tex) round cross-section polylactic acid (PLA) staple fibre (64
19	mm) for nonwoven applications (strength 37 cN/tex; elongation at break 55 %) [19].
20	
21	Reinforcement Fibre / Flax (Linum usitastissimum L., Linacea)
22	Flax of the type Holstein flax HO-0401b, planted in 2003 was used. For this type the
23	fibre strength is 874 N/mm <sup>2</sup> (59.9 cN/tex), Young's modulus is 14583 N/mm <sup>2</sup> and the

24 strain is 6.6 %. Bundle width mean value is 31  $\mu m$  [20].

1	
2	Reinforcement Fibre / Cordenka
3	Cordenka 700 rayon fibres (company: Cordenka, Obernburg, Germany) was used as
4	reinforcement for the different composites. Fibres out of yarn type RT700 1840/1000
5	were used. In this connection RT700 specifies the type, 1840 the polyfil fineness in dtex
6	and 1000 the number of fibres in the yarn [21].
7	According to Ganster and Fink fineness of Cordenka fibre is 0.18 tex, strength is 56±4
8	cN/tex (833 N/mm <sup>2</sup> ), elongation is 13±2 %, and Young's modulus is 1300 cN/tex (20
9	GPa) [14].
10	
11	Composite production
12	Samples with three different fibre-mass proportions (10%, 20%, 30%) for the PLA/flax
13	composite and samples with four different proportions (10%, 20%, 30%, 40%) for the
14	PLA/Cordenka composite were produced. For each of these seven different composites,
15	seven tensile specimens according to DIN EN 61 and seven impact specimens according
16	to DIN EN ISO 179 were produced.
17	Multilayer webs with random in-plane reinforcement fibres were fabricated using a
18	carding machine. For this experiments a lab roller card (manufactured by Anton Guillot,
19	Aachen, Germany) with a working width of 30 cm was used. The rollers are clothed
20	with flexible card clothing. The produced multi layer webs have a web-weight of about
21	800 g/m <sup>2</sup> . According to NatureWorks PLA Polymer 6202D data sheet these webs were

- dried for 4 hours at 80°C before they were pressed with a hydraulic press by the
- 23 company Rucks Maschinenbau GmbH, Glauchau, Germany (type: KW 214.1). The
- 24 composites were pressed at a temperature of 170°C and at 18 MPa for 5 minutes. Pellets

1	were made of the resulting plates using a shredder. These pellets were dried again
2	before injection moulding under the conditions given above. A machine by the company
3	Battenfeld, Bad Oeynhausen, Germany (type: UNILOG 4000) was used for injection
4	moulding. The temperatures in the screw were set to 170°C, 175°C and 180°C; the
5	temperature in the injector was set to 180°C. A dwell pressure of 10 MPa was used for
6	all composites except for the composite with a fibre proportion of 40% for which a
7	pressure of 12 MPa was used.
8	
9	Mechanical testing
10	All mechanical tests took place at 50% relative humidity and 23 °C. The specimens had
11	been conditioned under the same circumstances for at least 24 hours before testing. The
12	cross sectional area of each specimen had been measured with a gauge at 3 locations
13	within the testing area before testing.
14	The Charpy impact strength of the composites was tested according to DIN EN ISO
15	179. A Thwing-Albert FRANK (Waldbüttelbrunn, Germany) testing machine (type
16	53302) with a pendulum of 4 J energy was used to measure the unnotched, rectangular
17	specimens (80 mm * 10 mm * 4mm). Seven specimens were tested for each material.
18	The tensile strength and the Young's modulus were determined according to DIN EN
19	61. A Zwick/Roell (Ulm, Germany) 250 kN test machine operated at a crosshead speed
20	of 10 mm/min was used for testing the dogbone-shaped specimens (testing area: 80 mm
21	* 10 mm * 4 mm; total length 150 mm). The strain of the samples was recorded by the
22	testing machine itself; no extensometer was used. The Young's modulus was calculated
23	within 50-600 N.

#### 1 <u>Scanning electron microscopy</u>

The fracture surfaces which emerged during mechanical testing were examined using a scanning electron microscope (SEM) type CS 24 from Obducat CamScan with an acceleration voltage of 20 kV. For each test series the specimen with an impact strength value closest to the average was chosen for microscopy. The specimens had been coated with platinum iridium over a span of six minutes.

7

#### 8 Results and Discussion

9 <u>Microscopy</u>

10 SEM images of the fracture surfaces of impact specimens can be seen in figures 1-3.

11 Pulled out fibres and the corresponding holes are visible in both composites.

12 Furthermore, it can be seen that the surfaces of the pulled out fibres are clean. Both

13 observations can also be found in the literature for the PLA/flax composite [12] and

14 suggest a poor adhesion between the fibres and the matrix. They are more distinct in the

15 case of the PLA/Cordenka composite: the fibre pull-outs are much longer and the fibre

16 surfaces are cleaner which indicates an even worse adhesion between PLA and

17 Cordenka than between PLA and flax.

18 There are gaps between the fibres and the PLA which could either occur because of

19 debonding during mechanical testing or because of poor approximation during

20 composite production. Either would also indicate a poor matrix/fibre adhesion.

As a comparison, the composite of flax fibres in a MAPP (maleic anhydride-grafted

22 polypropylene) matrix can be seen as an example for a good matrix/fibre adhesion: in

23 SEM images only very small fibre pull-outs which were coated with matrix material

24 were found [16].

1	Heinemann and Fritz [5] predicted a good adhesion between natural fibres and PLA
2	because of its hydrophilic nature. PLA has slightly polar oxygen atoms which could
3	form hydrogen bonds to the hydroxyl groups of the natural fibres. But because of the
4	results of this work and former works it can either be assumed that these hydrogen
5	bonds only have a small influence on the fibre/matrix adhesion or that an approximation
6	between the polar groups cannot occur during processing because of the
7	macromolecular structure of cellulose, hemicellulose and lignin which are the main
8	components of natural fibres.
9	The stronger adhesion between MAPP and natural fibres in comparison to PLA results
10	from additional covalent bonds between the maleic acid anhydride and the hydroxyle
11	groups of the natural fibres [17].
12	
13	Impact strength
13 14	Impact strength The results of the Charpy impact test are shown in table 1 and figure 4. All values are
14	The results of the Charpy impact test are shown in table 1 and figure 4. All values are
14 15	The results of the Charpy impact test are shown in table 1 and figure 4. All values are normally distributed ( $\alpha$ =5%, David-test). It is apparent that the impact strength of the
14 15 16	The results of the Charpy impact test are shown in table 1 and figure 4. All values are normally distributed ( $\alpha$ =5%, David-test). It is apparent that the impact strength of the PLA/flax composites increases with increasing fibre-mass proportion. But the highest
14 15 16 17	The results of the Charpy impact test are shown in table 1 and figure 4. All values are normally distributed ( $\alpha$ =5%, David-test). It is apparent that the impact strength of the PLA/flax composites increases with increasing fibre-mass proportion. But the highest value is still 31% lower than the value for pure PLA. This result converges well with the
14 15 16 17 18	The results of the Charpy impact test are shown in table 1 and figure 4. All values are normally distributed ( $\alpha$ =5%, David-test). It is apparent that the impact strength of the PLA/flax composites increases with increasing fibre-mass proportion. But the highest value is still 31% lower than the value for pure PLA. This result converges well with the result of Oksman <i>et al.</i> [12]. Small differences can be explained by the use of different
14 15 16 17 18 19	The results of the Charpy impact test are shown in table 1 and figure 4. All values are normally distributed ( $\alpha$ =5%, David-test). It is apparent that the impact strength of the PLA/flax composites increases with increasing fibre-mass proportion. But the highest value is still 31% lower than the value for pure PLA. This result converges well with the result of Oksman <i>et al.</i> [12]. Small differences can be explained by the use of different types of PLA and different ways of processing.
14 15 16 17 18 19 20	The results of the Charpy impact test are shown in table 1 and figure 4. All values are normally distributed ( $\alpha$ =5%, David-test). It is apparent that the impact strength of the PLA/flax composites increases with increasing fibre-mass proportion. But the highest value is still 31% lower than the value for pure PLA. This result converges well with the result of Oksman <i>et al.</i> [12]. Small differences can be explained by the use of different types of PLA and different ways of processing. The impact strength of Cordenka reinforced PLA increases significantly and reaches a
14 15 16 17 18 19 20 21	The results of the Charpy impact test are shown in table 1 and figure 4. All values are normally distributed ( $\alpha$ =5%, David-test). It is apparent that the impact strength of the PLA/flax composites increases with increasing fibre-mass proportion. But the highest value is still 31% lower than the value for pure PLA. This result converges well with the result of Oksman <i>et al.</i> [12]. Small differences can be explained by the use of different types of PLA and different ways of processing. The impact strength of Cordenka reinforced PLA increases significantly and reaches a maximum value of 72 kJ/m <sup>2</sup> at a fibre-mass-ratio of 30% which is approximately 4.5

1	As jute reinforcement, the use of flax fibres leads to a decrease of impact strength [11].
2	Kenaf can also improve the impact properties of PLA but a clear improvement can only
3	be reached by the use of aliphatic copolymers [10]. In a publication by Ganster and Fink
4	[14] the impact strength of a PLA/Cordenka composite with a fibre-mass proportion of
5	25% was examined with a value of approximately 70 kJ/m <sup><math>2</math></sup> .
6	Thus, the impact strength of the PLA/Cordenka composite is more promising than all
7	other biodegradable composites. It is even higher than the impact strength of flax
8	reinforced PP or MAPP whose impact strengths are approximately 30 kJ/m <sup>2</sup> [16] and
9	which are two of the most important natural fibre reinforced polymers in the automotive
10	industry [3].
11	
12	Debonding, pull-out and fracture of the fibres are the three mechanisms of energy
13	absorption during impact. It is assumed that the strain energy which is released by fibre
14	debonding and fracture is proportional to the debonded length. Consequently, a poor
15	adhesion between matrix and fibres leads to a higher energy absorption [18]. Thus, the
16	better fibre/matrix adhesion in the PLA/flax composite could be an explanation for the
17	worse impact strength compared to the PLA/Cordenka composite.
18	The decrease of impact strength between the fibre-mass proportions of $30\%$ and $40\%$ in
19	the PLA/Cordenka can be explained by comparing figure 2 and 3: there are many fibres
20	which are not completely surrounded by matrix material and are in contact with other
21	fibres. Consequently, less energy can be absorbed during debonding. Above a certain
22	fibre proportion, which is different for every composite, the mechanical properties
23	cannot be improved anymore. This point appears to be between $30\%$ and $40\%$ for this
24	composite.

#### 2 <u>Tensile properties</u>

3 The results of the tensile tests are shown in table 1 and figure 5 and 6. All values are 4 normally distributed except for the PLA/Cordenka composite with a fibre-mass 5 proportion of 10% ( $\alpha$ =5%, David-test). The specimens of the composite with a fibre-6 mass proportion of 40% did not fail in the testing area but in the area where they were 7 fixed to the testing machine and consequently can not be used for further discussion. 8 The Young's modulus as well as the tensile strength of both composites increase with 9 increasing fibre-mass proportion. The flax reinforcement leads to a better improvement 10 of the modulus while the Cordenka reinforcement leads to a better improvement of the 11 tensile strength. 12 The value of the tensile strength of flax reinforced PLA with a fibre-mass proportion of 13 30% (54.15 MPa) is very close to the value found in literature (53 MPa) but the 14 modulus (6.31 GPa) is smaller than the value found in the same publication (8.3 GPa) 15 [12]. To find out if this difference is due to the fact that no extensioneter was used in 16 this work, another experiment was done: the Young's moduli of six specimens of the 17 PLA/flax composite with a fibre proportion of 30% were measured using an Instron 18 extensometer. The average value (7.05 GPa; S.D.: 0.09 GPa) was slightly larger than 19 the one found in the first experiment. This leads to the assumption that the different 20 values between literature and experiments presented here are influenced by the way of 21 measuring. 22 The values for the Young's moduli of the PLA/Cordenka composite are close to those 23 found by Ganster and Fink [14]. But the tensile strength differs significantly to the one

24 found in literature. The tensile strength in that work is given by a value of

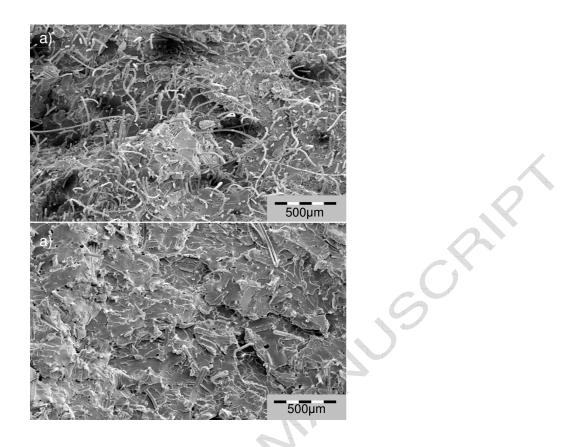
1	approximately 110 MPa while the highest value found in this work is only 57.7 MPa.
2	But the higher values for pure PLA in that work, which was around 70 MPa, has to be
3	taken under consideration when comparing the tensile strengths. It can generally be said
4	that it is hard to compare the values for the tensile strength of the different
5	biodegradable composites because the authors have found completely different values
6	for the pure PLA matrix which reach from values of 21 MPa [9] up to values above 110
7	MPa [13]. Nevertheless, the relative improvement caused by the reinforcement fibres
8	can be compared (table 2). The best improvements have been reached using jute fibres
9	[11] and kenaf fibres [9]. The Cordenka fibres in this work caused an increase in tensile
10	strength of 30%.
11	
11	
11	Conclusion
	<u>Conclusion</u> The composite made of PLA and Cordenka fibres shows promising mechanical
12	
12 13	The composite made of PLA and Cordenka fibres shows promising mechanical
12 13 14	The composite made of PLA and Cordenka fibres shows promising mechanical properties, especially impact properties (72 kJ/m <sup>2</sup> ). Possible fields of application could
12 13 14 15	The composite made of PLA and Cordenka fibres shows promising mechanical properties, especially impact properties (72 kJ/m <sup>2</sup> ). Possible fields of application could be the automotive or the electronic industry. But further research and development of
12 13 14 15 16	The composite made of PLA and Cordenka fibres shows promising mechanical properties, especially impact properties (72 kJ/m <sup>2</sup> ). Possible fields of application could be the automotive or the electronic industry. But further research and development of this composite is necessary. Optimised parameter for composite production, fibre length
12 13 14 15 16 17	The composite made of PLA and Cordenka fibres shows promising mechanical properties, especially impact properties (72 kJ/m <sup>2</sup> ). Possible fields of application could be the automotive or the electronic industry. But further research and development of this composite is necessary. Optimised parameter for composite production, fibre length and fibre proportion have to be found. Furthermore, exact tests on the moisture, thermal
12 13 14 15 16 17 18	The composite made of PLA and Cordenka fibres shows promising mechanical properties, especially impact properties (72 kJ/m <sup>2</sup> ). Possible fields of application could be the automotive or the electronic industry. But further research and development of this composite is necessary. Optimised parameter for composite production, fibre length and fibre proportion have to be found. Furthermore, exact tests on the moisture, thermal and chemical resistance have to be made. The ecological benefits must also be
12 13 14 15 16 17 18 19	The composite made of PLA and Cordenka fibres shows promising mechanical properties, especially impact properties (72 kJ/m <sup>2</sup> ). Possible fields of application could be the automotive or the electronic industry. But further research and development of this composite is necessary. Optimised parameter for composite production, fibre length and fibre proportion have to be found. Furthermore, exact tests on the moisture, thermal and chemical resistance have to be made. The ecological benefits must also be investigated in long time tests.

#### 1 Acknowledgments

2	This r	esearch was done at the Faserinstitut Bremen FIBRE e.V., Bremen, Germany. The
3	flax fi	bres were provided by Egon Heger from Hostein Flachs, Mielsdorf, Germany, the
4	Corde	nka fibres from Rudolf Einsiedel, Cordenka GmbH Obernburg, Germany and the
5	PLA	fibres from Georg Goedecke, NAFGO GmbH, Neerstedt, Germany. The support
6	from	Gevork Babaian and Tanja Slootmaker from the Faserinstitut Bremen FIBRE e.V.
7	during	g this research is also acknowledged.
8		
9		G
10	<u>Refer</u>	ences
11	[1]	Mohanty, AK, Misra M, Hinrichsen G. Biofibers, biodegradable polymers and
12		biocomposites: An overview. Macromolecular Materials and Engineering. 2000;
13		276/277: 1-24.
14	[2]	Mohanty AK, Misra M, Drzal LT, Selke SE, Harte BR, Hinrichsen G. Natural
15		Fibres, Biopolymers, and Biocomposites: An Introduction. In: Mohanty AK,
16		Misra M, Drzal LT, editors. Natural Fibres, Biopolymers and Biocomposites.
17		Boca Raton: CRC Press, 2005.
18	[3]	Karus M, Ortmann S, Vogt D. All Natural on the Inside? Natural fibres in
19		Automotive Interiors, Kunststoffe plast Europe 2005; 7: 1 – 3
20	[4]	Sanadi AR, Prasad SV, Rohatgi PK. Sunhemp fibre-reinforced polyester. Journal
21	Y	of Materials Science 1986; 21: 4299-4304
22	[5]	Heinemann M, Fritz H-G. Polylactid – Struktur, Eigenschaften und
23		Anwendungen. 19. Stuttgater Kunststoff-Kolloquium 2005.

1	[6]	Vink ETH, Rabago KR, Glassner DA, Grubner PR. Applications of life cycle
2		assessment to NatureWorks <sup>tm</sup> polylactide (PLA) production. Polymer
3		Degradation and Stability 2003; 80: 403-419
4	[7]	Müssig J. Formpressen mit PLA und Hanffasern. 4. N-FibreBase Kongress
5		Naturfaserverstärkte Kunststoffe (NFK) – Wood-Plastic-Composites (WPC) Bio
6		Kunststoffe, nova-Institut, Hürth, Germany, 2005.
7	[8]	Henton DE, Gruber P, Lunt J, Randall J. Polylactic Acid Technology. In:
8		Mohanty AK, Misra M, Drzal LT, editors. Natural Fibres, Biopolymers and
9		Biocomposites. Boca Raton: CRC Press, 2005.
10	[9]	Nishino T, Hirao K, Kotera M, Nakamae K, Inagaki H. Kenaf reinforced
11		biodegradable composite. Composites Science and technology 2003; 63: 1281-
12		1286.
13	[10]	Anonym. Complete mobile phone housing made of PLA. Bioplastics 2006; 1: 18-
14		19.
15	[11]	Plackett D, Andersen TL, Pedersen WB, Nielsen L. Biodegradable composites
16		based on L-polylactide and jute fibres. Composites Science and Technology
17		2003; 63: 1287-1296.
18	[12]	Oksman K, Skrifvars M, Selin JF. Natural fibres as reinforcement in polylactic
19		acid (PLA) composites. Composites Science and Technology 2003; 63: 1327-
20	5	1324
21	[13]	Shibata M, Ozawa K, Teramoto N, Yosomiya R, Takeishi H. Biocomposites
22		made from short abaca fibre and biodegradable Polyesters. Macromolecular
23		Materials and Engineering 2003; 208: 35-43.


1	[14]	Ganster J, Fink HP. Novel cellulose fibre reinforced thermoplastic materials.
2		Cellulose 2006; 13: 271-280.
3	[15]	Herrera Franco PJ, Valadez-González A. Fiber-Matrix Adhesion in Natural
4		Fiber Composites. In: Mohanty AK, Misra M, Drzal LT, editors. Natural Fibres,
5		Biopolymers and Biocomposites. Boca Raton: CRC Press, 2005.
6	[16]	Bos HL, Müssig J, van den Oever MJA. Mechanical properties of short-flaxfibre
7		reinforced compounds. Composites Part A: Applied Science and Manufacturing
8		2005; 37, 10: 1591-1604.
9	[17]	Lampke T. Beitrag zur Charakterisierung naturfaserverstärkter
10		Verbundwerkstoffe mit hochpolymerer Matrix. PhD Thesis, Technische
11		Universität Chemnitz, 2001.
12	[18]	Thomason JL, Vlug MA. Influence of fibre length and concentration on the
13		properties of glass fibre-reinforced polypropylene: 4. Impact properties.
14		Composites Part A 1997; 28A: 277-288.
15	[19]	Far Eastern Textile. Nonwovens Fibre - Ingeo Fiber SLN2660D. Far Eastern
16		Textile Ltd., Taipei, Taiwan, 2006 Commercial Product Description
17	[20]	Müssig J, Cescutti G, Fischer H. Le management de la qualité appliqué à
18		l'emploi des fibres naturelles dans l'industrie. In: Bouloc, P. (Editor): Le
19		chanvre industriel - production et utilisations. Paris, France: GROUPE FRANCE
20	5	AGRICOLE, 2006, (Editions France Agricole), p. 235-269.
21	[21]	Cordenka. Cordenka 700 Super 3. Cordenka GmbH, Obernburg, Germany, 2007
22		Commercial Product Description
23		




1

ACCER

- 2 Fig. 1. Overview of the fracture surface of composites with a mass proportion of 10%
- 3 after impact testing: (a) PLA/Cordenka composite, (b) PLA/flax composite.



- 1
- 2 Fig. 2. Detailed pictures of the fracture surface of composites with a mass proportion of
- 3 30% after impact testing: (a) PLA/Cordenka composite, (b) PLA/flax composite.
- 4



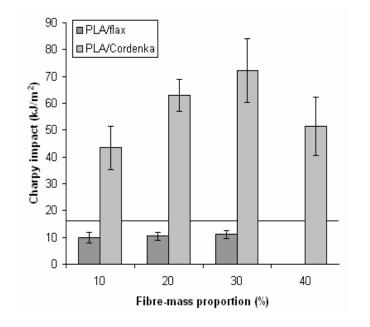
A Chine and a second

1

- 2 Fig. 3. Detailed pictures of the fracture surface of the PLA/Cordenka composite with a
- 3 mass proportion of 40% after impact testing. There are many fibres which are in direct

)

- 4 contact to other fibres and are not completely surrounded by matrix material.
- 5

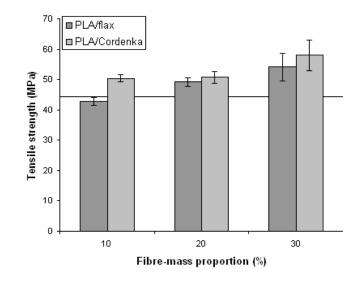


1

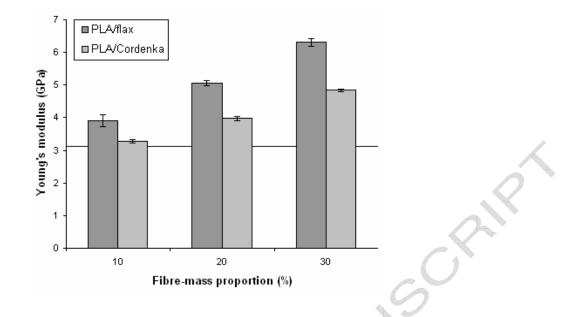
2 Fig. 4. Impact strength of the composites versus their fibre-mass proportion. The

3 horizontal line represents the value for pure PLA.

ACCEX



- 1
- 2 Fig. 5. Tensile strength of the composites versus their fibre-mass proportion. The
- 3 horizontal line represents the value for pure PLA.



- 2 Fig. 6. Young's modulus of the composites versus their fibre-mass proportion. The
- 3 horizontal line represents the value for pure PLA.

ACOL

4

	Fibre content Charpy Impact				Tensile Stress				Young's modulus				
	(%)	(%) (kJ/m <sup>2</sup> ) flax Cordenka			(MPa) flax Cordenka			(GPa) flax Cordenka					
		average	S.D.	average	S.D.	average	S.D.	average	S.D.	average	S.D.	average	S.D.
	10	9.97	2.05	43.44	8.11	42.73	1.29	50.40	1.19	3.90	0.18	3.27	0.04
	20	10.45	1.53	62.97	6.01	49.23	1.40	50.75	1.90	5.06	0.07	3.97	0.07
	30	11.13	1.55	72.24	11.79	54.15	4.57	57.97	5.08	6.31	0.12	4.85	0.03
2	40			51.34	10.95							A V	
									S				

#### 1 Table 1. The mechanical properties of PLA/flax and PLA/Cordenka composites.

1 Table 2. Comparison of the mechanical properties of PLA composites with different

2 reinforcement fibres. Because the values for mechanical properties for pure PLA

- 3 presented in different papers differ significantly from each other percentage values
- 4 compared to the value for pure matrix material given in every particular work are
- 5 presented. Values marked with an asterisk are calculated by using information which
- 6 was not given in numeric values but in figures.

		Fibre	Charpy	Tensile	Young's	
	Fibre type	proportion	Impact	Strength	modulus 🧹	Source
	abaca	20%	-	*104%	*170%	[13]
	Cordenka	25%	*188%	*157%	*146%	[14]
	Cordenka	30%	447%	130%	155%	This study
	flax	30%/40%	*63%	106%	244%	[12]
	flax	30%	69%	121%	202%	This study
	jute	40%	93%	182%	271%	[11]
	kenaf	70%	-	286%	492%	[9]
8						