

Effects of two lubricant oils on marine nematode assemblages in a laboratory microcosm experiment

H. Beyrem, Haithem Louati, N. Essid, P. Aïssa, E. Mahmoudi

▶ To cite this version:

H. Beyrem, Haithem Louati, N. Essid, P. Aïssa, E. Mahmoudi. Effects of two lubricant oils on marine nematode assemblages in a laboratory microcosm experiment. Marine Environmental Research, 2010, 69 (4), pp.248. 10.1016/j.marenvres.2009.10.018 . hal-00564782

HAL Id: hal-00564782 https://hal.science/hal-00564782

Submitted on 10 Feb 2011

HAL is a multi-disciplinary open access archive for the deposit and dissemination of scientific research documents, whether they are published or not. The documents may come from teaching and research institutions in France or abroad, or from public or private research centers. L'archive ouverte pluridisciplinaire **HAL**, est destinée au dépôt et à la diffusion de documents scientifiques de niveau recherche, publiés ou non, émanant des établissements d'enseignement et de recherche français ou étrangers, des laboratoires publics ou privés.

Accepted Manuscript

Effects of two lubricant oils on marine nematode assemblages in a laboratory microcosm experiment

H. Beyrem, H. Louati, N. Essid, P. Aïssa, E. Mahmoudi

PII:	S0141-1136(09)00144-5
DOI:	10.1016/j.marenvres.2009.10.018
Reference:	MERE 3393
To appear in:	Marine Environmental Research
Received Date:	26 February 2009
Revised Date:	20 October 2009
Accepted Date:	23 October 2009



Please cite this article as: Beyrem, H., Louati, H., Essid, N., Aïssa, P., Mahmoudi, E., Effects of two lubricant oils on marine nematode assemblages in a laboratory microcosm experiment, *Marine Environmental Research* (2009), doi: 10.1016/j.marenvres.2009.10.018

This is a PDF file of an unedited manuscript that has been accepted for publication. As a service to our customers we are providing this early version of the manuscript. The manuscript will undergo copyediting, typesetting, and review of the resulting proof before it is published in its final form. Please note that during the production process errors may be discovered which could affect the content, and all legal disclaimers that apply to the journal pertain.

I	
2	
3	
4	L
5	
6	
7	

Effects of two lubricant oils on marine nematode assemblages in a laboratory microcosm experiment

3	H. Beyrem, H. Louati, N. Essid, P. Aïssa, E. Mahmoudi*
4	Laboratoire de Biosurveillance de l'Environnement, Faculté des Sciences de Biz
5	7021 Zarzouna, Tunisie.
6	* Corresponding author. Tel: +21672 591 906 Fax: +216 72 590 566
7	E-mail address: ezzeddine.mahmoudi@laposte.net
8	9

10 Abstract

9

11 The effects of two lubricating oils on nematode assemblages of a Tunisian lagoon 12 were investigated in a microcosm experiment. Sediment from a pristine site in Ghar El Melh 13 lagoon (Western Mediterranean) was treated with either mineral oil (Mobil 20W-50), a 14 synthetic lubricant (Mobil 0W-40), the same two lubricants after use in a vehicle, and effects 15 were examined after 5 weeks. Univariate analysis showed significant differences between 16 most univariate indices of the nematode assemblages in all the lubricant treatments as 17 compared to the control. Total nematode abundance (I), species richness (d) and number of 18 species (S) decreased significantly in all lubricant contaminated microcosms. However, 19 evenness was not affected in all treated replicates except in used mineral lubricant treatment 20 where it was significantly higher than in the control. Diversity (H') was only altered in 21 synthetic lubricant treatments. Results from multivariate analyses of the species abundance 22 data demonstrated that responses of nematode species to the two lubricants treatments were 23 varied: Daptonema trabeculosum was eliminated in all lubricant treatments and seemed to be 24 an intolerant species to oil contamination. Spirinia gerlachi increased in mineral lubricant 25 treatments ("clean" and used) but was eliminated in all synthetic lubricant treatments. This

26	species could be categorized as "resistant" to mineral oil contamination and intolerant to
27	synthetic lubricant contamination. Terschellingia longicaudata increased only in synthetic
28	lubricant treatments (clean" and used) and appeared to be a "synthetic oil- resistant" species.
29	
30	Keywords: Benthos; Free-living marine nematodes; Bioassay; Hydrocarbons; Lubricant oils;
31	Sediment; Assemblage composition; Lagoons.
32	
33	
34	1. Introduction
35	Many coastal marine ecosystems are well recognized to be contaminated with
36	anthropogenically introduced petroleum hydrocarbons (Kennish, 1992; Louati et al., 2001;

37 Zaghden, 2005). In marine systems, the major sources of hydrocarbon contamination are oil 38 exploration and production, natural seeps, atmospheric input, tanker accidents, industrial 39 discharge, and urban run-off (NAS, 1985; AMSA, 1993). In addition to these sources of hydrocarbon contamination, engine lubricants are another source of oil pollution. For 40 41 example, in Europe, the fate of around 1.1 million tonnes per annum (20% total market) of 42 used lubricating oils is not known (Anonymous, 1997). While not all of this will enter the 43 environment, significant amounts do, particularly 'total loss' lubricants which are released 44 through normal use. These products include: chain saw oils, concrete mould-release 45 ('shuttering') oils, two-stroke engine oils, chassis greases, railway wheel flange greases, 46 lubricants for ski lifts and railway points greases (Battersby, 2000). Each year approximately 47 600 000 tonnes of total loss lubricants are released into the environment in the European 48 Union (Stempfel et al., 1993).

The main lubricant oils used in vehicles and heavy machinery are mineral-based
lubricating oils and synthetic lubricants. Synthetic lubricants are created from a base fluid

51 (e.g. esters, alpha-olefins, alkylated naphthalenes) in which additives are blended to create 52 and enhance engine performance (Thompson et al., 2007). Additive compounds within 53 lubricants (e.g. di-phenylamines), are known to be highly toxic to certain aquatic organisms 54 (Drzyzga, 2003) and are often more recalcitrant to biodegradation than the base oil (Powell et 55 al., 2005). Therefore, additives are the most limiting components in synthetic lubricant oils 56 (Willing, 2001). Used lubricants also contain metals and additional polycyclic aromatic 57 hydrocarbons that are introduced via engine operation and oil combustion (Thompson et al., 58 2007). Such used lubricants are known to be highly mutagenic and more toxic to aquatic organisms than their unused counterparts (e.g. Vazquez-Duhalt, 1989). 59

60 Pollution of the marine environment with oil is potentially one of the most devastating 61 impacts on coastal, estuarine, and inter-tidal regions (Mercurio, 2004). The effects of crude and refined petroleum hydrocarbons on benthic fauna have been extensively studied 62 following real oil spills (Krebs and Burns, 1977; Boucher et al., 1980; Bodin, 1988; 63 64 McGuinness, 1990; Teal et al., 1992; Agard et al., 1993; Moore and Stevenson, 1997; Smith 65 and Simpson, 1998; Jewett et al., 1999; Michel and Hayes, 1999), in field experiments 66 (Alongi et al., 1983; Decker and Fleeger, 1984; Plante-Cuny et al., 1993; Christie and Berge, 67 1995; Feder and Blanchard, 1998), experimental mesocosms (Farke et al., 1985; Frithsen et al., 1985) and laboratory microcosms (Grassle et al., 1980; Carman et al., 2000, Mahmoudi et 68 al., 2005), but the influence of lubricant oils on natural communities is poorly understood. 69 70 The few studies concerning engine lubricants and benthic organisms (Powell et al., 2005; 71 Thompson et al., 2007) have been conducted using Antarctic assemblages, and there are no 72 studies reporting the impacts to Mediterranean species or under temperate environmental 73 conditions.

Among benthic organisms, nematode assemblages are well suited to microcosm experiments. They have short generation time, high density and continuous reproduction

(Suderman and Thistle, 2003). These small animals are also easily maintained and sensitive to
many toxicants (Coull and Chandler, 1992; Long, 1992; Guo et al., 2001). Furthermore, the
nematode assemblage-level approach to the detection and monitoring of the biological effects
of pollutants has been validated in many studies (Warwick et al., 1988; Sundelin and
Elmgren, 1991; Austen et al., 1994; Austen and McEvoy, 1997; Austen and Somerfield, 1997;
Mahmoudi et al., 2005; Gyedu-Ababio and Baird, 2006).

In the present study, we present the results of a microcosm experiment designed to compare the response of Mediterranean meiobenthic nematode assemblages in term of abundance, diversity and species composition to two different lubricants before and after their use in vehicles.

86 2. Materials and methods

87 2.1. Collecting site

Natural meiobenthic assemblages were collected from Ghar El Melh lagoon (Tunisia) on October 2006. Hand-cores of 10 cm² were used to a depth of 15 cm to transfer sediment into a bucket. At the prospected site (37° 09.10' N 10° 13.01' E), depth was 1.30 m and salinity was 36 PSU. Sediments were rich in silts (40%) and clays (21%) with a median grain size of 39 µm. Sediment organic carbon content was 1.5%.

On return to the laboratory, sediments were homogenised by gentle hand stirring with
a large spatula before they were used for lubricant sediment contamination or microcosms
filling.

96

2.2. Lubricant contamination of sediment

97 Sediment used for contamination was first alternately frozen and thawed three times to 98 defaunate it (Austen et al., 1994, Gyedu-Ababio and Baird, 2006), and then it was wet sieved 99 to remove the larger particles (>63 μ m). Next, quantities of 100 g (wet weight) of this 100 sediment were contaminated with appropriate doses of one of four lubricants in order to

obtain final concentrations of 4.29 mg each lubricant kg⁻¹ after being mixed with 200 g of 101 102 natural (uncontaminated) sediment. Treatments comprised of either Mobil 20W-50 (mineral 103 lubricant treatment), the same lubricant (Mobil 20W-50) after use in a vehicle (used mineral 104 lubricant treatment), Mobil 0W-40 (synthetic lubricant treatment) or the same lubricant 105 (Mobil 0W-40) after use in a vehicle (used synthetic lubricant treatment). Used oils (mineral 106 and synthetic) were taken directly out of two cars after they were used for 80 engine hours over 2 months. The doses used (4.29 mg lubricant kg⁻¹ of wet sediment) were comparable to 107 108 those (~150 ml of lubricants to ~35 L of wet sediment) employed by Thompson et al. (2007) 109 and that had revealed significant effect on the benthic infauna. Each lubricant was mixed into 110 the sediment with a food mixer and the amended sediment was left to equilibrate for 2 weeks at 5°C before microcosms were assembled. 111

112 2.3. Experimental set-up

Microcosms consisted of 570 ml glass bottles. One control and four treatments with 113 114 four replicates each were set up. Treated microcosms were gently filled with 300 g of 115 homogenised sediment (200 g of natural sediment and 100 g contaminated sediment) topped 116 up with filtered (1 µm) natural lagoon water at 36 PSU. In control microcosm, the 117 contaminated sediment was replaced by 100 g (wet weight) of the defaunated sediment. Each 118 microcosm bottle was stoppered with a rubber bung with two holes and aerated via an air 119 stone diffuser. The same kind of experiment set-up was successfully used by Schratzberger 120 and Warwick (1998) to examine the effects of intensity and frequency of organic enrichment 121 on two estuarine nematode communities. A control and 4 lubricant treatments were used 122 (Table 1). There were 4 replicate control microcosms which remained uncontaminated and 4 123 treatments with 4 replicates each. The microcosms were kept in the dark, initially at the field 124 temperature on the day of collection but this was gradually raised at a rate of 1-2°C per day 125 until a steady experimental temperature of 20°C was reached. Experimental temperatures

126 were higher than field temperatures to stimulate and optimise conditions for nematode 127 reproduction and growth. All experiments were terminated after 5 weeks and the sediments 128 fixed in 4 % formalin.

129 2.4. Sample processing

Meiofauna samples were rinsed with a gentle jet of freshwater over a 1 mm sieve to exclude macrofauna, decanted over a 40 µm sieve, centrifuged three times with Ludox TM HS40 (specific density 1.18) and stained with Rose Bengal. Meiofauna was counted and identified at the higher taxon level using a stereomicroscope. Nematodes, comprising approximately two thirds of total meiofauna abundance, were identified to genus or species using the pictorial keys of Platt and Warwick (1983, 1988), and Warwick et al. (1998).

136 2.5. Data processing

The majority of data analysis followed standard community analysis methods
described by Clarke (1993) and Clarke and Warwick (2001) using the PRIMER (Plymouth
Routines in Multivariate Ecological Research) software package.

140 Since the main objective of the study was to assess the response of nematofauna to in 141 vitro lubricant contamination of sediment, statistical analyses focused on the faunal data. 142 Univariate indices were computed: total nematode abundance (I), number of species (S), 143 diversity (Shannon-Wiener index H'), species richness (Margalef's d) and evenness (Pielou's 144 J') were calculated for each microcosm to describe nematode assemblage structure. Structure 145 of the data was first tested in order to assess normality (Kolmogorov-Smirnov test) and 146 equality of variance (Bartlett test). One-way analysis of variance (ANOVA or Kruskal-Wallis 147 tests) was used to test for overall differences between these indices between controls and 148 treatments and the Tukey HSD multiple comparisons test was used in pairwise comparisons 149 of treatments and control. In all the above statistical significance testing a significant 150 difference was assumed when p < 0.05.

151 Multivariate data analysis was by non-parametric multi-dimensional scaling (MDS) 152 ordination with the Bray-Curtis similarity measure performed on square-root transformed 153 species abundance data to determine whether the nematode assemblages responded to the 154 contaminations by changes in the relative abundance of species. Pairwise analysis of 155 similarities (ANOSIM) was carried out to determine if there were any significant differences 156 between nematode assemblages in different treatments. The nature of the community 157 groupings identified in the MDS ordinations was explored further by applying the similarity 158 percentages programme (SIMPER) to determine the contribution of individual species to the 159 average dissimilarity between treatments and control.

Throughout the text, the shorthand codes given in Table 1 are used to identify 160 NA 161 microcosms.

162 3. Results

163 3.1. Univariate indices

164 The graphical summary of univariate indices for nematode assemblages from each microcosm and the results of significance testing using the 1-way ANOVA (Fig. 1) illustrate 165 166 significant differences between nematode assemblages from undisturbed controls and those 167 from lubricant treatments for most univariate measures. Total nematode abundance (I), species richness (d) and number of species (S) decreased significantly in all lubricant 168 169 contaminated microcosms. However, evenness was not affected in all treated replicates except 170 in used mineral lubricant treatment where it was significantly higher than in the control. 171 Diversity (H') was only altered in mineral lubricant treatments.

172 3.2. Multivariate indices

173 In the MDS ordination for all the microcosms (Fig. 2) the effects of both lubricants 174 are obvious: all the treated samples are distinct from the control.

ANOSIM results reveal a significant effect of both lubricants, "clean" or used, at the dose tested on nematode assemblages. All treatments were significantly different from the controls and from each other (Table 2).

178 SIMPER results show that the lowest value of average dissimilarity was recorded 179 between control and unused mineral lubricant amended sediment microcosms (Table 3).

180 A total of 17 nematode species were recorded in all the microcosms (Table 4). The 181 control microcosms (C) were mainly dominated by Daptonema trabeculosum, Araeolaimus 182 bioculatus, Bathylaimus australis, Oncholaimus campylocercoides, Ascolaimus elongatus 183 and Spirinia gerlachi. The treatment CML was dominated by Araeolaimus bioculatus, 184 Marylynnia stekhoveni, Spirinia gerlachi, Bathylaimus australis, Mesacanthion hirsutu and 185 Ascolaimus elongatus. The microcosms UML were mainly dominated by Bathylaimus 186 australis, Spirinia gerlachi, Metalinhomoeus numidicus, Neochromadora trichophora, 187 Ascolaimus elongatus and Prochromadorella neapolitana. The synthetic lubricant amended 188 sediment microcosms (CSL and USL) were mainly dominated by Terschellingia 189 longicaudata (Table 4).

190 Significant differences between control and treated microcosms mainly resulted from 191 changes in the abundances of the dominant species (Table 5). Elimination of Daptonema 192 trabeculosum and Oncholaimus campylocercoides, increasing numbers of Marylynnia 193 stekhoveni and Spirinia gerlachi were responsible for significant difference between C and 194 CML. Elimination of Daptonema trabeculosum, decreasing abundance of Araeolaimus 195 bioculatus and increasing numbers of Spirinia gerlachi and Bathylaimus australis were 196 responsible for significant difference between C and UML. Synthetic lubricant contamination 197 led to an elimination of Daptonema trabeculosum, an increase in the abundances of 198 Terschellingia longicaudata and Metalinhomoeus numidicus, and a decrease in the

abundance of *Araeolaimus bioculatus* causing significant difference between control and the
microcosm CSL and USL.

201 4. Discussion

Although we have analysed the nematode assemblages after 5 weeks, an exposure 202 203 period long enough to allow nematode assemblages to adapt to the presence of the 204 contaminants, lubricant oils (mineral and synthetic, "clean" or used) seemed to have severe 205 effects on the Ghar El Melh lagoon nematofauna at the dose tested. Univariate analysis 206 showed that lubricant contamination led to significant effects on free-living nematode 207 assemblages. Total nematode abundance (I), species richness (d) and number of species (S) 208 decreased significantly in the contaminated microcosms. The toxicity and longevity of 209 lubricants in the environment is not known because very few experiments of this type have 210 been done. Haus et al. (2001) linked the chemical and physical properties of mineral oils to 211 their biodegradability and found that as the relative amount of aromatic and polar compounds 212 increased, the biodegradability decreased. However, Eisentraeger et al. (2002) found that neither usage nor the presence of additives such as antioxidants affected the biodegradability 213 214 of oils. Powell et al. (2005) demonstrated that the Antarctic benthic microbial communities in 215 the "clean" and used lubricant treatments were not significantly different. By chemical analysis of the sediments, these authors found that the same components were lost from both 216 217 the "clean" and used Mobil 0W-40 and they concluded that in the short-term the effect of 218 used oil on microbes is not appreciably different to that of the "clean", unused product. 219 According to Thompson et al. (2007), lubricants contain many toxic compounds such as 220 diphenylamines, alky naphthalenes, and other minor phenol additives that are not readily 221 biodegradable. Such compounds are very toxic to many aquatic organisms such as 222 bioluminescent bacteria (Photobacterium phosphoreum), amphipods (Gammarus fasciatus) 223 and daphnia (Daphnia magna) (Drzyzga, 2003).

Decreased abundance of dominant nematode species in the replicates treated with used mineral lubricant resulted in a significantly higher evenness of nematode assemblages in these microcosms compared to those in the controls. Schratzberger et al. (2003) have also observed an increase of evenness of benthic assemblages in response to oil contamination and had considered this univariate indice as the potentially most sensitive biological response for nematodes and macrofauna communities.

Multivariate analysis of the data revealed significant differences between control and all treated microcosms. This indicates that the response of the free-living nematode assemblages to lubricant contamination is dependent on the type of lubricant used (mineral or synthetic, "clean" or used) for the sediment contamination. In the MDS plot for the nematode assemblages, all replicates were separated from each other (Fig. 2) indicating that the dominance relationship among species changed in all treatments compared to the control.

Sediment toxicity alone may not be responsible for assemblage differences observed between the contaminated and 'control' sediments. Other factors such as organic enrichment and anoxia may also contribute to impacts to infaunal communities following an oil spill (e.g. Elmgren et al. 1983). Direct correlations between high levels of sediment organics and reduced infaunal abundances have been well established (Pearson and Rosenberg, 1978; Spies et al., 1988, Mahmoudi et al., 2003).

Lubricant oils as other contaminants may have more direct impact on associated microbial communities in the sediment than the meiobenthos. This may be reflected in meiobenthic community structure because of alteration of food supply or altered decomposition processes (Austen and McEvoy 1997). Without microbial analysis in parallel with meiobenthos analysis it will not be possible to distinguish which group of organisms are the most sensitive to the pollutant.

248 Conditions in microcosms may have influenced the manifestation of contaminant 249 effects (sensu Carpenter 1996). However, faunal responses in microcosms exposed to 250 lubricant differed significantly from changes that occurred in control microcosms. Thus, the 251 causative mechanisms of population change were strongly influenced by the presence of 252 contaminant. While we acknowledge that microcosms of natural assemblages can never 253 completely mimic natural conditions, we feel that the observed responses of benthic fauna in 254 microcosms provides insight into the complex direct and indirect effects that contaminant can 255 have on natural communities.

256 It is manifested in the present study that the effects of the lubricants used could be easily distinguished from one another as far as the structuring of the nematode assemblage is 257 258 concerned. The nematode assemblage in the four lubricant treatments was different from the 259 control and from one another (p < 0.05). Thus, the effect of "clean" mineral lubricant on the 260 structuring of the nematode assemblage is different from that of used mineral lubricant and 261 from those of synthetic lubricant ("clean" and used). This differential response was not observed for copepod assemblages in antarctic sediments with a "biodegradable" synthetic 262 263 lubricant TITAN GT1 (0W/20) and a synthetic lubricant (Mobil 0W-40, "clean" and used) as 264 contaminants. In fact, in their study of the contamination effects by a "conventional" and a 'biodegradable' lubricant oil on infaunal recruitment to Antarctic sediments, Thompson et al. 265 266 (2007) analysed meiofauna communities in field experiment bioassays and found that 267 copepods dominated the benthic assemblage in contaminated and "control" sediments and the 268 recruitment of these crustaceans was largely unaffected by the presence of lubricants. 269 Following an oil spill, copepods have been suggested to become opportunistic because of 270 their potential for rapid reproduction which allows them to dominate the initial stages of 271 faunal succession after a disturbance (Grassle et al., 1981). In general, recolonisation of

populations of smaller and short-lived organisms, such as copepods, is expected to be more

273 rapid than longer lived species (Driskell et al., 1996).

274 Many other factors can explain the variability in response of different communities to pollutants. Species vary broadly in their response to contaminants (Austen and McEvoy, 275 276 1997; Millward et al., 2004); the nature of the sediment and seawater characteristics from 277 which the communities are derived affect contaminant bioavailability (Depledge et al. 1994, 278 Langston and Spence 1994); Bioavailability and hence toxicity of pollutants depends on their 279 partitioning between the sediment, pore water and overlying water (Austen and McEvoy, 280 1997) and this can also be dependent on sediment organic carbon content (Di Toro et al., 281 1991).

Nematode assemblages seemed to be more affected by synthetic lubricant treatments (Fig. 2, Table 3). Synthetic oils contain additives (Thompson et al., 2007) that are known to be highly toxic to many aquatic organisms (Drzyzga, 2003) and are often more recalcitrant to biodegradation than the base oil (Powell et al., 2005).

286 *Daptonema trabeculosum* was eliminated in all lubricant treatments (Table 4) and 287 seemed to be an intolerant species to oil contamination. *Spirinia gerlachi* increased in 288 mineral lubricant treatments ("clean" and used) but was eliminated in all synthetic lubricant 289 treatments. This species could be categorized as "resistant" to mineral oil contamination and 290 intolerant to synthetic lubricant contamination. *Terschellingia longicaudata* increased only in 291 synthetic lubricant treatments ("clean" and used) and appeared to be a "synthetic oil-292 resistant" species.

293

272

294 **5.** Conclusions

The results from our study demonstrate a clear differential response of free-living nematode assemblages to lubricant contamination. After only a short in situ incubation we

were able to measure differences in the nematode assemblages due to the effects of different
oil treatments. The synthetic lubricant appears to have caused the biggest change in nematode
assemblage composition.

Whilst the methods used here were useful in showing broad changes to the nematode assemblages, a more detailed examination of the benthic nematode ecology is needed to better understand the impacts oil contamination. Further studies are planned to evaluate the potential impact of lubricants on the most sensitive species and to elucidate the mechanisms of resistance of the most tolerant species living in the Ghar El Melh lagoon.

305

306 Acknowledgments

We are grateful to Prof. Pierre Vitiello of the Oceanography Institute of Marseille, France, for assistance with nematode species identification. Thanks go also to Nabiha Mahmoudi-Ouerfelli for assistance and advice with lubricant contamination of sediment and to Dr Fethi Helal for the revisions he made on the English of this paper.

311

312 **References**

- Agard, J.B.R., Gobin, J., Warwick, R.M., 1993. Analysis of marine macrobenthic community
 structure in relation to pollution, natural oil seepage and seasonal disturbance in a tropical
 environment (Trinidad, West Indies). Marine Ecology Progress Series 92, 233-243.
- Alongi, D.M., Boesch, D.F., Diaz, R.J., 1983. Colonization of meiobenthos in oilcontaminated subtidal sands in the lower Chesapeake Bay. Marine Biology 72, 325-335.
- Anonymous, 1997. Disposal of used engine oils. CONCAWE Review 6, 22-23.
- Austen, M.C., McEvoy, A.J., 1997. The use of offshore meiobenthic communities in
 laboratory microcosm experiments: response to heavy metal contamination. Journal of
- 321 Experimental Marine Biology and Ecology 211, 247-261

- 322 Austen, M.C., Somerfield, P.J., 1997. A community level sediment bioassay applied to an
- 323 estuarine heavy metal gradient. Marine Environmental Research 43, 315-328
- 324 Austen, M.C., McEvoy, A.J., Warwick, R.M., 1994. The Specificity of Meiobenthic
- 325 Community Responses to Different Pollutants: Results from Microcosm Experiments.
- 326 Marine Pollution Bulletin 28, 557-563.
- 327 Australian Maritime Safety Authority (AMSA), 1993. Review of the National Plan to Combat
- 328 Pollution of the Sea by Oil. Commonwealth of Australia
- 329 Battersby N.S, 2000. The biodegradability and microbial toxicity testing of lubricants some
- recommendations. Chemosphere 40, 1011-1027.
- Bodin, P., 1988. Results of ecological monitoring of three beaches polluted by the Amoco
- 332 Cadiz oil spill: development of meiofauna from 1978 to 1984. Marine Ecology Progress
- 333 Series 42, 105-123.
- Boucher G., Chamroux S., Riaux C., 1980. Impact of Amoco-Cadiz oil spill on intertidal and
 sublittoral meiofauna. Marine Pollution Bulletin, 11,95-101.
- 336 Carman, K.R., Fleeger, J.W., Pomarico, S.M., 2000. Does historical exposure to hydrocarbon
- 337 contamination alter the response of benthic communities to diesel contamination? Marine
- 338 Environmental Research 49, 255-278.
- Christie, H., Berge, J.A., 1995. In situ experiments on recolonisation of intertidal mudflat
 fauna to sediment contaminated with different concentrations of oil. Sarsia 80, 175-185.
- Clarke, K.R., 1993. Non-parametric multivariate analyses of changes in community structure.
 Australian Journal of Ecology 18, 117-143.
- Clarke, K.R., Warwick, R.M., 2001. Changes in marine communities: an approach to
 statistical analysis and interpretation. 2nd edition. PRIMER-E: Plymouth.
- 345 Coull, B.C., Chandler, G.T., 1992. Pollution and meiofauna: field, laboratory and mesocosm
- 346 studies. Oceanography and Marine Biology Annual Review 30, 191-271.

- 347 Decker, C.J., Fleeger, J.W., 1984. The effect of crude oil on the colonization of meiofauna
- into salt marsh sediments. Hydrobiologia 118, 49-58.
- 349 Depledge, M.H., Weeks, J.M., Bjerregaard, P., 1994. Heavy metals. In: Handbook of
- 350 ecotoxicology. Blackwell Scientific Publications, Oxford, Calow P. (Ed.), pp. 79-105.
- 351 Di Toro, D.M., Zarba, C.S., Hansen D.J., Berry, W.J., Cowan, C.E., Pavlou, S.P., Allen, H.
- E., Thomas, N.A., Paquin, P.R., 1991. Technical basis for establishing sediment quality
- 353 criteria for nonionic organic chemicals using equilibrium partitioning. Environmental
- Toxicology and Chemistry 10, 1541-1583.
- 355 Driskell, W.B., Fukuyama, A.K., Houghton, J.P., Lees, D.C., Mearns, A.J., Shigenaka, G.,
- 356 1996. Recovery of Prince William Sound intertidal infauna from *Exxon Valdez* oiling and
- 357 shoreline treatments, 1989 through 1992. Am. Fish. Soc. Symp. 18, 362-378.
- 358 Drzyzga, O., 2003. Diphenylamine and derivatives in the environment: a review.
 359 Chemosphere 53, 809-818.
- Eisentraeger, A., Schmidt, M., Murrenhoff, H., Dott, W., Hahn, S., 2002. Biodegradability
 testing of synthetic ester lubricants effects of additives and usage. Chemosphere, 48, 8996.
- Elmgren, R., Hansson, S., Larsson, U., Sundelin, B., Boehm, P.D., 1983. The "Tsesis" oil
 spill: acute and long-term impact on the benthos. Marine Biology 73, 51-65.
- Farke, H., Wonneberger, K., Gunkel, W., Dahlmann, G., 1985. Effects of oil and a dispersant
 on intertidal organisms in field experiments with a mesocosm, the Bremerhaven Caisson.
 Marine Environmental Research 15, 97-114.
- Feder, H.M., Blanchard, A., 1998. The deep benthos of Prince William Sound, Alaska, 16
 months after the Exxon Valdez oil spill. Marine Pollution Bulletin 36, 118-130.
- 370 Frithsen, J.B., Elmgren, R., Rudnick, D.T., 1985. Responses of benthic meiofauna to long-
- term, low-level addiotions of no. 2 fuel oil. Marine Ecology Progress Series 23, 1–14.

- Grassle, F.J., Elmgren, R., Grassle, J.P., 1980. Response of benthic communities in Merl
 experimental ecosystems to low level, chronic additions of no. 2 fuel oil. Marine
 Environmental Research 4, 279-297.
- 375 Guo, Y., Somerfield, P.J., Warwick, R.M., Zhang, Z., 2001. Large-scale patterns in the
- 376 community structure and biodiversity of free-living nematodes in the Bohai Sea, China.
- Journal of the Marine Biological Association of the United Kingdom 81,755-763.
- 378 Gyedu-Ababio, T.K., Baird, D., 2006. Response of meiofauna and nematode communities to
- 379 increased levels of contaminants in a laboratory microcosm experiment. Ecotoxicology
- and Environment Safety 63, 443-450.
- 381 Haus, F., German, J., Junter, G.-A., 2001. Primary biodegradability of mineral base oils in
- relation to their chemical and physical characteristics. Chemosphere, 45, 983-990.
- 383 Jewett, S.C., Dean, T.A., Smith, R.O., Blanchard, A., 1999. Exxon Valdez oil spill: impacts
- and recovery in the soft bottom benthic community in and adjacent to eelgrass beds.
- 385 Marine Ecology Progress Series 185, 59-83.
- 386 Kennish, M. J., 1992. Polynuclear aromatic hydrocarbons. In *Ecology of Estuaries:*
- 387 *Anthropogenic Effects*, pp. 133-181. CRC Press, Boca Raton, FL.
- Krebs, C.T., Burns, K.A., 1977. Long-term effects of an oil spill on populations of the saltmarsh crab Uca pugnax. Science 197, 484-487.
- Long, E.R., 1992. Ranges in chemical concentrations in sediments associated with adverse
 biological effects. Marine Pollution Bulletin 24, 38-45.
- 392 Langston, W.J., Spence, S.K., 1994. Metal analysis. In: Calow, P. (Ed.), Handbook of
- 393 ecotoxicology. Blackwell Scientific Publications, Oxford, pp. 45-78.
- Louati, A., Elleuch, B., Kallel, M., Saliot, A., Dagaut, J., Oudot, J., 2001. Hydrocarbon
- 395 contamination of coastal sediments from the Sfax area (Tunisia), Mediterranean Sea.
- 396 Marine Pollution Bulletin 42, 445-452.

- 397 Mahmoudi, E., Beyrem, H., Aïssa, P., 2003. Les peuplements de nématodes libres, indicateurs
- 398 du degré d'anthropisation des milieux lagunaires : Cas de la lagune de Bou Ghrara

399 (Tunisie). Vie et Milieu 53, 47-59.

- 400 Mahmoudi, E., Essid, N., Beyrem, H., Hedfi, A., Boufahja, F., Vitiello, P., Aissa, P., 2005.
- 401 Effects of hydrocarbon contamination on a free-living marine nematode community:
- 402 Results from Microcosm Experiments. Marine Pollution Bulletin 50, 1197-1204.
- 403 McGuinness, K.A., 1990. Effects of oil spills on macro-invertebrates of saltmarshes and
- 404 mangrove forests in Botany Bay, New South Wales, Australia. Journal of Experimental
 405 Marine Biology and Ecology 142, 121-135.
- 406 Mercurio, P., Burns, K.A., Cavanagh., J., 2004. Testing the ecotoxicology of vegetable versus
- 407 mineral based lubricating oils: 2. Induction of mixed function oxidase enzymes in
- 408 barramundi, Lates calcarifer, a tropical fish species. Environmental Pollution, 129, 175-
- 409 182
- 410 Michel, J., Hayes, M.O., 1999. Weathering patterns of oil residues eight years after the Exxon
 411 Valdez oil spill. Marine Pollution Bulletin 38, 855-863.
- 412 Millward, R.N., Carman, K.R., Fleeger, J.W., Gambrell, R.P., Portier, R., 2004. Mixtures of
- 413 metals hydrocarbons elicit complex responses by a benthic invertebrate community.
- 414 Journal of Experimental Marine Biology and Ecology 310, 115-130.
- 415 Moore, C.G., Stevenson, J.M., 1997. A possible new meiofaunal tool for rapid assessment of
 416 the environmental impact of marine oil pollution. Cahiers de Biologie Marine 38, 277417 282.
- 418 NAS, 1985. Oil in the Sea: Inputs Fate and Effects. In: Farrington, J.W.. National Academy of
 419 Sciences, Washington, DC.

- 420 Pearson, T.H., Rosenberg, R., 1978. Macrobenthic succession in relation to organic
 421 enrichment and pollution of the marine environment. Oceanogr. Marine Biology Annual
 422 Review 16, 229-311.
- 423 Plante-Cuny, M.R., Salen-Picard, C., Grenz, C., Plante, R., Alliot, E., Barranguet, C., 1993.
- 424 Experimental field study of the effects of crude oil, drill cuttings and natural biodeposits
- 425 on microphyto- and macrozoobenthic communities in a Mediterranean area. Marine
- 426 Biology 117, 355-366.
- Platt, H.M., Warwick, R.M., 1983. Free-living marine nematodes. Part I. British Enoplids.
 Synopses of the British Fauna no 28. Cambridge University Press, Cambridge.
- Platt, H.M., Warwick, R.M., 1988. Free-living marine nematodes. Part II. British
 Chromadorids. Synopses of the British Fauna no 38. E.J Brill, Leiden.
- 431 Powell, S.M., Snape I., Bowman J.P., Thompson B.A.W., Stark J.S., McCammon S.A.,
- 432 Riddle M.J., 2005. A comparison of the short term effects of diesel fuel and lubricant oils
- 433 on Antarctic benthic microbial communities. Journal of Experimental Marine Biology and
 434 Ecology, 322, 53-65.
- 435 Schratzberger M., Warwick R.M., 1998. Effects of intensity and frequency of organic
 436 enrichment on two estuarine nematode communities. Marine Ecology Progress Series 164,
 437 83-94.
- 438 Schratzberger, M., Daniel, F., Wall, C.M., Kilbride, R., Macnaughton, S.J., Boyd, S.E., Rees,
- H.L., Lee, K., Swannell, R.P.J., 2003. Response of estuarine meio- and macrofauna to in
 situ bioremediation of oil-contaminated sediment. Marine Pollution Bulletin 46,430-433.
- 441 Smith, S.D.A., Simpson, R.D., 1998. Recovery of benthic communities at Macquarie Island
- 442 (Sub-Antarctic) following a small oil spill. Marine Biology 131, 567-581.

- 443 Spies, R.B., Hardin, D.D., Toal, J.P., 1988. Organic enrichment or toxicity? A comparison of
- the effects of kelp and crude oil in sediments on the colonization and growth of benthic
- infauna. Journal of Experimental Marine Biology and Ecology 124, 261-282.
- 446 Stempfel, E.M., Hostettler, H., Gasser, H., 1993. Practical experience with highly
- 447 biodegradable lubricants, especially hydraulic oils and lubricating greases. In: Paper
- 448 presented at Third German Schmierstoforum, Bad Nauheim, Germany, March 1993.
- 449 Sundelin, B., Elmgren, R., 1991. Meiofauna of an experimental soft bottom ecosystem-effects
- 450 of macrofauna and cadmium exposure. Marine Ecology Progress Series 70, 245-255.
- 451 Suderman, K., Thistle, D., 2003. Spills of fuel oil #6 and Orimulsion can have
 452 indistinguishable effects on the benthic meiofauna. Marine Pollution Bulletin 46, 49-55.
- 453 Teal, J.M., Farrington, J.W., Burns, K.A., Stegeman, J.J., Tripp, B.W., Woodin, B., Phinney,
- 454 C., 1992. The West Falmouth oil spill after 20 years: fate of fuel oil compounds and 455 effects on animals. Marine Pollution Bulletin 24, 607-614.
- Thompson, B.A.W., Goldsworthy, P.M., Riddle, M.J., Snape, I., Stark, J.S., Contamination
 effects by a 'conventional' and a 'biodegradable' lubricant oil on infaunal recruitment to
 Antarctic sediments: A field experiment, Journal of Experimental Marine Biology and
 Ecology, 340, 213-226.
- 460 Vazquez-Duhalt, R., 1989. Environmental impact of used motor oil. The Science of the Total
- 461 Environment 79, 1-23.
- Warwick R.M., Carr M.R., Clarke K.R., Gee J.M., Green R.H., 1988. A mesocosm
 experiment on the effects of hydrocarbon and copper pollution on a sublittoral softsediment meiobenthic community. Marine Ecology Progress Series 46, 181-191.
- Warwick, R.M., Platt, H.M., Somerfield, P.J., 1998. Free-living marine nematodes. Part III.
 British Monhysterida. Synopses of the British fauna n°53. Field Studies Council,
 Shrewsbury.

- 468 Willing A., 2001. Lubricants based on renewable resources - an environmentally compatible
- 469 alternative to mineral oil products. Chemosphere, 43, 89-98.
- 470 Zaghden, H., Kallel, M., Louati, A., Elleuch, B., Oudot, J., Saliot, A., 2005. Hydrocarbons in
- 471 surface (Tunisia) Mediterranean Sea sediments from the Sfax coastal zone. Marine

472 Pollution Bulletin 50, 1287-1294.

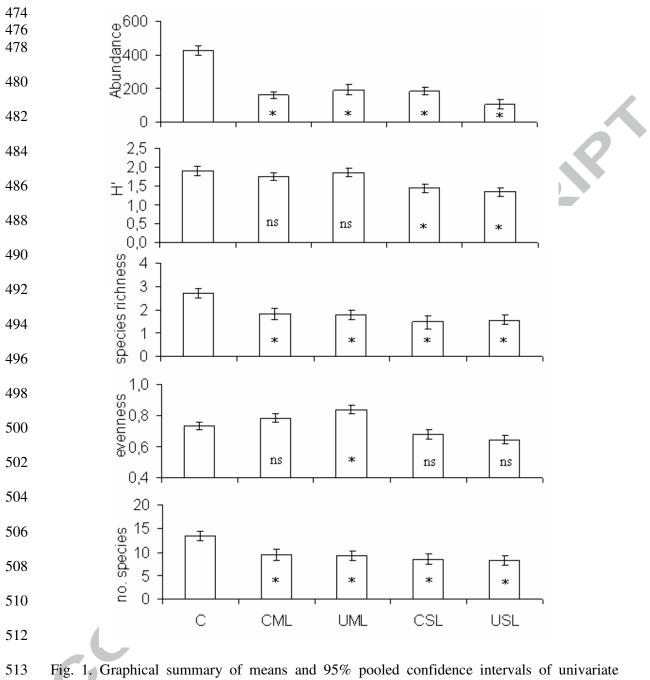


Fig. 1. Graphical summary of means and 95% pooled confidence intervals of univariate indices for nematode assemblages from each microcosm. Abundance = absolute abundance in individuals per microcosm; H' = Shannon-Wiener index; species richness = Margalef's d; evenness = Pielou's J; no. species = number of species (S); ns: no significant difference of the univariate index in the contaminated microcosm when compared to the control; *: significant difference of the univariate index.

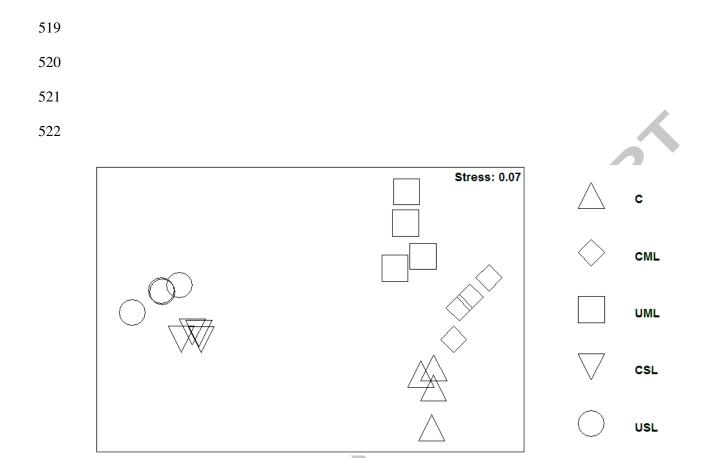


Fig. 2. Non-metric MDS ordination of square-root transformed nematode species absolute abundance data from uncontaminated sediment control microcosm (C) and lubricant contaminated sediment treatments [CML: "clean" mineral lubricant treatment, UML: used mineral lubricant treatment, CSL: "clean" synthetic lubricant treatment, USL: used synthetic lubricant treatment].

540		
541		
542		
543		
544		
545		
546		
547		
548		
549		
550		
551		
552	Table 1. Codes used to identify microcosms.	
553		
	Treatment	Code

	Uncontaminated control	С	
	Sediment with a final "clean" mineral lubricant concentration of 4.29 mg kg ⁻¹	CML	
	Sediment with a final used mineral lubricant concentration of 4.29 mg kg ⁻¹	UML	
	Sediment with a final "clean" synthetic lubricant concentration of 4.29 mg kg ⁻¹	CSL	
	Sediment with a final used synthetic lubricant concentration of 4.29 mg kg ⁻¹	USL	
4			•
5			
6			
7			
8			
9	\mathbf{G}^{-}		
0			

55	4
----	---


566		
567		

Table 2. Anosim results (R statistic and significance level) of pairwise tests for pairwise differences between treatments and control using square-root transformed nematode abundance data.

0	D 1	0' 'C' 1 1
Groups	R value	Significance level
C, CML	0.870*	0.029
C, UML	0.913*	0.024
C, CSL	0.924*	0.024
C, USL	0.942*	0.024
CML, UML	0.895*	0.023
Civil, Civil	0.075	0.025
CML, CSL	0.964*	0.022
		0.022
CML, USL	0.978*	0.022
		0.022
UML, CSL	0.918*	0.024
	01910	0.02
UML, USL	0.936*	0.024
CSL, USL	0.816*	0.029
D (' 'C' (1'CC	1 0.05	



* Denotes significant differences when p < 0.05).



599

600

- 601 Table 4. Absolute abundance (individuals per microcosm) and standard deviation of nematode
- 602 species identified in the control microcosm (C) and lubricants amended sediment treatments

	С	CML	UML	CSL	USL
Ascolaimus elongatus	18 ± 5	6 ± 1	15 ± 2	0	2 ± 1
Araeolaimus bioculatus	119 ± 6	53 ± 13	9 ± 5	9 ± 1	6 ± 1
Bathylaimus australis	44 ± 6	13 ± 11	55 ± 14	18 ± 2	3 ± 1
Calomicrolaimus honestus	4 ± 4	2 ± 2	0	0	3 ± 2
Daptonema trabeculosum	144 ± 7	0	0	0	0
Hypodontolaimus colesi	4 ± 3	0	4 ± 5	0	0
Marylynnia stekhoveni	8 ± 1	42 ± 6	4 ± 4	6 ± 3	2 ± 2
Metalinhomoeus numidicus	2 ± 2	0	19 ± 2	14 ± 1	23 ±
Mesacanthion hirsutum	15 ± 9	7 ± 3	2 ± 2	0	0
Monhystera parva	8 ± 4	0	0	13 ± 2	0
Neochromadora trichophora	4 ± 3	2 ± 1	16 ± 4	0	0
Odontophora wieseri	1 ± 2	8 ± 4	0	0	0
Oncholaimus campylocercoides	35 ± 4	0	0	8 ± 4	6±.
Paracomesoma dubium	2 ± 2	0	5 ± 6	1 ± 1	2 ± 2
Prochromadorella neapolitana	4 ± 4	7 ± 3	12 ± 8	8 ± 3	0
Spirinia gerlachi	16 ± 6	21 ± 7	50 ± 16	0	0
Terschellingia longicaudata	1 ± 2	1 ± 3	0	108 ± 6	62 ±

603 [CML, UML, CSL and USL].

Table 5. Species responsible for differences between control and treated microcosms based on similarity percentages (SIMPER) analysis of square-root transformed data. (+): more abundant; (-): less abundant; (elim): elimination. Species accounting for ~ 70% of overall dissimilarity between treatment groups are ranked in order of importance of their contribution to this dissimilarity. S

CML	UML	CSL	USL
Daptonema	Daptonema	Terschellingia	Terschellingia
trabeculosum (elim)	trabeculosum	longicaudata (+)	longicaudata (+)
	(elim)		
Marylynnia stekhoveni	Araeolaimus	Daptonema	Daptonema
(+)	bioculatus (-)	trabeculosum (elim)	trabeculosum (elim)
Spirinia gerlachi (+)	Spirinia gerlachi	Araeolaimus	Araeolaimus
	(+)	bioculatus (-)	bioculatus (-)
Oncholaimus	Bathylaimus	Metalinhomoeus	Metalinhomoeus
campylocercoides	australis (+)	numidicus (+)	numidicus (+)
(elim)			
6			