

Discontinuous Galerkin semi-Lagrangian method for Vlasov-Poisson

Nicolas Crouseilles, Michel Mehrenberger, Francesco Vecil

▶ To cite this version:

Nicolas Crouseilles, Michel Mehrenberger, Francesco Vecil. Discontinuous Galerkin semi-Lagrangian method for Vlasov-Poisson. ESAIM: Proceedings, 2011, CEMRACS 2010, pp.21. 10.1051/proc/2011022. hal-00544677

HAL Id: hal-00544677

https://hal.science/hal-00544677

Submitted on 8 Dec 2010

HAL is a multi-disciplinary open access archive for the deposit and dissemination of scientific research documents, whether they are published or not. The documents may come from teaching and research institutions in France or abroad, or from public or private research centers. L'archive ouverte pluridisciplinaire **HAL**, est destinée au dépôt et à la diffusion de documents scientifiques de niveau recherche, publiés ou non, émanant des établissements d'enseignement et de recherche français ou étrangers, des laboratoires publics ou privés.

Discontinuous Galerkin semi-Lagrangian method for Vlasov-Poisson

N. Crouseilles* M. Mehrenberger[†] F. Vecil[‡]

December 8, 2010

Abstract

We present a discontinuous Galerkin scheme for the numerical approximation of the onedimensional periodic Vlasov-Poisson equation. The scheme is based on a Galerkin-characteristics method in which the distribution function is projected onto a space of discontinuous functions. We present comparisons with a semi-Lagrangian method to emphasize the good behavior of this scheme when applied to Vlasov-Poisson test cases.

Introduction

The description of charged particles in a plasma can be done at the kinetic level using the simple one-dimensional Vlasov-Poisson system. The solution f(t, x, v) depends on the time $t \geq 0$, the space $x \in [0, L]$ and the velocity $v \in \mathbb{R}$. In dimensionless variables, the Vlasov-Poisson system reads

$$\partial_t f + v \partial_x f + E \partial_v f = 0, \quad \partial_x E = \int_{\mathbb{D}} f dv - 1,$$
 (1)

with E(t,x) the self-consistent electric field. The model is provided with an initial datum $f_0(x,v)$, periodic conditions in space and vanishing conditions in the velocity direction. Well-posedness of the problem is ensured under a mean electrostatic type condition: $\int_0^L E(t,x)dx = 0$.

A lot of numerical methods have been developed for the approximation of (1). Particle methods [4], in which macro-particles solve the characteristics of the Vlasov equation, have been preferred for a long time because of their low computational cost. These methods are known to be noisy, which might prevent an accurate description of the distribution function, for example, in low density regions. On one side, the more recently developed Eulerian methods discretize the Vlasov equation on a mesh of the phase-space, thus improving the precision; among these Eulerian methods, many variants have been designed [11, 7, 5]. On the other side, discontinuous Galerkin (DG) approach has been introduced for the approximation of transport problems and presents the advantage of using very local data, even for high-order reconstruction. Therefore, coupling the advantages of the semi-Lagrangian method (no theoretical restriction on the time step) with a DG reconstruction seems an attractive strategy. The main scope of this work is to explore and test the efficacy of this numerical method for the approximation of (1). In particular, numerical convergence towards analytical solutions and comparison to a reference method are carefully performed. Furthermore, comparisons with standard methods of the literature on classical plasma physics test cases are performed to evaluate the precision and the characteristics of the DG method.

^{*}INRIA, IRMA, Université de Strasbourg, 7, rue René Descartes, 67084 Strasbourg

[†]IRMA, Université de Strasbourg, 7, rue Ren Descartes, 67084 Strasbourg

[‡]Applied Mathematic Department, University of Valencia, Dr. Moliner 50, 46100 Burjassot (Spain)

As pointed out in first works on the subject, DG reconstruction [1, 2, 13, 18, 12] presents interesting features; as mentioned above, it permits a local reconstruction even when high-order reconstruction is used, which is important when dealing with the parallelization for high-dimensional problems. For Vlasov-based systems, the method is attractive since it is inherently conservative and filamentation or strong gradients can be well described due to the easy use of high-order basis functions.

Thanks to a splitting procedure, the numerical resolution of the Vlasov equation can be reduced to a chain of linear advections and Poisson integrations. Therefore, the present study focuses on the numerical approximation of linear advection using a semi-Lagrangian scheme with a DG reconstruction. More precisely, by means of the Galerkin-characteristics formulation [14, 15, 3, 16] the distribution function at the previous time is integrated on a Lagrangian cell. The projection space has been chosen to be the Lagrange polynomials interpolating the Gauß points in each cell (degrees of freedom). This results in an explicit scheme, because the mass matrix is block diagonal, thus allowing extensions to arbitrarily high orders. In particular, a stability analysis can be performed in the Fourier space [22].

The paper is organized as follows. In Section 1.1 the method is detailed for the one-dimensional linear advection case. Then, in Section 1.2 the stability is studied. Finally, in Section 2 numerical results are presented, with a specific attention to Vlasov-Poisson applications, for which comparisons with a semi-Lagrangian method which cubic splines reconstruction are performed.

1 Numerical method

1.1 1D linear advection

As precised in the introduction, we focus on solving the 1D linear advection problem

$$\begin{cases} \partial_t f + a \partial_x f = 0, \\ f(t = 0, x) = f^0(x), \end{cases}$$
 (2)

where $f:[0,+\infty[\times\Omega\longrightarrow\mathbb{R} \text{ and } a \text{ is a real constant.}]$

1.1.1 Discretization

DG space. - The domain $\Omega = [0,1]$ is partitioned into N intervals $\left\{I_i = [x_{i-1/2}, x_{i+1/2}]\right\}_{i=0,\dots,N-1}$, so that $\Omega = I_0 \cup I_1 \cup \dots \cup I_{N-1}$. For the scope of this work, we shall take homogeneous intervals: $\Delta x = x_{1/2} - x_{-1/2} = x_{3/2} - x_{1/2} = \dots = x_{N-1/2} - x_{N-3/2}$. The projection space is denoted by V^d , which is a discontinuous finite element space

$$V^{d} = \left\{ \psi \in L^{2}(\Omega) : \psi \in \mathbb{P}^{d}(I_{i}), \quad \text{for } i = 0, ..., N - 1 \right\},$$

where $\mathbb{P}^d(I_i)$ denotes the one-variable polynomials of degree at most d, on the interval I_i . Let define the standard projection from $L^2(\Omega)$ onto the finite element space V^d :

$$\omega \mapsto \omega_{i,j} = \langle \omega, \varphi_{i,j} \rangle = \int_{\Omega} \omega(x) \varphi_{i,j}(x) dx,$$

where the $\{\varphi_{i,j}\}_{(i,j)\in\{0,\dots,N-1\}\times\{0,\dots,d\}}$ are a basis for V^d .

The starting point of our strategy is the Galerkin-characteristics method (see [14, 15]). We introduce the following notation: $f^n(x) \simeq f(t^n, x)$ and the time step Δt such that $t^n = n\Delta t$. The idea of

integrating on an interval I_i and following the characteristics backward, which, in the linear case, gives

$$\int_{x_{i-1/2}}^{x_{i+1/2}} f^{n+1}(x)\varphi(x)dx = \int_{x_{i-1/2}}^{x_{i+1/2}} f^{n}\left(\mathcal{X}(t^{n}; t^{n+1}, x)\right)\varphi(x)dx$$

$$= \int_{x_{i-1/2}}^{x_{i+1/2}} f^{n}(x - a\Delta t)\varphi(x)dx$$

$$= \int_{x_{i-1/2}-a\Delta t}^{x_{i+1/2}-a\Delta t} f^{n}(x)\varphi(x + a\Delta t)dx. \tag{3}$$

Here we have, first of all, written the solution at time t^{n+1} in terms of the characteristics $\mathcal{X}(s;t,x)$ defined by

$$\begin{cases} \frac{d}{ds}\mathcal{X}(s) = a \\ \mathcal{X}(t) = x. \end{cases}$$

Then, we have written the explicit expression for the characteristics in the linear advection case, and finally we have changed variables.

Choice of the basis for V^d . - The intervals I_i are subdivided into as many points as the order of the polynomials which we take into account, the subdivision being given by the Gauß points; for more details, we refer to the Appendix A. In each interval I_i we shall have d+1 points, denoted $\{x_{i,j}\}_{(i,j)\in\{0,\dots,N-1\}\times\{0,\dots,d\}}$. As a basis for V^d we shall use the Lagrange polynomials interpolating on the Gauß points $x_{i,j}$, restricted to the interval I_i :

$$\varphi_{i,j}(x) = \begin{cases} \varphi^j[x_{i,0}, x_{i,1}, ..., x_{i,d}](x) & x \in I_i \\ 0 & x \in \Omega \setminus I_i \end{cases} = \begin{cases} \prod_{0 \le l \le d, l \ne j} \frac{x - x_{i,l}}{x_{i,j} - x_{i,l}} & x \in I_i \\ 0 & x \in \Omega \setminus I_i. \end{cases}$$

1.1.2 Numerical scheme

The function f is projected at time t^n on the basis $\{\varphi_{i,j}\}_{(i,j)\in\{0,\dots,N-1\}\times\{0,\dots,d\}}$ as

$$f^{n}(x) = \sum_{i'=0}^{N-1} \sum_{j'=0}^{d} f_{i',j'}^{n} \varphi_{i',j'}(x).$$

$$\tag{4}$$

For a given initial function, the initialization is given by $f_{i,j}^0 = f^0(x_{i,j})$. Injecting the representation (4) into (3) leads to

$$\frac{\Delta x}{2} f_{i,j}^{n+1} \omega_j = \sum_{i',j'} f_{i',j'}^n \int_{x_{i^*-1/2} + \alpha \Delta x}^{x_{i^*+1/2}} \varphi_{i',j'}(x) \varphi_{i,j}(x + a \Delta t) dx$$

$$+ \sum_{i',j'} f_{i',j'}^n \int_{x_{i^*+1/2}}^{x_{i^*+1/2} + \alpha \Delta x} \varphi_{i',j'}(x) \varphi_{i,j}(x + a \Delta t) dx$$

where the index i^* and the number $\alpha \in [0,1[$ are chosen such that $x_{i-1/2} - a\Delta t = x_{i^*-1/2} + \alpha \Delta x$. Their meaning is sketched in Figure 1. Then, using the fact that the basis functions $\varphi_{i,j}$ vanish

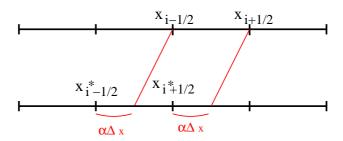


Figure 1: The meaning of the parameters i^* and α .

outside the interval I_i , we get

$$\frac{\Delta x}{2} f_{i,j}^{n+1} \omega_j = \sum_{j'} f_{i^*,j'}^n \int_{x_{i^*-1/2} + \alpha \Delta x}^{x_{i^*+1/2}} \varphi_{i^*,j'}(x) \varphi_{i,j}(x + a \Delta t) dx$$

$$+ \sum_{j'} f_{i^*+1,j'}^n \int_{x_{i^*+1/2}}^{x_{i^*+1/2} + \alpha \Delta x} \varphi_{i^*+1,j'}(x) \varphi_{i,j}(x + a \Delta t) dx.$$

Introducing the notation $\tilde{\varphi}^j(x) = \varphi^j[\tilde{\alpha}_0, \tilde{\alpha}_1, ..., \tilde{\alpha}_d](x)$ and the Gauß weights ω_j (see Appendix A for more details about the notations), the change of variables $x = x_{i^*-1/2} + s\Delta x$ leads to

$$f_{i,j}^{n+1} = \frac{2}{\omega_j} \sum_{j'} f_{i^*,j'}^n \int_{s=\alpha}^1 \tilde{\varphi}^{j'}(s) \tilde{\varphi}^{j}(s-\alpha) ds + \frac{2}{\omega_j} \sum_{j'} f_{i^*+1,j'}^n \int_{s=0}^\alpha \tilde{\varphi}^{j'}(s) \tilde{\varphi}^{j}(s+1-\alpha) ds.$$

Two integrals of (2d+1)-order polynomials have to be evaluated. The changes of variables $s = \alpha + u(1-\alpha)$ in the first integral and $s = \alpha u$ in the second one enable to get

$$f_{i,j}^{n+1} = \frac{2}{\omega_j} \sum_{j'} f_{i^*,j'}^n (1-\alpha) \int_{u=0}^1 \tilde{\varphi}^{j'}(\alpha + u(1-\alpha)) \tilde{\varphi}^{j}(u(1-\alpha)) du$$
$$+ \frac{2}{\omega_j} \sum_{j'} f_{i^*+1,j'}^n \alpha \int_{u=0}^1 \tilde{\varphi}^{j'}(\alpha u) \tilde{\varphi}^{j}(\alpha (u-1) + 1) du,$$

which is computed exactly by using the d+1 Gauß points and weights

$$f_{i,j}^{n+1} = \frac{1}{\omega_j} \sum_{j'} f_{i^*,j'}^n (1-\alpha) \sum_{r=0}^d \omega_r \tilde{\varphi}^{j'} (\alpha + \tilde{\alpha}_r (1-\alpha)) \tilde{\varphi}^j (\tilde{\alpha}_r (1-\alpha))$$

$$+ \frac{1}{\omega_j} \sum_{j'} f_{i^*+1,j'}^n \alpha \sum_{r=0}^d \omega_r \tilde{\varphi}^{j'} (\alpha \tilde{\alpha}_r) \tilde{\varphi}^j (\alpha (\tilde{\alpha}_r - 1) + 1).$$
(5)

Remark The factors 2 that appear are due to the fact that in our notations the weights ω_r are designed for the interval [-1,1], and not for [0,1], therefore we have to divide by its length which is 2. As $L^2(\Omega)$ -norm, $L^1(\Omega)$ -norm and mass for the distribution function f^n we shall use

$$||f^n||_{L^2(\Omega)}^2 = \frac{\Delta x}{2} \sum_{i,j} \omega_j (f_{i,j}^n)^2, \quad ||f^n||_{L^1(\Omega)} = \frac{\Delta x}{2} \sum_{i,j} \omega_j |f_{i,j}^n|, \quad M(f^n) = \frac{\Delta x}{2} \sum_{i,j} \omega_j f_{i,j}^n.$$

The scheme is by construction conservative: $\sum_{i,j} f_{i,j}^n = \sum_{i,j} f_{i,j}^0$.

1.2 Stability of the scheme

In the context of linear advection, we study the amplification factor adapted to the case of the DG scheme, for periodic boundary conditions. We introduce as notation

$$f_k = (f_{k,0}, f_{k,1}, ..., f_{k,d}) \in \mathbb{R}^{d+1}.$$

Using the notations introduced above, we define for $(j, j') \in \{0, ..., d\} \times \{0, ..., d\}$

$$(A_0)_{j,j'} = \frac{1}{\omega_j} (1 - \alpha) \sum_{r=0}^d \omega_r \tilde{\varphi}^{j'} (\alpha + \tilde{\alpha}_r (1 - \alpha)) \tilde{\varphi}^j (\tilde{\alpha}_r (1 - \alpha))$$

$$(A_1)_{j,j'} = \frac{1}{\omega_j} \alpha \sum_{r=0}^d \omega_r \tilde{\varphi}^{j'} (\alpha \tilde{\alpha}_r) \tilde{\varphi}^j (\alpha (\tilde{\alpha}_r - 1) + 1)$$

$$(A_k)_{j,j'} = 0, \ \forall k = 2, \dots N - 1.$$

Without loss of generality, we shall suppose that the displacement is limited to one cell *i.e.* $0 \le \alpha = -\frac{a\Delta t}{\Delta x} < 1$. In this case the DG scheme can be written $f^{n+1} = Af^n$ where the matrix $A \in \mathcal{M}_{d+1}(\mathbb{R})$ is given by

$$A = \begin{pmatrix} A_0 & A_1 & 0 & \dots & 0 \\ 0 & A_0 & A_1 & \ddots & \vdots \\ \vdots & \ddots & \ddots & \ddots & 0 \\ 0 & \dots & 0 & A_0 & A_1 \\ A_1 & 0 & \dots & 0 & A_0 \end{pmatrix}.$$

We now introduce the Fourier transform adapted to vectorial coefficients of \mathbb{R}^{d+1}

$$\left(\mathbb{R}^{d+1}\right)^{N} \longrightarrow \left(\mathbb{C}^{d+1}\right)^{N}
(f_0, f_1, ..., f_{N-1}) \mapsto (\hat{f}_0, \hat{f}_1, ..., \hat{f}_{N-1}),$$

with $\hat{f}_k = \sum_{j=0}^{N-1} e^{-2i\pi kj/N} f_j \in \mathbb{C}^{d+1}$. Similarly, we define the Fourier transform \hat{A}_k of the matrix A:

 $\hat{A}_k = \sum_{j=0}^{N-1} e^{-2i\pi kj/N} A_j \in \mathcal{M}_{d+1}(\mathbb{C})$. With these notations, we can then express the evolution of the

Fourier modes of the solution

$$\hat{f}_k^{n+1} = \sum_{\ell=0}^{N-1} f_\ell^{n+1} e^{-2i\pi\ell k/N} = \sum_{\ell=0}^{N-1} \sum_{j=0}^{N-1} A_{\ell-j} f_j^n e^{-2i\pi\ell k/N}$$

$$= \sum_{j=0}^{N-1} \left(\sum_{\ell=0}^{N-1} A_{\ell-j} e^{-2i\pi(\ell-j)k/N} \right) e^{-2i\pi jk/N} f_j^n = \hat{A}_k \hat{f}_k^n,$$

where the indices are taken modulo N since periodic conditions are considered. If we now diagonalize the matrix \hat{A}_k by $\hat{A}_k = P_k \Delta_k P_k^{-1}$, then recursively $\hat{f}_k^n = P_k (\Delta_k)^n P_k^{-1} \hat{f}_k^0$. In our case, as $A_\ell = 0$ for $\ell = 2, ..., N-1$ we obtain $\hat{A}_k = A_0 + A_1 e^{-2i\pi k/N}$. The amplification factor is then defined as $\rho(k/N) = \max_{0 \le i \le d} |(\Delta_k)_{i,i}|$. In order to have a bounded solution, the amplification factor should satisfy $\rho(\omega) \le 1$ (or $1 - \rho(\omega) \ge 0$), for $0 \le \omega \le 1$. We compare here this amplification factor with others schemes: centered Lagrange interpolation of degree 9 and 17 (LAG9, LAG17) (see [21, 9])

and finite element interpolation of degree 1, 2, 3 and 4 (Q1,Q2,Q3) and Q4). The amplification factor $(1-\rho(\omega))$ of these methods is plotted in Figure 2 for chosen values of $\omega=k/N$, as a function of the displacement $\alpha\in[0,1]$. Note that the finite element interpolation is unstable for a degree greater than 3 (see Q3 and Q4 in Figure 2). We also note that the DG schemes (in Figure 2, we have considered the schemes from degree 0 to 3: DG0, DG1, DG2, DG3) remain stable and become less and less diffusive as the degree increases, as expected. We can also note that the scheme DG0 coincides with the scheme Q1.

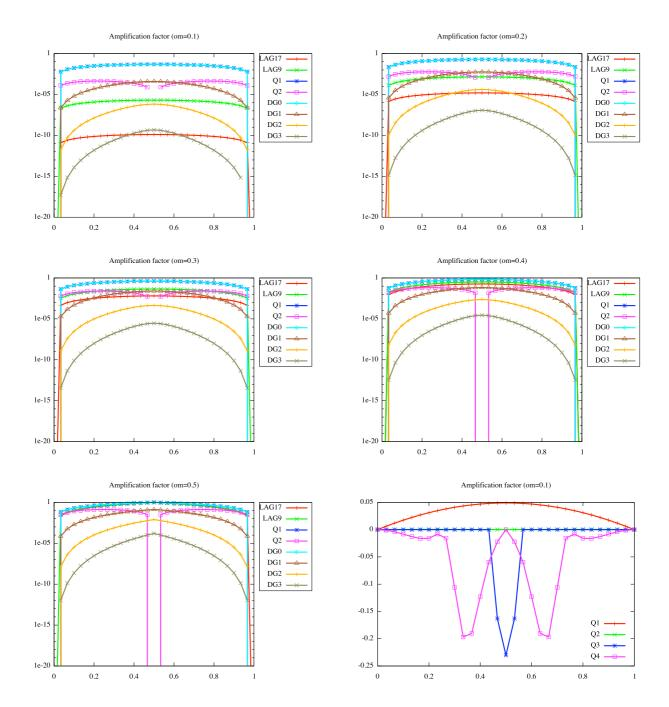


Figure 2: **Amplification factor**: $(1 - \rho(\omega))$ is plotted for different values of ω ($\omega = 0.1, 0.2, 0.3, 0.4, 0.5$ and again 0.1) and different schemes, as a function of the normalized displacement $\alpha \in [0, 1]$.

Extension to the Vlasov-Poisson problem

The Vlasov-Poisson (1) problem involves a distribution function f = f(t, x, v). Instead of solving a full 2D problem, we reduce to the solution of 1D problems of type (2) through the second-order Strang splitting scheme (see [21, 6]). Let us detail the global algorithm for the solving of the Vlasov-Poisson system.

The unknown quantities are then $f_{k,\ell,i,j}^n$ which are approximations of $f(t^n, x_{k,\ell}, v_{i,j})$ where $x_{k,\ell}$ (resp. $v_{i,j}$) corresponds to the ℓ -th Gauß points in the cell k (resp. j-th Gauß points in the cell i). We suppose periodic boundary conditions so that we only have to compute at each time t^n

$$f_{k,\ell,i,j}^n$$
, for $k = 0, \ldots, N_x - 1$, $\ell = 0, \ldots, d$, and $i = 0, \ldots, N_v - 1$, $j = 0, \ldots, d$,

on each Gauß points of each cell. By denoting the transport operator \mathcal{T}_{α}^{x} in the x-direction (or \mathcal{T}_{α}^{v} in the v-direction) described in the previous section, the time splitting algorithm then reads (see [6])

Step 0. Initialization: $f_{k,\ell,i,j} = f_0(x_{k,\ell}, v_{i,j}), \ k = 0, \dots, N_x - 1, \ell = 0, \dots, d, i = 0, \dots, N_v - 1, j = 0, \dots, d.$

Step 1. Half time step shift along the x-axis:

For each
$$i = 0, ..., N_v - 1, j = 0, ..., d, (f_{k,\ell,i,j})_{k=0,\ell=0}^{N_x - 1,d} \to \mathcal{T}_{\alpha}^x((f_{k,\ell})_{k=0,\ell=0}^{N_x - 1,d})$$
 with $\alpha = -v_{i,j}\Delta t/2$.

Step 2. Computation of the charge density $\rho_{k,\ell}$ and of the electric field by integrating the Poisson equation $\partial_x E = \rho - 1$ by using the method proposed in Appendix B.

Step 3. Shift along the v-axis:

For each
$$k = 0, ..., N_x - 1, \ell = 0, ..., d, (f_{k,\ell,i,j})_{i=0,j=0}^{N_v - 1,d} \to \mathcal{T}^v_{\alpha}((f_{k,\ell,i,j})_{i=0,j=0}^{N_v - 1,d})$$
 with $\alpha = -E_{k,\ell}\Delta t$.

Step 4.a Half time step shift along the x-axis:

For each
$$i = 0, ..., N_v - 1, j = 0, ..., d$$
, $(f_{k,\ell,i,j})_{k=0,\ell=0}^{N_x - 1,d} \to \mathcal{T}_{\alpha}^x((f_{k,\ell,i,j})_{k=0,\ell=0}^{N_x - 1,d})$ with $\alpha = -v_{i,j}\Delta t/2$.

For each
$$i = 0, ..., N_v - 1, j = 0, ..., d$$
, $(f_{k,\ell,i,j})_{k=0,\ell=0}^{N_x-1,d} \to \mathcal{T}_{\alpha}^x((f_{k,\ell,i,j})_{k=0,\ell=0}^{N_x-1,d})$ with $\alpha = -v_{i,j}\Delta t/2$.
Step 4.b We have $f_{k,\ell,i,j}^n = f_{k,\ell,i,j}$, for $k = 0, ..., N_x - 1$, $\ell = 0, ..., d$, $i = 0, ..., N_v - 1, j = 0, ..., d$.

Step 4.c Half time step shift along the x-axis:

For each
$$i = 0, ..., N_v - 1, j = 0, ..., d, (f_{k,\ell,i,j})_{k=0,\ell=0}^{N_x - 1,d} \to \mathcal{T}_{\alpha}^x((f_{k,\ell,i,j})_{k=0,\ell=0}^{N_x - 1,d})$$
 with $\alpha = -v_{i,j}\Delta t/2$.

Step 5. $n \to n+1$ and loop to Step 2.

Note that if we make no diagnostic of the distribution function, we can simplify **Step 4.a-c** into

Step 4. Shift along the x-axis:

For each
$$i = 0, ..., N_v - 1, j = 0, ..., d$$
, $(f_{k,\ell,i,j})_{k=0,\ell=0}^{N_x - 1,d} \to \mathcal{T}_{\alpha}^x((f_{k,\ell,i,j})_{k=0,\ell=0}^{N_x - 1,d})$ with $\alpha = -v_{i,j}\Delta t$.

2 Numerical experiments

This section is devoted to the numerical experiments of the new method. First, tests are performed on the linear advection, on which order in space can be verified. Then, the extension to the Vlasov-Poisson case is tackled. Some comparisons with the semi-Lagrangian method with cubic splines interpolation are also presented.

2.11D linear advection

To validate the implementation, the linear advection with periodic boundary conditions is studied

$$\partial_t f + \partial_x f = 0, \quad t \ge 0, \quad x \in [0, 1].$$

For a given initial condition $f_0(x), x \in [0,1]$, the numerical solution is compared to the analytical one $f(t, x) = f_0(x - t), \forall t \ge 0.$

Two different initial profiles (a regular and a discontinuous one) are considered to verify the order-in-space of the method. As diagnostics, the L^p -norms $(p = 1, 2, \infty)$ of the difference between the numerical and the analytical solutions are plotted in Figure 3 and Figure 4 (the errors are plotted as a function of the number of points in log-log scale). We observe that for a smooth initial profile, the order of the method is greater than (d+1); it is not true for the discontinuous case since the method is of order 1 for every degree of the basis of the DG space. The numerically computed slopes are given in the associated figures.

2.2 One-dimensional Landau damping

We are now interested in the numerical solution of the initial value Vlasov-Poisson problem

$$\begin{cases} \partial_t f + v \partial_x f + E \partial_v f = 0, & \partial_x E = \int_{\mathbb{R}} f dv - 1, \\ f_0(x, v) = \frac{e^{-v^2/2}}{\sqrt{2\pi}} \left(1 + \alpha \cos(kx) \right). \end{cases}$$

For the linear regime ($\alpha = 0.001$), we consider the numerical phase-space interval $(x, v) \in [0, 2\pi/k] \times [-6, 6]$. For the nonlinear regime ($\alpha = 0.5$), we choose $(x, v) \in [0, 2\pi/k] \times [-9, 9]$.

The algorithm is based on a Strang splitting procedure so that the x and v-advections are nothing else but the linear advections validated just above. Between two successive advections, the electric field has to be computed on the degrees of freedom so that a standard spectral solver cannot be easily used. Details about the computation of the electrostatic field are done in Appendix B.

Linear regime. The DG method is running with $N_x = N_v = 30$ points and 5 Gauß points per cell enable to reconstruct a 4-th order polynomial. In the linear regime, the L^2 -norm of the electric field is known to decay exponentially in time, the rate of which can be computed a priori (see [19, 8]). In Table 1 the numerical decay rate together with the period of the oscillations are presented, for different values of the initial mode k. We observe that they are in a very good agreement with the linear theory.

Nonlinear regime. For the nonlinear case ($\alpha = 0.5$ in the initial condition), the linear theory cannot be applied so that the validation is performed through the conserved quantities of the model or by comparing DG with methods available in the literature.

In Figure 5, the evolution of the distribution function is plotted together with its space averaging $\int_0^{2\pi/k} f(t,x,v)dx$. We can observe that the method is able to capture the typical filamentation in the phase-space and nevertheless to remain stable. After large time, the velocity distribution, which presents strong oscillations during the evolution, is finally smoothed, as well as the distribution function itself which presents trapped particles on its tail.

In Figure 6 the DG method is compared to the backward semi-Lagrangian method with cubic spline reconstruction (BSL). To do this, the numerical parameters are chosen as follows: for BSL $N_x = N_v = 150$ and we make vary the degree for the DG method such that the product $(d+1) \times N_x = (d+1) \times N_v$ is nearly constant equal to 150, with d=2,3,4,5 ($d=2,N_x=50$; $d=3,N_x=38$; $d=4,N_x=30$; $d=5,N_x=25$). As diagnostics, we consider the electric energy (in log scale) and the time history of conserved quantities (L^1 and L^2 -norms).

First, in Figure 6, we can observe the good behavior of the present method compared to BSL. As the degree increases, we observe that the L^2 -norm is becoming closer and closer to that of BSL which is well known to be very little diffusive. The L^2 -norm decreases with time since, as observed before, the small structures are diffused when they become lower to the size of the mesh. These observation are compatible with results of the literature (see [11, 7, 5]). The L^1 -norm is not preserved since, as we deal with high-order methods, some negative values are created; however, this is of lower importance compared to the BSL method.

Finally, in Figure 7 we show how the increase in the order-in-space d (N_x and N_v are fixed to 30) of the method improves the resolution of the filamentation. This relatively easy increase of the order-in-space is one of the advantages of the approach. Obviously, the results are improved by increasing d.

k	$\alpha = 0.001 \text{ (linear)}$	$\alpha = 0.5 \text{ (nonlinear)}$
0.2	$\pm 1.07154 + 6.81267 \times 10^{-5}i$	$\pm 1.09402 - 0.00107607i$
	$(\pm 1.0640 - 5.51 \times 10^{-5}i)$	
0.3	$\pm 1.16209 - 0.0124224i$	$\pm 1.30507 - 0.128511i$
	$(\pm 1.1598 - 0.0126i)$	
0.4	$\pm 1.28645 - 0.0659432i$	$\pm 1.3581 - 0.205133i$
	$(\pm 1.2850 - 0.0661i)$	
0.5	$\pm 1.41696 - 0.152849i$	$\pm 1.47343 - 0.279512i$
	$(\pm 1.4156 - 0.1533i)$	

Table 1: **1D linear Landau damping.** The decay rate and period of the oscillations of the electric field in the linear Landau problem, and its comparisons with the results in [19] (in the parentheses). Here, d = 4, $N_x \times N_v = 30 \times 30$. The time step is chosen by the method itself in order to limit the displacements to one cell.

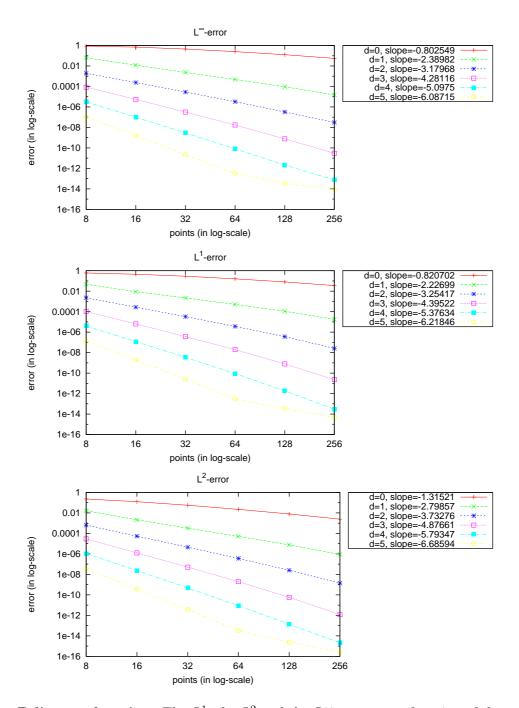


Figure 3: **1D linear advection.** The L^1 , the L^2 and the L^∞ errors as a function of the number of points, committed with respect to the exact solution, for the initial function $f^0(x) = \sin(2\pi x - \pi)$, in the interval [0,1] with periodic boundary conditions.

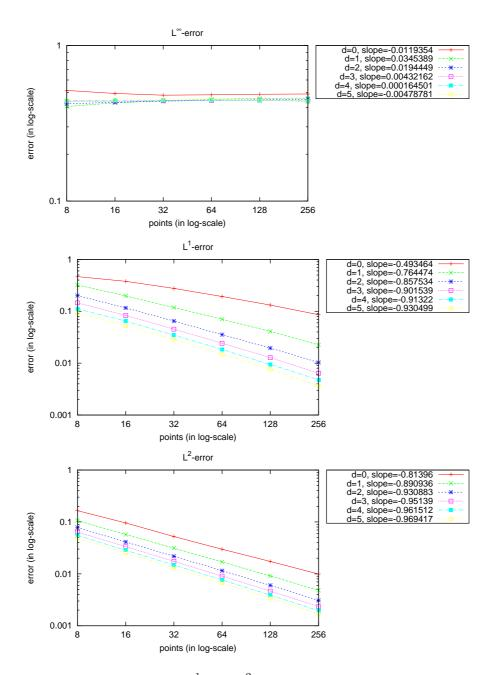


Figure 4: **1D linear advection.** The L^1 , the L^2 and the L^∞ errors as a function of the number of points, committed with respect to the exact solution, for the initial function $f^0(x) = \chi_{[0,\frac{1}{2}]}(x)$, in the interval [0,1] with periodic boundary conditions.

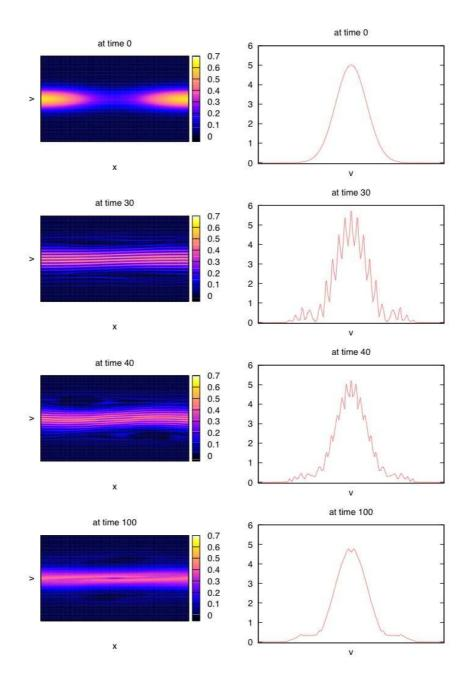


Figure 5: **Strong Landau damping.** The evolution of the distribution function and the velocity distribution for the nonlinear Landau damping. Here d=4, $N_x\times N_v=30\times 30$, the time step Δt is chosen by the method itself in order to limit the displacement to one cell.

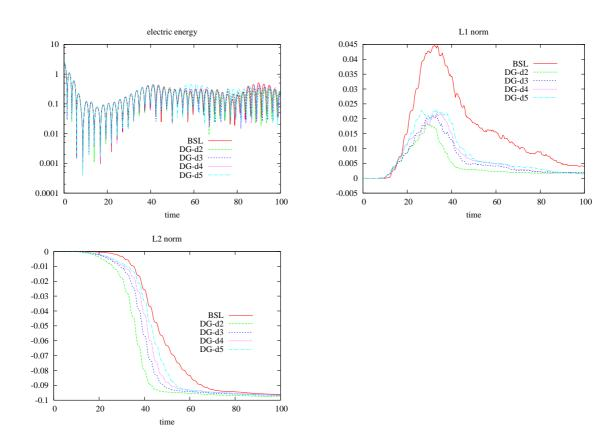


Figure 6: **Strong Landau damping.** The time evolution of the scalar magnitudes for the strong Landau damping test with a cubic splines reconstruction and DG method. Here $N_x = N_v = 150$ for BSL and $d, N_x = N_v$ such that $(d+1) \times N_x = (d+1) \times N_v$ is nearly fixed to 150 for DG (d=2,3,4,5). The time step is $\Delta t = 0.1$ for both methods. Left: electric energy (log scale); middle: L^1 -norm; right: L^2 -norm.

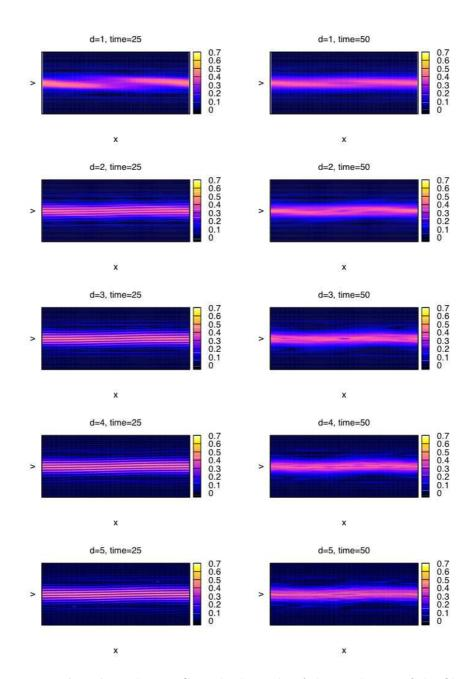


Figure 7: **Strong Landau damping.** DG method: study of the resolution of the filamentation of the phase-space for different values of d. Here $N_x = N_v = 30$.

2.3 The Bump-On-Tail problem

The Vlasov-Poisson equation is also solved, but the initial condition is chosen as follows (see [20, 17]):

 $f_0(x,v) = \frac{9}{10\sqrt{2\pi}}e^{-v^2/2} + \frac{2}{10\sqrt{2\pi}}e^{-2|v-4.5|^2}(1 + 0.03\cos(0.3x))$

in the interval $(x, v) \in [0, 20\pi] \times [-9, 9]$. For this system, an instability is expected so that three vortices are created which travel periodically in the phase-space. This problem is a challenging benchmark because it requires the solver to be accurate to describe the filamentation and to keep the three vortices separated. In Figure 8, we sketch the evolution of the distribution function in the phase-space as well as the evolution of the electric energy. For this latter quantity, the maximum is reached at $t \approx 20$ (after the linear part), and a periodic behavior can be observed, on which fast oscillations are superimposed. This is in very good agreement with the results in the literature [20, 17, 7].

Results obtained by a cubic splines interpolation (BSL) are also presented for comparison (see Figure 9), with $N_x = N_v = 150$ and $\Delta t = 0.1$. The methods are very close. Keeping fixed the quantity $(d+1) \times N_x = (d+1) \times N_v$ in the DG methods, we can compare with the BSL method. We can observe that d=3 leads to the merging of vortices (breaking of the oscillating behavior of the electric energy at $t \approx 320$). When the degree increases however, this breaking disappears and the behavior is comparable to that of BSL. Note that the breaking which occurs for d=5, $N_x=N_v=25$ is explained by the low number of cells; by increasing it to $N_x=N_v=30$, the breaking can be pushed back (see Figure 8). The L^2 -norm is well conserved (in a better way compared to BSL for this test case); as previously, we observe that the positivity is not ensured since the L^1 -norm is not preserved (it is less preserved compared to BSL). However, the total energy is quite well preserved compared to BSL, even with d=2. Obviously, slope limiters would be added to ensure positivity, but the conservation of the other invariants (total energy and L^2 -norm) will then deteriorate (see [7]).

3 Conclusions

We have shown that DG schemes are a valid tool to solve kinetic problems, and set the basis for their use in more complicated problems. The order of the method has been carefully validated against analytical solution but also against BSL on classical test cases of plasma physics through the Vlasov-Poisson model.

Natural extensions of this approach consist in the non constant advection case which arises in gyrokinetic models for example. Furthermore, slope limiters to ensure positivity or to limit the spurious oscillations can be introduced as in [23].

A The Gauß points

First of all we have to compute the Gauß points $\{\alpha_0, ..., \alpha_d\}$ in the interval [-1, 1] and their corresponding weights $\{\omega_0, ..., \omega_d\}$. These are uniquely determined by imposing

$$\int_{-1}^{1} f(x)dx = \sum_{i=0}^{d} \omega_i f(\alpha_i)$$

for all polynomials $f \in \mathbb{P}^{2d+1}(\mathbb{R})$. Equivalently, the points α_i are given as the zeros of the Legendre polynomial L_{d+1} which are recursively defined by

$$L_0 = 1, L_1 = x, \dots L_{n+1}(x) = \frac{(2n+1)xL_n(x) - nL_{n-1}(x)}{n+1}.$$

The weights are computed through the formula $\omega_k = \int_{-1}^1 \varphi^k[\alpha_0, ..., \alpha_d](x) dx, \quad k = 0, ..., d.$

d	α_i	ω_i
0	$\alpha_0 = 0$	$\omega_0 = 0$
1	$\alpha_0 = -\alpha_1 = -\frac{1}{\sqrt{3}} \approx -0.57735026918962576449$	$\omega_0 = \omega_1 = 1$
2	$\alpha_0 = -\alpha_2 = -\sqrt{\frac{3}{5}} \approx -0.77459666924148337704$	$\omega_0 = \omega_2 = \frac{5}{9} \approx 0.555555555555555555$
	$\alpha_1 = 0$	$\omega_1 = \frac{8}{9} \approx 0.8888888888888888888$
3	$\alpha_0 = -\alpha_3 = \approx -0.86113631159405257524$	$\omega_0 = \omega_3 \approx 0.34785484513745385725$
	$\alpha_1 = -\alpha_2 \approx -0.33998104358485626481$	$\omega_1 = \omega_2 \approx 0.65214515486254614262$
4	$\alpha_0 = -\alpha_4 \approx -0.9061798459386639928$	$\omega_0 = \omega_4 \approx 0.23692688505618908751$
	$\alpha_1 = -\alpha_3 \approx -0.53846931010568309104$	$\omega_1 = \omega_3 \approx 0.47862867049936646804$
	$\alpha_2 = 0$	$\omega_2 \approx 0.5688888888888888888$
5	$\alpha_0 = -\alpha_5 \approx -0.93246951420315202781$	$\omega_0 = \omega_5 \approx 0.17132449237917034504$
	$\alpha_1 = -\alpha_4 \approx -0.66120938646626451366$	$\omega_1 = \omega_4 \approx 0.36076157304813860757$
	$\alpha_2 = -\alpha_3 \approx -0.23861918608319690863$	$\omega_2 = \omega_3 \approx 0.46791393457269104739$
6	$\alpha_0 = -\alpha_6 \approx -0.94910791234275852453$	$\omega_0 = \omega_6 \approx 0.12948496616886969327$
	$\alpha_1 = -\alpha_5 \approx -0.74153118559939443986$	$\omega_1 = \omega_5 \approx 0.2797053914892766679$
	$\alpha_2 = -\alpha_4 \approx -0.40584515137739716691$	$\omega_2 = \omega_4 \approx 0.38183005050511894495$
	$\alpha_3 = 0$	$\omega_3 \approx 0.41795918367346938776$
7	$\alpha_0 = -\alpha_7 \approx -0.96028985649753623168$	$\omega_0 = \omega_7 \approx 0.10122853629037625915$
	$\alpha_1 = -\alpha_6 \approx -0.79666647741362673959$	$\omega_1 = \omega_6 \approx 0.22238103445337447054$
	$\alpha_2 = -\alpha_5 \approx -0.52553240991632898582$	$\omega_2 = \omega_5 \approx 0.31370664587788728734$
	$\alpha_3 = -\alpha_4 \approx -0.18343464249564980494$	$\omega_3 = \omega_4 \approx 0.36268378337836198297$
8	$\alpha_0 = -\alpha_8 \approx -0.96816023950762608984$	$\omega_0 = \omega_8 \approx 0.081274388361574411972$
	$\alpha_1 = -\alpha_7 \approx -0.8360311073266357943$	$\omega_1 = \omega_7 \approx 0.18064816069485740406$
	$\alpha_2 = -\alpha_6 \approx -0.61337143270059039731$	$\omega_2 = \omega_6 \approx 0.26061069640293546232$
	$\alpha_3 = -\alpha_5 \approx -0.32425342340380892904$	$\omega_3 = \omega_5 \approx 0.31234707704000284007$
	$\alpha_4 = 0$	$\omega_4 \approx 0.33023935500125976316$
9	$\alpha_0 = -\alpha_9 \approx -0.97390652851717172008$	$\omega_0 = \omega_9 \approx 0.066671344308688137594$
	$\alpha_1 = -\alpha_8 \approx -0.86506336668898451073$	$\omega_1 = \omega_8 \approx 0.14945134915058059315$
	$\alpha_2 = -\alpha_7 \approx -0.67940956829902440623$	$\omega_2 = \omega_7 \approx 0.219086362515982044$
	$\alpha_3 = -\alpha_6 \approx -0.4333953941292471908$	$\omega_3 = \omega_6 \approx 0.26926671930999635509$
	$\alpha_4 = -\alpha_5 \approx -0.14887433898163121088$	$\omega_4 = \omega_5 \approx 0.29552422471475287017$
10	$\alpha_0 = -\alpha_{10} \approx -0.9782286581460569928$	$\omega_0 = \omega_{10} \approx 0.055668567116173666483$
	$\alpha_1 = -\alpha_9 \approx -0.88706259976809529908$	$\omega_1 = \omega_9 \approx 0.12558036946490462463$
	$\alpha_2 = -\alpha_8 \approx -0.73015200557404932409$	$\omega_2 = \omega_8 \approx 0.18629021092773425143$
	$\alpha_3 = -\alpha_7 \approx -0.51909612920681181593$	$\omega_3 = \omega_7 \approx 0.23319376459199047992$
	$\alpha_4 = -\alpha_6 \approx -0.26954315595234497233$	$\omega_4 = \omega_6 \approx 0.26280454451024666218$
	$\alpha_5 = 0$	$\omega_5 \approx 0.27292508677790063071$

Table 2: The Gauß points and weights, for the polynomials up to degree 10, computed for the interval [-1,1]. Note that the sum of the ω_r gives the length of the interval.

We introduce the notation $\tilde{\alpha}_i$ for the Gauß points on the interval [0,1]: $\tilde{\alpha}_i = (1+\alpha_i)/2$. The Gauß points inside each interval I_i are given by $x_{i,j} = x_{i-1/2} + \tilde{\alpha}_j \Delta x_i$, for i = 0, ..., N-1, and j = 0, ..., d.

B Solving the Poisson equation

We propose a simple method to solve the Poisson equation $\partial_x E = \rho$ with the constraint $\int_0^L E(t,x)dx = 0$, to get the electric field at the Gauß points. The neutrality constraint $\int_0^L \rho(x)dx = 0$ corresponds to periodicity conditions on the electric field E(L) = E(0).

The solution to the 1D Poisson equation is given by

$$E(x) = \int_0^L K(x, y) \left[\rho(y) - 1 \right] dy = \frac{1}{L} \int_0^L y \rho(y) dy - \int_x^L \rho(y) dy,$$

where K is the Green kernel

$$K(x,y) = \begin{cases} \frac{y}{L} & y \in (0,x), \\ \frac{y}{L} - 1 & y \in (x,L). \end{cases}$$

Discretization. - The density ρ is represented on the DG basis by $\rho(x) = \sum_{i,j} \rho_{i,j} \varphi_{i,j}(x)$. Then,

$$E_{i,j} = \frac{1}{L} \frac{\Delta x}{2} \sum_{i',j'} x_{i',j'} \omega_{j'} \rho_{i',j'} - \int_{x_{i,j}}^{x_{i+1/2}} \rho(y) dy - \int_{x_{i+1/2}}^{L} \rho(y) dy$$

$$= \frac{1}{L} \frac{\Delta x}{2} \sum_{i',j'} x_{i',j'} \omega_{j'} \rho_{i',j'} - \int_{x_{i,j}}^{x_{i+1/2}} \rho(y) dy - \frac{\Delta x}{2} \sum_{i'=i+1}^{N-1} \sum_{i'=0}^{d} \omega_{j'} \rho_{i',j'}.$$

We still have to treat the term $\int_{x_{i,j}}^{x_{i+1/2}} \rho(y) dy$:

$$\begin{split} \int_{x_{i,j}}^{x_{i+1/2}} \rho(y) dy &= \int_{x_{i,j}}^{x_{i+1/2}} \sum_{i',j'} \rho_{i',j'} \varphi_{i',j'}(y) dy = \sum_{i',j'} \rho_{i',j'} \int_{x_{i,j}}^{x_{i+1/2}} \varphi_{i',j'}(y) dy \\ &= \sum_{j'} \rho_{i,j'} \int_{x_{i,j}}^{x_{i+1/2}} \varphi_{i,j'}(y) dy = \sum_{j'} \rho_{i,j'} \Delta x \int_{s=\tilde{\alpha}_j}^1 \tilde{\varphi}^{j'}(s) ds \text{ (with } y = x_{i-1/2} + s \Delta x) \\ &= \sum_{j'} \rho_{i,j'} \Delta x (1 - \tilde{\alpha}_j) \int_{u=0}^1 \tilde{\varphi}^{j'}(\tilde{\alpha}_j + u(1 - \tilde{\alpha}_j)) du \text{ (with } s = \tilde{\alpha}_j + u(1 - \tilde{\alpha}_j)) \\ &= \frac{\Delta x}{2} (1 - \tilde{\alpha}_j) \sum_{i'} \rho_{i,j'} \sum_{r=0}^d \omega_r \tilde{\varphi}^{j'}(\tilde{\alpha}_j + \tilde{\alpha}_r (1 - \tilde{\alpha}_j)). \end{split}$$

We finally have obtained the following expression for the electric field at the Gauß points

$$E_{i,j} \approx \frac{\Delta x}{2L} \sum_{i',j'} x_{i',j'} \omega_{j'} \rho_{i',j'} - \frac{\Delta x}{2} (1 - \tilde{\alpha}_j) \sum_{j'} \rho_{i,j'} \sum_{r=0}^{d} \omega_r \tilde{\varphi}^{j'} (\tilde{\alpha}_j + \tilde{\alpha}_r (1 - \tilde{\alpha}_j)) - \frac{\Delta x}{2} \sum_{i'=i+1}^{N-1} \sum_{j'=0}^{d} \omega_{j'} \rho_{i',j'}.$$

References

- [1] B. Ayuso de Dios, J. A. Carrillo, C.-W. Shu, Discontinuous Galerkin methods for the multi-dimensional Vlasov-Poisson problem, Preprint UAB.
- [2] B. AYUSO, J. A. CARRILLO, C.-W. Shu, Discontinuous Galerkin Methods for the one-dimensional Vlasov-Poisson System, Preprint UAB.
- [3] R. Bermejo, Analysis of an algorithm for the Galerkin-characteristic method, Numer. Math. 60, pp. 163-194, (1991).
- [4] C.K. BIRDSALL, A.B. LANGDON, *Plasma Physics via Computer Simulation*, Inst. of Phys. Publishing, Bristol/Philadelphia, 1991.
- [5] J.A. CARRILLO, F. VECIL, Non oscillatory interpolation methods applied to Vlasov-based models, SIAM Journal of Scientific Computing 29, 1179-1206, 2007.
- [6] C.Z. Cheng and G. Knorr, The integration of the Vlasov equation in configuration space, J. Comput. Phys. 22, pp. 330-351, (1976).
- [7] N. CROUSEILLES, M. MEHRENBERGER, E. SONNENDRCKER, Conservative semi-Lagrangian schemes for the Vlasov equation, J. Comput. Phys. 229, (2010), pp 1927-1953.

- [8] N. CROUSEILLES, T. RESPAUD, E. SONNENDRCKER, A forward semi-Lagrangian method for the numerical solution of the Vlasov equation, Comput. Phys. Comm., 180, pp. 1730-1745, (2009).
- [9] B. Després, Uniform asymptotic stability of Strang's explicit schemes, SIAM J. Numer. Anal. 47, pp. 3956-3976, (2009).
- [10] E. Fijalkow, A numerical solution to the Vlasov equation, Comput. Phys. Commun. 116, pp. 319-328, (1999).
- [11] F. Filbet, E. Sonnendrücker, Comparison of Eulerian Vlasov solvers, Comput. Phys. Commun. 151, pp. 247-266, (2003).
- [12] H.E. HEATH, I.M. GAMBA, P.J. MORRISON, C. MICHLER, A discontinuous Galerkin method for the Vlasov-Poisson system, preprint.
- [13] A. Mangeney, F. Califano, C. Cavazzoni, P. Travnicek, A Numerical Scheme for the Integration of the VlasovMaxwell System of Equations, J. Comput. Phys. 179, 495538 (2002).
- [14] K.W. MORTON, Shock capturing, fitting and recovery, Proceeding 8-th Internat. Conf. Numer. Meth. in Fluid Dynamics, Lecture note in Physics 170, E. Krause Ed., Springer-Verlag, Berlin, 1982, pp. 77-93
- [15] K.W. Morton, Generalized Galerkin methods for hyperbolic problems, Comput. Methods Appl. Mech. Engrg. 52, pp. 847-871, 1985.
- [16] K.W. MORTON, A. PRIESTLEY, E. Suli, Stability of the Lagrange-Galerkin method with non-exact integration, RAIRO 22, pp. 625-653, (1988).
- [17] T. NAKAMURA, T. YABE, Cubic interpolated propagation scheme for solving the hyperdimensional Vlasov-Poisson equation in phase space, Comput. Phys. Commun. 120, pp. 122-154, (1999).
- [18] J. Qiu, Positivity preserving semi-Lagrangian discontinuous Galerkin method and application to kinetic equations, Joint SIAM/RSME-SCM-SEMA Meeting, June 2010.
- [19] E. Sonnendrücker, Approximations numérique des équations Vlasov-Maxwell, (Notes du Cours M2), (2010).
- [20] M. Shoucri, Nonlinear evolution of the bump-on-tail instability, Phys. Fluids 22, p. 38, (1978).
- [21] G. Strang, On the construction and comparison of difference schemes, SIAM J. Numer. Anal. 5, pp. 506-517, (1968).
- [22] M. Zhang, C.-W. Shu, Fourier analysis for discontinuous Galerkin and related methods, Chinese Sci Bull, 2009, 54: 1809-1816, doi: 10.1007/s11434-009-0365-2.
- [23] X. Zhang and C.-W. Shu, On positivity preserving high order discontinuous Galerkin schemes for compressible Euler equations on rectangular meshes, J. Comput. Phys., 229 (2010), pp. 8918-8934.

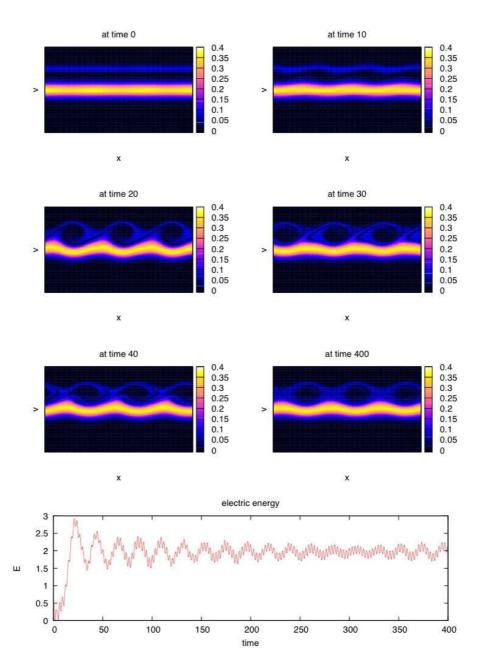


Figure 8: **Bump-On-Tail.** The evolution of the distribution functions for the Bump-On-Tail, and of the electric energy. Here d=5, $N_x \times N_v=30 \times 30$, the time step Δt is chosen by the method itself in order to limit the displacement to one cell.

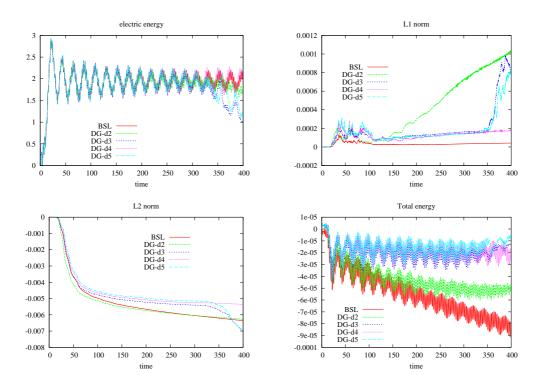


Figure 9: **Bump-On-Tail.** The time evolution of the scalar magnitudes for the Bump-On-Tail with a BSL and DG method. Here $N_x = N_v = 150$ for BSL and $(d+1) \times N_x = (d+1) \times N_v$ is kept nearly constant equal to 150: $d=2, N_x=N_v=50$; $d=3, N_x=N_v=38$; $d=4, N_x=N_v=30$; $d=5, N_x=N_v=25$. The time step is $\Delta t=0.1$ for both methods. Top left: electric energy; top right: L^1 -norm; bottom left: L^2 -norm; bottom right: total energy.