# AQ: 1 Error distribution in randomly perturbed orbits

Ph. Marie,<sup>1,a)</sup> G. Turchetti,<sup>2,b)</sup> S. Vaienti,<sup>1,3,c)</sup> and F. Zanlungo<sup>2,d)</sup>

<sup>1</sup>Centre de Physique Théorique, CNRS, UMR-6207, Universités d'Aix-Marseille I, II,

Provence-Alpes-Côte-d'Azur 13284, France and Université du Sud, Toulon-Var, Toulon 83130, France

<sup>2</sup>Department of Physics and Centro Galvani, University of Bologna, Bologna 40126, Italy

<sup>3</sup>Fédération de Recherche des Unités de Mathématiques de Marseille (FRUMAM), CPT,

Luminy Case 907, F-13288 Marseille Cedex 9, France

8 (Received 18 May 2009; accepted 3 November 2009; published online xx xx xxxx)

9 Given an observable f defined on the phase space of some dynamical system generated by the map T, we consider the error between the value of the function  $f(T^n x_0)$  computed at time n along the 10 orbit with initial condition  $x_0$ , and the value  $f(T_{\omega}^n x_0)$  of the same observable computed by replacing 11 the map  $T^n$  with the composition of maps  $T_{\omega_1} \circ \cdots \circ T_{\omega_1}$ , where each  $T_{\omega}$  is chosen randomly, by 12 varying  $\omega$ , in a neighborhood of size  $\varepsilon$  of  $T^n$ . We show that the random variable  $\Delta_n^{\varepsilon} \equiv f(T^n x_0)$ 13 14  $-f(T^{\alpha}_{\omega}x_0)$ , depending on the initial condition  $x_0$  and on the choice of the realization  $\omega$ , will converge in distribution when  $n \rightarrow \infty$  to what we call the *asymptotic error*. We study in detail the 15 density of the distribution function of the asymptotic error for a wide class of dynamical systems 16 perturbed with additive noise: for a few of them we give rigorous results, for the others we provide 17 a numerical investigation. Our study is intended as a model for the effects of numerical noise due 18 19 to roundoff on dynamical systems. © 2009 American Institute of Physics. [doi:10.1063/1.3267510]

20

2

3 4

5

6

7

21 In the present paper we study the effect of a random 22 perturbation on the orbit of a discrete dynamical system. **23** We analyze the statistics of global errors  $\Delta_n^{\varepsilon}$ , i.e., of the 24 algebraic difference at iteration *n* between the exact orbit 25 and an orbit perturbed at each step with a random error **26** of order  $\varepsilon$ , by providing exact results for two model 27 maps, regular and chaotic, respectively, and stating a 28 general theorem on their asymptotics. This analysis sug-29 gests the existence of a time scale depending on  $\varepsilon$  for the 30 convergence to the asymptotic error distribution. The **31** scale is basically  $\log(1/\varepsilon)$  for chaotic maps and  $\varepsilon^{-2}$  for 32 regular maps and it is related to the interplay of the noise 33 with the exponential or linear divergence of nearby or-34 bits. The present paper provides, on rigorous grounds, 35 the framework suitable to perform a systematic analysis 36 of the statistics of the global error due to roundoff. In a 37 future work and by using the numerical tools developed **38** here, we will compare the results of this paper with those **39** obtained using pure roundoff noise to check if the same 40 qualitative behavior (i.e., the same time scales for the 41 convergence to the asymptotic error distribution) holds. 42

## 43 I. INTRODUCTION

The reliability of numerical computations for discrete 45 dynamical systems, where the only source of errors is due to 46 the representation of real numbers by finite strings and to 47 roundoff in arithmetic operations, is a long standing ques-48 tion. The algorithms used to implement roundoff arithmetic 49 are not universal but depend on the hardware. As a consequence a rigorous analysis of the propagation of errors due to <sup>50</sup> roundoff in floating point computations is largely <sup>51</sup> incomplete.<sup>1</sup> The relative error  $\eta$  defined by  $x^*=x(1+\eta)$ , <sup>52</sup> where  $x^*$  is the floating point representation of the real number x, grows when an iterative procedure is applied and the <sup>54</sup> numerical orbit  $x_n^*=T_*x_{n-1}^*$  may diverge with respect to the <sup>55</sup> true orbit  $x_n=Tx_{n-1}$ , where T is the map acting on the space <sup>56</sup> X and  $T_*$  is its floating point representation. We also stress <sup>57</sup> that the numerical inverse of a map  $T_*^{-1}$ , computed by implementing the algorithm which defines the true inverse  $T^{-1}$ , is <sup>59</sup> not exact. The distance  $d(\cdot, \cdot)$  between the true orbit and the <sup>60</sup> numerical one is in general not known; however if in a single <sup>61</sup> iteration it remains bounded  $d(x_{n+1}^*, Tx_n^*) \equiv d(T_*x_n^*, Tx_n^*) < \varepsilon$ , <sup>62</sup> then we say that the numerical orbit is an  $\varepsilon$  pseudo-orbit, and <sup>63</sup> some theoretical results are available if the map is mixing. <sup>64</sup>

The reversibility error after *n* iterations  $d(x_*, T_*^{-n} \circ T_*^n x_*)$  65 has a growth rate comparable to  $d(T^n x_*, T^n_* x_*)$ . Even though 66 arithmetic with roundoff is deterministic it is often assumed 67 that the sequence of errors is random. If so, letting  $Tx_n^*$  68  $-T_*x_n^* = \varepsilon \xi_n$ , the pseudo-orbit  $x_n^*$  appears to be generated by a 69 map  $T_*x = Tx + \varepsilon \xi$  randomly perturbed with an additive noise. 70 To prove that for any given initial point  $x_*$  the sequence  $\xi_n$  is 71 actually equivalent to the realization of a random process and 72 to specify its properties is once more a hard theoretical task. 73 Nevertheless it is possible to investigate numerically the sta- 74 tistics of the pseudorandom sequence  $\xi_n$  by evaluating T with 75 a much higher accuracy with respect to  $T_*$  so that we may 76 neglect the difference with the exact result, at least below a 77 significant time scale. To carry out this program it is critical 78 to have some analytical estimates to guide our numerical 79 investigations. In particular we need to know how the statis- 80 tics of global errors  $\Delta_n = T_*^n x_* - T^n x$  changes, evolving from 81 the initial distribution  $\rho_0(x) = \delta(x)$  to the asymptotic distribu- 82 tion  $\rho_{\infty}(x)$ . This program differs radically from the search of 83

<sup>&</sup>lt;sup>a)</sup>Electronic mail: pmarie@cpt.univ-mrs.fr.

<sup>&</sup>lt;sup>b)</sup>Electronic mail: turchetti@bo.infn.it.

<sup>&</sup>lt;sup>c)</sup>Electronic mail: vaienti@cpt.univ-mrs.fr.

<sup>&</sup>lt;sup>d)</sup>Electronic mail: zanlungo@bo.infn.it.

<sup>84</sup> a true orbit, close to the pseudo-orbit, whose existence is **85** assured by the shadowing lemma.<sup>2-8</sup>

In the present work we compare the true orbit  $T^n x_0$  and 86 **87** an  $\varepsilon$ -pseudo-orbit  $\{x'_n\}_{n\geq 0}$  starting from the same initial point **88**  $x_0$  and analyze the probability distribution function of the **89** algebraic error  $f(T^n x_0) - f(x'_n)$ , where f is a smooth observ-90 able over X. More specifically we consider the case in which 91 the pseudo-orbit is a random perturbation of the true orbit 92 and provide analytical results to validate the numerical com-93 putations. The statistical analysis of actual roundoff errors is 94 postponed to a forthcoming paper.

95 We consider a class  $\mathcal{M}$  of dynamical systems with 96 strong mixing properties (see Sec. II for a rigorous defini-97 tion) for which exact results are proved and integrable dy-98 namical systems as well. The error induced by a random 99 perturbation of the map T in the computation of a smooth **100** observable *f* is defined by

$$\Delta_n^{\varepsilon} = f(T^n x) - f(T^n_{\omega} x), \qquad (1)$$

**102** where  $T_{\omega}^n = T_{\omega_1} \circ \cdots \circ T_{\omega_n}$ ,  $|\omega_i| \le \varepsilon$ . This random variable is 103 taken with respect to the probability measure given by the 104 direct product of the Lebesgue measure m over X and the **105** measure  $\theta_{\varepsilon}^{\mathbb{N}}$  (see Sec. II) over the space of the realizations  $\boldsymbol{\omega}$ . **106** The characteristic function  $\varphi_n^{\varepsilon}$  of the random variable  $\Delta_n^{\varepsilon}$  is 107 simply related to the *random* classical fidelity, introduced in 108 Ref. 9, which is suited to investigate the statistics of the 109 asymptotic error since it converges pointwise to

$$\mathbf{110} \qquad \varphi_n^{\varepsilon}(u) \to \mathbb{E}_{\mu}(e^{ifu}) \overline{\mathbb{E}_{\mu_{\varepsilon}}(e^{ifu})}, \tag{2}$$

111 where the expectation values are calculated with respect to **112** the invariant measure  $\mu$  of the map T and to the stationary **113** measure  $\mu_{\varepsilon}$  of the stochastic perturbation  $T_{\varepsilon}$  of the map T 114 (the bar denotes complex conjugation, see details in Sec. II). 115 We show that this convergence is exponential with a rate 116 which is related to the rate of decay of correlations. The 117 left-hand side of Eq. (2) is the characteristic function of a 118 random variable which we interpret as the asymptotic error 119 and denote with  $\Delta_{\infty}^{\epsilon}.$  This is the main quantity investigated in 120 this paper.

The asymptotic error can be computed not only for cha-121 122 otic maps but also for regular maps such as rotations. For the **123** Bernoulli maps of the torus  $qx \mod 1$  and for rotations, a 124 complete analytical study, providing detailed information **125** about the transient to the asymptotic distribution, is possible. Since the asymptotic error is the same for these proto-126 127 types of regular and chaotic maps, the difference must be 128 searched for the transient, which reflects the divergence rate 129 of nearby unperturbed orbits. In particular the asymptotic 130 error is reached superexponentially fast for the Bernoulli 131 map and just exponentially fast for rotations; in the first case 132 the transition is very sharp, whereas it is smooth in the sec-133 ond case. The time scales for the convergence to the **134** asymptotic error distribution are  $n \sim \log(1/\varepsilon)$  and  $n = \varepsilon^{-2}$ , re-135 spectively. We also investigate, mostly numerically, systems 136 with "intermediate" ergodic properties, such as intermittent 137 maps, the logistic map, the Hénon attractor, and the standard 138 map.

The plan of the paper is the following. Section II is 139 140 devoted to analytical results for the class  $\mathcal{M}$ . In Sec. III we 151

152

present the analytical results on two prototypes of regular <sup>141</sup> and chaotic maps and compare them with numerical compu- 142 tations. In Sec. IV we present the results of numerical com- 143 putations for several systems, where analytical results are 144 missing: in particular we consider fractal attractors and fol- 145 low the evolution looking at observables with a Cantorian 146 structure. For these systems also the density distribution 147 function for the asymptotic error has a fractal shape. Our 148 major achievements are summarized in Sec. V and technical 149 details are explained in Appendices A-D. 150

# **II. ERROR STATISTICS**

#### A. Random perturbations and fidelity

Let X be a compact Riemannian manifold equipped with 153 the Lebesgue measure m and consider a Borel measurable 154 map  $T: X \rightarrow X$  admitting a physical measure  $\mu$  (very often 155 also called SRB measure from Sinai, Ruelle, and Bowen who 156 introduced it), which is defined through the limit 157

$$\lim_{n \to \infty} \int \psi \circ T^n dm = \int \psi d\mu, \tag{3}$$

where  $\psi$  is any continuous function over X. We introduce the 159 random perturbation of the preceding system and succes- 160 sively we consider the fidelity as an interesting quantity to 161 characterize the annealed correlation integrals arising under 162 the stochastic perturbation.

Let  $(\omega_k)_{k \in \mathbb{N}}$  be a sequence of independent and identically 164 distributed (iid) random variables with values in the vector 165 space  $\Omega_{\varepsilon}$  and with distribution  $\theta_{\varepsilon}$ . To each  $\omega \in \Omega_{\varepsilon}$  we asso- 166 ciate a map  $T_{\omega}$  with  $T_0 = T$  and define the iterated perturbed 167 map as  $T_{\omega_n} \circ \cdots \circ T_{\omega_1} \equiv T_{\omega}^n$ . 168

According to Ref. 9 we consider a class of maps  $\mathcal{M}$  such 169 that the following are taken into account. 170

(i) The iterated perturbed map admits an invariant sta- 171 tionary measure  $\mu_{\varepsilon}$  defined by 172

n

$$\lim_{n \to \infty} \int_X \int_{\Omega_{\varepsilon}^{\mathbb{N}}} \psi(T_{\omega}^n x) d\theta_{\varepsilon}^{\mathbb{N}}(\omega) dm(x) = \int \psi d\mu_{\varepsilon}.$$
 (4)  
173

The distribution  $\theta_{\varepsilon}$  is chosen in such a way that  $\mu_{\epsilon}$  174 will be absolutely continuous with respect to m (see 175 Sec. II B), and moreover  $\int_X \psi d\mu_{\varepsilon} \rightarrow \int_X \psi d\mu$  when 176  $\varepsilon \rightarrow 0$  (stochastic stability). 177

(ii) The correlation integral decays exponentially on the 178 space of  $C^1$  observables, i.e., 179

$$\int_{X} \psi_1(T^n x) \psi_2(x) dm(x) - \int_{X} \psi_1 d\mu \int_{X} \psi_2 dm$$
180

$$\leq C\lambda^{-n} \|\psi_1\|_1 \|\psi_2\|_2, \tag{5} 181$$

where C > 0 and  $\lambda > 1$  are determined only by the 182 map T and the two norms depend on the map and on 183 the space of observables (Ref. 9). 184

(iii) An exponential decay for the annealed correlation in- 185 tegral is assumed still for  $C^1$  functions, 186 1-3

187
$$\left| \int_{X} \int_{\Omega_{\varepsilon}^{\mathbb{N}}} \psi_{1}(T_{\omega}^{n} x) \psi_{2}(x) d\theta_{\varepsilon}^{\mathbb{N}}(\omega) dm(x) - \int_{X} \psi_{1} d\mu_{\varepsilon} \int_{X} \psi_{2} dm \right|$$
188
$$- \int_{X} \psi_{1} d\mu_{\varepsilon} \int_{X} \psi_{2} dm$$
189
$$\leq C \lambda^{-n} \|\psi_{1}\|_{1} \|\psi_{2}\|_{2}, \qquad (6)$$

190 where C,  $\lambda$ , and the norms 1 and 2 are the same as in 191 Eq. (5).

192 We introduce the *classical fidelity* by means of the fol-193 lowing integral (this definition was inspired by Ref. 10):

$$F_n^{\varepsilon} = \int_X \int_{\Omega_{\varepsilon}^{\mathbb{N}}} \psi_1(T_{\omega}^n x) \psi_2(T^n x) d\theta_{\varepsilon}^{\mathbb{N}}(\omega) dm(x), \qquad (7)$$

**195** where  $\psi_1$  and  $\psi_2$  are  $C^1$  functions.

196 It is possible to prove the following theorem (Ref. 9).

**197** Theorem 1: For the class  $\mathcal{M}$  there exists a constant **198**  $C_1 > 0$  for which

199 
$$\left| F_{n}^{\varepsilon} - \int_{X} \psi_{1} d\mu_{\varepsilon} \int_{X} \psi_{2} d\mu \right|$$
200  $\leq C_{1} \varepsilon^{-\kappa} \lambda^{-n} (\|\psi_{2}\|_{1} \|\psi_{1}\|_{C^{0}} + \|\psi_{1}\|_{1} \|\psi_{2}\|_{C^{0}}),$  (8)

200 ≤ (

194

**201** where  $\|\cdot\|_1$  is a suitable norm on the space of observables **202** and  $\|\cdot\|_{C^0}$  is the supremum norm on continuous functions.

# 203 B. Additive noise

204 In this article we restrict ourselves to a particular random 205 perturbation, the additive noise, which satisfies the assump- tions of Theorem 1 and is well defined whenever the space X is the *d*-dimensional torus  $X = \mathbb{T}^d$ . In this case we define the random maps as  $T_{\omega} = Tx + \omega \mod \mathbb{T}^d$ , where  $\omega \in \mathbb{T}^d$ , and then take  $\theta_{\varepsilon}$  absolutely continuous with respect to the Lebesgue measure  $d\omega$  over  $\mathbb{T}^d$  and with a bounded density  $h_{\varepsilon}$  with support contained in the square  $[-\varepsilon,\varepsilon]^d$  and such that  $\int d\theta_{\varepsilon}$ 212 =  $\int h_{\varepsilon}(\omega) d\omega = 1$ . Letting  $H(\xi)$  be a non-negative bounded function with support on  $[-1,1]^d \subset \mathbb{R}^d$  such that  $\int H(\xi) d\xi$  = 1, the function  $h_{\varepsilon}(x)$  is defined by  $h_{\varepsilon}(\omega) = \varepsilon^{-d} H(\omega/\varepsilon)$ . The change in variable  $\omega = \varepsilon \xi$  shows that the density  $h_{\varepsilon}(\omega)$  of the measure  $\theta_{s}(\omega)$  has the required properties. For the maps of 217 the torus  ${\mathbb T}$  discussed in Sec. III we consider a sequence of iid random variables  $(\xi_k)_{k \in \mathbb{N}}$  in  $[-1,1] \subset \mathbb{R}$  and a function  $H(\xi)$  equal to 1/2 for  $|\xi| \le 1$  and equal to 0 for  $|\xi| > 1$ , limit of a sequence of normalized functions with support in  $\xi \in [$  -1,1]. As a consequence after the change  $\omega = \varepsilon \xi$  the fidelity 222 we compute reads

223 
$$F_n^{\varepsilon} = 2^{-d} \int_0^1 dx \int_{-1}^1 d\xi \psi_1(T^n x) \psi_2(T_{\varepsilon \xi_n} \circ \cdots \circ T_{\varepsilon \xi_1} x).$$
(9)

224 When the phase space X is a subset  $D \in \mathbb{R}^n$ , we require that 225 the image of D is strictly included in D and that it remains so 226 when randomly perturbed. It is straightforward to check that 227 the orbits generated by maps perturbed with additive noise 228 are  $\varepsilon$  pseudo-orbits. The equivalence between pseudo-orbits 229 and random orbits holds for a wider class of noises, see 230 Ref. 11. 242

Remark 1: Reference 9 gives several examples of dynamical systems satisfying Theorem 1: Anosov diffeomorphisms, uniformly hyperbolic attractors, piecewise expandand uniformly hyperbolic maps with 234 singularities. Theorem 1 could be generalized by considering two randomly iterated perturbed maps  $T^n_{\omega}$  and  $T^n_{\omega'}$ , having stationary measures  $\mu_{\varepsilon}$  and  $\mu'_{\varepsilon}$ . Equation (8), where we replace  $T^n$  with  $T^n_{\omega'}$ , and  $\mu$  with  $\mu'_{\varepsilon}$ , would still hold. This result allows us to compare a randomly perturbed map with an-239 other one having a smaller perturbation when the exact map is not available as it happens in numerical computations. 241

#### C. Error distribution

We consider the dynamical system  $(X, T, \mu)$ , where  $\mu$  is 243 a physical measure, and the family of random transforma- 244 tions  $T_{\omega_k}$  previously defined. Let  $f: X \to \mathbb{R}$  be a  $\mathcal{C}^1$  observable 245 and  $m \otimes \Theta_{\varepsilon}^{\mathbb{N}}$  be the probability measure on the product space 246  $X \times \Omega_{\varepsilon}^{\mathbb{N}}$ . The basic quantity investigated in this paper is the 247 *algebraic error* 248

$$\Delta_n^{\varepsilon} = f(T^n x) - f(T_{\omega}^n x)$$
<sup>249</sup>

given by the difference of two stochastic processes, for 250 which we now state the following result that we use to in- 251 vestigate asymptotic distributions of errors. 252

**Theorem 2:** Suppose the map  $T \in \mathcal{M}$ ; then when n goes 253 to  $+\infty$ , the random process  $\Delta_n^{\varepsilon}$ , whose characteristic func- 254 tion is  $\varphi_n^{\varepsilon}(u)$ , converges in distribution to a random variable 255  $\Delta_{\infty}^{\varepsilon}$  whose characteristic function is given by 256

$$\varphi_{\infty}^{\varepsilon}(u) = \lim_{n \to \infty} \varphi_{n}^{\varepsilon}(u) = \int_{X} e^{iuf} d\mu \int_{X} e^{-iuf} d\mu_{\varepsilon}.$$
 (10)

**Proof:** Indeed writing the characteristic function of the **258** variable  $\Delta_n^{\varepsilon}$  as  $\varphi_n^{\varepsilon}(u)$  and using Fubini theorem, we have **259** 

$$\varphi_n^{\varepsilon}(u) \equiv \int_{X \times \Omega_{\varepsilon}^{\mathbb{N}}} e^{iu\Delta_n^{\varepsilon}(x,\boldsymbol{\omega})} dm(x) d\theta_{\varepsilon}^{\mathbb{N}}(\boldsymbol{\omega})$$

$$= \int_X \int_{\Omega_{\varepsilon}^{\mathbb{N}}} e^{iu[f(T^n x) - f(T^n_{\boldsymbol{\omega}} x)]} d\theta_{\varepsilon}^{\mathbb{N}}(\boldsymbol{\omega}) dm(x).$$
261

By Theorem 1 and by choosing  $\psi_1(x) = e^{iuf(x)}$ ,  $\psi_2(x) = e^{-iuf(x)}$  262 we immediately get the equality (10). Let us now denote 263 with  $\Phi_n^{\varepsilon}$  the distribution function of the variable  $\Delta_n^{\varepsilon}$ ; if we 264 can prove that  $\varphi_{\infty}^{\varepsilon}$  is continuous at u=0, then by Theorem 3, 265 p. 266 in Ref. 12, we can conclude that  $\varphi_{\infty}^{\varepsilon}$  is the character- 266 istic function of some distribution function  $\Phi_{\infty}^{\varepsilon}$  and  $\Phi_n^{\varepsilon}$  con- 267 verges *completely* to  $\Phi_{\infty}^{\varepsilon}$ . In this case we will say that the 268 random variables  $\Delta_n^{\varepsilon}$  converge in *distribution* or *law* to a 269 random variable, which we denote with  $\Delta_{\infty}^{\varepsilon}$  and which has 270  $\Phi_{\infty}^{\varepsilon}$  as distribution function.

Since  $|e^{\pm iuf}| \le 1$  and  $\mu$  and  $\mu_{\varepsilon}$  are probability measures, 272 by the dominated convergence theorem we immediately have 273 that  $\lim_{u\to 0} \varphi_{\infty}^{\varepsilon}(u) = 1 = \varphi_{\infty}^{\varepsilon}(0)$ , which proves that  $\varphi_{\infty}^{\varepsilon}$  is con-274 tinuous at 0. 275

We are not really interested in the random variable  $\Delta_{\infty}^{\varepsilon}$ , 276 but rather in its distribution function  $\Phi_{\infty}^{\varepsilon}$ . Whenever 277  $\int_{-\infty}^{\infty} |\varphi_{\infty}^{\varepsilon}(u)| du < \infty$ , the Lévy inversion formula asserts that the 278

<sup>279</sup> distribution function  $\Phi_{\infty}^{\varepsilon}$  is absolutely continuous with a 280 bounded continuous density  $\rho_{\infty}^{\varepsilon}$  [probability density function 281 (pdf)] given by

$$\rho_{\infty}^{\varepsilon}(t) = \frac{1}{2\pi} \int_{-\infty}^{\infty} e^{-iut} \varphi_{\infty}^{\varepsilon}(u) du.$$
(11)

**283** We also note that the convergence to the asymptotic charac-**284** teristic function is exponential but not uniform in the noise

285 
$$|\varphi_n^{\varepsilon}(u) - \varphi_{\infty}^{\varepsilon}(u)| = \mathcal{O}(\varepsilon^{-\kappa}\lambda^{-n}).$$
 (12)

**286** This point is further investigated in Secs. III and IV and in **287** Appendix D.

*Remark 2: Since our random variable*  $\Delta_n^{\varepsilon}$  *is bounded on X* , all its moments are uniformly integrable and the moments of  $\Delta_{\infty}^{\varepsilon}$  are given by the limit, for  $n \to \infty$ , of the corresponding moments of  $\Delta_n^{\varepsilon}$ . In particular, we have

(i) 
$$\mathbb{E}_{m \otimes \theta_{\varepsilon}^{\mathbb{N}}}(\Delta_{\infty}^{\varepsilon}) = \mathbb{E}_{\mu}(f) - \mathbb{E}_{\mu_{\varepsilon}}(f),$$

(ii) 
$$\mathbb{V}_{m \otimes \theta_{\varepsilon}^{\mathbb{N}}}(\Delta_{\infty}^{\varepsilon}) = \mathbb{V}_{\mu}(f) + \mathbb{V}_{\mu_{\varepsilon}}(f)$$

294

295

282

$$= \int f^2 d\mu - \left(\int f d\mu\right)^2 + \int f^2 d\mu_\varepsilon - \left(\int f d\mu_\varepsilon\right)$$

 where  $\mathbb{E}_{\nu}$  (respectively  $\mathbb{V}_{\nu}$ ) denotes the expectation (respec- tively the variance) with respect to the measure  $\nu$ . Since we have assumed  $\mu_{\varepsilon} \rightarrow \mu$  (stochastic stability), the average of the asymptotic error vanishes when  $\varepsilon \rightarrow 0$ , whereas its vari- ance remains finite. This is a memory phenomenon because even if the noise vanishes after the system has evolved its effect persists. This is another consequence of the stochastic instability of the classical fidelity pointed out in Ref. **9**. Ad- ditional considerations may be found in Appendix A, where we compare our results with a recent related work by Sauer.

## 306 III. ANALYTICAL RESULTS ON PROTOTYPE 307 MAPS

## 308 A. Chaotic maps and rotations on the circle

As an easy illustration of the theorem 2 we consider the 309 map T defined on one-dimensional (1D) torus  $X = \mathbb{T}^1$  by Tx =  $qx \mod 1$ , where  $q \ge 2$  is a positive integer. We perturb it 312 with additive noise producing the random transformations  $T_{\varepsilon\xi}(x) = qx + \varepsilon \xi \mod 1$ , where  $\varepsilon > 0$  is the noise intensity and  $\xi$  is a random variable uniformly distributed over [-1,1]. By inspection of formula (4), it is easy to check that the noise 316 just introduced has a stationary measure which coincides with the Lebesgue measure on  $\mathbb{T}^1$ . The map *T* clearly belongs to  $\mathcal{M}$  and theorem 2 holds for smooth observables. We shall rather consider the observable *identity* f(x) = x which is dis-320 continuous on the torus. A direct proof of convergence will 321 be given by using Fourier series, and we show in Sec. III B 322 that the characteristic function of the asymptotic error is  $\varphi_{\infty}^{\varepsilon}(u) = 2u^{-2}(1 - \cos u)$  [in agreement with Eq. (2)]. The asymptotic error is the triangular function on [-1,1], namely,  $\rho_{\infty}^{\varepsilon}(t) = (1 - |t|) \mathbb{1}_{[-1,1]}.$ 

341

350

We apply the same Fourier analysis to regular maps, 326 such as the translations on the torus  $Tx=x+\chi \mod 1$ , which 327 correspond to rotations of angle  $2\pi\chi$  on the circle  $C^1$ , and we 328 perturb it with additive noise [we stress that for such maps 329 our theorem 2 does not apply]. The random map iterated *n* 330 times reads 331

$$T_{\varepsilon\xi}^{n} \equiv x + n\chi + \varepsilon(\xi_{1} + \xi_{2} + \dots + \xi_{n}) \mod 1, \qquad (13) \ _{\mathbf{332}}$$

where the  $(\xi_l)_{l\geq 1}$  are iid random variables with common uniform distribution over [-1,1]. The Lebesgue measure on T<sup>1</sup> **334** is the unique stationary measure for the process. Let us consider the fidelity [Eq. (9)]  $F_n^{\varepsilon}$  for the function  $\psi = \psi_1 = \psi_2^*$  with **336** Fourier coefficients  $(\psi_k)_{k\in\mathbb{Z}}$ . The function  $\psi$  is taken piecewise  $C^1$  (at least) with a finite number of discontinuity **338** points. Simple calculations give (see Appendix B) **339** 

$$F_n^{\varepsilon} = |\psi_0|^2 + \sum_{k \neq 0} |\psi_k|^2 S^n(k\varepsilon), \quad S(x) = \frac{\sin(2\pi x)}{2\pi x}.$$
 (14)

The function S can be bounded by

$$|S(x)| \le \begin{cases} e^{-\ln(2\pi)x^2} & \text{if } |x| < 1\\ \frac{1}{2\pi|x|} & \text{if } |x| \ge 1. \end{cases}$$
(15)  
342

Using this bound in Eq. (14) and since the Fourier coeffi- 343 cients are at least bounded by  $|\psi_k| \le C|k|^{-1}$ , where *C* is a 344 constant depending on the observable  $\psi$ , we get, after a few 345 manipulations (see Appendix B for details), 346

$$|F_n^{\varepsilon} - |\psi_0|^2| \le C^2((2-\varepsilon)e^{-\varepsilon^2 n(\ln(2\pi))} + 2\varepsilon(2\pi)^{-n}).$$
(16) 347

This result applies also to  $\varphi_n^{\varepsilon}(u)$ , which is the fidelity com- **348** puted using  $\psi = e^{iuf(x)}$ . **349** 

#### B. Transients for the maps on the torus

Since Eq. (16) converges to zero and by taking f(x)=x, 351 the asymptotic distribution of errors  $\Delta_{\infty}^{\varepsilon}$  for rotations is again 352 the triangular distribution, as in the case of  $qx \mod 1$  with 353  $q \ge 2$ . Therefore a chaotic and a very regular map (which is 354) the identity for  $\chi = 0$ ) share the same distribution for the error 355 between the true orbit and its random perturbation with the 356 same initial condition. This is not surprising if one realizes 357 that what we are doing for the observable identity f(x) = x is 358 just to compute the distribution of the difference of two 359 points selected randomly, and independently one from the 360 other, on the circle with uniform distribution: the distribution 361 of the difference is just the triangular law. The previous re- 362 quired statistical assumptions are guaranteed by the Ber- 363 noulli property of the map  $qx \mod 1$  and by the indepen- 364 dence and the common uniform distribution of the kicks  $\xi_1$  365 for rotations. 366

The very different ergodic properties of the two systems 367 are reflected, however, in the rate of convergence to the lim- 368 iting distribution. Equation (12) suggests an exponential de- 369 cay for  $\mathcal{M}$  maps [for  $qx \mod 1$  the exponent is  $\kappa=1$  (Ref. 370 9)], but we can considerably improve the latter estimate us- 371 ing Fourier series and prove that the convergence for 372  $qx \mod 1$  is indeed superexponential. We first observe that 373

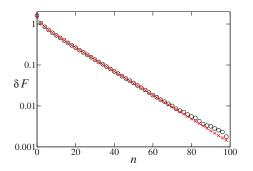


FIG. 1. (Color online) Comparison between the analytical result, Eq. (14), and Monte Carlo integrals for the decay of fidelity [Eq. (24)] in rotations,  $\varepsilon = 0.1$  (analytical result: red dashed line and crosses; Monte Carlo: circles). We used  $N=10^7$  integration points in the Monte Carlo method. The test functions  $\psi_1 = \psi_2^*$  were defined in Fourier space as  $\psi_k = k^{-1}$  truncated at k = 30.

**374** 
$$F_n^{\varepsilon} = |\psi_0|^2 + \sum_{k \neq 0} |\psi_k|^2 S_{n,q}(k\varepsilon), \qquad (17)$$

375 where we have defined

$$S_{n,q}(x) = \prod_{k=0}^{k=n-1} S(q^k x)$$
(18)

377 (the proof of this equation is given in Appendix B). A bound378 for Eq. (17) can be found as

$$|F_n^{\varepsilon} - |\psi_0|^2| \le \begin{cases} A e^{-\alpha q^{2(n-n_*)}} & \text{if } n < n_* \\ A e^{-\alpha} q^{-(n-n_*)^2/2} & \text{if } n \ge n_*, \end{cases}$$
(19)

380 where

379

$$\epsilon q^{n_*} = 1 \quad \text{or} \ n_* = -\log_a \varepsilon. \tag{20}$$

 This formula shows a sharp transition in the decay whenever  $n \sim \ln \varepsilon^{-1}/\ln q = n_*$  and the decay becomes superexponential. Instead, for rotations, such a transition point does not exist and the decay is smooth, see Figs. 1 and 2. The difference between these two regimes becomes also apparent when we compute  $\rho_n^{\varepsilon}$ , the distribution function of  $\Delta_n^{\varepsilon}$ , for the identity observable, which is given by the inverse Fourier transform of the following characteristic functions that we obtain after evaluating the Fourier coefficients

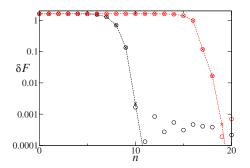


FIG. 2. (Color online) Comparison between the analytical result, Eq. (17), and Monte Carlo integral for the decay of fidelity [Eq. (24)] in 3x mod 1.  $\varepsilon = 10^{-4}$  in black and  $\varepsilon = 10^{-8}$  in red (gray in black and white) (analytical result: dashed line and crosses; Monte Carlo: circles). We used  $N = 10^7$  integration points in the Monte Carlo method. The test functions  $\psi_1 = \psi_2^*$  were defined in Fourier space as  $\psi_k = k^{-1}$  truncated at n = 30.

400

409

$$\psi_k = e^{i(u/2 - \pi k)} \frac{\sin(u/2 - \pi k)}{u/2 - \pi k}$$
391

of the function  $\psi(x)$  defined on the torus so that  $\psi(x) = e^{iux}$  for 392  $0 \le x < 1$ , namely, 393

$$\psi(x) = \begin{cases} e^{iu(x-[x])} & \text{if } x > 0\\ e^{iu(1+x-[x])} & \text{if } x < 0, \end{cases}$$
(21)  
394

where [x] stands for the integer part of  $x \in \mathbb{R}$  (this choice is 395 equivalent to study  $e^{iux}$  defined on the torus). The result ex- 396 plicitly reads 397

$$\varphi_n^{\varepsilon}(u) = \frac{2}{u^2} (1 - \cos u)$$

$$+ \sum_{k=1}^{\infty} S^n(k) \left[ \frac{\sin^2(u/2 - \pi k)}{(u/2 - \pi k)^2} + \frac{\sin^2(u/2 + \pi k)}{(u/2 + \pi k)^2} \right] \quad (22)$$
399

for rotations and

$$S_n^{e}(u) = \frac{2}{u^2} (1 - \cos u)$$

$$+ \sum_{k=1}^{\infty} S_{n,q}(k) \left[ \frac{\sin^2(u/2 - \pi k)}{(u/2 - \pi k)^2} + \frac{\sin^2(u/2 + \pi k)}{(u/2 + \pi k)^2} \right]$$
(23)
402

for  $qx \mod 1$ . See Appendix B for more details. The inverse 403 Fourier transform of  $2u^{-2}(1 - \cos u)$  is the triangular distribution so that 405

$$\rho_{\infty}^{\varepsilon}(t) = (1 - |t|)\mathbb{1}_{[-1,1]}.$$
406

The continuum limit of these processes is described in 407 Appendix C. 408

#### C. Comparison to numerical results

We have compared the analytical results with the output **410** of numerical computations based essentially on Eq. (9). The **411** decay of fidelity [see also Eq. (8)] on X=[0,1] is defined by **412** 

$$\delta F_n^{\varepsilon} = F_n^{\varepsilon} - 2^{-d} \left( \int_0^1 dx \psi_1(T^n(x)) \right)$$

$$413$$

$$\times \left( \int_0^1 dx \int_{-1}^1 d\boldsymbol{\xi} \psi_2(T_{\varepsilon\xi_n} \circ \cdots \circ T_{\varepsilon\xi_1} x) \right), \tag{24}$$

where  $F_n^{\varepsilon}$  is given by Eq. (9). The integrals are performed 415 randomly choosing *N* vectors  $(x, \xi)$  in  $\mathbb{R}^{d(n+1)}$ , i.e., using a 416 Monte Carlo method whose accuracy is of order  $N^{-1/2}$ . For 417 smooth test functions, integration methods with regularly 418 distributed *x* points can improve the accuracy, but since for 419 chaotic maps the smoothness of the integrand is rapidly lost 420 and integration error estimates are difficult we systematically 421 use a Monte Carlo on  $(x, \xi)$  for which the error estimate 422  $N^{-1/2}$  always holds. We show the comparison between the 423 analytical and numerical results on the decay of fidelity for 424 rotations (Fig. 1) and for the map  $3x \mod 1$  (Fig. 2); while in 425 Figs. 3–6 we compare the analytical results for  $\rho_n^{\varepsilon}$  [Fourier 426 inversion of Eqs. (22) and (23)] with the corresponding nu-427 merical computations (i.e., with a Monte Carlo sampling of 428 the error  $\Delta_n^{\varepsilon}$  in which the probability function  $\rho_n^{\varepsilon}$  is approxi-

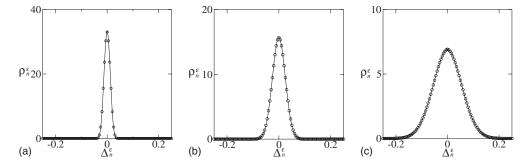


FIG. 3. Comparison between the analytical result for  $\rho_n^{\varepsilon}$  in rotations, Fourier transform of Eq. (22) (continuous line), and Monte Carlo sampling (circles),  $\varepsilon = 10^{-2}$ . (a) n=4; (b) n=19; (c) n=99.

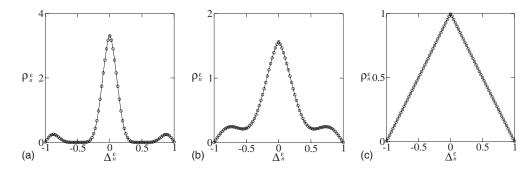


FIG. 4. Comparison between the analytical result for  $\rho_n^{\varepsilon}$  in rotations, Fourier transform of Eq. (22) (continuous line), and Monte Carlo sampling (circles),  $\varepsilon = 0.1$ . (a) n = 4; (b) n = 19; (c) n = 99. Compare the transition times with Fig. 1.

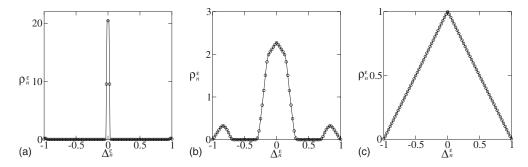


FIG. 5. Comparison between the analytical result for  $\rho_n^{\varepsilon}$  in 3x mod 1, Fourier transform of Eq. (23) (continuous line), and Monte Carlo sampling (circles),  $\varepsilon = 10^{-4}$ . (a) n = 6; (b) n = 8; (c) n = 10. Compare the transition times with Fig. 2.

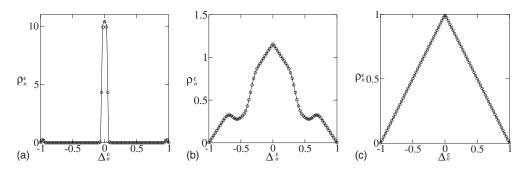


FIG. 6. Comparison between the analytical result for  $\rho_n^{\varepsilon}$  in 3x mod 1, Fourier transform of Eq. (23) (continuous line), and Monte Carlo sampling (circles),  $\varepsilon = 10^{-8}$ . (a) n = 15; (b) n = 17; (c) n = 19. Compare the transition times with Fig. 2.

489

<sup>430</sup> mated by the probability of  $\Delta_n^{\varepsilon}$  to be in an interval of length 431  $\Delta x$ ).

 These figures show clearly that while for rotations the transition from the initial condition  $\rho_0^{\varepsilon}(x) = \delta(x)$  to the asymptotic (triangular) distribution is a gradual process, whose time scale is of order  $\varepsilon^{-2}$ , for the map  $3x \mod 1$  we have a sharp transition that starts around  $n_* = -\log_q \varepsilon$  [see Eq. (19)]. In the transition region the slope does not depend on  $\varepsilon$  but is related to the divergence of nearby orbits, namely, to the decay rate of correlations  $\lambda$  or the maximum Lyapunov exponent  $\Lambda$  (for several systems  $\lambda = e^{\Lambda}$ ). According to Eq. (20) when  $\varepsilon$  varies from  $10^{-4}$  to  $10^{-8}$  the transition  $n_*$  varies by a factor of 2. For  $n \ll n_*$  the error distribution func- tion can be well approximated by a  $\delta$  function, i.e., the per- turbed system can be considered as equivalent to the unper-turbed one.

In both regular and chaotic maps the asymptotic distri-447 bution is reached when  $\delta F_n$  approaches a value a few order 448 of magnitude lower than the initial value. We remark that 449  $\rho_n^{\varepsilon}(x)$  is the Fourier transform of  $\varphi_n^{\varepsilon}(u)$ , i.e., of the fidelity 450 computed using  $\psi_1 = \psi_2^* = e^{iux}$ . The comparison between the 451 results in Figs. 1 and 2 and those in Figs. 3–6 suggests (as 452 we have verified analyzing different test functions) that the 453 decay of fidelity depends very weakly on the functions  $\psi_1$ , 454  $\psi_2$ , and thus that the analysis of a single, easily computable 455 test function provides information about the evolution of 456  $\rho_n^{\varepsilon}(x)$ .

## **457 IV. NUMERICAL COMPUTATIONS**

458 In this section we apply the theory developed above to 459 various dynamical systems; for the majority of them it is not 460 known whether all the conditions required to belong to the 461 class  $\mathcal{M}$  are satisfied. We compute numerically the distribu-**462** tion of the error  $\rho_n^{\varepsilon}$  for additive noise. The chosen observ-**463** ables are f(x) = x for 1D maps and f(x) = x, f(x) = y for two-**464** dimensional (2D) maps. Whenever x parametrizes a linear **465** subspace *S* of  $\mathbb{R}$ , the difference  $x_1 - x_2$  is the distance between **466**  $x_1$  and  $x_2$  up to a sign. The integrals with respect to the 467 physical measure and the stationary measure are performed 468 by using their definition as weak limits of the Lebesgue mea-469 sure. These limiting measures are no longer equal to the 470 Lebesgue measure as in the examples in Sec. III. Two rel-471 evant classes of maps are considered. In the first one, which 472 includes the maps with neutral fixed point(s) and the logistic 473 map, the measures are absolutely continuous with respect to 474 Lebesgue. In the second class, which includes the Hénon and 475 the Baker's maps, the invariant measures are singular with 476 respect to Lebesgue. For these maps the attractor has a frac-477 tal structure, which is locally described as the product of a 478 smooth manifold with a Cantor set. When we deal with maps 479 which are not hyperbolic and admit an absolutely continuous 480 invariant measure with a density which is summable but not 481 necessarily bounded (this is notably the case of the intermit-**482** tent and quadratic maps), or when we have singular invariant 483 measures as for the Hénon and the Baker's maps, we are not **484** anymore sure that the characteristic function  $\varphi_{\infty}^{\varepsilon}$  is Lebesgue integrable. We remind that this is a sufficient condition in <sup>485</sup> order to apply the Lévy inversion formula (11). In Appendix <sup>486</sup> D we explain what happens when we lose the summability of <sup>487</sup> the characteristic function. <sup>488</sup>

The numerical analysis consists of four steps.

- Decay of fidelity in a test function. On the basis of the 490 results obtained for translations on the torus and for the 491 map  $qx \mod 1$ , we study the decay of fidelity [Eq. (24)] for 492 the test function  $\psi(x)=x$  (x observable) using a Monte 493 Carlo method to compute the integrals. This analysis pro-494 vides the values of n at which the transition from  $\rho_0^{\varepsilon}$  495  $= \delta(x)$  to the asymptotic regime  $\rho_{\infty}^{\varepsilon}$  occurs.
- Computation of  $\rho_n^{\varepsilon}$  for significant values of *n*. Using a 497 Monte Carlo sampling we perform the statistical analysis 498 of  $\Delta_n^{\varepsilon}$ , estimating its distribution  $\rho_n^{\varepsilon}$ , for the values of *n* 499 suggested by the analysis in the first step. 500
- Asymptotic limit. The two previous steps allow us to iden- 501 tify a value  $\bar{n}(\varepsilon)$  beyond which  $\rho_n^{\varepsilon}$  has reached its 502 asymptotic value. We thus compute with high accuracy  $\rho_{\infty}^{\varepsilon}$  503 as the average  $\bar{\rho}_{n'}^{\varepsilon}$  over several values  $n' > \bar{n}$ . 504
- Check of the validity of Eq. (2). We compute φ<sup>ε</sup><sub>∞</sub> using Eq. 505 (2), and its Fourier transform, to check if it coincides with 506 ρ<sup>ε</sup><sub>∞</sub> that is computed with a Monte Carlo sampling, as pre-507 dicted by Theorem 2.

Remark 3: In numerical computations, we cannot evalu- 509 ate the error  $\Delta_n^{\varepsilon} = f(T^n x) - f(T^n_{\omega} x)$ . In fact both T and  $T_{\omega}$  are 510 affected by the arithmetic roundoff, which in a single step 511 introduces an error of order  $\varepsilon_{num}$ . The orbit  $T^n$  is replaced 512 by the perturbed orbit  $T^n_{\omega'}$ , where  $\omega'_l$  are now "random" 513 variables in the space, say,  $\Omega_{\varepsilon_{\text{num}}}(0)$  around the unperturbed 514 component 0. In the same way the random orbit  $T^n_{\omega}$  will be 515 replaced by a new random orbit  $T_{\omega''}^n$ , where the components 516  $\omega_l''$  are now random variables in the space  $\Omega_{\varepsilon_{num}}(\omega_l)$  around 517 the component  $\omega_l$ . Comparing  $\Delta_n^{\varepsilon,\varepsilon_{num}} = f(T_{\omega'}^n x) - f(T_{\omega''}^n x)$  518 with the analytical estimate for  $\Delta_n^{\varepsilon}$ , or just letting  $\varepsilon_{num} \rightarrow 0$  519 by using arbitrary precision arithmetic, we can check that if 520  $\varepsilon \gg \varepsilon_{num}$ , there is a time scale relevant for the study of  $\Delta_n^{\varepsilon}$ , 521 below which the additional error  $\Delta_n^{\varepsilon} - \Delta_n^{\varepsilon,\varepsilon_{\text{num}}}$  is negligible 522 with respect to  $\Delta_n^{\varepsilon}$ . Since the numerical roundoff error in **523** double precision for a variable on the torus is of order 524  $\varepsilon_{num} \approx 10^{-16}$ , we are going to use additive noise  $\varepsilon > 10^{-9}$ . 525 The choice  $\varepsilon \approx 10^{-8}$ , corresponding to single precision nu- 526 merical roundoff, is of interest for future investigations on 527 the statistics of roundoff errors in the iteration of maps. The 528 convergence in distribution of the process  $\Delta_n^{\varepsilon,\tilde{\varepsilon}}$  is guaranteed 529 by the generalization of Theorem 1 provided in Remark 1. We 530 observe that Sauer in Ref. 13 faced the same problem in 531 developing a theory of true and perturbed orbits while 532 checking the predictions of computer experiments. He wrote, 533 "We computed the trajectory average in high precision (used 534 to represent the "true" value) for a long trajectory and com- 535 pared it with the trajectory computed with one-step random 536 error of size  $\varepsilon$ ." 537

# A. Hénon map

The Hénon map is a 2D map defined by

Ę

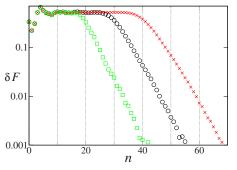


FIG. 7. (Color online) Decay of fidelity for the Hénon map, Monte Carlo integration with  $N=10^7$ . Green squares:  $\varepsilon = 10^{-4}$ . Black circles:  $\varepsilon = 10^{-6}$ . Red crosses:  $\varepsilon = 10^{-8}$ .

540 
$$T\mathbf{x} = \begin{cases} x' = y + 1 - ax^2 \\ y' = bx. \end{cases}$$
(25)

541 We consider the canonical values a=1.4 and b=0.3, for 542 which the map is known to be chaotic, at least numerically. 543 We remind that Benedicks and Carleson<sup>14</sup> proved that there 544 exists a set of positive Lebesgue measure *S* in the parameter 545 space such that the Hénon map has a strange attractor when-546 ever  $(a,b) \in S$ . The value of *b* is very small and the attractor 547 lives in a small neighborhood of the *x*-axis. For those values 548 of *a* and *b*, one can prove the existence of the physical mea-549 sure and of a stationary measure under additive noise, which 550 is supported in the basin of attraction and that converges to 551 the physical measure in the zero noise limit.<sup>15</sup> It is still un-552 known whether such results could be extended to the "his-553 torical" values that we consider here.

The orbit starting at  $(x_0, y_0)$  will either approach the 555 Hénon strange attractor or diverge to infinity. We study a 556 connected subset *D* included in the basin of the attractor and 557 define on it the perturbed map

558 
$$T_{\varepsilon\xi}\mathbf{x} = \begin{cases} x' = y + 1 - ax^2 + \varepsilon\xi_x \\ y' = bx + \varepsilon\xi_y. \end{cases}$$
(26)

**559** We have verified that using D=(x,y) with -1 < x < 1 and **560** -1/2 < y < 1/4 the set *D* is stable under small perturbations **561** [i.e., the point  $(x_0, y_0)$  does not diverge to infinity under  $T_{\varepsilon}$  **562** for small enough  $\varepsilon$ ].

563 We studied the decay of fidelity [Eq. (24)] with observ-564 ables x and y. After a transient that depends on the definition 565 of the set D, the fidelity reaches a plateau, and then follows 566 a decay phase (Fig. 7), whose rate does not depend on  $\varepsilon$ . The

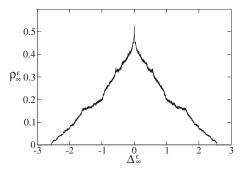


FIG. 9.  $\rho_{\infty}^{\varepsilon}$  for the Hénon map with  $\varepsilon = 10^{-8}$ ,  $f(\mathbf{x}) = x$  given by the average of 10<sup>6</sup> samplings of  $\rho_n^{\varepsilon}$ , each one obtained using a Monte Carlo method with 10<sup>3</sup> starting points ( $N = 10^9$ ) and  $\Delta x = 10^{-3}$ .

 $\varepsilon$  dependence is manifest in the outset of the decay (end of <sup>567</sup> plateau). We name the value of n at which the decay phase 568 starts  $n_*$  since its  $\varepsilon$  dependence is qualitatively compatible 569 with Eq. (20). The height of the plateau,  $n_*$ , and the decay 570 law are independent of the choice of D, as expected due to 571 the ergodic properties of the map. The behavior of the y 572 observable is almost the same as that of x. We successfully 573 checked (Fig. 8) that the transition from  $\rho_0^{\varepsilon} = \delta(x)$  to the 574 asymptotic  $\rho_{\infty}^{\varepsilon}$  starts with the outset of the decay phase of the 575 fidelity (for example, around  $n_* \approx 35$  in Fig. 7 for  $\varepsilon = 10^{-8}$ ). 576 Below this time scale the error distribution function can be 577 approximated by a  $\delta$  function and thus the perturbed system 578 can be considered as equivalent to the unperturbed one. We 579 finally averaged  $\rho_n^{\varepsilon}$  over several  $n > n_*$  in order to obtain  $\rho_{\infty}^{\varepsilon}$  580 (Fig. 9) and checked, with good results, the validity of 581 Eq. (2). 582

The Baker's map is defined by  $T\mathbf{x} = \mathbf{x}'$ , where 584

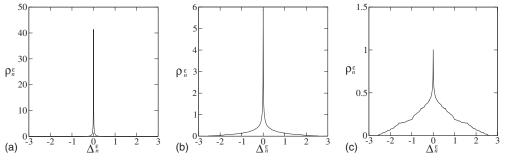
583

587

$$x' = \begin{cases} \gamma_a x \mod 1 & \text{if } y < \alpha \\ \frac{1}{2} + \gamma_b x \mod 1 & \text{if } y \ge \alpha, \end{cases}$$
585

$$y' = \begin{cases} \frac{y}{\alpha} \mod 1 & \text{if } y < \alpha \\ \frac{y - \alpha}{1 - \alpha} \mod 1 & \text{if } y \ge \alpha, \end{cases}$$
586

while its perturbed version is



Β.

FIG. 8.  $\rho_n^{\varepsilon}$  for the Hénon map,  $\varepsilon = 10^{-8}$ ,  $f(\mathbf{x}) = x$ . (a) n = 34; (b) n = 44; (c) n = 54. Monte Carlo sampling using  $N = 10^8$  initial points and space discretization  $\Delta x = 10^{-2}$ .

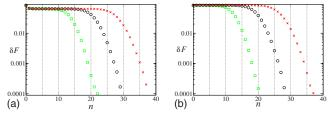


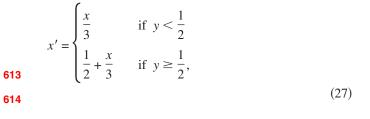
FIG. 10. (Color online) Decay of fidelity for the Baker's map, Monte Carlo integration with  $N=10^7$ . Green squares:  $\varepsilon = 10^{-4}$ . Black circles:  $\varepsilon = 10^{-6}$ . Red crosses:  $\varepsilon = 10^{-8}$ . (a) x observable. (b) y observable.

#### **588**

# <sup>8</sup> $T_{\varepsilon\xi}\mathbf{x} = (x' + \varepsilon\xi_x \mod 1, y' + \varepsilon\xi_y \mod 1).$

**589** Using  $\gamma_a = \frac{1}{5}$ ,  $\gamma_b = \frac{1}{4}$ , and  $\alpha = \frac{1}{3}$  we studied the decay of fidelity **590** for the *x* and *y* observables (Fig. 10).

591 While the decay of fidelity for  $\psi(\mathbf{x}) = y$  shows a plateau **592** and then a decay phase, for  $\psi(\mathbf{x}) = x$  the plateau is preceded 593 by a decrease in the value of fidelity due to the convergence 594 to the invariant measure. The difference between the first 595 steps of fidelity for y and x is due to the different nature of 596 the invariant distributions (uniform for y and a Cantor set for **597** x); nevertheless the outset of fidelity decay (end of plateau) **598** happens roughly at the same  $n_*$  for the two observables **599**  $(n_* \approx 20 \text{ for } \varepsilon = 10^{-8})$ . Once again the  $\varepsilon$  dependence of  $n_*$  is 600 in agreement with Eq. (20), and it is followed by an  $\varepsilon$  inde-601 pendent decay law. Also for this map the analysis of fidelity 602 predicts quite well the outset of the transient from a delta 603 function to the asymptotic distribution for the error distribu-604 tion (not shown). While for  $f(\mathbf{x}) = y$ ,  $\rho_{\infty}^{\varepsilon}$  is simply the trian-605 gular function, for the observable x we have a Cantor struc-606 ture that can be better appreciated increasing the precision of 607 the computation (Fig. 11). We also checked that Eq. (2) holds 608 for this system. In order to understand the irregular shape of 609 the pdf for the observable x, we modify the Baker's map in 610 such a way to get the usual ternary Cantor set on the x-axis. 611 This can be easily achieved by writing the modified Baker's 612 map as



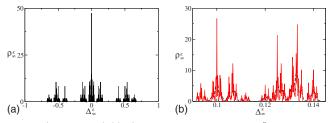


FIG. 11. (Color online) (a)  $\rho_{\infty}^{\varepsilon}$  for the Baker's map,  $\varepsilon = 10^{-8}$ , x observable. Monte Carlo sampling using  $N = 10^9$  and  $\Delta x = 10^{-3}$ . (b) detail of  $\rho_{\infty}^{\varepsilon}$  for the Baker's map,  $\varepsilon = 10^{-8}$ , x observable. Black, dashed: Monte Carlo using  $N = 10^9$  and  $\Delta x = 10^{-3}$ . Red, continuous: Monte Carlo using  $N = 10^{10}$  and  $\Delta x = 10^{-4}$ .

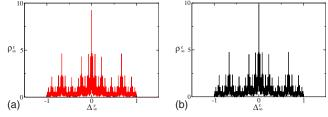


FIG. 12. (Color online)  $\rho_{\infty}^{e}$  for the modified Baker map (whose invariant measure corresponds to a ternary Cantor set) as obtained by Eq. (28) (a) and by Monte Carlo method (b).

$$y' = \begin{cases} 2y & \text{if } y < \frac{1}{2} \\ 2y - 1 & \text{if } y \ge \frac{1}{2}. \end{cases}$$
 615

The physical SRB measure will be the direct product of an 616 absolutely continuous measure along the y-axis and the sin- 617 gular Cantorian measure along the x-axis.<sup>16</sup> The latter is con- 618 structed as the weak limit of a sequence of measures which 619 give equal weight  $2^{-n}$  to the  $2^n$  closed intervals of length  $3^{-n}$  620 which contain the Cantor set for all n. The Fourier transform 621 of this measure, say,  $\mu_x$ , is known.<sup>17</sup> If we consider the ob- 622 servable x, the characteristic function of the asymptotic error 623 will be  $\int e^{ixu} d\mu_x \overline{\int} e^{ixu} d\mu_{\epsilon}$ . Let us suppose that the stationary 624 measure is close to the SRB measure, which is the case since 625 the Baker's transformation is uniformly hyperbolic, belongs 626 to the class  $\mathcal{M}$ , and is stochastically stable. Therefore for 627 small  $\varepsilon$  we could assume that the second integral in the pre- 628 ceding product is taken with respect to  $\mu_x$ , and thus our 629 characteristic function is  $\varphi_{\infty}(u) = |\int e^{iux} d\mu_x|^2$ . The latter can 630 be computed: Zygmund<sup>17</sup> gives (see also Ref. 18 for a 631 former study of this quantity) 632

$$\varphi_{\infty}(u) = \prod_{k=1}^{m} \cos^2[u3^{-k}].$$
(28)
633

Zygmund also proved that  $\varphi_{\infty}(u)$  is not summable and we 634 recall that this is a sufficient condition in order to get the 635 inversion formula (11). Despite this, we compute numeri- 636 cally the improper integral transform (11) and we get an 637 excellent agreement with the numerical issues (Fig. 12). We 638 outline that even if for any spatial discretization  $\Delta x$  we can 639 numerically compute, obtaining the same result, the distribu- 640 tion function  $\rho_{\varepsilon}^{n}$  with three different methods [Monte Carlo 641 sampling of errors falling in the interval  $[x, x+\Delta x]$ , inverse 642 Fourier transform of Eq. (2), and inverse Fourier transform 643 of Eq. (28), we are not sure that the process converges in the 644  $\Delta x \rightarrow 0$  limit, since the inverse Fourier transform could be ill 645 defined (see Appendix D and the analogous discussion in 646 Sec. IV C). Figure 11 shows clearly that at the numerically 647 accessible  $\Delta x$  values the process still has not converged. 648

#### C. Intermittent map

The intermittent map on the torus is defined as 650

649

$$T_{\alpha}x = \begin{cases} x + 2^{\alpha}x^{\alpha+1} \mod 1 & \text{if } 0 \le x < \frac{1}{2} \\ x - 2^{\alpha}(1-x)^{\alpha+1} \mod 1 & \text{if } \frac{1}{2} \le x < 1 \end{cases}$$
(29)

with  $0 < \alpha < 1$ . It has been proved by several authors that the **652** decay of correlations follows a power law as  $n^{1-1/\alpha}$ .<sup>19–21</sup> This **653** 

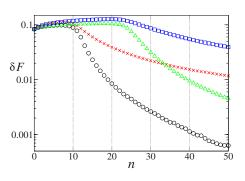


FIG. 13. (Color online) Decay of fidelity for the intermittent map, Monte Carlo integration with  $N=10^7$ . Black circles:  $\varepsilon = 10^{-4}$ ,  $\alpha = 0.5$ . Red crosses:  $\varepsilon = 10^{-4}$ ,  $\alpha = 0.99$ . Green triangles:  $\varepsilon = 10^{-8}$ ,  $\alpha = 0.5$ . Blue squares:  $\varepsilon = 10^{-8}$ ,  $\alpha = 0.99$ .

654 rate is optimal in the sense that it gives also a lower bound 655 for a large class of observables vanishing in a neighborhood **656** of the neutral fixed point.<sup>22,23</sup> The density h of the absolutely 657 continuous invariant measure has a singularity in the neigh-**658** borhood of zero of the type  $x^{-\alpha}$ . The density  $h_{\varepsilon}$  of the sta-**659** tionary measure verifies the  $\mathcal{L}_m^1$  estimate:  $\|h - h_{\varepsilon}\|_{\mathcal{L}_m^1} \sim \varepsilon^{1-\alpha}$ .<sup>24</sup> 660 It is interesting to remark that the problem of the stochastic **661** stability for this map is not fully understood. The papers<sup>25,26</sup> 662 prove the weak convergence of the absolutely continuous 663 stationary measure (under the additive noise) to a convex 664 combination of the absolutely continuous invariant measure 665 and of the Dirac mass at the neutral fixed point. The presence 666 of this atomic measure in the weak limit is questionable; it **667** prevents also any kind of strong convergence (in the  $\mathcal{L}_m^1$ 668 sense).

Our Monte Carlo integrations for the decay of correla-669 670 tions are compatible with the analytically predicted power 671 law, even if an exact computation of the exponent of the 672 power law is not feasible to a numerical analysis since the 673 convergence to the predicted law is slow in n. The decay of 674 fidelity for this map shows a growing phase (that depends on 675  $\alpha$  and is due to the convergence to the asymptotic measure), 676 an  $\alpha$  independent outset of decay  $n_*(\varepsilon)$  (end of "plateau") 677 whose  $\varepsilon$  dependence is in qualitative agreement with Eq. 678 (20), followed by an  $\alpha$ ,  $\varepsilon$  dependent decay law (Fig. 13). Our **679** results show that in the  $\varepsilon \rightarrow 0$  limit the decay law is compat-680 ible with a power law (the exponent seems to be higher than 681 the one of the decay of correlations), while for high values of 682  $\varepsilon$  the decay law appears to be at least exponential. As a guess **683** we claim a decay law  $n^{-b}f(\varepsilon,n)$ , where  $f(\varepsilon,n)$  should be 684 bounded by the decay law for translation and identity, Eq. **685** (16). We checked that  $n_*$  corresponds to the beginning of the 686 transition from the delta function to the asymptotic error dis-687 tribution function (not shown) and that Eq. (2) holds for  $\rho_{m}^{\varepsilon}$ 688 (which is shown in Fig. 14). We believe that the proposed 689 decay law is also satisfied by the annealed random correla-690 tion integral given by the left-hand side of Eq. (6): this is a 691 nice theoretical challenge.

Equation (D1) predicts a divergence for the asymptotic 693 distribution  $\rho_{\infty}^{\varepsilon}$  in 0 whenever  $\alpha > 1/2$ . We have indeed veri-694 fied that the height of  $\rho_{\infty}^{\varepsilon}(0)$ , numerically computed using a

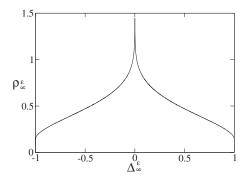


FIG. 14.  $\rho_{\infty}^{\varepsilon}$  for the intermittent map,  $\alpha = 0.5$ ,  $\varepsilon = 10^{-8}$ . Monte Carlo sampling using  $N = 10^9$  and  $\Delta x = 10^{-3}$ .

Monte Carlo sampling with space discretization  $\Delta x$ , grows <sup>695</sup> for the numerically accessible values of  $\Delta x$ , at least as <sup>696</sup>  $\log(\Delta x)$ .

# D. Quadratic map

We consider in this section the quadratic map  $T_a x = a$  699  $-x^2$ , a > 0. The image under  $T_a$  of  $[-\sqrt{2a}, \sqrt{2a}]$  is [-a, a] and 700 thus for a < 2 we can define the perturbed map  $T_{a,\varepsilon\xi}x = a$  701  $-x^2 + \varepsilon\xi$  from  $[-\sqrt{2a}, \sqrt{2a}]$  to itself provided that  $\varepsilon < \sqrt{2a-a}$ . 702

This class of maps has been investigated in Ref. 27 from 703 the point of view of stochastic stability. First of all the au- 704 thors restricted the choice of the parameter a to the set of 705 positive measure for which there exists a unique absolutely 706 continuous invariant measure with density h (Jakobson's 707 theorem<sup>28</sup>). For those values, the map satisfies also the 708 Benedicks–Carleson<sup>14</sup> conditions which were important for 709 establishing the other perturbative results under the additive 710 noise, namely, (i) the existence of an absolutely continuous 711 stationary measure with density  $h_{\varepsilon}$  which converges in the 712  $\mathcal{L}_m^1$  norm to h (stochastic stability) and (ii) the existence of **713** exponential decay of correlations for the unperturbed map 714 and for the perturbed system with decay rates which are uni- 715 formly bounded in the noise (provided  $\varepsilon$  is small enough), as 716 in formulas (5) and (6). The latter (see Ref. 9) allows us to 717 apply Theorem 1 on the fidelity so that the estimate (12) for 718 the rate of convergence to the characteristic function of the 719 asymptotic error holds. We verified, through a bifurcation 720 analysis, that in a neighborhood of a=1.6 the map is chaotic, 721 and thus we have used this value for our investigation. 722

After a transient (which is due to the difference between 723 the uniform distribution we use as initial condition for our 724 Monte Carlo method and the invariant measure of the map) 725 there is a plateau that ends at  $n_*$ , whose  $\varepsilon$  dependence is in 726 qualitative agreement with Eq. (20), Fig. 15. To  $n_*$  corre- 727 sponds the beginning of the transition of the error distribution function (not shown). The asymptotic error distribution 729 is shown in Fig. 16 [we have verified that the same result can 730 also be obtained using Eq. (2)]. 731

#### E. Standard map

We study the standard map defined as

698

732

733

.

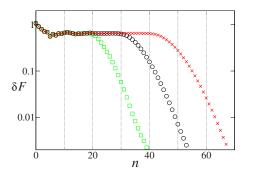


FIG. 15. (Color online) Decay of fidelity for the quadratic map, a=1.6, Monte Carlo integration with  $N=10^8$ . Green squares:  $\varepsilon = 10^{-4}$ . Black circles:  $\varepsilon = 10^{-6}$ . Red crosses:  $\varepsilon = 10^{-8}$ .

**734** 
$$T\mathbf{x} = \begin{cases} y' = y + K \sin(x) \\ x' = x + y'. \end{cases}$$
 (30)

 We analyze its behavior considering three values of *K*: K=10 (chaotic behavior),  $K=10^{-2}$  (regular behavior), and K=2 (mixed behavior). We recall that the breakup of the last in- variant curve corresponding to the golden mean frequency occurs for  $K \approx 1$ .

740 *Case* K=10: The chaotic case can be easily understood 741 using the framework developed for other maps. For the de-742 cay of fidelity we have a plateau, followed by an outset of 743 decay that occurs at  $n_*$  in qualitative agreement with Eq. (20) 744 [(a) of Fig. 17].  $n_*$  corresponds to the beginning of the tran-745 sient of the error function. The asymptotic error function  $\rho_{\infty}^{\varepsilon}$ 746 is triangular and Eq. (2) applies.

 Case  $K=10^{-2}$ : In the regular regime there is no clear outset of decay, but just an  $\varepsilon$  dependent decay law [(b) of Fig. 17]. The asymptotic error function is reached when the fidelity reaches a value of a few orders of magnitude lower than its initial value. The asymptotic error function is trian- gular and Eq. (2) holds. The decay for y follows the same law as rotations on the circle, while the decay for x is quicker. This can be easily understood by considering the map where  $K \sin(x)$  is replaced by  $K\xi$ , where  $\xi$  is a random variable in [-1,1]. In the continuum limit  $K \rightarrow 0$ , see Appen- dix C, we have a diffusive process with Gaussian distribution where the mean square deviation is  $K^2n$  for the y variable,  $K^2n^3$  for the x variable proving that the relaxation for the latter is faster.

761 *Case K*=2: For K=2 the system exhibits features of both

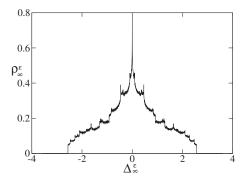


FIG. 16.  $\rho_{\infty}^{\varepsilon}$  for the quadratic map, a=1.6,  $\varepsilon=10^{-8}$ . Monte Carlo sampling using  $N=10^9$  and  $\Delta x=10^{-3}$ .

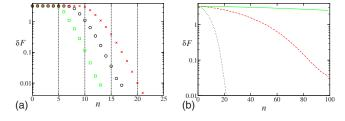


FIG. 17. (Color online) Decay of fidelity for the standard map, x observable, Monte Carlo integration with  $N=10^7$ . (a) K=10 (green squares:  $\varepsilon = 10^{-4}$ ; black circles:  $\varepsilon = 10^{-6}$ ; red crosses:  $\varepsilon = 10^{-8}$ ). (b)  $K=10^{-2}$  (black, dotted:  $\varepsilon = 10^{-1}$ ; red, dashed:  $\varepsilon = 10^{-2}$ ; green:  $\varepsilon = 10^{-3}$ ).

regular and chaotic maps. The decay of fidelity presents a <sup>762</sup> plateau ending at  $n_*$  in agreement with Eq. (20). This phase 763 is followed by a quick, almost  $\varepsilon$  independent decay phase, 764 and then by a slower  $\varepsilon$  dependent phase (Fig. 18). After the 765 first quick decay phase we reach an asymptotic error function 766 for the chaotic component only, while if  $\varepsilon$  is low enough, we 767 still have a  $\delta$  function for the regular component (Fig. 19). 768 For low values of  $\varepsilon$  we can consider this as a "metastable 769 error distribution function" since it does not change during a 770 time scale much longer than the decay of the chaotic com- 771 ponent. The study of the  $\varepsilon$  dependent decay phase of the 772 regular component in a map with mixed behavior is more 773 difficult than for a regular map, probably due to the interac- 774 tion between the chaotic and regular components. Indeed, for 775 purely chaotic and regular maps we found that the decay of 776 fidelity was almost independent of the function  $\psi$ , and thus 777 we limited ourselves to the study of the less computationally 778 expensive  $\psi(\mathbf{x}) = x$ . But for the standard map with K=2 even 779 when the fidelity for  $\psi(\mathbf{x}) = x$  has reached a value of a few 780 orders of magnitude lower than its initial value, the error 781 function has not reached its asymptotic value (triangular dis- 782 tribution). Since the error distribution  $\rho_{s}^{n}$  is given by the Fou- 783 rier transform of  $\varphi_s^n(u)$ , i.e., by the fidelity computed using 784  $\psi_1 = \psi_2^* = e^{iux}$ , the time scales of the transient of  $\rho_{\varepsilon}^n$  are deter- 785 mined by the decay of fidelity of  $e^{iux}$ . While for all the pre-786 viously studied systems the decay of fidelity for  $e^{iux}$  resulted 787 to be u independent, and thus the system had a single decay 788 time scale, for the standard map with K=2 the decay of  $e^{iux}$  789 results to be strongly u dependent (see Fig. 20; the change in 790) slope around  $n \approx 50$  corresponds to the end of the decay of 791 the chaotic component and the beginning of the "metastable" 792 phase, which is quite short for  $\varepsilon = 10^{-1}$  but considerably 793

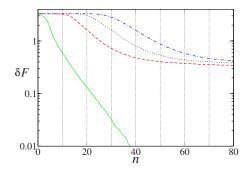


FIG. 18. (Color online) Decay of fidelity for the standard map, x observable, K=2, Monte Carlo integration with  $N=10^7$ . Green:  $\varepsilon = 10^{-1}$ . Red, dashed:  $\varepsilon = 10^{-4}$ . Black, dotted:  $\varepsilon = 10^{-6}$ . Blue, dot-dashed:  $\varepsilon = 10^{-8}$ .

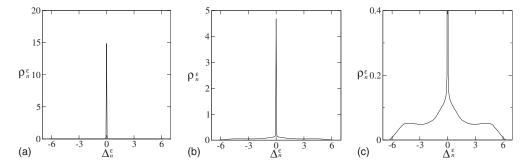


FIG. 19.  $\rho_n^{\varepsilon}$  for the standard map, K=2,  $\varepsilon=10^{-4}$ , x observable. (a) n=9; (b) n=49; (c) detail of the metastable distribution ( $\rho_{49}$ ). Monte Carlo sampling using  $N=10^7$  and  $\Delta x=\pi/50$ .

<sup>794</sup> longer for lower values of  $\varepsilon$ ), and thus the regular component 795 of a map with mixed behavior has not a single decay scale. 796 We have verified that when the fidelity computed using  $e^{ix}$ , 797 which, on the basis of our numerical tests, has probably the 798 longest decay time, reaches a value of  $\approx 10^{-3}$ , we have the 799 convergence to the triangular asymptotic error distribution 800  $\rho_{\infty}^{\varepsilon}$ .

#### **801 V. CONCLUSIONS**

We have analyzed the statistical properties of the error 802 803 introduced by an additive random noise in a discrete dynami-804 cal system by comparing the distributions obtained from 805 Monte Carlo computations and from the fidelity, which, for a 806 suitable choice of the observables, provides the Fourier 807 transform of the pdf of the error. This pdf is obtained in the 808 limit of large iteration time and the rate of this convergence 809 is very important to discriminate between regular and chaotic 810 motions. For rotations and Bernoulli maps an exact result 811 and an optimal estimate for the convergence rate are ob-812 tained. The exponential convergence rate for regular maps 813 and the superexponential one for chaotic maps appear to be **814** quite general as we indicate by several numerical examples. **815** The initial distribution of errors is a Dirac  $\delta$  function with **816** support at zero, whereas the asymptotic distribution depends 817 on the invariant and the stationary measures. When both are 818 Lebesgue the asymptotic distribution is triangular as for two 819 points randomly chosen on an interval. For measures abso-820 lutely continuous with respect to Lebesgue the asymptotic 821 distribution is smooth, whereas it is spiky for singular con-822 tinuous measures typical of attractors with a Cantorian struc-

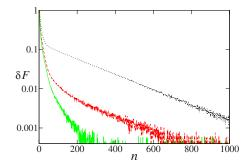


FIG. 20. (Color online) Decay of fidelity for the standard map, K=2,  $\varepsilon = 10^{-1}$ , Monte Carlo integration with  $N=10^7$ . Black, dotted:  $\psi_1 = \psi_2^* = e^{ix}$ . Red, dashed:  $\psi_1 = \psi_2^* = e^{i2x}$ . Green:  $\psi_1 = \psi_2^* = e^{i3x}$ .

ture (fractals). As we said above, the ergodic properties of <sup>823</sup> the map are reflected in the way the asymptotic limit is 824 reached: the exponential and superexponential convergence 825 rates are the same as for a random walk when the determin- 826 istic evolution is linear or exponential as it can be easily 827 proved in the continuum limit. Whereas the asymptotic limit 828 is reached smoothly for regular maps, for the chaotic ones 829 there is a sharp transition whose location depends only on 830 the perturbation strength. For maps with chaotic and regular 831 invariant regions, such as the standard map short after the 832 breakup of the last invariant curve, there is first a sharp tran-833 sition followed by a smooth decay. Finally the procedure we 834 outlined applies to the analysis of roundoff errors for the 835 numerical maps, a key issue in the numerical analysis of 836 dynamical systems. We have already applied the procedure 837 developed in this paper to analyze the roundoff errors and the 838 results will be soon submitted for publication. We can antici- 839 pate that the global error grows linearly for regular maps and 840 exponentially for chaotic maps, while the asymptotic error 841 distribution reflects the properties of the invariant measure. 842 The convergence rate of fidelity can be quite different from 843 the one observed for additive noise due to the deterministic 844 nature of roundoff, nevertheless by increasing the complexity 845 of the map the "pseudorandom" character of roundoff errors 846 becomes more pronounced, and the decay law becomes, in 847 particular for chaotic maps, equivalent to that of maps per- 848 turbed with additive noise. To conclude we claim that we 849 have provided a reliable and constructive tool to investigate 850 analytically and numerically the perturbations induced by 851 random errors. This procedure can be applied also to numeri- 852 cal roundoff errors even though in that case no rigorous gen- 853 eral results can be formulated because the algorithms imple- 854 mented in finite precision arithmetic are hardware dependent. 855

#### ACKNOWLEDGMENTS

#### 856

F.Z. has been partially supported by the GDRE 224 857 GREFI-MEFI (jointly sponsored by the French CNRS and 858 the Italian INDAM). The authors thank the anonymous ref- 859 erees whose remarks and suggestions contributed to improve 860 the paper. 861

# <sup>862</sup> APPENDIX A: COMPARISON TO SOME RESULTS863 BY SAUER

We now compare our results with the work of Sauer in **865** Ref. 13. He considered a smooth observable *g* on the phase **866** space *X* and the algebraic difference

867 
$$\Delta(g) \equiv \langle g \rangle_{\text{computed}} - \langle g \rangle_{\text{true}},$$

 where  $\langle g \rangle_{\text{true}}$  is the ergodic average computed along the true trajectory of *T* and  $\langle g \rangle_{\text{computed}}$  is the ergodic average com- puted along the perturbed orbit with noise size  $\varepsilon$ . Sauer pro-posed the following heuristic scaling:

872 
$$\Delta(g) = K\varepsilon^h$$
,

873 where *K* is a constant and *h* is an "exponent expressing the 874 severity of the fluctuations of the Lyapunov exponent."<sup>13</sup> 875 For a map belonging to the class  $\mathcal{M}$ , we simply have 876  $\langle g \rangle_{\text{true}} = \int_X g d\mu$ . The ergodic average for the random pertur-877 bations introduced in Sec. II C will be

878 
$$\lim_{n \to \infty} \frac{1}{n} \sum_{l=0}^{n-1} g(T_{\omega_l} T_{\omega_{l-1}} \cdots T_{\omega_0} x).$$

879 For the maps in  $\mathcal{M}$  the stationary measure is ergodic and this 880 means that the previous Birkhoff sum goes to  $\int_X g d\mu_{\varepsilon}$ , for x 881 chosen *m*—almost everywhere and for almost all the realiza-882 tions  $\boldsymbol{\omega}$  taken with respect to the measure  $\theta_{\varepsilon}^{\mathbb{N}}$ ; see, for in-883 stance, Ref. 29. It is therefore reasonable to put  $\langle g \rangle_{\text{computed}}$ 884 =  $\int_X g d\mu_{\varepsilon}$  in such a way that

$$\Delta(g) = \int_X g d\mu_\varepsilon - \int_X g d\mu$$

**886** [compare with (i) in Remark 2]. Now, let us suppose that the **887** map  $T \in \mathcal{M}$  has an invariant measure  $\mu$  which is absolutely **888** continuous with respect to the Lebesgue measure m with **889** density h; we suppose also that the stationary measure  $\mu_{\varepsilon}$  is **890** absolutely continuous with density  $h_{\varepsilon}$ . The systems in  $\mathcal{M}$  **891** usually enjoy the *strong* stochastic stability property which **892** means the convergence of  $h_{\varepsilon}$  to h in the  $\mathcal{L}_m^1$  norm. The **893** paper<sup>24</sup> quotes several examples where this  $\mathcal{L}_m^1$  convergence **894** is explicitly computed for additive noise, with rigorous argu- **895** ments or numerically (even for systems outside  $\mathcal{M}$ ), as a **896** function of the noise size  $\varepsilon$ ; the scalings found are of the **897** type

$$\|h - h_{\varepsilon}\|_{\mathcal{L}^{1}_{m}} \le \text{const } \varepsilon^{\gamma}, \tag{A1}$$

 where  $\gamma$  is an exponent depending upon the map *T*. This exponent seems related to the smoothness of the map rather than to the Lyapunov exponent. For example, for continuous uniformly expanding maps of the circle  $\gamma=2$ , while  $\gamma=1$  if the map has discontinuities and it is therefore piecewise ex- panding. For Misiurewicz quadratic maps (see also Sec. IV D),  $\gamma=0.5$  and it ranges between 0.3 and 0.7 for the in- termittent map investigated in Sect. IV C. We have also seen that there are examples for which the invariant and the sta- tionary measure are the same,  $h=h_{\varepsilon}$ , but the pdf of the asymptotic error for the observable identity f(x)=x is a smooth function whose support has diameter twice the sup-port of the invariant measure. Since, by Hölder inequality,

$$|\Delta(g)| \le \|g\|_{C^0} \|h - h_\varepsilon\|_{\mathcal{L}^1_w} \|g\|_{C^0} \text{const } \varepsilon^{\gamma},$$

the comparison with the previous bound claimed by Sauer is **914** not obvious especially for the meaning of the scaling expo-**915** nent of  $\varepsilon$ . One possible explanation, which deserves better **916** investigation, is that the fluctuations of the Lyapunov expo-**917** nent play a role whenever we replace  $\langle g \rangle_{\text{computed}}$  with the **918** Birkhoff sum  $1/n \sum_{l=0}^{n-1} g(T_{\omega_l} T_{\omega_{l-1}} \cdots T_{\omega_0}(x))$  for finite *n* and **919** we take into account the limits for small  $\varepsilon$  and large *n*. **920** 

Another explanation is that Sauer's result holds for dif- 921 feomorphisms admitting a SRB measure which is singular 922 with respect to Lebesgue and with more than one Lyapunov 923 exponent. In this case we lose the comparison of the densi- 924 ties given by Eq. (A1) and we should evaluate directly the 925 difference  $\int_X g d\mu_{\varepsilon} - \int_X g d\mu$ : this is done, for example, for 926 uniformly hyperbolic attractors in Ref. 30 and for the Hénon 927 attractor in Ref. 15, but there is no explicit scaling in  $\varepsilon$ . 928

# APPENDIX B: COMPUTATION OF FIDELITY929FOR qx mod 1930

The iterated perturbed map is defined as 931

$$T_{\varepsilon}^{n} = q^{n}x + \varepsilon(q^{n-1}\xi_{1} + q^{n-2}\xi_{2} + \dots + q\xi_{n-1} + \xi_{n}) \mod 1.$$
 932

The fidelity for functions  $\phi$ ,  $\psi$  which are piecewise  $C^1$  with 933 a finite number of discontinuities is given by 934

$$F_{n}^{\varepsilon} = \sum_{k,k'} \phi_{k} \psi_{k'} \int_{0}^{1} e^{2\pi i q^{n} (k-k') x} dx \int_{-1}^{1} \frac{d\xi}{2^{n}} e^{2\pi i k' \varepsilon (q^{n-1} \xi_{1} + \dots + \xi_{n})}$$
935

$$=\phi_0\psi_0 + \sum_{|k|\ge 1}\phi_k\psi_{-k}S_{n,q}(k\varepsilon). \tag{B1}$$

It is trivial to check that the decay of fidelity for any trans- 937 lation on the torus is equivalent to that of the identity Tx=x, 938 and thus since  $S_{n,q}(x) \equiv S^n(x)$ , Eq. (B1) implies both Eqs. 939 (14) and (17). 940

To estimate  $S_{n,q}(x)$  we can use the bound (15) for S(x), 941 but we have to distinguish between three regions (we assume 942 x>0, in the general case substitute x with |x|): region 1, 943 where  $q^{n-1}x<1$ , in which we can use, setting  $\alpha = \log(2\pi)$  944

$$|S_{n,q}(x)| \le e^{-\alpha x^2 (1+q^2+\cdots q^{2(n-1)})} \le e^{-\alpha x^2 q^{2(n-1)}},$$
945

region 3 where

$$xqx \cdots q^{n-1}x = x^n q^{1+2+\dots+n-1} = (xq^{(n-1)/2})^n > 1$$
 947

or, equivalently,  $xq^{(n-1)/2} > 1$ , and thus we can use 948

$$|S_{n,q}(x)| \le (2\pi x q^{(n-1)/2})^{-n},$$
949

and an intermediate region 2 where  $xq^{-(n-1)/2} < 1 < xq^n$ . To **950** analyze the behavior of the function in the latter region let us **951** assume that  $xq^{m-1} < 1 < xq^m$  with integer (n-1)/2 < m < n. **952** We can estimate in a different way the terms with  $xq^l$  greater **953** or smaller than 1, and thus **954** 

946

955 
$$|S_{n,q}(x)| \le \frac{(2\pi)^{-(n-m)}}{xq^m xq^{m-1}\cdots xq^{n-1}}e^{-\alpha x^2(1+q^2+\cdots q^{2(m-1)})}$$

956 
$$< (2\pi x a^{(n+m-1)/2})^{-(n-m)} e^{-\alpha x^2 q^{2(m-1)}}$$

957 
$$\leq (2\pi q^{(n-m-1)/2})^{-(n-m)}e^{-\alpha x^2 q^{2(m-1)}}$$

**958** We can thus use the following bound for  $S_{n,q}(x)$ :

$$|S_{n,q}(x)| \le \begin{cases} \exp(-\alpha x^2 q^{2(n-1)}) & \text{if } xq^{n-1} < 1\\ (2\pi q^{(n-m-1)/2})^{-(n-m)} e^{-\alpha x^2 q^{2(m-1)}} & \text{if } xq^{m-1} < 1 < xq^m \text{ with } (n-1)/2 < m < n\\ (2\pi xq^{(n-1)/2})^{-n} & \text{if } xq^{(n-1)/2} > 1, \end{cases}$$

959 960

961

962

502

**963** where we have once again  $\alpha = \log(2\pi)$ . [When q=1 there is **964** no region 2, and in region 1 the more accurate bound  $S^n(x)$ **965**  $\leq e^{-\alpha x^2 n}$  can be used.]

 Using the estimates on  $S_{n,q}(x)$  we provide bounds to the fidelity in three different regions. It is convenient to intro- duce an integer  $n_*$  defined by  $n_*=\{-\log_q \varepsilon\}$ , where  $\{x\}$  de-notes the integer closest to the real x, so that

970 
$$\varepsilon \simeq q^{-n_*}$$
.

971 • Region I: εq<sup>n-1</sup><1. Using the Fourier expansion for</li>
 972 the fidelity (B1) we write

973 
$$|F_n - \phi_0 \psi_0| \le \sum_{k \ne 0} |\phi_k \psi_{-k}| |S_{n,q}(k\varepsilon)| = R_1 + R_2 + R_3,$$

974 where the term  $R_1$  corresponds to the contribution of 975 all the Fourier components with  $|k|\varepsilon q^{n-1} < 1$ , the term 976  $R_2$  to the components with  $|k|\varepsilon q^{(n-1)/2} < 1 < |k|\varepsilon q^{n-1}$ , 977 and the term  $R_3$  to the components with 978  $|k|\varepsilon q^{(n-1)/2} > 1$ .

979 The following bound holds for the first term  $R_1$ ,

980

981

$$R_1 \leq \sum_{|k|=1} |\phi_k \psi_{-k}| e^{-\alpha \varepsilon^2 k^2 q^{2(n-1)}}$$

 $(\varepsilon q^{n-1})^{-1}$ 

 $\leq e^{-\alpha\varepsilon^2 q^{2(n-1)}} 2 \sum_{k=1}^{(\varepsilon q^{n-1})^{-1}} \frac{1}{k^2} \leq 2(2-\varepsilon q^{n-1}) e^{-\alpha\varepsilon^2 q^{2(n-1)}},$ 

**982** where we have assumed once again that the Fourier coeffi-**983** cients decay as  $|k|^{-1}$  and we have used the following esti-**984** mate:

985 
$$\sum_{k=A}^{B} \frac{1}{k^2} \le \frac{1}{A^2} + \int_{A}^{B} \frac{dk}{k^2} = \frac{1}{A^2} + \frac{1}{A} - \frac{1}{B} \le \frac{2}{A} - \frac{1}{B}$$

**986** for  $B > A \ge 1$ . The second term  $R_2$  has the following bound:

$$R_{2} \leq \sum_{m=(n+1)/2}^{n-1} \left(2\pi q^{(n-m-1)/2}\right)^{-(n-m)} \sum_{\substack{|k|=(\varepsilon q^{m-1})^{-1}\\|k|=(\varepsilon q^{m})^{-1}}}^{k^{2}-\alpha k^{2}\varepsilon^{2}q^{2(m-1)}} \frac{e^{-\alpha k^{2}\varepsilon^{2}q^{2(m-1)}}}{k^{2}}$$
987

$$\leq \sum_{m=(n+1)/2} (2\pi q^{(n-m-1)/2})^{-(n-m)} e^{-\alpha/q^2} 2\varepsilon q^m (2-q^{-1})$$
988

$$\leq \frac{e^{-\alpha/q^2}}{2\pi} 2\varepsilon \left(2 - \frac{1}{q}\right) \sum_{m=n+1/2}^{n-1} q^m$$
989

$$\leq 4\varepsilon q^n \frac{e^{-\alpha/q^2}}{2\pi(q-1)} \leq 2\varepsilon q^{n-1}.$$
990

991

996

999

For the third term  $R_3$  we have the bound

$$R_3 \le \sum_{|k| \ge (\varepsilon q^{(n-1)/2})^{-1}}^{\infty} \frac{1}{k^2} \frac{1}{(2\pi\varepsilon|k|q^{(n-1)/2})^n}$$
992

$$\leq \frac{2}{(2\pi\varepsilon q^{(n-1)/2})^n} \left( (\varepsilon q^{(n-1)/2})^{n+2} + \int_{(\varepsilon q^{(n-1)/2})^{-1}}^{\infty} \frac{dk}{k^{n+2}} \right) \qquad 993$$

$$=\frac{2}{(2\pi)^n}\varepsilon q^{(n-1)/2} \left(\frac{1}{n+1} + \varepsilon q^{(n-1)/2}\right)$$
994

$$\leq \frac{4}{(2\pi)^n} \varepsilon q^{(n-1)/2}.$$
995

Finally the estimate in this region reads

$$|F_n - \phi_0 \psi_0| \le 2(2 - \varepsilon q^{n-1})e^{-\alpha \varepsilon^2 q^{2(n-1)}} + 2\varepsilon q^{n-1}$$
997

$$+\frac{4}{(2\pi)^n}\varepsilon q^{(n-1)/2},$$
 (B2) 998

which for q=1 leads to Eq. (16).

- Region II:  $\varepsilon q^{(n-1)/2} < 1 < \varepsilon q^{n-1}$ . In this region the estimate 1000 is not very accurate. First of all  $R_1$  vanishes since the upper 1001 limit in the sum, namely,  $(\varepsilon q^{n-1})^{-1}$ , is smaller than the 1002 lower limit. The second term  $R_2$ , which is evaluated above 1003 for  $\varepsilon q^{n-1} \simeq 1$ , is of order 1, whereas the last term  $R_3$  is 1004 small with respect to 1.
- Region III:  $\varepsilon q^{(n-1)/2} > 1$ . In this region the contributions of 1006  $R_1$  and  $R_2$  vanish and we are left just with  $R_3$  which reads 1007

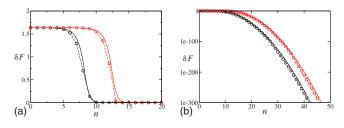


FIG. 21. (Color online) Comparison between the analytical result (B1) (dashed lines and circles) and the estimate (B5) (continuous lines) using  $\phi_k = \psi_k = k^{-1}$  truncated at k = 100. Black:  $\varepsilon = 10^{-4}$ . Red (gray in black and white):  $\varepsilon = 10^{-6}$  [(b) logarithmic plot].

(B3)

1008  

$$R_{3} \leq \sum_{|k|=1}^{\infty} \frac{1}{k^{2}} \frac{1}{(2\pi\varepsilon|k|q^{(n-1)/2})^{n}}$$

$$= 2\left(1 + \int_{1}^{\infty} \frac{dk}{k^{n+2}}\right) \frac{1}{(2\pi\varepsilon q^{(n-1)/2})^{n}}$$

$$m+2$$

 $=\frac{n+2}{n+1}\frac{2}{(2\pi\varepsilon q^{(n-1)/2})^n}.$ 1010

# 1011 1. Fit and comparison to Monte Carlo 1012 simulations

The validity of the previous estimates has been checked 1013 **1014** with numerical calculations. We first write Eq. (B3) using **1015**  $\varepsilon = q^{-n_*}$  so that

1016 
$$R_3 \le 3 \left(\frac{q^{1/2}}{2\pi}\right)^n q^{nn_*} q^{-n^2/2} = 3 q^{n_*^2/2} \left(\frac{q^{1/2}}{2\pi}\right)^n q^{-(n-n_*)^2/2},$$

1017 valid for  $\varepsilon q^{(n-1)/2} > 1$ . From the estimate (B2) and the present 1018 one we finally obtain

$$|F_n - \phi_0 \psi_0| \leq \begin{cases} 2(2 - \varepsilon q^{n-1})e^{-\alpha \varepsilon^2 q^{2(n-1)}} + 2\varepsilon q^{n-1} \\ \text{if } n < n_* + 1 \\ 3q^{n_*^{2/2}} \left(\frac{q^{1/2}}{2\pi}\right)^n q^{-(n-n_*)^2/2} \\ \text{if } n \ge 2n_* + 1. \end{cases}$$
(B4)

1019

1020 We can fit the fidelity with a formula derived from the pre-1021 vious estimates by extending the estimate in region III to 1022 region II according to

1023 
$$|F_n - \phi_0 \psi_0| \simeq \begin{cases} A e^{-\alpha q^{2(n-n_*)}} & \text{if } n \le n_* \\ A e^{-\alpha'} q^{-(n-n_*)^2/2} & \text{if } n > n_*, \end{cases}$$
(B5)

1024 where A is a constant of order 1. We can evaluate the width of the transition  $\Delta n$  requiring that at  $n = n_* - \Delta n$  the decay of fidelity  $\delta F_n = |F_n - \phi_0 \psi_0|$  assumes a value some percent below A [at  $n = n_*$  its value is  $Ae^{-\alpha} = A(2\pi)^{-1} = 0.16A$ ]. Choosing, for instance,  $\delta F_{n_*-\Delta n} = A e^{\alpha e^{-4}} \simeq 0.97A$  we find

$$\Delta n = \frac{2}{\log q}.$$

**1030** The validity of the analytical result (B1) has been checked **1031** with a Monte Carlo simulation (Fig. 1). We found (Fig. 21) 1038

1032 that the analytical result (B1) can be fitted very well by Eq. (B5). 1033

We outline that due to the extremely quick decay of the 1034  $e^{-\alpha \varepsilon^2 q^{2(n-1)}}$  term around  $n_{*}$ , the fit (B5) can be sketched as a 1035 plateau of length  $n_*(\varepsilon)$  followed by an  $\varepsilon$  independent decay 1036 law. 1037

#### APPENDIX C: THE CONTINUUM LIMIT

A map on the torus  $\mathbb{T}$  with a random perturbation 1039

$$x_{n+1} = x_n + \Delta t \phi(x_n) + \varepsilon \sqrt{\delta t} \xi_n,$$
1040

where  $\xi_n$  are random variables with zero average and unit 1041 variance, becomes in the limit  $\Delta t \rightarrow 0$  the Langevin equation 1042

$$\dot{x} = \phi(x) + \varepsilon \xi(t),$$
 1043

setting  $\xi(t)dt = dw(t)$  where w(t) is a Wiener process and  $\xi(t)$  1044 a distribution known as white noise. The probability density 1045 distribution  $\rho(x,t)$  satisfies the Fokker–Planck equation 1046

$$\frac{\partial \rho}{\partial t} + \phi(x)\rho = \frac{\varepsilon^2}{2}\frac{\partial^2 \rho}{\partial x^2}$$
1047

with boundary conditions  $\rho(0,t) = \rho(1,t)$  and initial condition 1048  $\rho(x,0) = \rho_0(x)$ . The fundamental solution  $G(x,t;x_0,0)$  satis- 1049 fies the same equation with initial condition  $G(x,0;x_0,0)$  1050  $=\delta(x-x_0)$ . As a consequence, we have 1051

$$\rho(x,t) = \int_0^1 dx_0 G(x,t;x_0,0)\rho_0(x_0).$$
1052

Letting  $G_{\rm R}$  be the fundamental solution defined in R the 1053 corresponding solution for the torus T is given by 1054

$$G_{\epsilon}(x,t;x_{0},t) = \sum_{n=-\infty}^{+\infty} G_{\mathrm{R}}(x+n,t;x_{0},0) = \sum_{k=-\infty}^{+\infty} C_{k}(t)e^{2\pi i k x}.$$
1055

Simple calculations show that for  $\phi(x) = \Omega$  and  $\phi(x) = Ax$  the 1056 Fourier coefficients are given by 1057

$$C_k(t) = e^{-2\pi i k (x_0 + \Omega t)} e^{-2\pi^2 k^2 \epsilon^2 t} \quad \text{if } \phi = \Omega,$$

$$C_k(t) = e^{-2\pi i k x_0 e^{At}} e^{-2\pi^2 k^2 \epsilon^2 (e^{2At} - 1)/2A} \quad \text{if } \phi = Ax.$$
 1059

We notice that the unperturbed  $\epsilon=0$  fundamental solution is 1060  $G_0(x,t;x_0,t) = \delta(x - S_t(x_0))$ , where  $S_t(x_0) = x_0 + \Omega t$  if  $\phi = \Omega$  and 1061  $S_t(x_0) = x_0 e^{At}$  if  $\phi = Ax$ . 1062

Given two smooth observables f(x), g(x) the correla- 1063 tions and the fidelity are defined by 1064

$$C(t) = \int_0^1 dx_0 f(x_0) \int_0^1 dx G(x, t; x_0, 0) g(x),$$
1065

$$F(t) = \int_0^1 dx_0 f(S_t(x_0)) \int_0^1 dx G(x, t; x_0, 0) g(x).$$
 1066

After the Fourier expansion of f and g and denoting with 1067

1068 
$$F(t) = \sum_{k=-\infty}^{+\infty} \sum_{k'=-\infty}^{+\infty} f_{-k} e^{-2\pi^2 k'^2 \sigma^2(t)} g_{k'} \int_0^1 dx_0 e^{-2\pi i S_t(x_0)(k-k')},$$

**1069** the mean square deviation of the stochastic processes satis- **1070** fying  $\dot{\eta} = \Omega + \epsilon \xi$  is  $\sigma^2(t) = \epsilon^2 t$ , whereas for  $\dot{\eta} = Ax + \epsilon \xi$  it is **1071** given by  $\sigma^2(t) = \epsilon^2(e^{2At} - 1)/2A$ . The last integral is  $\delta_{k',k}$  if **1072**  $S_t(x_0) = x_0 + \Omega t$  and  $e^{i\theta}\theta^{-1} \sin \theta$  with  $\theta = \pi e^{At}(k' - k)$ , which **1073** approaches  $\delta_{k',k}$  as t > 0 grows. As a consequence we may **1074** compare the results with the translations on the torus and the **1075** map  $qx \mod 1$  by setting  $\omega = \Omega \Delta t$ ,  $q = 1 + A\Delta t$ , and  $\epsilon_{map}$  **1076**  $= \epsilon \sqrt{\Delta t}$ . Agreement is found with the fidelity for the maps if **1077** we let  $\Delta t \rightarrow 0$  and  $n \rightarrow \infty$  so that  $n\Delta t = t$  finite.

## 1078 APPENDIX D: LÉVY'S INVERSION FORMULA

1079 Let us consider a 1D map on the unit interval [0,1] and the observable identity f(x) = x. Suppose, moreover, that  $\mu$  and  $\mu_{\varepsilon}$  have absolutely continuous invariant densities h and  $h_{\varepsilon}$ , respectively, which are  $\mathcal{L}_m^1$  very close in such a way that  $\varphi_{\infty}^{\varepsilon}$  is approximately given by  $\varphi_{\infty}^{\varepsilon}(u) = |\int_{[0,1]} e^{iux} h(x) dx|^2$ . Stan- dard results on Fourier series immediately imply that  $\varphi_{\infty}^{\varepsilon}$  is 1085 uniformly continuous on R, bounded and vanishing at infin- ity (Riemann–Lebesgue). We now consider the interesting 1087 cases given by the intermittent maps of Sec. IV C and the 1088 quadratic maps of Sec. IV D for which the invariant density behaves like  $h(x) \sim x^{-\alpha}$ , with  $0 < \alpha < 1$  for the intermittent maps and  $\alpha = 0.5$  for the particular quadratic map with a = 2, and whenever x is close to 0 (for the quadratic map a change in variable brings the singularity from  $\pm 1$  to zero). We have, therefore, to investigate the asymptotic behavior for large |u|1094 of the integral

1095 
$$\varphi_{\infty}^{\varepsilon}(u) = \left| \int_{[0,1]} \frac{e^{iux} r(x)}{x^{\alpha}} dx \right|^2, \quad 0 < \alpha < 1,$$

**1096** where r is a bounded smooth function in the interval [0,1]. **1097** Now we have (Ref. 31, p. 519)

1098 
$$\left| \int_{[0,1]} \frac{e^{iux} r(x)}{x^{\alpha}} dx \right| = \mathcal{O}(|u|^{\alpha-1}), \quad |u| \text{ large.}$$
(D1)

 We could therefore conclude that whenever  $\alpha < 1/2$  the char- acteristic function  $\varphi_{\infty}^{\varepsilon}$  is summable and we can apply the Lévy inversion formula to get the density of the distribution function of the asymptotic error. Instead when  $1/2 \le \alpha < 1$  we should use a generalization of Eq. (11); if we call  $\Phi_{\infty}^{\varepsilon}$  the distribution function of  $\Delta_{\infty}^{\varepsilon}$  and if  $-\infty < a < b < \infty$  are conti-nuity points for  $\Phi_{\infty}^{\varepsilon}$ , then (Ref. 12, p. 264)

1106  $\Phi_{\infty}^{\varepsilon}(b) - \Phi_{\infty}^{\varepsilon}(a) = \lim_{C \to \infty} \frac{1}{2\pi} \int_{-C}^{C} \frac{e^{-ita} - e^{-itb}}{it} \varphi_{\infty}^{\varepsilon}(t) dt.$ 

**1107** The integral on the right-hand side of the preceding formula **1108** is of course convergent for  $0 < \alpha < 1$  and whenever |C| goes **1109** to infinity. We have nevertheless proceeded to the numerical

 $\rho_{\infty}^{\varepsilon}(t)$  1110 integral computation of the improper = $(2\pi)^{-1}\int_{-\infty}^{\infty}e^{-iut}\varphi_{\infty}^{\varepsilon}(u)du \sim (2\pi)^{-1}\int_{-\infty}^{\infty}e^{-iut}/(u^{2-2\alpha})du$ , where 1111  $2-2\alpha \le 1$  for  $1/2 \le \alpha$ . We choose for simplicity  $2-2\alpha \le 1$ , 1112 since the integrand  $u^{2\alpha-2}$  is the asymptotic approximation, 1113 for large |u|, of the characteristic function  $\varphi_{\infty}^{\varepsilon}(u)$ , and this one **1114** is surely integrable in the neighborhood of zero. It is well 1115 known that the Fourier transform of  $u^{2\alpha-2}$  and for  $2-2\alpha$  1116 <1 is of order  $t^{1-2\alpha}$  in the *distribution* sense.<sup>32</sup> Therefore the 1117 density  $\rho_{\infty}^{\varepsilon}(t)$  computed numerically blows up to infinity for t 1118 close to zero and we observed this fact for the intermittent 1119 and the quadratic map described above. We believe the same 1120 happens for the singular measure of the Baker map, but we 1121 do not even have a heuristic handling for this. 1122

- <sup>1</sup>D. Knuth, *The Art of Computer Programming* (Addison-Wesley, Reading, **1123** 1969), Vol. 2. **1124**
- <sup>2</sup>A. Katok and B. Hasselblatt, Introduction to the Modern Theory of Dy- 1125 namical Systems (Cambridge University Press, Cambridge, 1995). 1126 <sup>3</sup>S. M. Hammel, J. A. Yorke, and C. Grebogi, J. Complex. 3, 136 (1987). 1127 <sup>4</sup>S. M. Hammel, J. A. Yorke, and C. Grebogi, Bull. Am. Math. Soc. 19, 1128 465 (1988). 1129 <sup>5</sup>C. Grebogi, S. Hammel, J. Yorke, and T. Sauer, Phys. Rev. Lett. 65, 1527 1130 (1990)1131 <sup>6</sup>S. N. Chow and K. Palmer, J. Dyn. Differ. Equ. 3, 361 (1991). 1132 <sup>7</sup>E. S. Van Vleck, SIAM J. Sci. Comput. (USA) 16, 1177 (1995). 1133 <sup>8</sup>T. Sauer, C. Grebogi, and J. Yorke, Phys. Rev. Lett. 79, 59 (1997). 1134 <sup>9</sup>C. Liverani, Ph. Marie, and S. Vaienti, J. Stat. Phys. 128, 1079 (2007). 1135 <sup>10</sup>G. Benenti, G. Casati, and G. Velbe, Phys. Rev. E 67, 055202 (2003). 1136 <sup>11</sup>H. Hu, Ph. Marie, and S. Vaienti (unpublished). 1137 <sup>12</sup>Y. S. Chow and H. Teicher, *Probability Theory* (Springer-Verlag, Berlin, 1138 1978) 1139 <sup>13</sup>T. Sauer, Phys. Rev. E 65, 036220 (2002). 1140 <sup>14</sup>M. Benedicks and L. Carleson, Ann. Math. 133, 73 (1991). 1141 <sup>15</sup>M. Benedicks and M. Viana, Ann. Inst. Henri Poincare, Anal. Non Lin- 1142 eaire 23, 713 (2006). 1143 <sup>16</sup>D. Bessis, G. Paladin, G. Turchetti, and S. Vaienti, J. Stat. Phys. 51, 109 1144 (1988). 1145 <sup>17</sup>A. Zygmund, Trigonometrical Series, 2nd ed. (Cambridge University 1146 Press, Cambridge, 1968). 1147 <sup>18</sup>D. Bessis, J. D. Fournier, G. Servizi, and G. Turchetti, Phys. Rev. A 36, 1148 920 (1987). 1149 <sup>19</sup>C. Liverani, B. Saussol, and S. Vaienti, Ergod. Theory Dyn. Syst. 19, 671 1150 (1999). 1151 <sup>20</sup>L. S. Young, Isr. J. Math. 110, 153 (1999). 1152 <sup>21</sup>H. Hu, Ergod. Theory Dyn. Syst. 24, 495 (2004). 1153 <sup>22</sup>O. Sarig, Invent. Math. 150, 629 (2002). 1154 <sup>23</sup>S. Gouëzel, Isr. J. Math. 139, 29 (2004). 1155 <sup>24</sup>K. K. Lin, Nonlinearity 18, 659 (2005). 1156 <sup>25</sup>V. Araújo and A. Tahzibi, Nonlinearity 18, 939 (2005). 1157 <sup>26</sup>M. Blank, Discrete Contin. Dyn. Syst. **21**, 749 (2008). 1158 <sup>27</sup>V. Baladi and M. Viana, Ann. Sci. Ec. Normale Super. **29**, 483 (1996). 1159 <sup>28</sup>M. Jakobson, Commun. Math. Phys. **81**, 39 (1981). 1160 <sup>29</sup>J. Alves and V. Araujo, Asterisque **286**, 25 (2003). 1161 <sup>30</sup>M. Viana, Brazilian Mathematics Colloquium 1997, IMPA. 1162 <sup>31</sup>E. W. Hobson, The Theory of Functions of a Real Variable (Dover, New 1163 York, 1927), Vol. 2. 1164 <sup>32</sup>R. Strichartz, A Guide to Distribution Theory and Fourier Transform 1165 (World Scientific, Singapore, 2003). 1166

# AUTHOR QUERIES — 026904CHA

#1 Author, because of the number of changes to your article, please check your corrections carefully and send us an email with your approval or any minor corrections you mays till have. Thank you.