

SFC: a trainable prosodic model

Gérard Bailly, Bleike Holm

▶ To cite this version:

Gérard Bailly, Bleike Holm. SFC: a trainable prosodic model. Speech Communication, 2005, 46 (3-4), pp.348-364. hal-00416724

HAL Id: hal-00416724

https://hal.science/hal-00416724

Submitted on 15 Sep 2009

HAL is a multi-disciplinary open access archive for the deposit and dissemination of scientific research documents, whether they are published or not. The documents may come from teaching and research institutions in France or abroad, or from public or private research centers. L'archive ouverte pluridisciplinaire **HAL**, est destinée au dépôt et à la diffusion de documents scientifiques de niveau recherche, publiés ou non, émanant des établissements d'enseignement et de recherche français ou étrangers, des laboratoires publics ou privés.

SFC: a trainable prosodic model

Gérard Bailly, Bleicke Holm

Institut de la Communication Parlée UMR CNRS n°5009, INPG/Université Stendhal 46, av. Félix Viallet, 38031 Grenoble Cedex, France {bailly,holm}@icp.inpg.fr

(Submitted to Speech Communication... do not quote)

Abstract

This paper introduces a new model-constrained and data-driven system to generate prosody from metalinguistic information. This system considers the prosodic continuum as the superposition of multiple elementary overlapping multiparametric contours. These contours encode specific metalinguistic functions associated with various discourse units. We describe the phonological model underlying the system and the specific implementation made of that model by the trainable prosodic model described here. The way prosody is analyzed, decomposed and modelled is illustrated by experimental work. In particular, we describe the original training procedure that enables the system to identify the elementary contours and to separate out their contributions to the prosodic contours of the training data.

Keywords: intonation, prosodic modelling, automatic generation of prosody

Introduction

It is a commonly accepted view that prosody crucially shapes the speech signal in order to ease the listener's task of decoding linguistic and paralinguistic information. In the framework of automatic prosody generation, we aim to compute adequate prosodic parameters carrying that information. We thus consider here prosodic models that are able to automatically compute prosodic parameters from linguistic (more precisely from syntactic, phonological and phonotactic) specifications in the context of speech synthesis. While a few systems dispense with a phonetic description of prosody by incorporating the linguistic specifications directly into the selection process (Taylor and Black 1999), most speech synthesis systems use specific prosodic models that compute fundamental frequency ($f\theta$), phoneme durations or energy profiles that are used to alter prosody of selected original speech units and also to select them (Fujisawa and Campbell 1998).

These prosodic models are generally built using machine learning with annotated corpora. Syntactic, phonological, phonotactic and phonetic descriptors are collected for each unit (generally the phoneme or the syllable). Model-based (e.g., regression trees, HMMs, neural networks) or sample-based (e.g., vector quantization, contour selection) mapping tools are then used to achieve the best phonetic prediction according to a distance metric, generally Root Mean Square (RMS) error. Prediction is generally performed with separate trainable models for *f0* (Ljolje and Fallside 1986; Scordilis and Gowdy 1989; Sagisaka 1990; Traber 1992), for phoneme durations (Klatt 1979; O'Shaughnessy 1981; Bartkova and Sorin 1987; Riley 1992; van Santen 1992) and, more recently, for intensity profiles (Trouvain, Barry et al. 1998). With the development of corpus-based synthesis techniques and powerful mapping tools (Campbell 1992; van Santen 2002), multiparametric prosodic models (Mixdorff and Jokisch 2001; Tesser, Cosi et al. 2004) now tend to

use general-purpose and theory-neutral tools. Most trainable prosodic models consider syntactic, phonological, phonotactic and phonetic descriptors to simply be possible factors influencing the prosodic realization of a certain phoneme given the speaker and the communication situation (which is often reading). The mapping tools are therefore responsible for evaluating the contributions of these factors and their interactions. Models of interaction range from additive, multiplicative, sum-of-products (van Santen 1992) models to more complex non-linear models such as neural networks. When processing an utterance sequentially, some models also sometimes incorporate intermediate predictions made for earlier units (e.g. through recurrent connections as in Traber 1992). These models are in a sense theory-neutral since the interaction is solved implicitly at a quantitative level by intensive training of the mapping tools and not by high-level comprehensive models of intonation (Bailly 1997) that specify which factors influence the prosodic realization of each phoneme and what is effectively the scope of their action.

We present here a trainable prosodic model, the SFC (Superposition of Functional Contours) model (Holm and Bailly 2002; Bailly and Holm 2002), which implements a theoretical model of intonation. This model, initiated by Aubergé (1992; 1993), promotes an intimate link between phonetic forms and linguistic functions: metalinguistic functions acting on different discourse units (thus at different scopes) are directly implemented as global multiparametric contours. These metalinguistic functions refer to the general ability of intonation to demarcate phonological units and convey information about the propositional and interactional functions of these units within the discourse. Our strong hypotheses are that (1) these functions are directly implemented as prototypical prosodic contours that are coextensive with the unit(s) to which they apply¹, (2) the prosody of the message is obtained by superposing and adding all the contributing contours.

The SFC is presented in the following sections. Section 1 describes the phonological model that specifies which metalinguistic functions are to be realized by prosody and on which phonological units they apply. This deep phonological model provides symbolic inputs. Section 2 presents the phonetic model used to describe observable prosodic continuums. The phonetic model provides a constant number of parametric targets for each syllable of the analyzed utterances. Section 3 describes the model that maps symbolic inputs delivered by the phonological model to parametric outputs delivered by the phonetic model via a superposition of prototypical parametric contours. The mapping model essentially consists of training several contour generators (one per metalinguistic function) using an original analysis-by-synthesis loop. A block diagram showing the different steps of the training process and the generation procedure is presented in Figure 1. Section 3.3 summarizes the experimental results obtained with different linguistic material.

_

¹ Note that the domain of action of the prototypical prosodic contour – and thus of the function it implements – is not restrained to the focus of action but comprises its domain of influence. Anchor points further specify key points such as the focus and span.

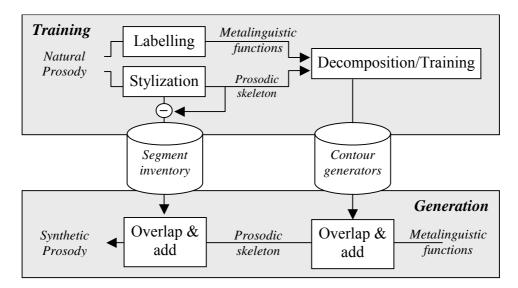


Figure 1: Training the SFC consists in decomposing prosodic skeletons (stylized prosodic contours) of a set of training utterances into overlapping multiparametric elementary contours associated with the metalinguistic functions they recruit. One contour generator is responsible for generating multiparametric elementary contours associated with one metalinguistic function given its scope (the phonological units the function is applied to). The prosodic flesh obtained by subtracting the prosodic skeleton to the original prosody is stored into the characteristics of the acoustic segments used by the concatenative speech synthesizer. The generation process consists simply in the selection of the appropriate contour generators implementing the various metalinguistic functions recruited by the discourse and overlap-and-add them with the prosodic flesh of the segments used. Note that the generation process is also used during the training phase for decomposing prosodic skeletons into multiparametric elementary contours (see Figure 6 and section 3.2).

1. The phonological model

As stated by Cutler and Norris, "prosody is as much involved as any other aspect of linguistic structure in speakers' efforts to do their part in achieving this goal [maximizing the successful transmission of the message]... both salience and segmentation figure in prosodic contributions to realization of the speaker-listener contract" (1991, p.267). Other contributions of prosody to the ease of discourse interpretation include, of course, communicative values associated with each salient or segmented unit such as contrastive emphasis on phonemes or syllables, lexical stress, emphasis on words¹, sentence modality or speaker's attitude. Prosody is also a means of voluntarily or involuntarily signaling our cognitive activity, our psychological and emotional states as well as idiosyncratic and sociolinguistic information.

But, as stated by Hirst (2003), most current accounts of prosody function within prosodic annotation systems deal with prominence and boundaries (Wightman, Syrdal et al. 2000) aggregating often under identical symbols very different functions. Within the framework of non-linear phonology, prominence and boundaries apply and delimit embedded constituents such as rhythmic, tonal and intonation units. This strict layer hypothesis (Selkirk 1984; Nespor and Vogel 1986) is however questioned by a number of studies that claim the necessity of adding scopes/domains to the labeling of prominences and boundaries in order to account for the embedded (Marsi, Coppen et al. 1997) and possibly recursive phonological hierarchy (Hirst, Di Cristo et al. 2000; Schreuder and Gilbers 2004).

¹ The most salient feature of these last three different focus is a pitch accent on the stressed syllable. Brichet et al (2004) have shown however that pitch contours around this landmark are quite different according to the focus type.

Instead of considering *a posteriori* the mapping between linguistic units and constructs of prosodic phonology (both being determined separately), we consider on the contrary that the general ability of prosody to highlight and segment speech units is used mainly to encode discourse structure. The domain of action of prosody within the SFC model is *the linguistic domain* and the linguistic structure provides prosody with the specification of its tasks as *triplets* (metalinguistic function, units, importance). We consider in the following that all metalinguistic functions involved in the discourse have the same importance but will comment on the possible use of the third member of the triplet as a term of *gradience* in section 5.

Note finally that SFC does not make any use of an intermediate representation of prosody. Prosody is assumed to *directly* encode deep phonological structure by phonetic events – here overlapping multiparametric contours – without any intermediate surface representation (see Hirst 2003, for a further consideration of these levels of prosodic analysis).

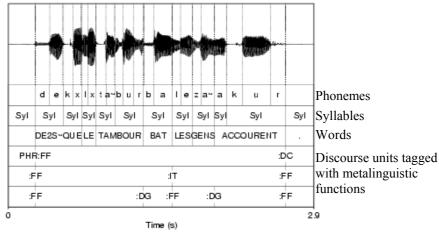


Figure 2:A speech sample ('As soon as the drum starts, the people rush.') for the SFC, labeled using Praat. The [:FF] tag delimits the beginning and end of units. Other tags are used to label the metalinguistic functions [:DC] for declarative sentence, [:IT] between clauses, [:DG] between nominal and verbal groups.

1.1. Metalinguistic functions

As discussed above, metalinguistic functions, including segmentation, hierarchisation, emphasis and attitude – apply to units of variable sizes (discourse, sentence, clause, group, word, syllable, phoneme). The set of these metalinguistic functions (see intonation and its uses in Bolinger 1989) is quite open: the examples given in the following give possible candidates for such functions and provides the reader with concrete examples from the current implementation of the model.

The functions we have considered so far are: prosodic attitudes applied to sentences (Morlec, Bailly et al. 2001), dependency relations applied to syntactic constituents of read text (Morlec, Rilliard et al. 1998) or operands/operators of spoken math (Holm, Bailly et al. 1999), cliticization typically applied to determiners and auxiliaries (Bailly and Holm 2002), narrow focus applied to words (Brichet and Aubergé 2004) and, more recently, tones applied to syllables in Mandarin Chinese (Chen, Bailly et al. 2004).

In our work, metalinguistic functions responsible for giving cues to the syntactic structure of sentences in the discourse signal dependency relations between chunks (Bailly 1989; see also Bachenko and Fitzpatrick 1990; Pynte and Prieur 1996, for dependency structure analysis and prosodic correlates of attachment/branching of syntactic constituents). We consider four kinds of dependency relations that may link constituents (words, groups, phrases, clauses): left dependency (DG, *dépendence à gauche*) linking the head of a sub-tree (the "governor" or "mother") with its

immediately linearly preceding dependent unit ("sister"), right dependency (DD, *dépendence à droite*) linking the governor with its immediately following dependent unit, interdependency (IT) linking two adjacent units headed by the same governor and independency (ID) when none of the preceding simple relations can be identified. The syntactic parse we use is thus very simplified and can be accomplished using a chink and chunk technique (Balfourier, Blache et al. 2002; see also Di Cristo, Di Cristo et al. 2000, for the use for syntax/prosody mapping). For instance, the sentence labelled in Figure 2 is parsed as in (1.a), is rewritten as in (1.b) and is finally processed (once the first two right dependencies linking clitics to chunks have been erased) as in (1.c).

- 1.a. $[s]_{CP}$ Dès $[cP]_{CP}$ que $[cP]_{NP}$ le tambour bat $[cP]_{NP}$ les gens accourent $[cP]_{NP}$
- 1.b. $[[[[Des]_{DD}[[que]_{DD}[[le tambour]_{DG}[bat]]]]_{IT}[[les gens]_{DG}[accourent]]$
- 1.c. [[Dès que le tambour] $_{DG}[bat]]_{IT}[[les gens]_{DG}[accourent]]$

Translation: 'As soon as the drum starts, the people rush.'

The suggested list of metalinguistic functions is not extensive and the SFC is not tied to a particular linguistic theory of discourse: the SFC is tied to a phonological model that supposes that the selected metalinguistic functions are directly implemented as global multiparametric contours. These functions may apply to a single unit (e.g., modality operates at the level of the sentence, narrow focus can operate at the level of the word) but they are usually applied to two units (e.g. dependency relations between syntactic constituents, determiner and determined for cliticization, operator and operand for spoken math). For now, the number of units is limited to two, with the restriction that the units should be adjacent. This reduces to three the number of anchor points of the functional contour that will be applied to the units: beginning of unit 1, boundary between unit 1 and unit 2 and end of unit 2 (see §3.1 and Figure 4 for more information on how these landmarks are used as inputs for contour generators). There is, however, no technical reason for these restrictions, and the number of units could be increased by adding additional anchor points.

1.2. Annotating corpora

SFC is a trainable prosodic model. The phonological model specifies qualitatively which metalinguistic functions are considered and on which discourse units they act. Training of SFC consists of quantitatively determining how these specifications are implemented by prosodic contours. Corpora should be designed and recorded in such a way that sufficient material is available to gather enough tokens of each metalinguistic function applied to discourse units of various sizes. The corpora are often situation-specific and always speaker-specific. Note however that prototypical functional contours provided as a by-product of SFC training (see section 3) may constitute a valuable tool (see section 5) for cross-speaker and cross-language studies.

Building corpora. We constructed several corpora, some of which were constructed by sentence-generators to exclusively study the implementation of specific metalinguistic functions (as in Morlec, Bailly et al. 2001; and Holm, Bailly et al. 1999), and others of which were constructed by greedy algorithms (Chen, Bailly et al. 2004) to ensure optimal coverage of the samples. The number of free parameters of the selection problem is small: typically a few metalinguistic functions applied to units from one to several syllables in length. The generalization abilities of the SFC model are quite good (see Figure 5) and a few dozen sentences are generally

sufficient to have comparable prediction errors between training and test sets: 100 sentences in Chen et al.'s experiment (2004), 104 spoken maths in Raidt et al.'s comparative study (2004).

Technical issues. Praat (Boersma and Weenink 1996) is used to edit phonological scores (functions and units) and phonetic content (see Figure 2). Label files are first generated using automatic segmentation, syllabification and syntactic parsing using a dependency grammar (Bailly 1989) and then, if required, corrected by hand.

2. The phonetic model

We analyze and generate multiparametric prosodic contours, i.e. we model themelody and rhythmic organization of the utterance. These contours capture the prosodic characteristics of the syllables of each utterance. Each syllable is characterized by a melodic movement (stylized by three F0 values on the vocalic nucleus as initially proposed by Tournemire 1997) and a lengthening factor (that will stretch or compress all phonemic segments of that syllable using z-scoring, see below). These four values gathered for all syllables of the utterance build melodic and rhythmical contours, which constitute a sort of prosodic skeleton of the utterance. Pursuing this metaphor of the body, this prosodic skeleton is articulated, i.e. built by elementary prosodic segments that are superposed. The phonetic model is responsible for giving flesh to this prosodic skeleton, i.e. computing final prosodic parameters (f0 contour, phone durations) from the skeleton.

The generation process is thus a two-step procedure that first shapes the prosodic skeleton by computing the prosodic characteristics of each syllable and then computes the prosodic parameters according to parameter-specific phonetic models. Conversely, the analysis process first computes the prosodic skeleton from observable prosodic contours. This operation is straightforward. The analysis process then further decomposes the prosodic skeleton into contributing elementary prosodic segments. This operation is not straightforward and is described and illustrated in section 3.2.

2.1.Rhythm

Skeleton. Barbosa and Bailly (1994) propose a multi-level timing generation process similar to that in Campbell (1992) but use a different Rhythmical Unit (RU). Instead of considering onsets of the phonological syllable as delimiting the RU, we consider that speech is paced by beats at the perceptual center (Marcus 1981) of each syllable. This distinction, which concerns only the definition of a landmark for each syllable, is not important here, and the SFC can operate with any definition of RU. Each RU is characterized by a lengthening/shortening factor equal to the quotient between the duration of the RU and the expected RU duration. This expected duration $D_{RU}=(1-\alpha)$ $\Sigma d_{Si}+\alpha D_0$ is a weighted sum of (a) the sum of the mean durations d_{Si} of its constituent segments Si and (b) an average RU duration D_0 reflecting a tendency to isochrony. This weighting scheme is compatible with the so-called quantal effects introduced by Fant (1996) that exhibit a quasi-linear relationship between the average syllable duration and the number of phones, with the slope and intersect being language- and speaker-specific. The parameters α and D_0 can be optimized using an extensive search procedure minimizing the reconstruction error of the entire training database by the SFC. Typical values are α =0.6 and D_0 =190 ms.

¹ Note that this prosodic *skeleton* can be enriched within the SFC framework by other multiparametric contours as long as they characterize each syllable by a constant number of parameters. Candidate parameters are loudness and spectral tilt. We also currently working on the prediction of head movements sampled at syllable onsets.

Flesh. A z-score procedure is then applied in order to distribute the duration of each RU among its constituent segments. Pause insertion is obtained by saturating the lengthening factor of the RU. The pause duration is computed as the duration loss due to this saturation (for further details please refer to Barbosa and Bailly 1997). Pause is here an *emergent* phenomenon that results from large lengthening factors; it does not influence *a priori* the determination of the constituents of the phonological structure.

2.2.Melody

Skeleton. A first decomposition of the *f0* curve is performed using a stylization procedure similar to MOMEL (Hirst, Nicolas et al. 1991) that factors a smooth macromelodic component and a microprosodic component consisting of residual deviations due to the segmental substrate. Contrary to MOMEL stylization, the procedure incorporates an *a priori* synchronization with the segment string: we stylize the macromelodic component by sampling the logarithm of *f*0 at 10, 50 and 90% of the duration of the vocalic nucleus of each syllable¹. The mapping model is charged with the prediction of this crude approximation of the melodic component, i.e. the melodic *skeleton* of the utterance.

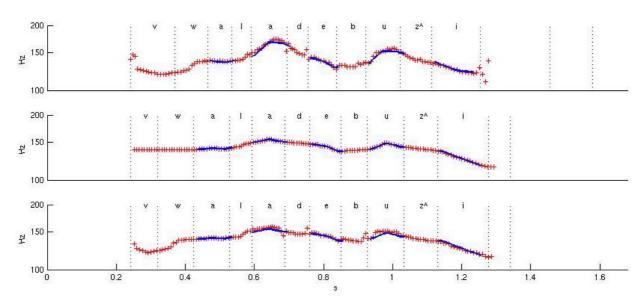


Figure 3: Illustration of giving flesh to the melodic skeleton of a French utterance (Voilà, des bougies! Look -- candles!'). Top: original f0 curve with stylization superposed. Middle: melodic skeleton predicted by the SFC model trained using 235 such utterances (first training loop). Bottom: final predicted f0 curve with melodic skeleton also superposed. Microprosodic details such as bursts in plosives (/d/ and /b/ here) or f0 dips in the initial /v/ are reproduced by adding deviations between original f0 curve and stylization to the predicted melodic skeleton (displayed in the top panel).

Flesh. Concatenative synthesis provides a way of giving flesh to this skeleton. The same stylization process is in fact performed for the utterances from which the segments of the dictionary are extracted and the residual component (stylization errors + microprosodic component) is stored, retrieved and added at synthesis time (see initial proposal in Monaghan 1992). Note that this generation process is entirely compatible with a superpositional model. Figure 3 shows how differences between the original f0 curve and the stylization are memorized by the segment dictionary, warped and added at synthesis time to the melodic skeleton. All phonetic details such as

¹ In fact the raw f0 contour of each vocalic nucleus is first smoothed by a parabolic approximation that is then sampled.

jitter or microprosodic f0 movements due to consonantal perturbations (e.g., bursts, f0 dips due to drops in supraglottal pressure in case of constrictions) are restored by this simple additive scheme. A similar proposal was also introduced for synthesis-by-rule by adding a microprosodic component to the Fujisaki model (Bailly 1989).

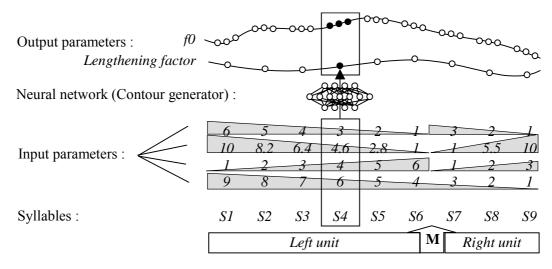
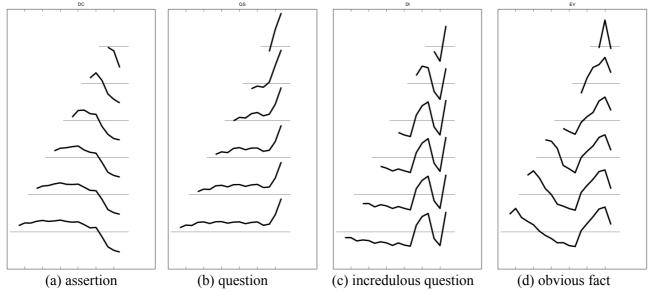


Figure 4: Example of the implementation of a function M by a contour generator on two units of respectively six and three syllables. The generator computes four output parameters per syllable (three f0 values and a lengthening factor; see §2). Each syllable is characterized by four input parameters that specify the relative and absolute position of that syllable within the scope. The input parameters are thus series of linear ramps varying between the extreme values 1 and 10. From bottom to top: relative distance to the end of the scope; relative and absolute distance to the beginning/end of the unit to which it belongs.



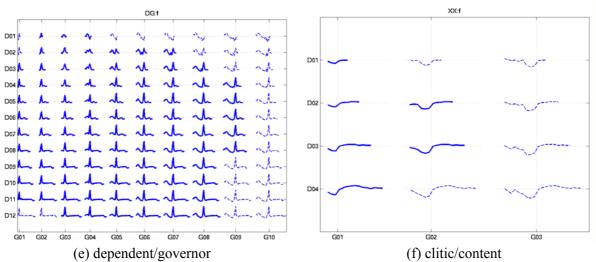


Figure 5. Expansion of f0 movement for different metalinguistic functions applied to units with increasing size. These expansions are synthesized by trained contour generators. Contours with dotted lines are extrapolated, i.e. no exemplars are present in the training corpus. Top: modalities and prosodic attitudes in French: (a) assertion, (b) question, (c) incredulous question, (d) statement of an obvious fact. Please note that contour generators learn the laws governing the variation of the global slope of the contours and final movements of that contours thanks to the absolute and relative linear ramps (see Figure 4): the relationship between global slope and amplitude of the final melodic movement versus sentence length may be nonlinear. Bottom: linking two constituents (abscissa/ordinate: size of first/second unit): (e) between a governor and its left dependent when considering a dependency tree (see §1.1) (f) between a clitic word and the following content word (e.g. f0 dip on the determiner preceding a noun).

3. The mapping model

Considering prosodic contours as the superposition of elementary contours is a many-to-one ill-posed problem that requires regularization schemes. The Fujisaki model (Fujisaki and Sudo 1971), for example, imposes constraints on the shape of these elementary contours (exponential responses of second-order filters to impulses and square waves). The SFC model does not impose such low-level constraints, but relies only on the consistency between different instantiations of the same discourse function within the corpus. These instantiations are supposed to be performed by so-called *contour generators*.

3.1.Contour generators

Each metalinguistic function is encoded by a specific prototypical contour anchored to the scope of that function (i.e. the extent of the units to which the function applies) by a few *landmarks*, i.e. the beginning and end of the unit(s) concerned with this function. As the metalinguistic function can be applied to different scopes, it is characterized by a family of contours, a set of prosodic *clichés* (Fónagy, Bérard et al. 1984). General-purpose contour generators have been developed in order to be able to generate a coherent family of contours indexed only by their scopes. These contour generators are for instance implemented as simple feedforward neural networks (a) receiving as input linear ramps giving the absolute and relative distance of the current syllable from the closest landmarks of the scope and (b) delivering as output prosodic characteristics for the current syllable (see Figure 4). Each network has very few parameters (typically four input, 15 hidden and four output units = 4*(15+1)+15*(4+1) = 139 parameters) to be compared with the thousands of parameters generally necessary to learn the complex mapping between richer and more heterogeneous phonological and phonotactic inputs and prosodic parameters such as those in

(Traber 1992; Mixdorff and Jokisch 2001). Our contour generators implement a so-called Prosodic Movement Expansion Model (PMEM) that describes how prototypical contours develop according to the scope (see for example PMEMs of different metalinguistic functions in Figure 5): the PMEM defines how a prosodic cliché develops on a unit according to the size of the unit. We update here the concept of dynamic lexicons as proposed by Aubergé (1992). Note that the choice of the neural network implementation of the PMEM is not the only choice, but it offers an efficient learning paradigm (see next section). The final multiparametric prosody is thus obtained by superposing and adding the many functional contours produced by a few independent contour generators (typically three or four). Those inputs are parameterized according the variable scopes of the metalinguistic functions involved in the utterance.

3.2. Training contour generators

The problem is now to feed our contour generators with samples of elementary multiparametric contours extracted from raw training data. In the case of a superpositional model, the problem is often ill-posed since each observation is in general the sum of several contributions, i.e. here the outputs of contributing contour generators. We thus need extra constraints to regularize the inversion problem, eventually complemented by restrictions on the number and positioning of contours using a priori linguistic information. For example, inversion of the Fujisaki model (Narusawa, Minematsu et al. 2002) is facilitated by the very different characteristics of the phrase and accent command filters. In our phonetic model, the shapes of the contributing contours are unconstrained a priori, an important characteristic since we have shown that contours may potentially have complex shapes (e.g. those encoding attitudes at the sentence level as in Figure 5 or tones as in Figure 11). Note, however, that nothing in the following framework forbids us from adding more constraints (such as imposing exponential shapes as in the Fujisaki model) on those contours. Imposing also the shape of some contours can also ease the emergence of other contours. Here the shapes of the contributing contours simply emerge as a by-product of an inversion procedure. This inversion procedure tunes contour generators so that the prosodic contours predicted by overlapping and adding their contributions in the discourse best predicts observed realizations. The main analysis-by-synthesis loop is described in Figure 6.a. SFC generators are trained iteratively. At iteration n,

- 1. Generators predict functional contours for all units of the corpus using the parameterization learnt at the previous iteration n-1. Generators at first iteration predict null contours, i.e. output zero values.
- 2. For each utterance, synthetic prosodic contours are then computed by superposing the functional contours associated to all units of the utterance.
- 3. For each utterance, these predicted contours are compared to the observed contours. The prediction error is computed and distributed among the contributing functional contours. In the most simple SFC implementation, this difference is simply distributed syllable-by-syllable among functional contours that are effectively superposed at the considered syllable. As functional contours have different scopes, this difference is not equally distributed. This distributed prediction error is then added to each predicted functional contour to form new target functional contours for the training of generators.
- 4. Target functional contours are collected for all utterances of the training corpus and sorted according to the discourse function they implement. These target functional contours are then considered as new target patterns for generator training. Here a classical neural network training procedure, error back-propagation, is used. Once trained, the generators, are further reconsidered starting back at step 1.

The learning loop stops when the prediction error no longer diminishes significantly. Holm (2003) demonstrates that convergence is guaranteed: in practice, asymptotic behavior is always obtained within a few dozen iterations. Figure 6.b shows the typical evolution of the reconstruction error and training time for a large training corpus. Figure 7 shows that the first iteration already converges towards a correct placement of the main prosodic events which further iterations contribute to optimally shape. For further details on this original analysis-by-synthesis loop, see (Holm and Bailly 2000; Holm and Bailly 2002).

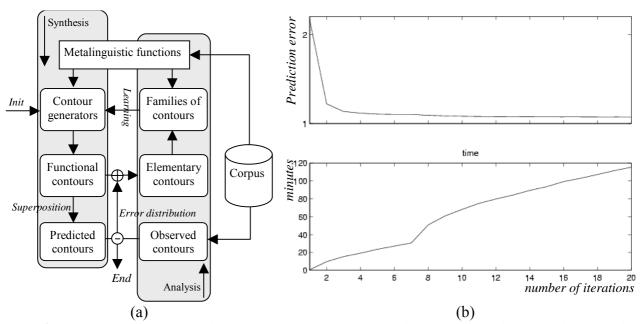


Figure 6: (a) Analysis-by-synthesis loop. SFC generators are trained using patterns built by adding to what they already predict a proportion of what they together still do not predict, i.e. the difference between observed and predicted contours at the iteration considered (see §3.2 for detailed comments on the training loop). The learning loop stops when this difference no longer diminishes significantly. (b) Typical evolution of the reconstruction error (top) and training time on a standard Pentium III computer (bottom) for a sample corpus (1,000 utterances; 6 contour generators) as a function of the number of iterations. Convergence is obtained within a few dozen iterations.

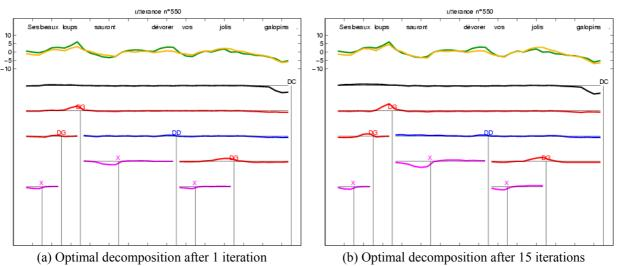


Figure 7: Optimal decomposition predicted for the f0 skeleton for one utterance ('His/her pretty wolves will know how to devour your nice urchins.') at iteration 1 and iteration 6. For each caption: top: predicted f0

skeleton superposed with original one; bottom: elementary contours predicted for each discourse function used to encode the linguistic structure of the utterance; the prediction is obtained by superposing and adding these elementary contours. Horizontal axis represents the syllable count and all f0 values are those sampled at 10, 50 and 90% of the vocalic nucleus. These values are connected with plain lines for sake of readability. Although decomposition structure is almost determined at iteration 1, successive iterations refine amplitudes of elementary contours, e.g. the contours at the bottom encoding the discourse function X or second elementary contour encoding a DG discourse function.

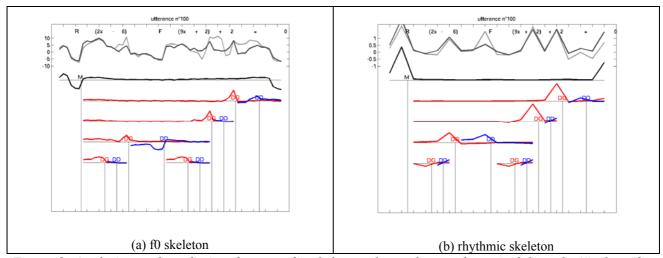


Figure 8: Analyzing and predicting the prosodic skeleton of a spoken mathematical formula ("solve: (2x-6)x(9x+2)+2=0"). The f0 skeleton is figured on the left hand side using the same conventions as for Figure 7. The rhythmic skeleton is figured on the right hand side using also the same conventions except that the lengthening factor is displayed per syllable instead of three f0 values. Three discourse functions are here recruited (M, DG and DD) and applied to different scopes in order to encode the hierarchical syntactic relations between the different terms of the formula. The SFC has been trained on 132 such spoken maths.

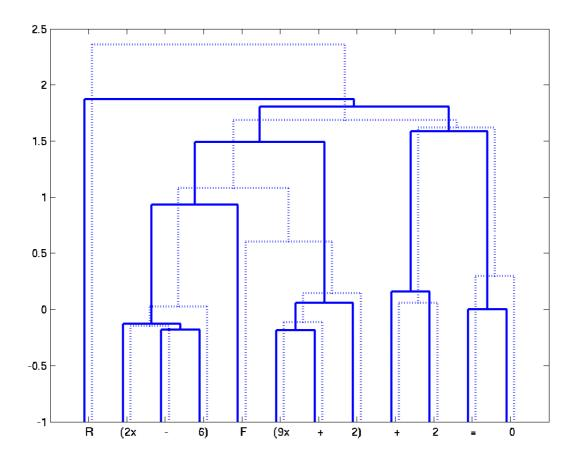


Figure 9: Performance structures (Gee and Grosjean 1983) of the original (plain) and predicted (dotted) prosody for the same formula as Figure 8. We use here lengthening factors of the last syllable of each word as a cue for word grouping. We provide here a more structural view of the data already displayed in Figure 8.b. One can see that the SFC renders properly the hierarchy except the balance between the first two operands of the formula.

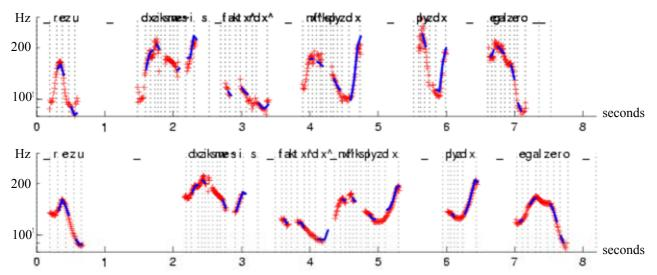


Figure 10: Comparing original and predicted F0 contours for the same formula as Figure 8. Top Original and stylized f0 curve. Bottom: stylized f0 curve predicted by the SFC.

Table 1: SFC performance on various training and test materials. Prediction errors on f0 targets (semitones), lengthening factor (LF) and phoneme durations (milliseconds) are characterized by RMS and the correlation factor between predicted patterns and ground-truth. The number of metalinguistic functions (and thus contour generators) used is also given. Results are presented according to language and speakers (Mal. for male speakers and Fem. for female speakers) as well as type of linguistic material and style (read texts, spoken math, prosodic attitudes or texts uttered with cued speech). Three other speakers tested for Chinese have shown similar performance (see Chen, Bailly et al. 2004).

Language	French						German	Chinese
Speaker	Mal. A	Mal. B	Mal. A	Mal. C	Mal. D	Fem. A	Mal. E	Fem. B
Nb of Utt.	1000	235	157	6x400	235	235	489	100
Nb. of SFC	6	6	4	5	6	6	4	7
Туре	Text	Text	Math	Attitude	Text	Cued Sp.	Math	Text
f0 Training	1.51/.84	1.44/.72	2.23/.88	1.47/.94	1.26/.86	0.88/.83	1.54/.77	1.75/.92
f0 Test	1.54/.83	1.60/.65	2.19/.89	1.71/.93	1.58/.76	0.97/.80	1.58/.76	1.78/.84
LF Training	0.15/.68	0.26/.42	0.23/.95	0.14/.82	0.20/.52	0.25/.77	0.20/.89	0.18/.83
LF Test	0.15/.68	0.27/.34	0.25/.93	0.17/.72	0.22/.39	0.30/.65	0.20/.88	0.19/.82
ms Training	16.1/.75	27.9/.50	24.3/.72	19.6/.81	27.9/.63	45.0/.56	33.1/.77	22.7/.86
ms Test	16.3/.75	29.2/.50	23.8/.72	21.6/.76	30.0/.53	45.4/.52	34.5/.76	23.3/.84

3.3. Examining prediction results: a case study

Figure 8, Figure 9 and Figure 10 summarize the different representations we have in hands for evaluating the quality of the training procedure and the generation process. We picked up one utterance of a corpus of spoken formulas studied by Holm (1999). Spoken formulas were chosen because their recursive and highly embedded syntactic structure and because prosody must be recruited to encode this structure. The reader can convince himself by examining Figure 9 that compares the original and predicted performance structures of the spoken formula. The computed performance structures (*Gee and Grosjean 1983*) uses here the lengthening factor of the last syllable of each word as a cue for word grouping instead of the duration of its rime as proposed initially by Gee and Grosjean. Figure 9 shows that SFC is able to predict accurately highly structured performance trees by simply superposing contours acting on different scopes.

Figure 8 shows in more details how the f0 and rhythmic skeletons are decomposed into elementary f0 and rhythmic contours acting on different scopes and encoding a few metalinguistic functions. Only four functions are used here: one function for encoding the function "statement of an equation" and three for encoding the dependency relations between operands and operators. Some operators only require a "right dependency" with their following operand such as "square root of" or "absolute value of", most require both "left dependency" and "right dependency" with their preceding and following operands such as "plus", "minus" or "multiplied/divided by", few require more complex organization of following operands such as "integral from...to...of..." where an "interdependency" metalinguistic function is used to link subsequent operands. Despite this very few number of metalinguistic functions – and thus of trained contour generators – the SFC is able to predict complex and bumpy prosodic contours by overlapping and superposing simple and smooth elementary prosodic contours.

The multiparametric prosodic skeleton is then used to drive a concatenative speech synthesizer. Figure 10 shows the predicted prosodic contour. Once the rhythmical skeleton has been computed and the z-scoring procedure has determined the phonemic durations of each segment, the f0 skeleton is injected at the 10%, 50% and 90% duration of the nucleus of each predicted syllable. Figure 10 shows that this crude approximation can already be used to synthesize speech.

As described in section 2.2, this f0 contour can be further enriched by the melodic flesh stored in the segment dictionary.

4. Performance

In Table 1, we summarize results obtained in some of the various languages and linguistic material the SFC has been confronted with. For each corpus we present the average result of four simulations in which half of the stimuli were randomly selected for training and half were randomly selected for testing. Mean RMS error for predicted *f0* targets, lengthening factors for syllables and predicted phoneme durations are 1.8 semi-tones, 20% and 20 ms, respectively. Note that half of the average RMS error for phoneme durations may be due to the *z*-score procedure (see §2.1): the *z*-score procedure that distributes the syllable duration among segments generates a mean modelling error of 11ms.

Results are difficult to compare with those of other trainable models. We are clearly missing benchmarking procedures for assessing proposals (Please refer to Raidt, Bailly et al. 2004, for a tentative comparative evaluation of two trainable models). Our results for f0 could however be compared to the 34.7 Hz obtained by Ross and Ostendorf (1999) (2.33 semi-tones if we consider a baseline f0 of 240 Hz for their female speaker) for 48 minutes of training material (8,841 words) and 11 minutes of testing material. Similar results were obtained by Mixdorff and Jokish (2001): 18 Hz (2.41 semi-tones if we consider a baseline f0 of 120 Hz for their male speaker) for 5,000 training and test syllables. Note, however, that these models, as with most of the models proposed in the literature, treat *only* the mapping between the surface phonological structure and the prosodic continuum: prosodic labels, such as ToBI (Tones and Break indices, see Silverman, Beckman et al. 1992) labels in Ross and Ostendorf (1999) or those in (Black and Hunt 1996), are considered as inputs. Despite inter-labeller disagreements with respect to accent and edge tone type (Syrdal and McGory 2000), these hand-labelled data bias the evaluation of a fully automatic mapping. Secondly, a further mapping between the linguistic structure and the prosodic labels (see for example the prediction of accent locations in Dusterhoff, Black et al. 1999) constitutes an additional source of errors that may have a drastic impact on the performance of the trainable models considered above. Systems that do not use an intermediate symbolic representation are rare (Strom 2002; Buhmann, Vereecken et al. 2000) and their results are less encouraging than the ones discussed above.

5. Comments

Analyzing prosody. The analysis-by-synthesis procedure presented here gives access to the hidden structure of intonation (Holm and Bailly 2002): the prosodic implementation of metalinguistic functions emerges from the automatic parameterization of contour generators. This procedure is data-driven but also model-constrained and thus converges towards optimal prototypical contours that satisfy both bottom-up (close-copy synthesis) and top-down (coherent phonological description) constraints. The SFC is thus not only a trainable model for generating prosody but also a valuable tool for analyzing prosody, i.e. testing different ways (e.g., metalinguistic functions recruited, scopes considered) of decomposing prosody into functional contours.

Gradience. Contrary to most other trainable models of intonation, the training phase of the model presented here essentially learns the *shapes* of the contours associated with pre-defined metalinguistic functions. It does not learn, for example, how these metalinguistic functions are transmitted in parallel with the prosodic continuum; this is imposed by the superposition hypothesis. One can, however, imagine more sophisticated interaction models in which not only

shapes but also parameter-specific weighting factors are computed in order to give more priority to given metalinguistic functions for specific prosodic parameters at certain positions of their scope. We refer here to the concept of gradience (Gussenhoven 1999). For example, f0 contours of nonmodal attitudes (Morlec, Bailly et al. 2001) are influenced neither by the size nor by the structure of the discourse units, while the organization of lengthening factors still reflects (though in a reduced way) the organization observed for the same sentences uttered in a declarative modality. Two interpretations are possible here: (a) in interactive speech, some parts of the discourse structure or content can be predicted from discourse history and so are already known for the listener. The non-modal attitudes studied here (statement of evident facts, incredulity, suspicious irony) can be used by a speaker to moderate or cast doubt on an affirmation just uttered by his or her interlocutor. Internal structure of the discourse (wording, syntax, etc.) is thus given and does not need to be given back. (b) f0 functional contours encoding non-modal attitudes are complex and their salience should not be spurredby superposing other functional contours. Less important functional contours are thus modulated by the salience of the more important functional contours. These interpretations may be implemented and tested using an additional mechanism responsible for weighting functional contours either using higher-level pragmatic information - scaling contours by an additional factor *importance* associated with the specification of each metalinguistic function— or breaking the strict independence between functional contours.

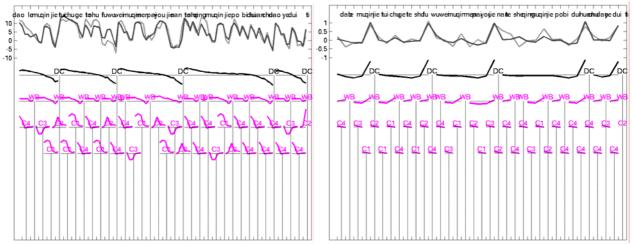


Figure 11: Decomposing the melodic (left) and rhythmic (right) contours of a recording consisting of five Chinese sentences. Same conventions as for Figure 7. In each subfigure, from top to bottom: superposition of original (light gray) and predicted (dark gray) prosodic skeleton; sentence-specific contours; word-specific contours and tone-specific contours. The tone contours are displayed in two rows for sake of clarity since they overlap. The scope of each tone contour is two syllables: the syllable carrying the tone and the following one (except for the last syllable of each sentence, where only the tone-bearing syllable is considered). No group- or clause-specific contours have been yet introduced.

Conclusion

We have described and illustrated here the core principles and the basic properties of the trainable model SFC. The SFC has been applied to various discourse types and to different languages. We demonstrated that this model-based generation scheme is compatible with a certain technological efficiency. The comparative evaluation between the SFC and other trainable models performed by Raidt et al. (2004) should be promoted and would benefit the development of alternative approaches to the modeling of prosody.

We look forward to confronting the SFC with an increasing variety of challenges. Tone languages are of most interest because prosodic structure, especially intonation, is expected to be *hidden* by syllabic melodic contours used as phonetic features. We have been working on Cantonese with Gaopeng Chen of University of Science and Technology of China (USTC). Preliminary results (Chen, Bailly et al. 2004) of a simple three-level decomposition distinguishing tone (using five contour generators: one for each of the four tones + neutral tone), word-domain (one contour generator for word segmentation) and sentence-domain (one contour generator for declarative sentences) contributions are illustrated in Figure 11. Despite massive and coherent contributions of the tonal sequences, smooth and coherent functional contours are predicted for encoding Cantonese declarative sentences. Adding more linguistic structuring, notably syntactic bracketing, will of course improve an already low prediction error (see Table 1).

There is, of course, still room for improvement. The most important point is surely the two-stage phonetic model that separate microprosodic, segment-dependent prosodic events from prosodic phenomena encoding the discourse structure, referenced to above as *flesh* and *skeleton*. Despite satisfactory results, the interaction models (additive) and the deconvolution framework (removing microprosody first) are certainly too simple and can be improved. For example, the simple *z*-score procedure used here neglects complex interactions between the different timing constraints. We look forward to setting up a training framework that will also cope with microprosody in a more homogenous way.

Finally, the SFC analysis-by-synthesis scheme may be used for other trainable models: the resulting trained model is almost never used to look back to input/output training data. These data are nevertheless often noisy: input phonological characterization of the training stimuli is often done automatically and analysis of output parameters characterizing prosody is often not guided by linguistic constraints (see for example Hirst, Nicolas et al. 1991). A feedback loop that automatically or semi-automatically adjusts constraints with observations in light of the prediction errors made by the trained model may be of interest (see for example for recent work of Agüero, Wimmer et al. 2004).

Acknowledgments

We are greatly indebted to Véronique Aubergé, Plinio Barbosa and Yann Morlec for their major contributions to the SFC proposal. Gaopeng Chen and Stefan Raidt helped us to confront the SFC with new languages. The content of the paper has been greatly improved by the judicious comments and recommendations of Pauline Welby, Keikichi Hirose and two anonymous reviewers.

References

- Agüero, P. D., K. Wimmer and A. Bonafonte (2004). Joint extraction and prediction of Fujisaki's intonation model parameters. <u>International Conference on Spoken Language Processing</u>, Jeju, Korea
- Aubergé, V. (1992). Developing a structured lexicon for synthesis of prosody. <u>Talking Machines:</u> <u>Theories, Models and Designs.</u> G. Bailly and C. Benoît, Elsevier B.V.: 307-321.
- Aubergé, V. (1993). "Prosody Modeling with a dynamic lexicon of intonative forms: Application for text-to-speech synthesis." Working Papers of Lund University 41: 62-66.
- Bachenko, J. and E. Fitzpatrick (1990). "A computational grammar of discourse-neutral prosodic phrasing in English." Computational Linguistics **16**: 155–167.
- Bailly, G. (1989). "Integration of rhythmic and syntactic constraints in a model of generation of French prosody." <u>Speech Communication</u> **8**: 137-146.

- Bailly, G. (1997). No future for comprehensive models of intonation? <u>Computing prosody:</u> <u>Computational models for processing spontaneous speech</u>. Y. Sagisaka, N. Campbell and N. Higuchi, Springer Verlag: 157-164.
- Bailly, G. and B. Holm (2002). "Learning the hidden structure of speech: from communicative functions to prosody." <u>Cadernos de Estudos Linguisticos</u> **43**: 37-54.
- Balfourier, J.-M., P. Blache and T. van Rullen (2002). From shallow to deep parsing using constraint satisfaction. <u>Coling</u>, Taipei, Taiwan: 36-42.
- Barbosa, P. and G. Bailly (1994). "Characterisation of rhythmic patterns for text-to-speech synthesis." Speech Communication 15: 127-137.
- Barbosa, P. and G. Bailly (1997). Generation of pauses within the z-score model. <u>Progress in Speech Synthesis</u>. J. P. H. V. Santen, R. W. Sproat, J. P. Olive and J. Hirschberg. New York, Springer Verlag: 365-381.
- Bartkova, K. and C. Sorin (1987). "A model of segmental duration for speech synthesis in French." Speech Communication **6**: 245-260.
- Black, A. W. and A. J. Hunt (1996). Generating F0 contours from ToBI labels using linear regression. Proceedings of the International Conference on Speech and Language Processing: 1385-1388.
- Boersma, P. and D. Weenink (1996). Praat, a System for doing Phonetics by Computer, version 3.4. <u>Institute of Phonetic Sciences of the University of Amsterdam, Report 132. 182 pages.</u>
- Bolinger, D. (1989). Intonation and its Uses. London, Edward Arnold.
- Brichet, C. and V. Aubergé (2004). La prosodie de la focalisation en français : faits perceptifs et morphogénétiques. Journées d'Etudes sur la Parole, Nancy France
- Buhmann, J., H. Vereecken, J. Fackrell, J. Martens and B. Van Coile (2000). Data driven intonation modelling of 6 languages. <u>International Conference on Spoken Language Processing</u>, Beijing, China: 179-182.
- Campbell, N. (1992). Multi-level timing in speech. Brighton, UK, University of Sussexp.
- Chen, G.-P., G. Bailly, Q.-F. Liu and R.-H. Wang (2004). A superposed prosodic model for Chinese text-to-speech synthesis. <u>International Conference of Chinese Spoken Language Processing</u>, Hong Kong: 177-180.
- Cutler, A. and D. Norris (1991). Prosody in situations of communication: salience and segmentation. <u>Proceedings of the International Congress of Phonetic Sciences</u>, Aix-en-Provence, France: 264-270.
- Di Cristo, A., P. Di Cristo, E. Campione and J. Veronis (2000). A prosodic model for text to speech synthesis in French. <u>Intonation: Analysis, Modelling and Technology</u>. A. Botinis. Amsterdam, Kluwer: 321-355.
- Dusterhoff, K. E., A. W. Black and P. Taylor (1999). Using Decision Trees within the Tilt Intonation Model to Predict F0 Contours. <u>EuroSpeech</u>, Budapest, Hungary: 1627-1630.
- Fant, G. and A. Kruckenberg (1996). On the quantal nature of speech timing. <u>Proceedings of the International Conference on Speech and Language Processing</u>, Philadelphia USA: 2044-2047.
- Fónagy, I., E. Bérard and J. Fónagy (1984). "Clichés mélodiques." Folia Linguistica 17: 153-185.
- Fujisaki, H. and H. Sudo (1971). "A generative model for the prosody of connected speech in Japanese." <u>Annual Report of Engineering Research Institute</u> **30**: 75-80.
- Fujisawa, K. and N. Campbell (1998). Prosody-based unit selection for Japanese speech synthesis. ESCA/COCOSDA International Workshop on Speech Synthesis
- Gee, J.-P. and F. Grosjean (1983). "Performance structures: a psycholinguistic and linguistic appraisal." <u>Cognitive Psychology</u> **15**: 411-458.

- Gussenhoven, C. (1999). "Discreteness and gradience in intonational contrasts." <u>Language and Speech 42</u>: 283-305.
- Hirst, D., P. Nicolas and R. Espesser (1991). Coding the F0 of a continuous text in French: an experimental approach. <u>Proceedings of the International Congress of Phonetic Sciences</u>, Aix-en-Provence, France: 234-237.
- Hirst, D. J., A. Di Cristo and R. Espesser (2000). Levels of representation and levels of analysis for the description of intonation systems. <u>Prosody: Theory and Experiment</u>. M. Horne. Dordrecht the Netherlands, Kluwer Academic Publishers: 51-87.
- Hirst, D. J. (2003). The phonology and phonetics of speech prosody: between acoustics and interpretation. <u>International conference on speech prosody</u>, Nara, Japan: 163-169.
- Holm, B., G. Bailly and C. Laborde (1999). Performance structures of mathematical formulae. International Congress of Phonetic Sciences, San Francisco, USA: 1297-1300.
- Holm, B. and G. Bailly (2000). Generating prosody by superposing multi-parametric overlapping contours. <u>Proceedings of the International Conference on Speech and Language Processing</u>, Beijing, China: 203-206.
- Holm, B. and G. Bailly (2002). Learning the hidden structure of intonation: implementing various functions of prosody. Speech Prosody, Aix-en-Provence, France: 399-402.
- Holm, B. (2003). Implémentation d'un modèle morphogénétique de l'intonation. Application à l'énonciation de formules mathématiques. PhD Thesis. Grenoble France, Institut National Polytechniquep.
- Klatt, D. H. (1979). Synthesis by rule of segmental durations in English sentences. <u>Fontiers of Speech Communication Research</u>. B. Lindblom and S. Ohlman. London, Academic Press: 287-300.
- Ljolje, A. and F. Fallside (1986). "Synthesis of natural sounding pitch contours in isolated utterances using hidden Markov models." <u>TrASSP</u> **34**: 1074-1080.
- Marcus, S. M. (1981). "Acoustic determinants of Perceptual center (p-center) location." <u>Perception</u> & Psychophysics **30(3)**: 247-256.
- Marsi, E. C., P.-A. J. M. Coppen, C. H. M. Gussenhoven and T. C. M. Rietveld (1997). Prosodic and intonational domains in speech synthesis. <u>Progress in Speech Synthesis</u>. J. P. H. van Santen, R. W. Sproat, J. P. Olive and J. Hirschberg, New York, Springer-Verlag: 477-493.
- Mixdorff, H. and O. Jokisch (2001). Building an integrated prosodic model of German. <u>European Conference on Speech Communication and Technology</u>, Aalborg, Denmark: 947-950.
- Monaghan, A. I. C. (1992). Extracting microprosodic information from diphones -- a simple way to model segmental effects on prosody for synthetic speech. <u>International Conference on Speech and Language Processing</u>, Banff, Canada: 1159-1162.
- Morlec, Y., A. Rilliard, G. Bailly and V. Aubergé (1998). Evaluating the adequacy of synthetic prosody in signaling syntactic boundaries: methodology and first results. <u>First International</u> Conference on Language Resources and Evaluation, Granada, Spain
- Morlec, Y., G. Bailly and V. Aubergé (2001). "Generating prosodic attitudes in French: data, model and evaluation." <u>Speech Communication</u> **33**(4): 357-371.
- Narusawa, S., N. Minematsu, K. Hirose and H. Fujisaki (2002). A method for automatic extraction of model parameters from fundamental frequency contours of speech. <u>International Conference on Acoustics, Speech and Signal Processing</u>, Istanbul, Turkey: 1281-1284.
- Nespor, M. and I. Vogel (1986). Prosodic Phonology. Dordrecht, Foris.
- O'Shaughnessy, D. (1981). "A study of French vowel and consonant durations." <u>Journal of</u> Phonetics **9**: 385-406.

- Pynte, J. and B. Prieur (1996). "Prosodic breaks and attachment decisions in sentence parsing." <u>Language and Cognitive Processes</u> **11**(1): 165-191.
- Raidt, S., G. Bailly, B. Holm and H. Mixdorff (2004). Automatic generation of prosody: comparing two superpositional systems. <u>International Conference on Speech Prosody</u>, Nara, Japan: 417-420.
- Riley, M. (1992). Tree-based modelling of segmental durations. <u>Talking Machines: Theories</u>, <u>Models and Designs</u>. G. Bailly and C. Benoît, Elsevier B.V.: 265-274.
- Ross, K. N. and M. Ostendorf (1999). "A dynamical system model for generating fundamental frequency for speech synthesis." <u>IEEE Transactions on Speech and Audio Processing</u> **7**(3): 295-309.
- Sagisaka, Y. (1990). "On the prediction of global Fo shapes for Japanese text-to-speech." <u>IEEE International Conference on Acoustics, Speech, and Signal Processing 1</u>: 325-328.
- Schreuder, M. and D. Gilbers (2004). Recursive patterns in phonological phrases. <u>International Conference on Speech Prosody</u>, Nara, Japan: 341-344.
- Scordilis, M. and J. Gowdy (1989). "Neural Network based generation of Fundamental Frequency contours." <u>IEEE International Conference on Acoustics, Speech, and Signal Processing:</u> 219-222.
- Selkirk, E. O. (1984). Phonology and Syntax. Cambridge, MA, MIT Press.
- Silverman, K., M. Beckman, J. Pitrelli, M. Ostendorf, C. Wightman, P. Price, J. Pierrehumbert and J. Hirschberg (1992). "TOBI: a standard for labeling English prosody." <u>International Conference on Speech and Language Processing</u> 2: 867-870.
- Strom, V. (2002). From text to prosody without ToBI. <u>International Conference on Spoken Language Processing</u>, Denver, CO: 2081-2084.
- Syrdal, A. K. and J. McGory (2000). Inter-transcriber reliability of ToBI prosodic labeling. <u>International Conference on Spoken Language Processing</u>, Beijing, China: 235-238.
- Taylor, P. and A. W. Black (1999). Speech synthesis by phonological structure matching. EuroSpeech, Budapest, Hungary: 1531-1534.
- Tesser, F., P. Cosi, C. Drioli and G. Tisato (2004). Prosodic data-driven modelling of narrative style in Festival TTS. <u>Workshop on Speech Synthesis</u>, Pittsburgh, USA: 185-190.
- Tournemire, S. D. (1997). Identification and automatic generation of prosodic contours for a text-to-speech synthesis system in french. <u>Proceedings of the European Conference on Speech Communication and Technology</u>, Rhodes, Greece: 191-194.
- Traber, C. (1992). F0 generation with a database of natural F0 patterns and with a neural network. <u>Talking Machines: Theories, Models and Designs</u>. G. Bailly and C. Benoît, Elsevier B.V.: 287-304.
- Trouvain, J., W. J. Barry, C. Nielsen and O. Andersen (1998). Implications of energy declination for speech synthesis. <u>ETRW Workshop on Speech Synthesis</u>, Jenolan Caves Australia: 47-52.
- van Santen, J. P. H. (1992). Deriving text-to-speech durations from natural speech. <u>Talking Machines: Theories, Models and Designs</u>. G. Bailly and C. Benoît, Elsevier B.V.: 275-285.
- van Santen, J. P. H. (2002). Quantitative modeling of pitch accent alignment. <u>International Conference on Speech Prosody</u>, Aix-en-Provence, France: 107-112.
- Wightman, C. W., A. K. Syrdal, G. Stemmer, A. Conkie and M. Beutnagel (2000). Perceptually based automatic prosody labeling and prosodically enriched unit selection improve concatenative text-to-speech synthesis. <u>International Conference on Spoken Language</u> Processing, Beijing, China: 71-74.