

# Latin hypercube sampling with inequality constraints

Matthieu Petelet, Bertrand Iooss, Olivier Asserin, Alexandre Loredo

## ▶ To cite this version:

Matthieu Petelet, Bertrand Iooss, Olivier Asserin, Alexandre Loredo. Latin hypercube sampling with inequality constraints. 2009. hal-00412235v1

# HAL Id: hal-00412235 https://hal.science/hal-00412235v1

Preprint submitted on 1 Sep 2009 (v1), last revised 22 Sep 2010 (v3)

HAL is a multi-disciplinary open access archive for the deposit and dissemination of scientific research documents, whether they are published or not. The documents may come from teaching and research institutions in France or abroad, or from public or private research centers. L'archive ouverte pluridisciplinaire **HAL**, est destinée au dépôt et à la diffusion de documents scientifiques de niveau recherche, publiés ou non, émanant des établissements d'enseignement et de recherche français ou étrangers, des laboratoires publics ou privés.

# Latin hypercube sampling with inequality constraints

Matthieu Petelet · Bertrand Iooss\* · Olivier Asserin · Alexandre Loredo

Received: date / Accepted: date

Abstract In some studies requiring predictive and CPU-time consuming numerical models, the sampling design of the model input variables has to be chosen with caution. For this purpose, Latin hypercube sampling has a long history and has shown its robustness capabilities. In this paper we propose and discuss a new algorithm to build a Latin hypercube sample (LHS) taking into account inequality constraints between the sampled variables. This technique, called constrained Latin hypercube sampling (cLHS), consists in doing permutations on an initial LHS to honor the desired monotonic constraints. The relevance of this approach is shown on a real example concerning the numerical welding simulation, where the inequality constraints are caused by the physical decreasing of some material properties in function of the temperature.

**Keywords** Computer experiment  $\cdot$  Latin hypercube sampling  $\cdot$  Design of Experiments  $\cdot$  Uncertainty analysis  $\cdot$  Dependence

## 1 Introduction

With the advent of computing technology and numerical methods, investigation of computer code experiments remains an important challenge. Complex computer mod-

\* Corresponding author

O. Asserin

CEA, DEN, DANS, F-91191 Gif sur Yvette, France

B. Iooss

CEA, DEN, Centre de Cadarache, F-13108 Saint Paul lez Durance, France

Tel.: +33-4-42257273 Fax: +33-4-42252408 E-mail: biooss@yahoo.fr

A. Loredo

LRMA, EA 1859, Universit de Bourgogne, France

M. Petelet

CEA, DEN, DANS, F-91191 Gif sur Yvette, France

els calculate several output values which can depend on a large number of input parameters and physical variables. These computer models are used to make simulations as well as predictions, uncertainty and sensitivity analyses or to solve optimization problems (Fang et al., 2006; Kleijnen, 2008; De Rocquigny et al., 2008).

However, complex computer codes are often too time expensive to be directly used to perform such studies. For uncertainty propagation and sensitivity analyses, it has been shown that the sampling design is one of the key issues (Saltelli et al., 2000; Fang et al., 2006). Moreover, to avoid the problem of huge calculation time, it is often useful to replace the computer code by a mathematical approximation, called a surrogate model or a metamodel (Simpson et al., 2001b; Fang et al., 2006; Volkova et al., 2008). The optimal exploration of the variation domain of the input variables is therefore especially important in order to avoid non-informative simulation points (Simpson et al., 2001a; Bursztyn and Steinberg, 2006; Iooss et al., 2008).

Thirty years ago, McKay et al. (1979) have introduced the concept of Latin hypercube sampling (LHS) for numerical experiments. Compared to simple random sampling (SRS) which insured independence between samples, LHS ensures the full coverage of the range of the input variables. More precisely, LHS allows to accurately reproduce the one-dimensional projections of the input sampling design. In terms of uncertainty and sensitivity analyses, it has been theoretically and experimentally proved that LHS is more precise and robust than simple random sample (Stein, 1987; Owen, 1992; Saltelli et al., 2000; Helton and Davis, 2003). Moreover, in the last twenty years, several improvements have been proposed in order to optimize the space filling properties of LHS designs (Park, 1994; Fang et al., 2006).

Our starting point is that the LHS algorithm supposes independence between input variables while in some situations, this assumption is irrelevant. Indeed, dependencies between variables are of statistical or physical nature, and exist in various forms:

- For the statistical dependence problem, the algorithm of Iman and Conover (1982) allows the introduction of rank correlations between variables in LHS. For SRS, the joint normal transform method consists in inducing a correlation structure on the transformed marginals (Kurowicka and Cooke, 2006). Some limitations of these two methods have led to the introduction of other statistical dependence modeling (copulae, vines, etc., see Kurowicka and Cooke (2006)).
- Physical dependencies between variables can arise when a variable has a formal relation in function of other variables. Such input constraints have been studied by Borgonovo (2008) which has proposed a novel way to solve the sensitivity analysis problem in presence of equality constraints.
- Another currently encountered physical dependence, which is the subject of this paper, concerns the existence of inequality relations between the variables. It is the case when one variable is physically constrained to be larger (respectively smaller) than another. For example, a geometric parameter (radius, height, etc.) of two physical objects can be subject to a rigorous increasing order if one object is included inside the other.

When building the sampling design, the inequality constraints have to be honored in order to avoid some physical incoherence in the input sets that will be run with the

computer model. A first solution could be to sequentially simulate the input variables, allowing to bound one variable by another in order to enforce an inequality constraint. However, as we will see, this procedure affects the one-dimensional projections of the sampling design. We need a procedure which separates the effect of dependence (the inequality constraints) from the effects of marginal distributions (i.e. the probability laws defined for each variable). To attain this objective, we propose an algorithm which builds a LHS satisfying the inequality constraints.

This paper is devoted to the detailed presentation of this algorithm, called the constrained LHS (cLHS). In the next section, we introduce this algorithm by giving some examples. We compare it with a SRS-based algorithm and illustrate the algorithmic performances. In the third section, we explain in details the cLHS algorithm. As the inequality constraints can be too stringent to find a cLHS, we derive a necessary and sufficient condition proving its existence from an initial LHS. Then, our methodology is applied on a real problem involving welding simulation models. A conclusion gives finally some prospects to improve the cLHS algorithm.

## 2 The sampling techniques

The goal of the sampling step is to generate a matrix of experiments  $\mathbf{X}^n = (x_j^{(i)})_{i=1..n,j=1..p}$ , where n is the number of experiments and p is the number of variables. The most common sampling method is indisputably the pure Monte Carlo (i.e. SRS), mainly because of its simplicity (Gentle, 2003). It consists of randomly sampling n independent input variables. However, it is known to have poor space filling properties: SRS leaves large unsampled region and can propose too close points. An example of a SRS is presented on Figure 1 (a).

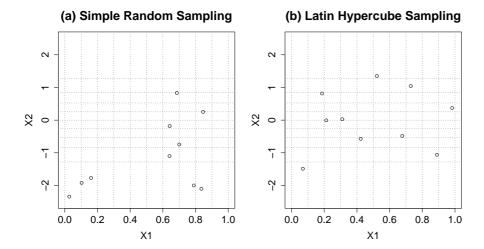
### 2.1 Latin hypercube sampling

McKay et al. (1979) suggested an alternative method of generating  $\mathbf{X}^n$  that they called Latin hypercube sampling (LHS) which is an extension of stratified sampling. LHS ensures that each of the input variables has all proportion of its range represented. Let the range of each variable  $X_j$ ,  $j=1\dots p$ , be simultaneously partitioned into n equally probable intervals. We note  $X_j^n$  the n-sample of the variable  $X_j$ . A LHS of size n is obtained from a random selection of n values — one per stratum — for each  $X_j$ . Thus we obtain p n-tuples that form the p columns of the  $n \times p$  matrix of experiments  $\mathbf{X}^n$  generated by LHS: the  $i^{th}$  line of this matrix contains the p input variables and will correspond to the  $i^{th}$  code execution. Once a point is selected in an interval, no other point could be selected in this interval (see Figure 1 (b)). Let us remark that the partition into equally probable intervals allows to take into account non uniform densities of probability like a normal distribution for example. Figure 1 shows 10 samples of two random variables obtained with SRS and LHS schemes. We can see that the result of LHS is more spread out and does not display the clustering effects found in SRS.

Mathematically, if  $X_1, \ldots, X_p$  are mutually independent random variables with invertible continuous distribution functions  $F_j$ ,  $j = 1, \ldots, p$ , respectively, then the LHS *i*-th sample for the *j*-th variable can be created as

$$x_j^{(i)} = F_j^{-1} \left( \frac{\pi_j^{(i)} - \xi_j^{(i)}}{n} \right) , \tag{1}$$

where the  $\pi_j$  are independent uniform random permutations of the integers  $\{1, 2, ..., n\}$ , and the  $\xi_j^{(i)}$  are independent  $\mathscr{U}[0, 1]$  random numbers independent of the  $\pi_j$ .



**Fig. 1** Examples of two ways to generate a sample of size n = 10 from two variables  $\mathbf{X} = [X_1, X_2]$  where  $X_1$  has a uniform distribution  $\mathcal{W}[0, 1]$  and  $X_2$  has a normal distribution  $\mathcal{N}(0, 1)$ .

### 2.2 Constrained simple random sampling

To take into account inequality constraints between variables, let us first present the SRS approach based on sequential simulations, which is called the constrained Simple Random Sampling (cSRS). It consists on bounding one variable by another in order to enforce the inequality constraints. If  $X_1$  and  $X_2$  are two variables (with distribution functions  $F_1$  and  $F_2$  respectively) linked by an inequality constraint, the procedure is the following:

Algorithm cSRS

For  $i = 1 \dots n$ 

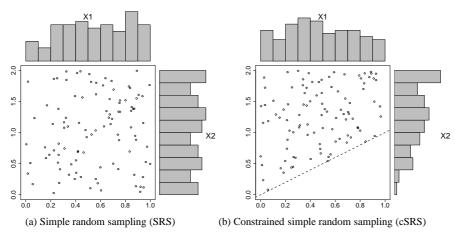
– Simulate an independent value  $x_1^{(i)}$  following  $F_1$ ;

- For an increase constraint  $X_1 < X_2$ , simulate an independent value  $x_2^{(i)}$  following  $F_2$  truncated with the lower bound  $x_1^{(i)}$ ;
- For a decrease constraint  $X_1 > X_2$ , simulate an independent value  $x_2^{(i)}$  following  $F_2$  truncated with the upper bound  $x_1^{(i)}$ ;

## End of algorithm

Another way to honor the inequality constraint would be to first simulate  $X_2^n$  then  $X_1^n$  (conditionally to  $X_2^n$ ).

In Figure 2, we see the effect of an inequality constraint between two variables in terms of bivariate plots. Of course, the introduction of the truncation during the simulation creates statistical dependences between  $X_1^n$  and  $X_2^n$ . This correlation depends on  $F_1$  and  $F_2$ , and in our example, the correlation coefficient  $\rho(X_1, X_2)$  is worth 31%. In Figure 2, the one-dimensional marginal projections of the samples are also shown. For the cSRS, the one-dimensional marginal of  $X_2^n$  does not correspond to  $F_2$  anymore but to a transformed distribution  $F_2'$  (which depends on  $F_1$ ).

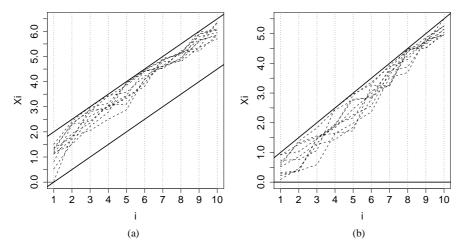


**Fig. 2** Comparison between Monte Carlo samples of size n = 100 from two variables  $\mathbf{X} = [X_1, X_2]$  where  $X_1 \sim \mathcal{U}[0, 1]$  and  $X_2 \sim \mathcal{U}[0, 2]$ . The inequality constraint for cSRS is  $X_1 < X_2$ .

This problem becomes more dramatic when the input dimension increases and when several sequential inequality constraints have to be satisfied, as for example if  $X_i < X_{i+1}$  for i = 1, ..., p-1 and p is large. Figure 3 (a) shows an example of cSRS of p = 10 variables with such increasing constraints. Because of the sequential algorithm starting at  $X_1$ , all the curves are concentrated near the upper bound curve of the variables. Figure 3 (b) clearly reveals that the sampling of the first variable  $X_1$  is adequate with its uniform distribution, and that the samples of the following variables  $(X_2$  to  $X_{10})$  progressively take place in the upper region of their variation range.

Remark: To take into account the inequality constraints during the sampling, we could use a rejection method instead of the sequential method. It consists in simulat-

ing each sample in a classical way, then keeping the sample if satisfying the inequality constraints, and rejecting it otherwise. This operation is repeated until n samples are obtained. However, this method leads also to modifications of the one-dimensional marginals. Moreover, when the number of inequality constraints increases, the cost of this method (in terms of simulation number to obtain n good samples) becomes intractable.



**Fig. 3** Constrained simple random samples of size n = 10 from p = 10 variables  $X_i$ , i = 1, ..., 10, with  $X_i < X_{i+1}$  for i = 1, ..., 9. The upper and the lower curves represent the bounds of the variation ranges for these 10 variables. (a)  $X_i \sim \mathcal{U}\left[0 + \frac{i-1}{2}, 2 + \frac{i-1}{2}\right]$ ; (b)  $X_i \sim \mathcal{U}\left[0, 1 + \frac{i-1}{2}\right]$ .

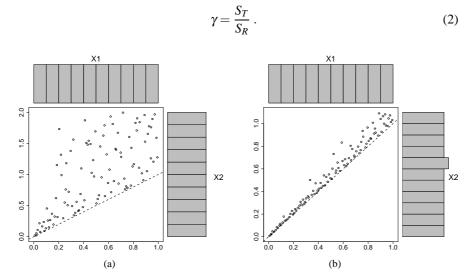
In summary, in some practical situations, users would like to simulate samples which follow all one-dimensional marginals and which take into account some inequality constraints. The following section proposes such an algorithm.

## 2.3 Constrained Latin hypercube sampling

In order to follow all one-dimensional marginals, our sampling procedure uses LHS. Our method, first proposed in Petelet (2007), consists in doing permutations on an initial LHS to enforce the desired monotonic constraint. It is based on the fact that permuting two values of a variable in a LHS does not break the LHS structure of the sample (Iman and Conover, 1982). An appropriate algorithm scans the starting LHS to find the couples of values that violate the monotonic constraint. Then the algorithm finds and executes the combinations of permutations which have to be done to satisfy the inequality constraint between  $X_i$  and  $X_{i+1}$  for the n experiments. Details of the algorithm are given in section 3.

Figure 4 shows the work done on a couple of parameters on which an increasing constraint is enforced. In the bivariate plots, we see that the cLHS constraints (the increasing inequality and the honoring of all one-dimensional marginals) tend to

gather the sample points along the inequality frontier line  $X_1 = X_2$ . It appears that the severity of the inequality constraint effects strongly depend on the one-dimensional marginal distributions  $F_1$  and  $F_2$  of the variables. The limit case is illustrated on Figure 4 (b) where  $X_1$  and  $X_2$  have the same one-dimensional marginal distributions  $F_1$  and  $F_2$  (then the same upper and lower bounds). In such a case where half the area of the bivariate plot is forbidden all the points are located on this frontier line. This effect results of a too severe constraint and reveals the need of a constraint intensity measurement. Petelet (2007) has defined this constraint intensity measurement as the ratio between the triangular forbidden area ( $S_T$ ) in the bivariate plot and the rectangular area ( $S_R$ ) of the domain defined by the upper and lower bounds of the variables:



**Fig. 4** Comparisons between constrained Latin hypercube samples of size n = 100 from two variables  $\mathbf{X} = [X_1, X_2]$  with  $X_1 \sim \mathcal{U}[0, 1]$  and the inequality constraint  $X_1 < X_2$ : (a)  $X_2 \sim \mathcal{U}[0, 2]$ ; (b)  $X_2 \sim \mathcal{U}[0, 1.1]$ .

The  $\gamma$  measurement can be used if each of the input variable has some upper and lower bounds, i.e. if the support of their distribution function is defined on a bounded domain. In the general case of an inequality constraint between  $X_i$  and  $X_j$ , respectively defined on  $[b_i, h_i]$  and  $[b_j, h_j]$ , we obtain

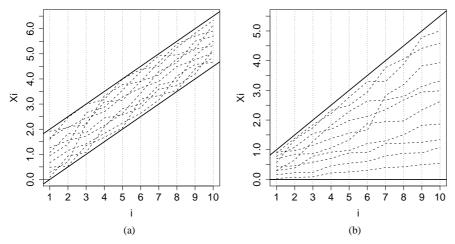
$$\gamma(X_{i}, X_{j}) = \frac{S_{T}(X_{i}, X_{j})}{S_{R}(X_{i}, X_{j})} = \begin{cases} \frac{(h_{i} - b_{j})^{2}}{2(h_{i} - b_{i})(h_{j} - b_{j})} & \text{for the constraint} \quad X_{i} < X_{j}, \\ \frac{(h_{j} - b_{i})^{2}}{2(h_{i} - b_{i})(h_{j} - b_{j})} & \text{for the constraint} \quad X_{i} > X_{j}. \end{cases}$$
(3)

The intensity constraint measurements for the Figure 4 cases are worth  $\gamma(X_1, X_2) = 25\%$  for (a) and  $\gamma(X_1, X_2) = 45.5\%$  for (b). With some heuristic arguments, Petelet (2007) has found a nearly linear link between  $\gamma(X_i, X_j)$  and the correlation coefficient  $\rho(X_i, X_j)$  for  $\gamma(X_i, X_j) \in [0, 0.3]$ :

$$\rho(X_i, X_j) \simeq 2.778 \, \gamma(X_i, X_j) \,. \tag{4}$$

As  $\gamma$  is positive, the correlation coefficient will be always positive. For example, this relation shows that if the inequality constraint is kept smaller than 15%, the correlation between the variables will be smaller than 40%.

For the same cases than in Figure 3, Figure 5 shows the cLHS of p=10 variables with sequential increasing constraints. At present, the curves correctly fill the variation ranges of all the variables. The constraint intensity measurements for Figure 5 (a) are worth  $\gamma(X_i, X_{i+1}) = 18.75\%$  for  $i=1,\ldots,9$ . This value is rather suitable: correlations between variables are smaller than 52% (value obtained thanks to Eq. (4)). For Figure 5 (a), the constraint intensity measurements increase from  $\gamma(X_1, X_2) = 33.33\%$  to  $\gamma(X_9, X_{10}) = 45.45\%$ .



**Fig. 5** Constrained Latin hypercube samples of size n=10 from p=10 variables  $X_i$ ,  $i=1,\ldots,10$ , with  $X_i < X_{i+1}$  for  $i=1,\ldots,9$ . The upper and the lower curves represent the bounds of the variation range for these 10 variables. (a)  $X_i \sim \mathcal{U}[0+\frac{i-1}{2},2+\frac{i-1}{2}]$ ; (b)  $X_i \sim \mathcal{U}[0,1+\frac{i-1}{2}]$ .

When the upper and lower bounds of the variables are similar, the cLHS tends to give homothetic translated trajectories, as shown by Figure 5 (b). In the limit case, if all the  $X_i$ 's have the same one-dimensional marginal distributions (then the same upper and lower bounds), the obtained curves are parallel and regularly spaced between the lower bound curve and the upper bound curve. This is one of the drawback of our algorithm, caused by the imposed LHS structure. Moreover, the feasability of the cLHS depends on the bound values of the constrained variables. For example, for the constraint  $X_i < X_j$ , the algorithm does not work if  $h_i > h_j$  or if  $b_i > b_j$ . From Eq. (3), this implies that the constraint intensity measurement  $\gamma(X_i, X_j)$  is upper bounded by 0.5.

## 3 The constrained Latin hypercube sampling algorithm

#### 3.1 Problem definition

The idea of the cLHS algorithm is based on the fact that permuting two values of a column  $X_j^n$  in a LHS leads to a new LHS. Our goal is to enforce the inequality constraint by realizing permutations of  $X_j^n$  elements.

In the following, we explain the cLHS algorithm in the case of a strict increasing constraint between two variables  $X_1$  and  $X_2$  (with distribution functions  $F_1$  and  $F_2$  respectively). The developments for the strict decreasing constraint case are exactly the same, by inverting the inequalities sense. Moreover, the extension of our algorithm to non strict inequality constraints is straightforward.

For the increasing constraint case, we assume the following hypotheses:

- **X** = ( $X_1, X_2$ ) is defined on a bounded domain  $\mathscr{X}$  ∈  $\mathbb{R}^2$ . The support of  $F_j$  for  $j = \{1, 2\}$  is  $[b_i, h_j]$ ;
- The bounds are subject to the following inequalities:

$$b_1 \le b_2 \text{ and } h_1 \le h_2$$
. (5)

These inequalities seem natural: if we impose some increasing constraint between  $X_1$  and  $X_2$ , we hope that the same increasing constraints exist for their minimal and maximal bounds.

Let us define the matrix  $\mathbf{C}^n = \mathbf{C}(X_1^n, X_2^n)$  of size  $n \times n$ :

$$\mathbf{C}^{n} = (c_{ij})_{i=1..n, j=1..n} = \begin{pmatrix} \mathbf{1}_{x_{2}^{(1)} > x_{1}^{(1)}} & \cdots & \mathbf{1}_{x_{2}^{(1)} > x_{1}^{(n)}} \\ \vdots & \ddots & \vdots \\ \mathbf{1}_{x_{2}^{(n)} > x_{1}^{(1)}} & \cdots & \mathbf{1}_{x_{2}^{(n)} > x_{1}^{(n)}} \end{pmatrix} ,$$
 (6)

where  $\mathbb{1}_{x>y} = 1$  if x > y and  $\mathbb{1}_{x>y} = 0$  otherwise.  $\mathbb{C}^n$  is called the compatibility matrix between  $X_1^n$  and  $X_2^n$ . This matrix allows to identify which combinations of elements of  $X_1^n$  and  $X_2^n$  are incompatible, i.e. those whith a decreasing relation. Therefore, the inequality constraint between the two samples is honored if the diagonal of  $\mathbb{C}^n$  is full of 1.

For our cLHS algorithm, if we choose to leave  $X_1^n$  unchanged and give the possibility to permute some elements of  $X_2^n$ , we define our final objective as getting a sample  $X_2^{'n}$  such that

$$\sum_{i=1}^{n} c'_{ii} = n \,, \tag{7}$$

with  $\mathbf{C}' = \left(c'_{ij}\right)_{i=1..n,j=1..n}$  the compatibility matrix between  $X_1^n$  and  $X_2^{'n}$ .

At present, it would be convenient to know if this objective can be achieved for a specific sample  $\mathbf{X}^n$ . In the next section, we define a criterion allowing to know if it exists a combination of permutations which is able to enforce the constraint.

#### 3.2 Existence criterion

Let us define the sample vector

$$\mathbf{S}^{n} = (S_{i})_{i=1..n} = \left(\sum_{j=1}^{n} c_{ij}\right)_{i=1..n}.$$
 (8)

 $S_i$  gives the number of elements of  $X_1^n$  which satisfy the constraint with  $x_2^{(i)}$ . We also define  $(\tilde{S}_i)_{i=1..n}$  the ordered sample of  $(S_i)_{i=1..n}$ . To insure that we can obtain a sample  $X_2^{(n)}$  (by permutations of the  $X_2^n$  elements) satisfying the increasing constraint, the following assertions have to be true:

- The smallest element of  $X_2^n$  have one or more than one smaller elements in  $X_1^n$ , which is equivalent to say that  $\min(X_2^n) \ge \min(X_1^n)$ , then to say that  $\tilde{S}_1 \ge 1$ ;
- ...

  The  $i^{\text{th}}$ -smallest element of  $X_2^n$  have i or more than i smaller elements in  $X_1^n$ , which is equivalent to say that  $\tilde{S}_i \geq i$ ;
- The  $n^{\text{th}}$ -smallest element of  $X_2^n$  have n or more than n smaller elements in  $X_1^n$ , which is equivalent to say that  $\tilde{S}_n \geq n$ ;

From these assertions, we obtain the following result:

**Proposition:** If  $(X_1^n, X_2^n)$  is a LHS, the inequality

$$\min[(\tilde{S}_1 \cdots \tilde{S}_n) - (1 \cdots n)] \ge 0 \tag{9}$$

is a necessary and sufficient condition to guarantee the existence of a sample  $X_2^{'n}$  such that  $(X_1^n, X_2^{'n})$  satisfies the increasing constraint  $X_1 < X_2$ , where  $X_2^{'n}$  is obtained from permutations of the elements of  $X_2^n$ .

Therefore, the first step of our methodology will be to test this criterion. If equation (9) is not verified for a chosen  $\mathbf{X}^n = (X_1^n, X_2^n)$ , a new sample for  $X_2^n$  (keeping the LHS property for  $\mathbf{X}^n$ ) is created and the scan starts again. Our hypotheses on the bounds of  $X_1$  and  $X_2$  (Eq. (5)) guarantee that a LHS satisfying the increasing constraint exists.

## 3.3 The permutation algorithm

We start from an initial LHS  $\mathbf{X}^n = (X_1^n, X_2^n)$ , with a compatibility matrix  $\mathbf{C}$ , satisfying the existence criterion (9). We want to obtain the LHS  $\mathbf{X}'^n = (X_1^n, X_2'^n)$  (with a compatibility matrix  $\mathbf{C}'$ ) satisfying the increasing constraint between  $X_1$  and  $X_2'$ . Our objective is therefore to obtain the result of equation (7).

Let us note  $\tilde{X}_1^n$  the reverse ordered sample of  $X_1^n$ . This vector  $\tilde{X}_1^n$  contains the elements  $\tilde{x}_1^{(1)} \geq \tilde{x}_1^{(2)} \geq \cdots \geq \tilde{x}_1^{(n)}$ . We put in the sample vector  $A^n$  a sequence of index:

the indices in  $X_1^n$  of the  $\tilde{X}_1^n$  elements. Mathematically, it follows that

$$x_1^{(A_i)} = \tilde{x}_1^{(i)} \ . \tag{10}$$

Our permutation algorithm is based on the treatment of the  $X_1^n$  elements in a sequential manner (because the constraint is more difficult to be satisfied by the first values of  $X_1^n$ ). We describe the algorithm with the following four steps.

Algorithm cLHS:

- 1. Initialisation:  $\mathbf{C}'^n = C^n$  and  $\mathbf{B}' = (1 \cdots n)$ .
- 2. For i = 1 ... n:
  - We put in the vector **B** the indices in  $X_2^n$  of the elements compatible with  $x_1^{(A_i)}$ :

k=1  
For 
$$j = 1 \dots n$$
:  
if  $c'_{jA_i} = 1$  then  $B_k = k$  and  $k = k + 1$ 

- We randomly choose an element in **B** and put it in  $B'_i$ .
- The index  $B'_i$  corresponds to the one that will be permuted in  $X_2^n$ . We turn to zero the line  $B'_i$  in the compatibility matrix  $\mathbf{C}'^n$  (in order to block up the index  $B'_i$ ):

For 
$$j = 1 ... n$$
:  $c'_{B'_i j} = 0$ 

3. The vector  $\mathbf{B}'$  contains the indices that will be used to make the permutations in  $X_2^n$ . We obtain the new sample of the variable  $X_2$ :

$$(X_2')_{i=1..n} = (X_2)_{i=B_1'..B_n'}$$
 (11)

4. Finally, the permutation matrix  $C^{'n}$  is calculated with  $X_1^n$  and  $X_2^{'n}$  by equation (6) in order to test the equality of equation (7).

End of algorithm

The extension of the CLHS algorithm to the multivariate case  $\mathbf{X} = (X_1, \dots, X_p)$  with  $X_j < X_{j+1}$  for  $j = 1, \dots, p-1$  is straightforward and is done in a sequential maneer. We first simulate a LHS  $\mathbf{X}^n = (X_1^n, \dots, X_p^n)$ . Leaving  $X_1^n$  unchanged, we sequentially build with the cLHS algorithm  $X_j^{'n}$  from  $X_{j-1}^{'n}$  and  $X_j^n$  for  $j = 2, \dots, p$ . At each step j, before applying the algorithm, the criterion (9) is tested. If this criterion is not verified, a new LHS for  $X_j^n$  is created, and so on until the criterion is verified.

## 3.4 Example

We propose a simple example with a sample of size n = 6 and two variables  $X_1$  and  $X_2$  subject to a decreasing constraint  $X_1 > X_2$ . Points are uniformly sampled on the

domain  $\mathcal{X} = [20,30] \times [16,26]$  of  $(X_1,X_2)$ . We simulate an initial LHS (Figure 6 (a)) and obtain the following design matrices:

As the diagonal of this matrix has a null term, the equation (7) is not fulfilled. Then, the cLHS algorithm has to be applied in order to obtain a LHS satisfying the constraint.

First, we test the existence criterion. We obtain  $S^n = (4 \ 6 \ 6 \ 3)$  and  $\tilde{S}^n = (3 \ 4 \ 6 \ 6 \ 6)$ . The existence criterion (Eq. (9)) is then fulfilled.

Second, we apply the algorithm and obtain the following result:

$$X_2^{\prime n} = \begin{pmatrix} 20.45 \\ 25.49 \\ 22.18 \\ 18.31 \\ 23.77 \\ 16.45 \end{pmatrix} . \tag{12}$$

 $X_1^n$  has not been modified while elements of  $X_2^n$  have been permuted to obtain  $X_2^{'n}$ , which is a sample satisfying the decreasing constraint. Other  $X_2^{'n}$  samples could be found, the choice made during the cLHS algorithm being random. Figure 6 (b) shows our final sampling result.

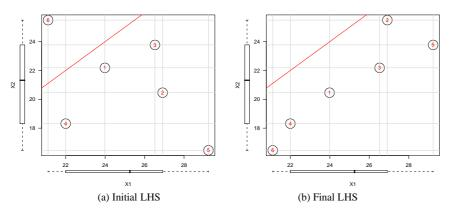


Fig. 6 Illustration of the cLHS algorithm (n = 6) with a decreasing constraint between two uniformly-distributed random variables  $X_1$  and  $X_2$  ( $\gamma(X_1, X_2) = 18\%$ ). The red line corresponds to the frontier line  $X_1 = X_2$ .

## 4 An application case: welding thermomechanical models

The robust increase in computer power has tremendously contributed to a growing fad for welding simulation. The industrial requirements are more and more numerous: supports to develop new processes, control of mechanical welding effects (in particular, residual stresses and distortions), argument in a nuclear safety analysis reports, etc. Thus, through the use of high-performance computers and advanced models, numerical simulation is expected to become an important tool for innovation in welding engineering.

However, running a welding simulation model requires a large number of inputs - about 500 - including for example meshing inputs, boundary and initial conditions as well as material properties and process parameters, and generates several outputs, including spatial distributions of displacements and residual stresses in the weldment. In particular, among inputs, the determination of material properties is one of the key problems of welding simulation. The features of material properties are that they are dependent on temperature and that their full characterization is very expensive, often difficult or even sometimes impossible. In this context, the global sensitivity analyses of the numerical welding simulation model allows to determine which material properties are the most sensitive in a numerical welding simulation and in which range of temperature (Petelet, 2007; Petelet et al., 2006; Asserin et al., 2009).

Let us show the application of our methodology on the range of steel material. Five input variables are the mechanical properties used by the model: Young's modulus, thermal computation coefficient, Poisson's ratio, yield strength and hardening modulus. Because of their dependence on temperature, it has been required to sample each material property at a discrete set of temperatures: 7 levels are chosen from  $20^{\circ}$ C to  $1100^{\circ}$ C. We obtain  $35 = 5 \times 7$  input variables, each following an uniform distribution defined by its minimal and maximal bounds (taken from the literature). Moreover, some material properties used in this model are monotonically decreasing as function of temperature. Therefore, the constrained Latin hypercube sampling strategy, described in this paper, can be used to generate the input design. This strategy allows our sampled variables to honor their uniform repartition defined by their minimal and maximal bounds, that is to say sampling in the physical bounds.

To illustrate this application, we present the sampling of the Young's modulus. Figure 7 shows the result on this 7-dimensional variable which follows a decreasing constraint. These curves present three randomly selected materials among the 800 created and the bounds of the domain. For the sensitivity analysis process, the Young's modulus is represented by only 7 parameters (Asserin et al., 2009). However, one should keep in mind that for the mechanical computation, the curve represents truly the considered dependence of this modulus because the algorithm uses intermediate values according to a piecewise linear interpolation.

In conclusion, the cLHS algorithm has been successfully applied to the welding simulation and it has proven its efficiency to sample a multi-dimensional variable taking under consideration its physical nature.

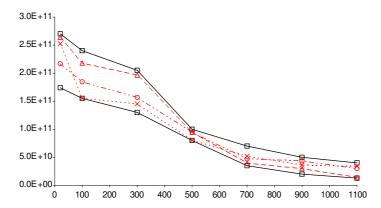


Fig. 7 Example of n = 3 samples of the Young's modulus obtained by cLHS (red curves). The upper and the lower curves (in black) represent the bounds of the domain for these p = 7 variables.

## **5** Conclusion

In this paper, we have proposed a new algorithm (called cLHS) allowing to obtain samples of several variables constrained by some inequality relations. This situation can frequently arise in application cases while very few works have been devoted to this issue. We have shown the interest of this algorithm in an application case involving welding simulation model.

The cLHS algorithm allows to satisfy the inequality constraint while leaving unchanged the one-dimensional marginals that we have defined for each variable. In order to honor these one-dimensional marginals, the LHS-based technique has been preferred. To our knowledge, this inequality constraint problem has not been studied for the LHS building issue.

The current cLHS algorithm has one main drawback. When the minimal (respectively maximal) bounds of the two constrained variables move closer, the space filling properties of the sample points deteriorate: the sample points are gathered along the inequality frontier line. The cLHS is therefore efficient if the bounds between the variables are sufficiently distant. A constraint intensity measurement, noticed  $\gamma$ , has been defined in order to quantify this effect. Moreover, a linear relation has been proposed between  $\gamma$  and the correlation coefficient of the constrained variables. This allows to a priori know (from the variable bound values), the effects of the inequality constraint in terms of correlation of the simulated sample.

In a future work, it will be interesting to quantify this phenomenon by linking a space filling measure (as the discrepancy) with the bound values. More generally, if we want to suppress this undesired effect, the LHS framework has to be left out. A first idea would be to work with entropy-based designs by optimizing the entropy on one-dimensional marginals. Developing design optimization algorithms under inequality constraints would be an interesting research way.

If more than two variables are under study, the cLHS algorithm is limited to inequality constraints defined in a sequential order. A complex inequality constraint could involve more than two variables (e.g.  $X_1 < X_2 + X_3$ ) or could be non sequential

(e.g.  $X_1 < X_2$  and  $X_1 < X_3$ ). If such situations are identified in specific application cases, there is no doubt that some extensions of the cLHS algorithm are possible.

#### References

- Asserin, O., Loredo, A., Petelet, M., and Iooss, B. (submitted, 2009). Global sensitivity analysis in welding simulations What are the material data you really need? *Computer Methods in Applied Mechanics and Engineering*.
- Borgonovo, E. (2008). Sensitivity analysis of model output with input constraints: A generalized rationale for local methods. *Risk Analysis*, 28:667–680.
- Bursztyn, D. and Steinberg, D. (2006). Comparison of designs for computer experiments. *Journal of Statistical Planning and Inference*, 136:1103–1119.
- De Rocquigny, E., Devictor, N., and Tarantola, S., editors (2008). *Uncertainty in industrial practice*. Wiley.
- Fang, K.-T., Li, R., and Sudjianto, A. (2006). *Design and modeling for computer experiments*. Chapman & Hall/CRC.
- Gentle, J. (2003). *Random number generation and Monte Carlo methods*. Springer, second edition.
- Helton, J. and Davis, F. (2003). Latin hypercube sampling and the propagation of uncertainty in analyses of complex systems. *Reliability Engineering and System Safety*, 81:23–69.
- Iman, R. and Conover, W. (1982). A distribution-free approach to inducing rank correlation among input variables. *Communications in Statistics*, B11(3):311–334.
- Iooss, B., Boussouf, L., Marrel, A., and Feuillard, V. (2008). Numerical study of algorithms for metamodel construction and validation. In Martorell, S., Soares, C. G., and Barnett, J., editors, *Safety, reliability and risk analysis Proceedings of the ESREL 2008 Conference*, pages 2135–2141, Valencia, Spain. CRC Press.
- Kleijnen, J. (2008). Design and analysis of simulation experiments. Springer.
- Kurowicka, D. and Cooke, R. (2006). *Uncertainty analysis with high dimensional dependence modelling*. Wiley.
- McKay, M., Beckman, R., and Conover, W. (1979). A comparison of three methods for selecting values of input variables in the analysis of output from a computer code. *Technometrics*, 21:239–245.
- Owen, A. (1992). A central limit theorem for Latin hypercube sampling. *Journal of the Royal Statistical Society, Series B*, 16:140–149.
- Park, J.-S. (1994). Optimal Latin-hypercube designs for computer experiments. *Journal of Statistical Planning and Inference*, 39:95–111.
- Petelet, M. (2007). Analyse de sensibilité globale de modèles thermomécaniques de simulation numérique du soudage. Thèse de l'Université de Bourgogne.
- Petelet, M., Asserin, O., Iooss, B., and Loredo, A. (2006). Echantillonnage LHS des propriétés matériau des aciers pour l'analyse de sensibilité globale en simulation numérique du soudage. In *Actes de MATERIAUX* 2006, Dijon, France.
- Saltelli, A., Chan, K., and Scott, E., editors (2000). *Sensitivity analysis*. Wiley Series in Probability and Statistics. Wiley.

- Simpson, T., Lin, D., and Chen, W. (2001a). Sampling strategies for computer experiments: Design and analysis. *International Journal of Reliability and Applications*, 2:209–240.
- Simpson, T., Peplinski, J., Kock, P., and Allen, J. (2001b). Metamodel for computer-based engineering designs: survey and recommandations. *Engineering with Computers*, 17:129–150.
- Stein, M. (1987). Large sample properties of simulations using Latin hypercube sampling. *Technometrics*, 29:143–151.
- Volkova, E., Iooss, B., and Van Dorpe, F. (2008). Global sensitivity analysis for a numerical model of radionuclide migration from the RRC "Kurchatov Institute" radwaste disposal site. *Stochastic Environmental Research and Risk Assesment*, 22:17–31.