

Thermodynamic modelling predicts energetic bottleneck for seabirds wintering in the northwest Atlantic.

Jérôme Fort, Warren P Porter, David Grémillet

▶ To cite this version:

Jérôme Fort, Warren P Porter, David Grémillet. Thermodynamic modelling predicts energetic bottleneck for seabirds wintering in the northwest Atlantic.. Journal of Experimental Biology, 2009, 212 (Pt 15), pp.2483-2490. 10.1242/jeb.032300. hal-00410423

HAL Id: hal-00410423 https://hal.science/hal-00410423v1

Submitted on 1 Jun 2021

HAL is a multi-disciplinary open access archive for the deposit and dissemination of scientific research documents, whether they are published or not. The documents may come from teaching and research institutions in France or abroad, or from public or private research centers.

L'archive ouverte pluridisciplinaire **HAL**, est destinée au dépôt et à la diffusion de documents scientifiques de niveau recherche, publiés ou non, émanant des établissements d'enseignement et de recherche français ou étrangers, des laboratoires publics ou privés.

The Journal of Experimental Biology 212, 2483-2490 Published by The Company of Biologists 2009 doi:10.1242/jeb.032300

Thermodynamic modelling predicts energetic bottleneck for seabirds wintering in the northwest Atlantic

Jérôme Fort^{1,2,*}, Warren P. Porter³ and David Grémillet^{1,4}

¹CNRS-CEFE – UMR 5175, 1919 Route de Mende, 34 293 Montpellier cedex 5, France, ²CNRS-DEPE-IPHC, 23 rue Becquerel, 67087 Strasbourg cedex 02, France, ³Department of Zoology, University of Wisconsin, 250 N. Mills Street, Madison, WI 53706, USA and ⁴Percy FitzPatrick Institute, DST/NRF Centre of Excellence, University of Cape Town, Rondebosch 7701, South Africa *Author for correspondence (e-mail: ierome.fort@cefe.cnrs.fr)

Accepted 14 May 2009

SUMMARY

Studying the energetics of marine top predators such as seabirds is essential to understand processes underlying adult winter survival and its impact on population dynamics. Winter survival is believed to be the single most important life-history trait in long-lived species but its determinants are largely unknown. Seabirds are inaccessible during this season, so conventional metabolic studies are extremely challenging and new approaches are needed. This paper describes and uses a state-of-the-art mechanistic model, Niche MapperTM, to predict energy expenditure and food requirements of the two main seabird species wintering in the northwest Atlantic. We found that energy demand increased throughout the winter phase in both species. Across this period, mean estimated daily energy requirements were 1306 kJ day⁻¹ for Brünnich's guillemots (*Uria Iomvia*) and 430 kJ day⁻¹ for little auks (*Alle alle*) wintering off Greenland and Newfoundland. Mean estimated daily food requirements were 547 g wet food day⁻¹ for Brünnich's guillemots, and 289 g wet food day⁻¹ for little auks. For both species and both wintering sites, our model predicts a sharp increase in energy expenditure between November and December, primarily driven by climatic factors such as air temperature and wind speed. These findings strongly suggest the existence of an energetic bottleneck for North Atlantic seabirds towards the end of the year, a challenging energetic phase which might explain recurrent events of winter massmortality, so called 'seabird winter wrecks'. Our study therefore emphasizes the relevance of thermodynamics/biophysical modelling for investigating the energy balance of wintering marine top predators and its interplay with survival and population dynamics in the context of global change.

Key words: alcids, bioenergetics, daily energy requirement, Niche MapperTM, winter wrecks.

INTRODUCTION

The strong link between animal energetics and individual survival has been put forward in a variety of studies (Schmidt-Hempel and Wolf, 1988; Speakman and Racey, 1989; Hobbs, 1989; Golet et al., 1998; Golet et al., 2000). During reproduction, parental care such as offspring provisioning forces adults to spend energy at a high rate, potentially threatening their own survival (Dijkstra et al., 1990; Golet et al., 2000). In temperate and polar species, the winter phase can be equally challenging. Here post-breeding individuals face extreme weather conditions with high wind speeds, elevated relative humidity, low air and water temperatures, as well as shorter days (Møller et al., 2006; Rey et al., 2007). Such environmental conditions have a profound effect on winter survival, indirectly affect future reproductive performance and ultimately shape population dynamics (Mysterud et al., 2001; Stenseth et al., 2002; Barbraud and Weimerskirch, 2003; Grosbois and Thompson, 2005; Daunt et al., 2006).

Seabirds occupy a pivotal role as top predators within marine ecosystems, but the interplay of winter environmental conditions, seabird energetics and winter survival remains largely unknown. Several techniques are available to study energy requirements and prey intake rates in free-ranging seabirds. They essentially consist of (1) daily food intake measurements using stomach content or pellet analysis (Duffy and Jackson, 1986), (2) time–energy budget analysis (Furness, 1978; Furness, 1990; Grémillet et al., 2003), (3) assessment of food intake rates *via* stomach temperature

measurements (Wilson et al., 1995), (4) automatic weighing (Grémillet et al., 1996), and (5) biotelemetry studies using miniaturized recorders such as heart rate data loggers or accelerometers to measure energy expenditure (Wilson et al., 2006; Green et al., 2009). However, most of these techniques are inappropriate for estimating the energy needs of wintering seabirds, as birds spend this period offshore, where they are virtually inaccessible. Others are logistically extremely difficult to set up. For example, biotelemetry studies require surgery and recapture of the equipped birds and are currently only possible in large seabird species. Overall, very few studies have investigated seabird winter energy requirements (Wiens and Scott, 1975; Grémillet et al., 2003; Green et al., 2009).

To solve this problem and to be able to investigate wintering energetics of marine top predators such as seabirds, a complementary and alternative method is required. We propose the use of a new spatially and temporally explicit model, Niche MapperTM (for details, see Porter and Mitchell, 2006; Kearney et al., 2009). This model allows energy balance calculations using the characteristics of the animals and their environment and is particularly suitable for situations where field data are scarce. Niche MapperTM is based on the first principles of thermodynamics and on the physiological and behavioural responses of individual organisms to their environment. This refined model has been successfully employed to estimate the energy requirements of representative amphibians, reptiles, birds and mammals living in a variety of ecological contexts (e.g.

Kearney et al., 2008; Mitchell et al., 2008; Porter et al., 2006; Natori and Porter, 2007). To date, however, it has not been deployed within marine ecosystems.

We applied Niche MapperTM to the study of little auks (Alle alle L.) and Brünnich's guillemots (Uria lomvia L.), which are the smallest and the largest extant alcid species living in the North Atlantic, respectively. These diving seabirds from Arctic waters are components of simple food webs. They are particularly sensitive to changes occurring at low trophic levels (Nettleship and Birkhead, 1985; Gaston and Jones, 1998) and are outstanding candidates as ecological sentinels of global change (Gjerdrum et al., 2003). They are among the most abundant seabird species in the northern hemisphere and on a worldwide scale [little auk and Brünnich's guillemot population size is estimated to be >80 million and 20 million breeding individuals, respectively (Gaston and Jones, 1998; Kampp et al., 2000; Isaksen and Gavrilo, 2000; Egevang et al., 2003)]. Hence, they play an important role within arctic marine ecological processes, notably in terms of energy transfer. Indeed, the Brünnich's guillemot population is the third largest seabird prey consumer worldwide (Brooke, 2004) whilst the North Water Polynya little auk population is responsible for 92-96% of the carbon flux to seabirds in that region (Karnovsky and Hunt, 2002). However, these two species are confronted with a high winter mortality, especially during events called 'winter wrecks', in which large numbers of seabirds cast ashore and/or are found dead inland (Gaston, 2004). The factors responsible for these wrecks are unknown and we considered it important to have a better understanding of the potential underlying mechanisms for this winter mortality.

Therefore, the aims of this study were (1) to highlight a new modelling approach for studying the energy balance of wintering aquatic top predators, and (2) to study the energy balance of two key species and investigate how energetic requirements potentially impact on winter survival. We hypothesize that winter conditions critically challenge the energy balance of alcids wintering in the northwest Atlantic, therefore negatively affecting their survival. To accomplish these goals we calculated little auks' and Brünnich's guillemots' energy requirements and food needs during the winter off southwest Greenland and Newfoundland using Niche MapperTM.

MATERIALS AND METHODS Study sites and period

Energy requirements and food needs were estimated for birds wintering in two areas (Fig. 1) with different environmental conditions, therefore potentially affecting their energy balance. These two areas are part of the most important wintering sites for little auks and Brünnich's guillemots (Brown, 1985; Boertmann et al., 2004). The first is situated off southwest Greenland (63–65°N, 53–55°W), while the second stretches along the northeast coast of Newfoundland (50–52°N, 52–54°W).

We defined 'winter' as the inter-breeding period extending from September 1st to March 1st [the latter date corresponding to the start of the spring migration towards the breeding areas (Nettleship and Birkhead, 1985)]. During this period, adults of both species are assumed to require energy only for their own maintenance. We used climate data for the winter of 2004/2005, and all modelling was consequently performed for the time period between September 1st 2004 and March 1st 2005.

Niche MapperTM model

Niche MapperTM (US Patent 7,155,377B2; wpporter@wisc.edu) integrates two different sub-models to investigate individual energy balance: a microclimate model and an endotherm model (see below).

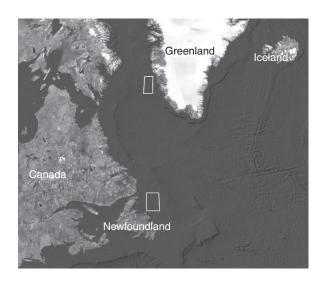


Fig. 1. Map of the two study sites off Greenland and off Newfoundland.

Climate model and climate input data

We used the latest version of the microclimate model (Micro2006c) described by Porter and colleagues (Porter et al., 2000; Porter et al., 2006; Kearney and Porter, 2004). The microclimate model uses calculated maximum and minimum shade and sunlight conditions for each location to subsequently compute the locally available coolest and hottest microhabitats for each hour of the day. Instead of using solid substrates, this climate model was modified to calculate local microclimates from 2 m above to 2 m below the water surface using a turbulent velocity profile above the surface and the temperature-dependent and solar and infrared radiation properties of salt water. Despite turbulent mixing of oceanic surface waters, birds might encounter different water temperatures when diving through the water column (e.g. Takahashi et al., 2008). However, as a sensitivity analysis (see below; Table 4) showed that the range of water temperatures naturally encountered by the birds does not radically affect their energy expenditure, we considered water temperature to be constant across the birds' diving range (Table 2).

All climatic and environmental input values used in this model were ICOADS data provided by NOAA/OAR/ESRL PSD (Boulder, CO, USA; http://www.cdc.noaa.gov/) (Table 1).

Endotherm model and input data

We used an updated version (Endo2007d) of the endotherm model originally developed by Porter and Gates (Porter and Gates, 1969), upgraded and modified substantially by Porter and Mitchell (Porter and Mitchell, 2006) and described in Porter et al. (Porter et al., 2006). This endotherm model uses local environmental parameters generated by the microclimate model (see above), as well as morphological, physiological and behavioural characteristics of the animal. The model solves the coupled heat and mass balance equations for the animal–environment exchanges, and the digestive and respiratory system; heat balance (W):

$$Q_{\rm in} + Q_{\rm gen} = Q_{\rm out} + Q_{\rm st} \,, \tag{1}$$

and mass balance (g day⁻¹):

$$m_{\rm in} = m_{\rm out} + m_{\rm st} , \qquad (2)$$

where $Q_{\rm in}$ is heat input (sum of absorbed incoming solar and infrared radiation reaching the skin), $Q_{\rm gen}$ is heat produced (by all body tissues), $Q_{\rm out}$ depicts heat loss (by air convection, respiration, infrared

Table 1. Climate data used for modelling daily energy requirements of Brünnich's guillemots and little auks off Greenland and Newfoundland between September 2004 and March 2005

	Year	ear Month	Air temperature (°C)		SST (°C)		Relative humidity (%)		Scalar wind speed (m s ⁻¹)		Cloud cover (%)	
			Max.	Min.	Max.	Min.	Max.	Min.	Max.	Min.	Max.	Min.
Newfoundland	2004	September	11.3	6.6	12.1	8.0	88.0	66.6	12.4	5.3	100	0
	2004	October	11.5	2.0	9.5	4.4	100.0	76.7	20.6	0.0	100	0
	2004	November	10.0	-1.5	5.9	1.6	100.0	83.4	18.4	3.6	100	0
	2004	December	5.3	-10.5	5.0	0.1	99.7	70.4	17.3	4.1	100	0
	2005	January	4.9	-7.0	0.3	-1.3	98.8	88.4	19.9	8.0	100	0
	2005	February	0.9	-9.0	-0.1	-1.5	98.6	66.4	13.9	5.9	100	0
	2005	March	0.4	-5.9	-1.6	-1.6	96.0	71.1	15.3	7.3	100	0
Greenland	2004	September	6.4	4.0	6.3	4.3	83.8	75.5	14.2	4.8	100	0
	2004	October	5.5	0.0	4.3	1.9	97.2	68.6	16.0	4.0	100	0
	2004	November	3.5	-0.3	4.5	1.7	89.8	74.2	12.1	2.4	100	0
	2004	December	-5.7	-9.9	2.3	-1.2	64.8	64.4	8.6	6.4	100	0
	2005	January	1.5	-10.3	4.0	-1.3	93.2	63.6	17.5	2.0	100	0
	2005	February	-0.6	-10.7	0.9	-1.3	95.3	55.0	14.0	6.0	100	0
	2005	March	3.2	-4.6	0.1	-1.3	69.1	69.1	12.7	8.0	100	0

For each parameter [air temperature, sea surface temperature (SST), relative humidity, scalar wind speed and cloud cover], maximum and minimum monthly values are taken into account by Niche MapperTM (ICOADS data provided by NOAA/OAR/ESRL PSD, Boulder, CO, USA; http://www.cdc.noaa.gov/).

radiation emitted through the porous feathers, and conduction to the water) and $Q_{\rm st}$ is the stored heat (due to body temperature rising or falling); $m_{\rm in}$ is the mass input (food entering the gut or air entering the respiratory system), $m_{\rm out}$ is the mass lost (faeces or exhaled air) and $m_{\rm st}$ is the mass stored or absorbed (i.e. the food mass that must be absorbed by the gut, given the food type and properties, to meet the daily energy demand).

This endotherm model ultimately estimates daily energy and food requirements for an adult individual for the Julian day at the centre of each month throughout the winter period. However, the current version can accommodate daily simulations for the entire year, if sufficient climate data are available. Because Brünnich's guillemots and little auks are monomorphic and because males and females presumably seek the same wintering areas (Gaston and Jones, 1998) (J.F., unpublished), they face similar environmental conditions. We therefore assumed that energy requirements were the same for males and females in both species. Moreover, egg laying for both species usually occurs in the second half of June (Stempniewicz, 2001). We consequently assumed that the energy requirements and energy budget of females in March are still not affected by reproductive preparations.

Morphological properties

An ellipsoid body shape was assumed following Porter et al. (Porter et al., 2000). Plumage properties were measured on bird carcasses for five little auks and five Brünnich's guillemots from the Field Museum of Natural History in Chicago. All birds were from the northwest Atlantic waters and in winter plumage. Plumage depth, feather length, diameter and reflectivity were measured mid-dorsally and mid-ventrally for each species. The reflectivity was measured using a portable ASD spectrometer (Analytical Spectral Devices FieldSpec Pro ASD, Boulder, CO, USA) with grating-based optics, using a contact probe with a 10 nm resolution for all wavelengths between 350 and 2500 nm. This range covers approximately 97% of the solar spectrum that reaches the earth's surface. All morphological properties measured and used for this study are presented in Table 2.

Physiological properties

Physiological properties for both species are presented in Table 2. The effective flesh thermal conductivity was based on *in vivo* measurements of muscle tissue (Cheng and Plewes, 2002).

Resting metabolic rates were estimated using heat production required to maintain a body core temperature of 40.1°C for little auks (Gabrielsen et al., 1991) and between 39.6 and 40.3°C for Brünnich's guillemots (Gabrielsen et al., 1988) according to their morphological properties, the physical environment available to them, and their behavioural choices.

Water loss rates from the respiratory system were based on the calculated air volume passing through the lungs on a daily basis to meet metabolic demands. We assumed that the air was saturated with water vapour in the lungs at the average body temperature integrated radially from the core to the skin. Exhaled air was assumed to be 2°C warmer than local air temperature at each hour (Porter et al., 2000; Welch, 1980). The minimum core–skin temperature difference under which the bird could not dissipate the heat efficiently enough to maintain homeostasis was set at 0.1°C (Porter et al., 2000).

Flight costs were estimated for each species using Pennycuick's model and software Flight 1.18 (Pennycuick, 1989). We used default model parameters and different literature values (Table 2) for body mass, wingspan and wing area (Croll et al., 1991; Elliott and Gaston, 2005) (A. M. A. Harding, personal communication). For a body mass of 0.15 kg, little auk flight costs were estimated to be 10.57 W, whereas flight costs for a 1 kg Brünnich's guillemot were estimated to be 88 W. Variability of these flight costs linked to body mass variations of the birds during the winter period (Pennycuick, 1989; Croll et al., 1991) were taken into account by Niche MapperTM (see Porter and Mitchell, 2006).

Behavioural properties

Conduction, convection, evaporation, and solar and infrared radiation all affect heat loss, heat gain and energy expenditure. These processes are affected by the physical characteristics of the media surrounding the bird's body during its different activities (flying in air, diving under water or resting at the water surface). We therefore incorporated bird behavioural parameters (flying, diving and resting) into Niche MapperTM, as well as air and water temperatures, flight altitude, dive depth and flight speed. Winter time budgets (i.e. proportions of time spent flying, diving and resting) were estimated using published data concerning breeding Brünnich's guillemots (Falk et al., 2000; Falk et al., 2002). According to this information, Brünnich's guillemots were assumed to spend 7% of the time flying,

Table 2. Parameters used in the energetic model for both alcid species

	Brünnich's		
	guillemot	Little auk	References
Morphological properties			
Body mass (maxmin.) (kg)	0.75-1.00	0.14-0.17	Schreiber and Burger, 2002
Plumage depth (dorsal-ventral) (mm)	5.6-16.0	7.4-12.8	This study
Plumage reflectivity (dorsal-ventral) (%)	38.0-74.4	40.4-65.0	This study
Feather length (dorsal-ventral) (mm)	32.4-25.0	20.0-19.2	This study
Feather diameter (dorsal-ventral) (μm)	33.0-33.0	33.0-33.0	This study
Wing span (m)	0.72	0.39	Croll et al., 1991; Elliot and Gaston, 2005, A. M. A. Harding, unpublished
Wing area (cm ²)	550	180	Croll et al., 1991; Elliot and Gaston, 2005, A. M. A. Harding, unpublished
Physiological properties			
Body core temperature (maxmin.) (°C)	39.6-40.3	40.1	Gabrielsen et al., 1988; Gabrielsen et al., 1991
Flesh thermal conductivity (W m ⁻¹ °C ⁻¹)	0.5	0.5	Cheng and Plewes, 1992
Oxygen extraction efficiency (%)	35	35	Hainsworth, 1981; Arens and Cooper, 2005
Digestive efficiency (%)	70	80	Wiens and Scott, 1975; Harding et al., 2009
Core temperature—skin temperature (°C)	0.1	0.1	W.P.P., unpublished
Exhaled air temperature-local air temperature (°C)	2	2	Porter et al., 2000
Bird density (kg m ⁻³)	932.9	932.9	Porter et al., 2006
Flight metabolism (W)	88.00	10.57	Pennycuick, 1989; A. M. A. Harding, unpublished; this study
Behavioural properties			
Ventral area contacting substrate (%)	25	25	This study
Flight speed (m s ⁻¹)	18.1	13.0	Nettleship and Birhead, 1985
Dive depth (m)	48.0	27.3	Falk et al., 2000; Mori et al., 2002
Flight altitude (m)	5	5	Gaston, 2004, see methods
Proportion of time spent flying per day (%)	7	7	Our estimate based on Falk et al., 2000; Falk et al., 2002, J.F., unpublished
Proportion of time spent diving per day (%)	17	17	Our estimate based on Falk et al., 2000; Falk et al., 2002; J.F., unpublished

17% of the time diving (submerged under water), and the rest of the time resting on the water surface. In the absence of any comparable behavioural information for little auks, we assumed that the proportion of time spent diving and flying was the same for the two species during the winter period (J.F., unpublished). The model takes into account the fact that the bird cannot dive and fly at the same time, and that birds resting at the water surface are one-quarter submerged. Most seabirds at sea remain less than 100 m above the sea surface in flight (Gaston, 2004). However, this altitude varies with weather and wind conditions. For wing flapping seabirds such as alcids, flying close to the sea surface is advantageous when wind speed is high. However, this is probably not the case during periods of little wind. As these variations are extremely difficult to consider in our model, we assumed that both species studied fly at an altitude of 5 m above the sea throughout the winter. In any case, pressure and temperature variations between 0 and 100m are very low [pressure: 196 Pa difference at 0°C air and salt water temperature; vertical temperature: less than 2°C difference because of cloudy conditions, high winds, a turbulent velocity profile and sea surface evaporation (Tracy et al., 1980), Niche MapperTM]. Thus, we considered that neither variable significantly affected the birds' energetics. Both little auks and Brünnich's guillemots were assumed to be diurnal and crepuscular during winter, and also to stay inactive at the water surface during darkness (Birkhead and Nettleship, 1981; Gaston and Jones, 1998) (J.F., unpublished).

Diet

The relative proportions of different prey items within the diet of Brünnich's guillemot was estimated across the wintering season using published data (Elliot et al., 1990; Falk and Durinck, 1993; Rowe et al., 2000). This diet was composed of fish (capelin *Mallotus villosus* and cod *Gadus* spp.), squid, euphausids and amphipods, in variable proportions.

There is little information about the winter diet of little auks, but Karnovsky and Hunt (Karnovsky and Hunt, 2002) found that post-breeding adults consume approximately 50% fish (juvenile Arctic cod *Boreogadus saida*) and 50% amphipods. This trend was confirmed by opportunistic winter observations (Stempniewicz, 2001). We consequently assumed that wintering little auks fed half on fish (Arctic cods) and half on amphipods. Nonetheless, additional simulations using different ratios of cod/amphipods showed that energy density values for cod and amphipods are not different enough to significantly affect our results.

Protein, lipid and carbohydrate content, as well as dry matter proportions, were estimated for each month after Lawson, Magalhaes and Miller (Lawson et al., 1998) and Percy and Fife (Percy and Fife, 1981) (Table 3). Protein, lipid and carbohydrate content were estimated as a percentage of dry matter.

Sensitivity analysis

A sensitivity analysis was performed to examine the robustness of the model and to identify key input parameters affecting the birds' daily energy requirements. To this end, we used selected microclimate and endotherm parameters, focusing on parameters that could vary substantially between individuals and/or across the winter period. These input values were modified according to minimum and maximum recorded values, or they were set to a standard variability of 10% of the average, when minimum and maximum values were not available (Grémillet et al., 2003).

RESULTS Little auks

Niche MapperTM predicts little auk daily energy requirements to increase throughout the winter period (September–March), from 353 to 470 kJ day⁻¹ off Newfoundland and from 385 to 484 kJ day⁻¹ off southwest Greenland. At both sites, this increase is not

Table 3. Protein, lipid and carbohydrate content, and dry matter proportion for each prey consumed by little auks and Brünnich's guillemots during the winter

	Protein (% dry matter)	Lipid (% dry matter)	Carbohydrate (% dry matter)	Dry matter proportion
Euphausiids ^a	43.9	52.4	0.7	26.1
Amphipods ^a	47.5	26.4	1.2	22.4
Fish				
Capelin ^b	50.6	43.1	0.0	31.8
Arctic codb	71.1	17.5	0.0	21.1
Squid				
Gonatus sp.b	51.7	41.1	0.0	26.5

^aPercy and Fife, 1981. ^bLawson et al., 1998.

constant through the winter; birds face a strong and sudden rise in daily energy requirements between November and December (+16.4% off Newfoundland and +19.5% off Greenland) (Fig. 2). Before and after this rise, energy requirements are on average 397 ± 6.4 and $468\pm9.7\,\mathrm{kJ\,day^{-1}}$ (means \pm s.e.m.), respectively, off Greenland and 377 ± 12.5 and $457\pm5.3\,\mathrm{kJ\,day^{-1}}$, respectively, off Newfoundland.

Little auk daily energy requirements before this sudden rise (from September to November) are similar at the two wintering sites, with values slowly increasing from 385 to 405 kJ day⁻¹ off Greenland, and from 353 to 396 kJ day⁻¹ off Newfoundland. During this period, the overall increase in daily energy demand is nonetheless stronger off Newfoundland (+5.9±1.1%), than off Greenland (+2.6±2.1%).

Predicted energy expenditure between December and March remains high, yet constant, with a mean variation of $-2.9\pm3.3\%$ off Greenland (min. 442, max. $481 \,\mathrm{kJ} \,\mathrm{day}^{-1}$) and of $+0.1\pm2.8\%$ off Newfoundland (min. 444, max. $470 \,\mathrm{kJ} \,\mathrm{day}^{-1}$).

Predicted individual daily food requirements follow similar trends, with values between 258 and 322 g wet food day⁻¹ off Greenland (mean 297±8.6 g), and between 256 and 313 g wet food day⁻¹ off Newfoundland (mean 280±8.1 g). Off Greenland, the beginning of the winter period is marked by a slight diminution in daily food requirements until November, followed by a general increase throughout the rest of the season. Off Newfoundland, despite minor variations, food requirements generally increase throughout the season (Fig. 2).

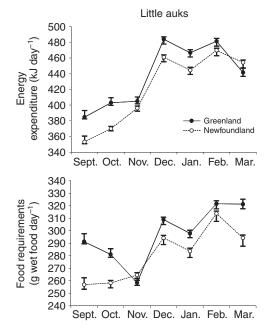
Brünnich's guillemots

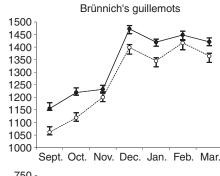
Predicted daily energy requirements during winter for Brünnich's guillemots show an overall increase from 1156 to $1473\,\mathrm{kJ\,day}^{-1}$ off southwest Greenland and from 1061 to $1417\,\mathrm{kJ\,day}^{-1}$ off Newfoundland (Fig. 2). As for little auks, this increase is not constant throughout the wintering period but is characterized by a sharp rise between November and December (+19.5% and +16.5% off Greenland and Newfoundland, respectively). Before and after this rise, energy requirements are on average 1202 ± 23.8 and $1440\pm12.6\,\mathrm{kJ\,day}^{-1}$, respectively, off Greenland and 1127 ± 40.4 and $1381\pm16.1\,\mathrm{kJ\,day}^{-1}$, respectively, off Newfoundland.

Before this phase (i.e. from September to November), predicted energy requirements are similar at the two sites (between 1156 and $1233 \, \text{kJ} \, \text{day}^{-1}$ off Greenland, and between 1061 and $1201 \, \text{kJ} \, \text{day}^{-1}$ off Newfoundland). However, while energy requirements are relatively constant until November off Greenland (+3.3±2.2%), they increase off Newfoundland (+6.4±0.9%).

After December, energy requirements stay high and relatively constant at both sites with a mean monthly variation of $-1.2\pm1.7\%$ off Greenland (min. 1420, max. 1449 kJ day⁻¹) and -0.7 ± 3.0 off Newfoundland (min. 1346, max. 1417 kJ day⁻¹).

Predicted daily food requirements of Brünnich's guillemots wintering off Newfoundland remain constant throughout the study period, with an average of 550±7.5 g wet food day⁻¹ (min. 540.7, max. 584.2 g). Off Greenland, food requirements are more variable and increase throughout the winter period (from 443 g





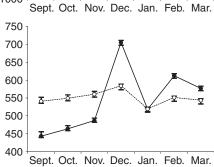


Fig. 2. Energy and food requirements predicted by the model Niche MapperTM for little auks and Brünnich's guillemots wintering off southwest Greenland and Newfoundland. Error bars were calculated using average maximum ranges for all parameters as estimated in the sensitivity analysis (Table 4).

Table 4. Sensitivity analysis for the daily energy requirements of little auks and Brünnich's guillemots wintering off southwest Greenland

		Brünnich's		Little auks				
Parameters	Min. value	Max. value	Range	Variation of seasonal energy requirements (%)	Min. value	Max. value	Range	Variation of seasonal energy requirements (%)
Endotherm								
Plumage depth: dorsal, ventral (mm)	5.0, 14.4	6.2, 17.6	±10%	±7.16	6.7, 11.5	8.1, 14.1	±10%	±5.34
Plumage reflectivity: dorsal, ventral (%)	0.34, 0.67	0.42, 0.82	±10%	<±0.01	0.36, 0.58	0.44, 0.71	±10%	±0.02
Feather length: dorsal, ventral (mm)	29.2, 22.5	35.6, 27.5	±10%	±0.21	18.0, 17.3	22.0, 21.1	±10%	±1.45
Feather diameter (μm)	29.7	36.3	±10%	±2.18	29.7	36.3	±10%	±0.48
Plumage density (1 cm ⁻²)	4114.8	5029.2	±10%	±0.66	4114.8	5029.2	±10%	±0.89
Body core temperature (°C)	39.6	40.3	Minmax.	±1.83	36.1	40.1	±10%	±2.02
Digestive efficiency (%)	0.63	0.77	±10%	<±0.01	0.72	0.88	±10%	±0
Exhaled air temperature-local air								
temperature (°C)	1.8	2.2	±10%	0.01	1.8	2.2	±10%	0.01
Flight metabolism (W)	79.2	96.8	±10%	±0.84	9.513	11.627	±10%	±0.31
Ventral area contacting substrate (%)	0.225	0.275	±10%	±0.06	0.225	0.275	±10%	±0.17
Flight speed (m s ⁻¹)	16.25	19.87	±10%	±0.23	11.7	14.3	±10%	±0.28
Dive depth (m)	43.3	52.8	±10%	<±0.01	24.57	30.03	±10%	<±0.01
Flight altitude (m)	4.5	5.5	±10%	<±0.01	4.5	5.5	±10%	<±0.01
Climate								
Air temperature (°C)	-7.80	5.17	Minmax.	±8.52	-7.80	5.17	Minmax.	. ±8.87
Sea surface temperature (°C)	-0.60	5.27	Minmax.	±0.04	-0.60	5.27	Minmax.	±0.03
Relative humidity (%)	55.0	97.2	Minmax.	±1.20	55.0	97.2	Minmax.	±1.44
Wind speed (m s ⁻¹)	2.0	17.5	Minmax.	±2.57	2.0	17.5	Minmax.	±2.70
Cloud cover (%)	0	100	Minmax.	<±0.01	0	100	Minmax.	<±0.01

Minimum and maximum input values from Micro2006c and Endo2007d are the minimum and maximum values recorded for each parameter or ±10% of the average. As body mass is highly correlated with field metabolic rate (FMR) in most animals (Ellis and Gabrielsen, 2002), a strong variation in energy requirements is expected when body mass varies, independently of the model. Therefore, this parameter does not appear in the sensitivity analysis. The maximum variation of calculated energy requirements is marked in bold. It highlights the fact that air temperature is the critical parameter affecting the energy balance of wintering alcids. However, it is also important to note that plumage depth is the second most important parameter.

wet food day⁻¹ in September to 577 g wet food day⁻¹ in March), with a sharp increase between November and December (from 487 to 705 g wet food day⁻¹). After this sharp increase food requirements decrease between December and January (from 705 to 518 g wet food day⁻¹) (Fig. 2). Note that differences between energy and food requirements at the different locations are due to differences in the calorific value of the preferred diet (Table 3). For instance, guillemots off Newfoundland progressively shift from a fish to a crustacean diet across the winter (Elliot et al., 1990; Rowe et al., 2000), which explains why food requirements remain more or less constant over this period. Off Greenland, a similar shift occurs for guillemots (Falk and Durinck, 1993). However, in December and February, birds primarily consume Arctic cod, whereas they mostly eat capelin during other months (Falk and Durinck, 1993). Cod are energetically less profitable than capelin (essentially because of a lower lipid content; see Table 3), which results in an increase in food requirements for these 2 months.

Sensitivity analysis

For the sake of simplicity, the results of the sensitivity analysis are only presented for little auks and Brünnich's guillemots wintering off southwest Greenland (Table 4). The results and the most important factors influencing the individual daily energy demand are nonetheless identical at the two sites (Greenland and Newfoundland). Taking into account the variability of single input parameters, the sensitivity analysis shows that air temperature is a key factor influencing daily energy requirements. Plumage depth and wind speed also substantially affect energy requirements (Table 4).

DISCUSSION

We used Niche MapperTM to estimate the daily energy expenditure and food requirements of little auks and Brünnich's guillemots wintering in northwest Atlantic waters. As in all bioenergetics studies, even the most elaborate model is incapable of fully grasping nature's complexity. We ran the most refined and extensively field-tested energetic model currently available, and also took great care in compiling accurate input values. Nonetheless, we wish to stress that all results presented here are theoretical in nature, and that the values provided are therefore estimates.

Beyond these limitations, Niche MapperTM is currently the only tool available to accurately study heat exchange mechanisms associated with porous media (fur and feathers), climatic conditions, and their impact on the energy balance of seabirds wintering offshore, where direct metabolic studies are impossible. It therefore appears to be a good complementary method to biotelemetry, especially for small-sized species, which cannot be easily caught and fitted with internal data loggers recording heart rate. Furthermore, our sensitivity analysis supports the robustness of Niche MapperTM, with few parameters critically affecting the predicted energy requirements (Table 4). These are mainly environmental parameters, such as air temperature or wind speed, which can be measured *in situ* or *via* remote sensing. Other important factors are morphological parameters, such as plumage depth, a parameter particular to each species.

The most important outcome of our study is the sharp increase in energy expenditure between November and December, which occurs for both species at both study sites. Similar patterns have been found for great cormorants (*Phalacrocorax carbo*) wintering in Greenland (Grémillet et al., 2005). The end of the year therefore

appears to be a particularly challenging phase of the annual cycle for North Atlantic seabirds, with decreasing air temperatures being the main driving force (Table 4).

In most situations, species confronted with fluctuating environmental conditions maintain an energetic steady state and ensure their survival *via* physiological and/or behavioural plasticity (Komers, 1997; Dawson and O'Connor, 1996). Alcids wintering in the North Atlantic carry very limited body reserves and cannot survive longer than 3–4 days without foraging, even at the best of their body condition (Gaston et al., 1983; Gaston and Jones, 1998). They are therefore bound to increase their energy intake rates substantially in November and December, if they are to survive (as observed in other wintering seabird species) (e.g. Grémillet et al., 2005).

On the other hand, this critical period is characterized by harsh storms (Arctic Climate Impact Assessment, 2004), which are known to have a negative impact on seabird flying and diving performance (Finney et al., 1999). Storms also increase wind-driven water turbidity and affect prey behaviour and distribution (Schreiber, 2001), thus decreasing the birds' predatory efficiency. November and December storms therefore affect seabird foraging performance and their ability to acquire energy at a time of peak energy demand. This critically challenges their energy balance and creates an energetic bottleneck. Our results, which strongly suggest such a bottleneck, might explain the timing of seabird winter wrecks, during which large numbers of seabirds cast ashore and/or are found dead inland (Gaston, 2004). During the past 50 years, major wrecks of little auks and Brünnich's guillemots have more or less always occurred in late November and December in the North Atlantic (Gaston and Jones, 1998; Gaston, 2004). Gaston (Gaston, 2004) explained this timing by the abundance of inexperienced and vulnerable juvenile birds, which is higher in November and December than in late winter. This might well be the case, but we argue that the energetic bottleneck identified in this study is most probably the major determinant of the magnitude and of the timing of winter mortality in adult and juvenile seabirds wintering in the North Atlantic.

The end of the winter (December to March) may also play a crucial role for seabird energetics, with a 4 month plateau of maximum energy expenditure. This plateau stands at an average of 463 kJ day⁻¹ for little auks and 1411 kJ day⁻¹ for Brünnich's guillemots. During the breeding season, when provisioning chicks, different studies have shown that these two species cope with energy expenditures as high as 696 and 1860 kJ day⁻¹, respectively (Ellis and Gabrielsen, 2002). These values are noticeably higher than those predicted by Niche MapperTM for the winter period. However, breeding energy expenditures occur in a favourable energetic context, with mostly good weather conditions and maximum prey abundance [e.g Arnkværn et al. for copepods (Arnkværn et al., 2005)], and they occur for a limited time period only [the nestling period lasts for 28.3 days on average in Greenland (Evans, 1981)]. In contrast, the winter energy requirements predicted in our study occur in a demanding and unpredictable environment, when storms make prey capture challenging for seabirds (Finney et al., 1999). This phase lasts for a third of the annual cycle, causing an enormous total energy demand compared with that of the short breeding period.

Current climate models predict drastic changes in the north Atlantic, with rising air and water temperatures, as well as more frequent winter storms (Arctic Climate Impact Assessment, 2004; Corell, 2006). From this study, we could expect that higher temperatures will have a positive effect upon the energy budget of seabirds wintering in this region, as it would potentially widen the November/December energetic bottleneck. However, indirect effects

of global warming on prey availability and distribution might counterbalance the positive effect of higher temperatures on seabird energetics. More frequent winter storms might also critically perturb seabird foraging conditions, and changing water temperatures are already causing major ecosystem shifts in the North Atlantic (Beaugrand et al., 2002; Sandvik et al., 2005). Therefore, additional energetic studies, combining multi-year climate data and climate change scenarios, as well as data on energetics, behaviour and the distribution of birds and prey stocks are now necessary on larger temporal and spatial scales. From these it might be possible to predict fundamental niches of species in the future and to investigate and foresee the impact of climate change on seabird energetics and distribution during their wintering season (see Kearney et al., 2008) (for a review, see Kearney and Porter, 2009).

Outlook

Our study highlights the relationship that exists between harsh environmental conditions and the energy balance of alcids wintering in the northwest Atlantic. Predicting the existence of an energetic bottleneck in December, it provides important insights into the determinants of winter mass-mortality in these marine top predators.

Furthermore, our work presents and emphasizes the importance of a generic thermodynamic/biophysical/behavioural model to understand energy limitations in wintering marine animals. This algorithm, here applied at the individual level, also appears to be a powerful tool to define energetic constraints on population dynamics, and is of considerable applied interest. Indeed, with the ability to calculate daily energetics and food requirements from simple biotic and abiotic information, Niche MapperTM can be used to estimate the food requirements of warm-blooded marine predators at the population and community level, to predict their impact on economically valuable fish stocks, and to evaluate their capacity to adapt to global change (e.g. overfishing and climate change).

Niche MapperTM can be obtained and used for free in collaboration with Warren Porter (http://www.zoology.wisc.edu/faculty/Por/Por.html) or purchased in its present form by contacting Warren Porter (wpporter@wisc.edu). We are grateful to the Field Museum of Natural History in Chicago and to Paula Holahan from the University of Wisconsin Zoological Museum for their help in examining bird carcasses. This manuscript also greatly benefited from the critical comments made by A. Harding, H. Sandvik and M. Enstipp. We also thank Y. Cherel, J. M. Fromentin, I. Chuine and T. Boulinier for useful discussions and comments. J.F. is supported by a grant from the University Louis Pasteur (Strasbourg, France).

REFERENCES

Arctic Climate Impact Assessment (2004). Impacts of a Warming Arctic. Cambridge: Cambridge University Press.

Arens, J. R. and Cooper, S. J. (2005). Seasonal and diurnal variation in metabolism and ventilation in house sparrows *Passer domesticus*. *Condor* 107, 433-444.

Arnkværn, G., Daase, M. and Eiane, K. (2005). Dynamics of coexisting Calanus finmarchicus, Calanus glacialis and Calanus hyperboreus populations in a high-Arctic fiord. Polar Biol. 28, 528-538.

Barbraud, C. and Weimerskirch, H. (2003). Climate and density shape population dynamics of a marine top predator. Proc. Biol. Sci. 270, 2111-2116.

Beaugrand, G., Reid, P. C., Ibanez, F., Lindley, J. A. and Edwards, M. (2002). Reorganization of North Atlantic marine copepod biodiversity and climate. *Science* **296**, 1692-1694.

Birkhead, T. R. and Nettleship, D. N. (1981). Reproductive-biology of thick-billed murres (*Uria lomvia*): an inter-colony comparison. *Auk* 98, 258-269.

Boertmann, D., Lyngs, P., Merkel, F. R. and Mosbech, A. (2004). The significance of Southwest Greenland as winter quarters for seabirds. *Bird Conserv. Int.* 14, 87-112.

Brooke Mde, L. (2004). The food consumption of the world's seabirds. *Proc. Biol. Sci.* 271, S246-S248.

Brown, R. G. B. (1985). The atlantic alcidae at sea. In *The Atlantic Alcidae: The Evolution, Distribution And Biology of the Auks Inhabiting the Atlantic Ocean and Adjacent Water Areas* (ed. D. N. Nettleship and T. R. Birkhead), pp. 384-426. London: Academic Press.

Cheng, H. L. M. and Plewes, D. B. (2002). Tissue thermal conductivity by magnetic resonance thermometry and focused ultrasound heating. *J. Magn. Reson. Imaging* 16, 598-609.

Corell, R. W. (2006). Challenges of climate change: an Arctic perspective. Ambio 35, 148-152.

- Croll, D. A., Gaston, A. J. and Noble, D. G. (1991). Adaptive loss of mass in thick-billed murres. Condor 93, 496-502.
- Daunt, F., Afanasyev, V., Silk, J. R. D. and Wanless, S. (2006). Extrinsic and intrinsic determinants of winter foraging and breeding phenology in a temperate seabird. *Behav. Ecol. Sociobiol.* 59, 381-388.
- Dawson, W. R. and O'Connor, T. P. (1996). Energetic features of avian thermoregulatory responses. In Avian Energetics and Nutritional Ecology (ed. C. Carey), pp. 85-123. New York: Chapman & Hall.
- Dijkstra, C., Bult, A., Bijlsma, S., Daan, S., Meijer, T. and Zijlstra, M. (1990). Brood size manipulations in the kestrel (*Falco Tinnunculus*): effects on offspring and parent survival. J. Anim. Ecol. **59**, 269-285.
- Duffy, D. C. and Jackson, S. (1986). Diet studies of seabirds: a review of methods. Waterbirds 9, 1-17.
- Egevang, C., Boertmann, D., Mosbech, A. and Tamstorf, M. P. (2003). Estimating colony area and population size of little auks *Alle alle* at Northumberland Island using aerial images. *Polar Biol.* 26, 8-13.
- Elliot, R. D., Ryan, P. C. and Lidster, W. W. (1990). The winter diet of thick-billed murres in coastal Newfoundland waters. Stud. Avian Biol. 14, 125-138.
- Elliott, K. H. and Gaston, A. J. (2005). Flight speeds of two seabirds: a test of Norberg's hypothesis. *Ibis* 147, 783-789.
- Ellis, H. I. and Gabrielsen, G. W. (2002). Energetics in free-ranging seabirds. In Biology of Marine Birds (ed. E. A. Schreiber and J. Burger), pp. 359-407. Boca Raton, FL: CRC Press.
- Evans, P. G. H. (1981). Ecology and behaviour of the Little Auk Alle alle in west Greenland. Ibis 123, 1-18.
- Falk, K. and Durinck, J. (1993). The winter diet of thick-billed murres, *Uria lomvia*, in western Greenland, 1988-1989. *Can. J. Zool.* 71, 264-272.
- Falk, K., Benvenuti, S., Dall'Antonia, L., Kampp, K. and Ribolini, A. (2000). Time allocation and foraging behaviour of chick-rearing Brünnich's Guillemots Uria Iomvia in high-arctic Greenland. *Ibis* 142, 82-92.
- Falk, K., Benvenuti, S., Dall'Antonia, L., Gilchrist, G. and Kampp, K. (2002).
 Foraging behaviour of thick-billed murres breeding in different sectors of the North Water polynya: an inter-colony comparison. *Mar. Ecol. Prog. Ser.* 231, 293-302.
- Finney, S. K., Wanless, S. and Harris, M. P. (1999). The effect of weather conditions on the feeding behaviour of a diving bird, the Common Guillemot *Uria aalge. J. Avian Biol.* 30, 23-30.
- Furness, R. W. (1978). Energy-requirements of seabird communities: bioenergetics model. J. Anim. Ecol. 47, 39-53.
- Furness, R. W. (1990). A preliminary assessment of the quantities of Shetland sandeels taken by seabirds, seals, predatory fish and the industrial fishery in 1981-83. *Ibis* 132, 205-217.
- Gabrielsen, G. W., Mehlum, F. and Karlsen, H. E. (1988). Thermoregulation in 4 species of Arctic seabirds. J. Comp. Physiol. B 157, 703-708.
- Gabrielsen, G. W., Taylor, J. R. E., Konarzewski, M. and Mehlum, F. (1991). Field and laboratory metabolism and thermoregulation in Dovekies (*Alle alle*). Auk 108, 71-78.
- Gaston, A. J. (2004). Seabirds: A Natural History. London: Yale University Press.
 Gaston, A. J. and Jones, I. L. (1998). Bird Families of the World: The Auks. Oxford:
 Oxford University Press.
- Gaston, A. J., Goudie, R. I., Noble, D. G. and MacFarlane, A. (1983). Observations on turr hunting in Newfoundland: age, body composition and diet of Thick-billed Murres (*Uria lomvia*) and proportions of other birds killed off Newfoundland in winter. Can. J. Zool. 61, 2465-2475.
- Gjerdrum, C., Vallee, A. M. J., St Clair, C. C., Bertram, D. F., Ryder, J. L. and Blackburn, G. S. (2003). Tufted puffin reproduction reveals ocean climate variability. *Proc. Natl. Acad. Sci. USA* 100, 9377-9382.
- Golet, G. H., Irons, D. B. and Estes, J. A. (1998). Survival costs of chick rearing in black-legged kittiwakes. *J. Anim. Ecol.* **67**, 827-841.
- Golet, G. H., Irons, D. B. and Costa, D. P. (2000). Energy costs of chick rearing in Black-legged Kittiwakes (*Rissa tridactyla*). Can. J. Zool. **78**, 982-991.
- Green, J. A., Boyd, I. L., Woakes, A. J., Warren, N. L. and Butler, P. J. (2009). Evaluating the prudence of parents: daily energy expenditure throughout the annual cycle of a free-ranging bird. *J. Avian Biol.* (in press).
- Grémillet, D., Dey, R., Wanless, S., Harris, M. P. and Regel, J. (1996). Determining food intake by great Cormorants and European shags with electronic balances. J. Field Ornithol. 67, 637-648.
- Grémillet, D., Wright, G., Lauder, A., Carss, D. N. and Wanless, S. (2003). Modelling the daily food requirements of wintering great cormorants: a bioenergetics tool for wildlife management. J. Appl. Ecol. 40, 266-277.
- Grémillet, D., Kuntz, G., Woakes, Á. J., Gilbert, C., Robin, J. P., Le Maho, Y. and Butler, P. (2005). Year-round recording of behavioural and physiological parameters reveal the survival strategy of a poorly insulated diving endotherm during the Arctic winter. J. Exp. Biol. 208, 4231-4241.
- Grosbois, V. and Thompson, P. M. (2005). North Atlantic climate variation influences survival in adult fulmars. Oikos 109, 273-290.
- Hainsworth, F. R. (1981). Energy regulation in hummingbirds. Am. Sci. 69, 420-429.
 Harding, A. M. A., Egevang, C., Walkusz, W., Merkel, F., Blanc, S. and Grémillet,
 D. (2009). Estimating prey capture rates of a planktivorous seabird, the little auk
 (Alle alle), using diet, diving behaviour, and energy consumption. Polar Biol. (doi: 10.1007/s00300-009-0581-x).
- Hobbs, N. T. (1989). Linking energy balance to survival in mule deer: development and test of a simulation model. Wildl. Monogr. 101, 1-39.
- Isaksen, K. and Gavrilo, M. (2000). Little auk Alle alle. In The Status of Marine Birds Breeding in the Barents Sea Region (ed. T. Anker-Nilssen, V. Bakken, H. Strøm, A. N. Golovkin, V. V. Bianki and I. P. Tatarinkova), pp. 131-136. Rapport No 113. Oslo: Norsk Polarinstitutt.
- Kampp, K., Falk, K. and Pedersen, C. E. (2000). Breeding density and population of little auks (*Alle alle*) in a Northwest Greenland colony. *Polar Biol.* 23, 517-521.

- Karnovsky, N. J. and Hunt, G. L. (2002). Estimation of carbon flux to dovekies (Alle alle) in the North Water. Deep Sea Res. Part II Top. Stud. Oceanogr. 49, 5117-5130.
- Kearney, M. and Porter, W. P. (2004). Mapping the fundamental niche: physiology, climate, and the distribution of a nocturnal lizard. *Ecology* 85, 3119-3131.
- Kearney, M. and Porter, W. P. (2009). Mechanistic niche modelling: combining physiological and spatial data to predict species' ranges. Ecol. Lett. 12, 334-350.
- Kearney, M., Phillips, B. L., Tracy, C. R., Christian, K. A., Betts, G. and Porter, W. P. (2008). Modelling species distributions without using species distributions: the cane toad in Australia under current and future climates. *Ecography* 31, 423-434.
- Kearney, M., Porter, W. P., Williams, C., Ritchie, S. and Hoffmann, A. A. (2009). Integrating biophysical models and evolutionary theory to predict climatic impacts on species' ranges: the dengue mosquito Aedes aegypti in Australia. Funct. Ecol. 23, 528-538
- Komers, P. E. (1997). Behavioural plasticity in variable environments. Can. J. Zool. 75, 161-169.
- Lawson, J. W., Magalhaes, A. M. and Miller, E. H. (1998). Important prey species of marine vertebrate predators in the northwest Atlantic: proximate composition and energy density. *Mar. Ecol. Prog. Ser.* 164, 13-20.
- Mitchell, N. J., Kearney, M. R., Nelson, N. J. and Porter, W. P. (2008). Predicting the fate of a living fossil: how will global warming affect embryonic development, sex determination and hatching phenology in tuatara? *Proc. Biol. Sci.* 275, 2185-2193.
- Møller, A. P., Flensted-Jensen, E. and Mardal, W. (2006). Dispersal and climate change: a case study of the Arctic tern Sterna paradisaea. Glob. Chang. Biol. 12, 2005-2013.
- Mori, Y., Takahashi, A., Mehlum, F. and Watanuki, Y. (2002). An application of optimal diving models to diving behaviour of Brüppich's quillemots. *Anim Behav.* **64**, 739-745.
- diving models to diving behaviour of Brünnich's guillemots. *Anim. Behav.* **64**, 739-745. **Mysterud, A., Stenseth, N. C., Yoccoz, N. G., Langvatn, R. and Steinheim, G.** (2001). Nonlinear effects of large-scale climatic variability on wild and domestic herbivores. *Nature* **410**, 1096-1099.
- Natori, Y. and Porter, W. P. (2007). Model of Japanese serow (Capricomis crispus) energetics predicts distribution on Honshu, Japan. *Ecol. Appl.* 17, 1441-1459.
- Nettleship, D. N. and Birkhead, T. R. (1985). The Atlantic Alcidae: The Evolution, Distribution and Biology of the Auks Inhabiting the Atlantic Ocean and Adjacent Water Areas. London: Academic Press.
- Pennycuick, C. J. (1989). Bird Flight Performance: A Practical Calculation Manual. Oxford: Oxford University Press.
- Percy, J. A. and Fife, F. J. (1981). The biochemical-composition and energy content of Arctic marine macrozooplankton. *Arctic* 34, 307-313.
- Porter, W. P. and Gates, D. M. (1969). Thermodynamic equilibria of animals with environment. *Ecol. Monogr.* 39, 227-244.
- Porter, W. P. and Mitchell, J. W. (2006). Method and System for Calculating The Spatial-Temporal Effects of Climate and Other Environmental Conditions on Animals. http://www.patentstorm.us/patents/7155377-fulltext.html (ed. U.P Office). Wisconsin Alumni Research Foundation. USA.
- Porter, W. P., Budaraju, S., Stewart, W. E. and Ramankutty, N. (2000). Calculating climate effects on birds and mammals: impacts on biodiversity, conservation, population parameters, and global community structure. Am. Zool. 40, 597-630.
- Porter, W. P., Vakharia, N., Klousie, W. D. and Duffy, D. (2006). Po'ouli landscape bioinformatics models predict energetics, behavior, diets, and distribution on Maui. *Integr. Comp. Biol.* 46, 1143-1158.
- Rey, A. R., Trathan, P., Putz, K. and Schiavini, A. (2007). Effect of oceanographic conditions on the winter movements of rockhopper penguins Eudyptes chrysocome chrysocome from Staten Island, Argentina. *Mar. Ecol. Prog. Ser.* 330, 285-295.
- Rowe, S., Jones, I. L., Chardine, J. W., Elliot, R. D. and Veitch, B. G. (2000). Recent changes in the winter diet of murres (*Uria spp.*) in coastal Newfoundland waters. *Can. J. Zool.* **78**, 495-500.
- Sandvik, H., Erikstad, K. E., Barrett, R. T. and Yoccoz, N. G. (2005). The effect of climate on adult survival in five species of North Atlantic seabirds. *J. Anim. Ecol.* 74, 817-831
- Schmid-Hempel, P. and Wolf, T. (1988). Foraging effort and life span of workers in a social insect. *J. Anim. Ecol.* **57**, 509-522.
- Schreiber, E. A. (2001). Climate and weather effects on seabirds. In *Biology of Marine Birds* (ed. E. A. Schreiber and J. Burger), pp. 179-207. Boca Raton, FL: CRC Press.
- Speakman, J. R. and Racey, P. A. (1989). Hivernal ecology of the pipistrelle bat: energy expenditure, water requirements and mass loss, implications for survival and the function of winter emergence flights. J. Anim. Ecol. 58, 797-813.
- Stempniewicz, L. (2001). Little Auk *Alle alle. BWP Update* 3, 175-201.
- Stenseth, N. C., Mysterud, A., Ottersen, G., Hurrell, J. W., Chan, K. S. and Lima, M. (2002). Ecological effects of climate fluctuations. *Science* **297**, 1292-1296.
- Takahashi, A., Matsumoto, K., Hunt, G. L., Shultz, M. T., Kitaysky, A. S., Sato, K., Ilda, K. and Watanuki, Y. (2008). Thick-billed murres use different diving behaviors in mixed and stratified waters. *Deep Sea Res. Part II Top. Stud. Oceanogr.* 55, 1837-1845.
- Tracy, C. R., Welch, W. R. and Porter, W. P. (1980). Properties of Air and a Manual for Use In Biophysical Ecology. 3rd Edition. Technical manual. U.W. Laboratory for Biophysical Ecology, p. 41.
- Welch, W. R. (1980). Evaporative water loss from endotherms in thermally and hygrically complex environments: an empirical approach for interspecific comparisons. J. Comp. Physiol. B 139, 135-143.
- Wiens, J. A. and Scott, J. M. (1975). Model estimation of energy flow in Oregon coastal seabird populations. Condor 77, 439-452.
- Wilson, R. P., Putz, K., Grémillet, D., Culik, B. M., Kierspel, M., Regel, J., Bost, C. A., Lage, J. and Cooper, J. (1995). Reliability of stomach temperature-changes in determining feeding characteristics of seabirds. J. Exp. Biol. 198, 1115-1135.
- Wilson, R. P., White, C. R., Quintana, F., Halsey, L. G., Liebsch, N., Martin, G. R. and Butler, P. J. (2006). Moving towards acceleration for estimates of activity-specific metabolic rate in free-living animals: the case of the cormorant. *J. Anim. Ecol.* 75, 1081-1090.