

A Matrix model for plane partitions and TASEP Bertrand Eynard

▶ To cite this version:

Bertrand Eynard. A Matrix model for plane partitions and TASEP. 2009. hal-00381019v2

HAL Id: hal-00381019 https://hal.science/hal-00381019v2

Preprint submitted on 22 Jun 2009 (v2), last revised 24 Jun 2009 (v3)

HAL is a multi-disciplinary open access archive for the deposit and dissemination of scientific research documents, whether they are published or not. The documents may come from teaching and research institutions in France or abroad, or from public or private research centers.

L'archive ouverte pluridisciplinaire **HAL**, est destinée au dépôt et à la diffusion de documents scientifiques de niveau recherche, publiés ou non, émanant des établissements d'enseignement et de recherche français ou étrangers, des laboratoires publics ou privés.

A matrix model for plane partitions and TASEP

B. Evnard¹

Institut de Physique Théorique de Saclay, F-91191 Gif-sur-Yvette Cedex, France.

Abstract

We construct a matrix model equivalent (exactly, not asymptotically), to the random plane partition model, with almost arbitrary boundary conditions. Equivalently, it is also a random matrix model for a TASEP with arbitrary boundary conditions. Using the known solution of matrix models, this method allows to find the large size asymptotic expansion of plane partitions, to ALL orders. It also allows to describe several universal regimes. On the algebraic geometry point of view, this gives the Gromov-Witten invariants of \mathbb{C}^3 with branes, i.e. the topological vertex, in terms of the symplectic invariants of the mirror's spectral curve.

1 Introduction

The statistical physics problem of counting plane partition configurations of some domain, as well as its various equivalent formulations, has become a very active and fascinating area of mathematical physics in the past years, culminating with Okounkov's renowned work. Beyond a beautiful combinatorics problem, it has also many indirect applications, like TASEP, i.e. the simplest model of out of equilibrium statistical physics, and algebraic geometry, as it plays a key role in the computation of Gromov-Witten invariants of some toric Calabi-Yau 3-folds, through the topological vertex method [3].

The works of Okounkov, Kenyon and Sheffield [48], have brought immense progress, in the understanding of large size asymptotics behaviors of plane partitions. It was

¹ E-mail: bertrand.evnard@cea.fr

observed, that in many universal regimes, the statistical properties of large plane partitions, is very similar to that of matrix models, and many works have taken advantage of that similarity.

Here, in this article, we show that there is not only a "similarity" between plane partitions countings and matrix models, in fact we show that plane partitions IS a matrix model, even for finite size. As a consequence, we may use all the machinery developped for solving matrix models, and we are able to compute all orders corrections to the large size asymptotics.

Our matrix model, is a multimatrix model, with non-polynomial potentials. It may look very complicated at first sight, and its spectral curve may look rather complicated too. However, the solution of matrix models is expressed in terms of symplectic invariants, and up to a symplectic transformation (which does not change the symplectic invariants), our complicated matrix model's spectral curve, is equivalent to the Harnack curve of Kenyon-Okounkov-Sheffield [48].

Moreover, our formulation allows to use the full toolbox of matrix models technology. For instance the method of orthogonal polynomials gives determinantal formulae for correlation functions, the integrable structure, Riemann-Hilbert problem, and much more. And the loop equations method allows to compute the large size expansion order by order [54, 53].

1.1 Main results of this article

Our main result is the theorem 3.1:

Theorem 3.1: The TASEP-plane partitions-tilings generating function, can be written as a matrix integral. (a more precise result is written in theorem 3.1). This identification is exact, it is not asymptotic.

An immediate consequence is obviously:

Corollary: All asymptotic limits of TASEP-plane partitions-tilings, are random matrix limit laws.

(but it remains to classify all possible random matrix limit laws).

Also, since our matrix model is a chain of matrices, classical results of matrix models apply:

Corollary: The matrix model is integrable, the generating function is a Tau-function, and for instance correlation functions are given by determinantal formulae of Janossi densities type [31].

We would like also to emphasize that our "TASEP \leftrightarrow matrix model" identification works for very general cases, with almost any possible boundary conditions, we can

also give weights to points of the domain to be tiled, some points can be forbidden (defects), or obliged, or just have an arbitrary weight.

The second part of our paper, starting at section 4, consists in "solving" the matrix model. We do it explicitly only for some not too complicated boundary conditions. We recover the Harnack curves of Kenyon-Okounkov-Sheffield.

We discuss many examples in sections 7 and after, and in particular we apply our method to the enumeration of TSSCPP's in section 8.

Contents

1	Intr	roduction	1					
	1.1	Main results of this article	2					
2	Son	ome statistical physics models						
	2.1	Plane partitions	6					
		2.1.1 Remark: semi-standard tableaux	7					
	2.2	T.A.S.E.P	8					
		2.2.1 Summary plane partition and TASEP	Ö					
		2.2.2 Height function and density	10					
	2.3	Lozenge tilings	11					
		2.3.1 Defects	12					
		2.3.2 Domain at time t	13					
		2.3.3 Filling fractions	14					
	2.4	Partition function	15					
	2.5	Applications	16					
3	Mat	atrix model 17						
	3.1	The multi-matrix model	19					
		3.1.1 Diagonalization	21					
	3.2	Relation between the matrix model and the TASEP model	22					
		3.2.1 Integrals over Lagrange multipliers	22					
	3.3	Determinantal formulae	24					
4	Mat	trix model's topological expansion	24					
	4.1	Generalities about the expansion of matrix integrals	24					
	4.2	Spectral curve of the TASEP matrix model	26					
	4.3	Symplectic invariants and topological expansion	28					
	-	4 3 1 Arctic circle	28					

	4.4	Reduc	ed matrix model							
5	Liquid region 32									
	5.1	Interp	olation to real times							
	5.2	Densit	ties of particles							
	5.3	The E	Invelope of the liquid region							
		5.3.1	Tangency							
		5.3.2	Local Convexity							
		5.3.3	Cusps							
		5.3.4	Genus and holes							
6	Asymptotic regimes 39									
	6.1	Classic	cal case q=1, and large size asymptotics							
		6.1.1	The spectral curve							
		6.1.2	Rescaling							
		6.1.3	Singularities							
		6.1.4	The large size limit: Harnack curve							
		6.1.5	Recipe for an algebraic spectral curve							
		6.1.6	Envelope of the liquid region							
		6.1.7	Large size Asymptotic expansion							
	6.2	Quant	um case							
	6.3	Case q	$q^T \sim O(1) \dots \dots$							
		6.3.1	Equation of the spectral curve							
		6.3.2	Recipe for an algebraic spectral curve							
		6.3.3	Envelope							
		6.3.4	Small $\ln q$ Asymptotic expansion							
	6.4	Micros	scopic asymptotics							
		6.4.1	Zoom near a point							
		6.4.2	Airy kernel near regular boundaries of the liquid region 52							
		6.4.3	Pearcey kernel near cusps							
		6.4.4	Critical points							
		6.4.5	Other local behaviors							
		6.4.6	Arbitrary local behaviors							
7	Examples 54									
	7.1	The h	exagon							
		7.1.1	The classical hexagon $q = 1 \dots \dots$							
		7.1.2	The quantum hexagon $q \neq 1$							

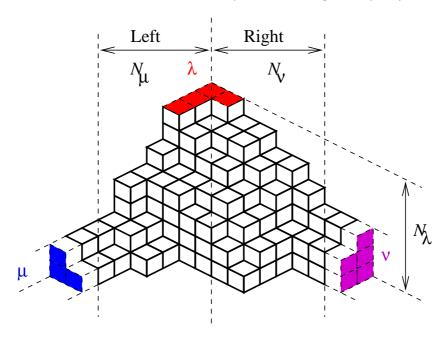
	7.2	The cardiod	58
	7.3	The trapezoid	60
	7.4	The Plancherel law	62
		7.4.1 The classical Plancherel law $q = 1 \dots \dots \dots \dots$	64
8	Obl	iged places and TSSCPPs	64
	8.1	Obliged places	65
	8.2	TSSCPP	66
		8.2.1 The matrix model	67
		8.2.2 Examples	68
		8.2.3 The spectral curve	68
		8.2.4 Fixed position at time t=0	69
9	App	olication to topological strings	69
10	Con	clusion	69
\mathbf{A}	Gan	nma-function and q-product	70
		Gamma-function	70
		q-product	71
В	Intr	oduction to symplectic invariants	72
	B.1	Definition of symplectic invariants	72
	B.2	Symplectic invariants of genus zero spectral curves	73
	B.3	Examples of spectral curves and their symplectic invariants	74
	B.4	Some properties of symplectic invariants	74
\mathbf{C}	Solu	ation of matrix models	76
	C.1	Generalities on the solution of matrix models	76
	C.2	Generalities about loop equations	77
	C.3	Spectral curve of the chain of matrices	78
	C.4	General case	78
		C.4.1 Topological expansion	80
		C42 Densities and correlation functions	20

2 Some statistical physics models

2.1 Plane partitions

Consider 3 integers $N_{\lambda}, N_{\mu}, N_{\nu}$, and 3 partitions λ, μ, ν , for example:

A plane partition π with boundaries λ, μ, ν , and of size $N_{\lambda}, N_{\mu}, N_{\nu}$, is a piling of cubic boxes in the corner of a room, with boundary conditions given by λ, μ, ν , for example:



 N_{λ} is the height of the plane-partition (height of the cubic boxes piling), N_{μ} (resp. N_{ν}) is the extension towards left (resp. right), so that beyond N_{μ} (resp. N_{ν}), the section is frozen to μ (resp. ν).

The partition function we would like to compute is:

$$Z_{N_{\lambda},N_{\mu},N_{\nu}}(q;\lambda,\mu,\nu) = \sum_{\pi,\,\partial\pi = (\lambda,\mu,\nu)} q^{|\pi|}$$
(2-2)

where $|\pi|$ is the number of boxes, i.e. the volume, it is called the "weight" of π .

This partition function is the so-called "topological vertex" in topological string theories [3], it is the building block to compute Gromov-Witten invariants of all toric Calabi-Yau 3-folds [7, 14, 3, 52, 56, 57, 61, 62, 67, 55].

From the combinatorics point of view, it is the generating function for counting plane partitions with given boundaries and weighted by their volume. From the statistical physics point of view, it can be viewed as a model for a growing 3-dimensional crystal in the corner of a room. All those topics have remained important research areas in physics and mathematics, and it would be difficult to summarize all what has been done. Let us mention that Kasteleyn [44, 45] found an explicit expression for the partition function of a domino-tiling, which can be rephrased as plane partition, and since then, the subject has been studied a lot, see for example [16, 47, 23].

2.1.1 Remark: semi-standard tableaux

If we slice our plane partition π at all integer times (time = horizontal coordinate) $t = -N_{\mu}, \ldots, N_{\nu}$, at each time the slice is a 2-dimensional partition $\lambda(t)$.

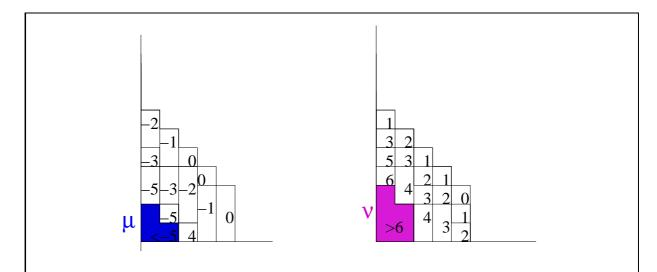


Figure 1: A plane partition is equivalent to the data of two semi-standard Young tableaux of the same shape $\lambda(0)$. Each of these two tableaux, is the superposition of growing (or decreasing) partitions $\lambda(t)$.

It is then clear that partitions $\lambda(t)$ are growing from $t = -N_{\mu}$ to 0, and then decreasing from t = 0 to N_{ν} :

$$\forall t < 0, \quad \lambda(t) \prec \lambda(t+1) \qquad , \qquad \forall t > 0, \quad \lambda(t) \prec \lambda(t-1)$$
 (2-3)

where \prec is the partial ordering of partitions ($\lambda \prec \mu$ means that λ can be obtained from μ by removing boxes). Since we have $\mu \prec \lambda(-N_{\mu}) \prec \ldots \lambda(t-1) \prec \lambda(t) \prec \ldots \prec \lambda(1) \prec \lambda(0)$, we may draw all $\lambda(t)$ with $t \leq 0$ inside the Ferrer diagram of $\lambda(0)$, and we write in each box, the time t at which the box appears for the first time. We do the same for $t \geq 0$, and we have two semi-standard tableaux with the same shape $\lambda(0)$. A semi-standard tableau is a Ferrer diagram with integer entries decreasing along columns, and strictly decreasing along rows. See fig.1.

When $\lambda = \mu = \nu = \emptyset$, and $N_{\lambda} = N_{\mu} = N_{\nu} = \infty$, the statistics of the partition $\lambda(0)$ is the sum over all pairs of semi-standard tableaux of shape $\lambda(0)$, i.e. it is the Plancherel measure [64, 65, 69]:

$$\mathcal{P}(\lambda) = \left(\frac{\dim(\lambda)}{|\lambda|!}\right)^2 = \frac{1}{(|\lambda|!)^2} \left(\#(\text{semi} - \text{standard tableaux of shape } \lambda)\right)^2 \tag{2-4}$$

We shall study this limit in section 7.4.

2.2 T.A.S.E.P.

T.A.S.E.P. means "totally asymmetric exclusion process" [51], it is the simplest model of statistical physics out of equilibrium, it has focused considerable amounts of works [18, 19, 63, 35, 36, 38], and it is still intensively studied. It is a model of self avoiding particles which can either stay at their place, or jump 1 step forward, provided that the next space is unoccupied. In the dynamics we shall be considering here, time is discrete, and at each unit of time, several particles can jump.

It is well known that plane partitions can be rephrased in terms of T.A.S.E.P. [64, 65, 69, 68, 43, 6, 5, 2], let us re-explain it here.

Let us draw in red the N_{λ} non-intersecting lines going through tiles and : The tiles correspond to upright lines with slope +1/2, and the tiles correspond to downright lines with slope -1/2. The intersection of those red lines with integer time lines $t = -N_{\mu}, \ldots, N_{\nu}$ are interpreted as positions of some particles $h_i(t)$ (h = 0 is at the top). See figure 2.

Therefore, a plane partition π , can also be described as the data of $1 + N_{\mu} + N_{\nu}$ sets of N_{λ} variables:

$$h_i(t)$$
 , $t \in \{-N_{\mu}, \dots, N_{\nu}\}$, $i = 1, \dots, N_{\lambda}$ (2-5)

such that for every integer $t \in \{-N_{\mu}, \dots, N_{\nu}\}$, the $h_i(t) - \frac{1}{2}|t|$ are non-negative ordered integers:

$$h_i(t) - \frac{1}{2}|t| \in \mathbb{N}$$
 , $h_1(t) > h_2(t) > h_3(t) > \dots > h_{N_{\lambda}}(t) \ge \frac{1}{2}|t| + r_t(\lambda)$ (2-6)

where $r_t(\lambda)$ is the profile function of the partition λ .

At time $t=-N_{\mu}$ and time $t=N_{\nu}$ we have:

$$h_i(-N_\mu) = \mu_i - i + N_\lambda + \frac{1}{2}N_\mu$$
 , $h_i(N_\nu) = \nu_i - i + N_\lambda + \frac{1}{2}N_\nu$ (2-7)

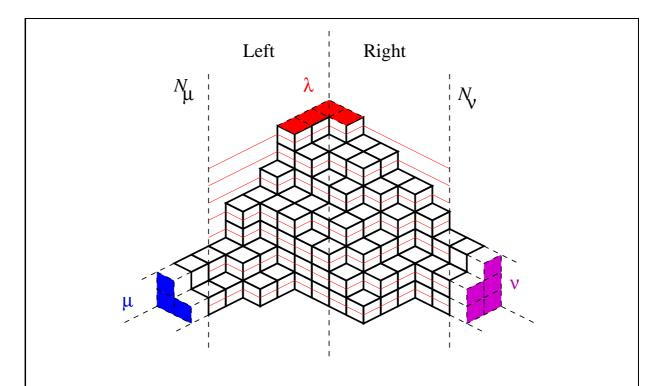


Figure 2: The level lines, go only through upright or downright tiles, they form N_{λ} non-intersecting lines whose slopes are piecewise $\pm \frac{1}{2}$.

and at each time t, we have a partition $\lambda(t) = (\lambda_1(t) \ge \lambda_2(t) \ge \ldots \ge \lambda_{N_{\lambda}}(t))$:

$$\lambda_i(t) = h_i(t) + i - N_\lambda - \frac{1}{2}|t|$$
 (2-8)

we thus have $\lambda(-N_{\mu}) = \mu$ and $\lambda(+N_{\nu}) = \nu$.

Moreover we have:

$$\forall t$$
 , $h_i(t) - h_i(t+1) = \pm 1/2$ (2-9)

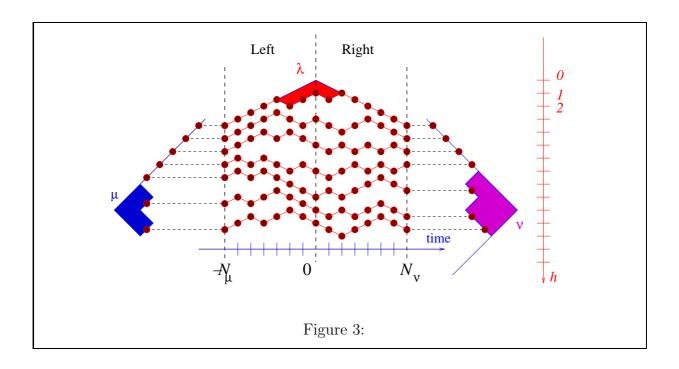
This is a T.A.S.E.P. process:

• there are N particles at positions $h_i(t)$, and at each unit of time, they jump by $\pm \frac{1}{2}$, and they can never occupy the same position (in the usual formulation of TASEP, particles jump by 0 or 1, and here we have tilted the picture so that they jump by $\pm 1/2$, which is clearly the same thing up to $h_i(t) \to h_i(t) + t/2$).

2.2.1 Summary plane partition and TASEP

A plane partition π with boundaries λ, μ, ν , and of size $N_{\lambda}, N_{\mu}, N_{\nu}$, is equivalent to $h_i(t), i = 1, \dots, N_{\lambda}, t = -N_{\mu}, \dots, N_{\nu}$, such that:

•
$$h_i(t) - h_i(t+1) = \pm 1/2$$



•
$$h_1(t) > h_2(t) > h_3(t) > \dots > h_{N_{\lambda}}(t) \ge \frac{1}{2}|t| + r_t(\lambda)$$

• $h_i(-N_{\mu}) = \mu_i - i + N_{\lambda} + \frac{1}{2}N_{\mu}$
• $h_i(N_{\nu}) = \nu_i - i + N_{\lambda} + \frac{1}{2}N_{\nu}$ (2-10)

The total numer of boxes in the partition is:

$$|\pi| = \sum_{i,t} h_i(t) - \frac{N_\lambda}{2} (N_\lambda + N_\mu + N_\nu)$$
 (2-11)

2.2.2 Height function and density

There is a relationship between the height function of the pile of cubes, and the density of h_i 's. Define the density at time t as the Dirac-comb distribution:

$$\rho(h,t) = \frac{1}{N_{\lambda}} \sum_{i=1}^{N_{\lambda}} \delta(h - h_i(t)). \tag{2-12}$$

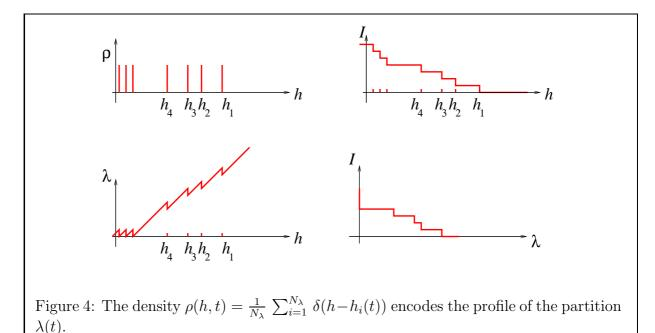
The profile of the partition at time t is recovered from the integral of ρ as follows. Define the integrated density:

$$I(h,t) = N_{\lambda} + N_{\lambda} \int_{h}^{\frac{1}{2}|t|} \rho(h',t) \, dh', \tag{2-13}$$

I(h,t) computes the index i such that $h(x,t)=h_i$. Then, define the function

$$\lambda(h,t) = h - \frac{1}{2}|t| + I(h,t) - N_{\lambda}.$$
 (2-14)

The plot of $\lambda(h,t)$ against I(h,t) is the shape of the partition is $\lambda(t)$ at time t. See fig.4.



The surface of the pile of cubes in \mathbb{R}^3 is recovered from plotting the partition $\lambda(t)$ at all times, i.e. it is given by:

$$\begin{cases} x_1 = \lambda + \frac{1}{2}(|t| - t) = I - N_{\lambda} + h + \frac{t}{2} \\ x_2 = \lambda + \frac{1}{2}(|t| + t) = I - N_{\lambda} + h - \frac{t}{2} \\ x_3 = I \end{cases}$$
 (2-15)

2.3 Lozenge tilings

Another representation of plane partitions and TASEP, is with lozenge tilings of the rhombus lattice.

The rhombus lattice is a tiling of the plane, with lozenges \diamondsuit , whose centers are at the positions (h,t) such that $h-\frac{t}{2} \in \mathbb{Z}$ and $t \in \mathbb{Z}$, see fig 5.

A plane partition or a TASEP configuration can be represented as $N=N_{\lambda}$ oriented self-avoiding walks in some domain \mathcal{D} of the rhombus tiling of the plane. See figure 6. At a given time, each walker moves to the right $t \to t+1$, and either up $h \to h-\frac{1}{2}$ or down $h \to h+\frac{1}{2}$.

The centers of occupied lozenges are at positions $(h_i(t), t)$, i = 1, ..., N.

The domain \mathcal{D} is the domain which contains all possible paths. \mathcal{D} is a subdomain of the hexagon defined by the following 6 inequalities:

$$t_{\min} < t < t_{\max}$$

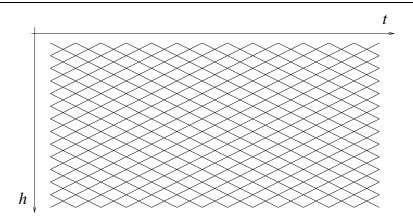


Figure 5: The rhombus lattice is a tiling of the plane, with lozenges whose centers are at the positions (h, t) such that $h - \frac{t}{2} \in \mathbb{Z}$ and $t \in \mathbb{Z}$. Notice that we orient h from top to bottom.

$$h_N(t_{\min}) - \frac{t - t_{\min}}{2} \le h \le h_1(t_{\min}) + \frac{t - t_{\min}}{2}$$
 $h_N(t_{\max}) - \frac{t_{\max} - t}{2} \le h \le h_1(t_{\max}) + \frac{t_{\max} - t}{2}$
 $(2 - 16)$

Indeed, since at each time, and particularly at $t = t_{\min}$ and $t = t_{\max}$, we have $h_N \le h_i \le h_1$, no path starting at some $h_i(t_{\min})$ at $t = t_{\min}$ and ending at some $h_j(t_{\max})$ at $t = t_{\max}$ can go out of this hexagon.

Moreover, the domain \mathcal{D} can be chosen such that some positions are forbidden, in fact we allow \mathcal{D} to be any arbitrary subset of the maximal hexagon.

For example for plane partitions, the positions corresponding to the boundaries λ, μ, ν are forbidden, i.e. \mathcal{D} has holes corresponding to the 3 partitions λ, μ, ν at the boundaries:

- At $t = t_{\min} = -N_{\mu}$, we remove from \mathcal{D} , all lozenges which are not of the form $h_i(\mu)$ for some i.
- At $t = t_{\text{max}} = N_{\nu}$, we remove from \mathcal{D} , all lozenges which are not of the form $h_i(\nu)$ for some i.
 - At every time t we impose $h \ge \frac{|t|}{2} + r_t(\lambda)$. See fig 6.

2.3.1 Defects

It is interresting to generalize our model to include TASEP walks on more general domains, not only limited by 3 boundary partitions. In particular, we may allow defects and holes at almost any place.

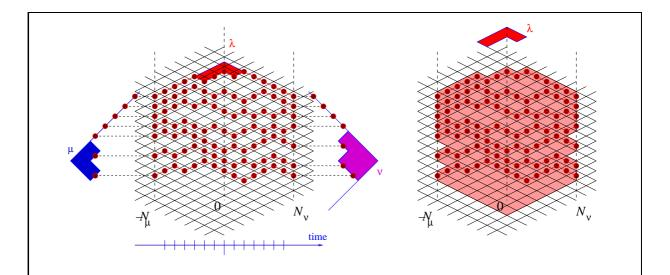


Figure 6: A plane partition configuration, can be represented as N self-avoiding walks in some domain of the rhombus tiling of the plane. The white lozenges are forbidden, they are related to the 3 boundary partitions λ, μ, ν .

Consider a connected compact domain \mathcal{D} in the rhombus lattice, but not necessarily simply connected.

Definitions:

The maximal domain $\operatorname{Max}(\mathcal{D})$ of \mathcal{D} is the intersection of $t_{\min} \leq t \leq t_{\max}$ with $h_N(t_{\max}) + \frac{t - t_{\max}}{2} \leq h \leq h_1(t_{\max}) - \frac{t - t_{\max}}{2}$ (see the dashed region in figure 7 and figure 8).

The defect of \mathcal{D} , is $\overline{\mathcal{D}} = \operatorname{Max}(\mathcal{D}) \setminus \mathcal{D}$. The shadow of $\overline{\mathcal{D}}$, is the domain $\widehat{\overline{\mathcal{D}}} \subset \operatorname{Max}(\mathcal{D})$ which is unaccessible to particles moving in \mathcal{D} , with slopes $\pm \frac{1}{2}$. We have $\overline{\mathcal{D}} \subset \widehat{\overline{\mathcal{D}}}$.

Those notions are illustrated in fig 8.

Definition:

The minimal defect $\overline{\mathcal{D}}_0$ of \mathcal{D} , is the smallest subdomain of $\overline{\mathcal{D}}$, such that:

$$\widehat{\overline{\mathcal{D}}}_0 = \widehat{\overline{\mathcal{D}}} \tag{2-17}$$

2.3.2 Domain at time t

Let us call $\mathcal{D}(t)$, the slice of the domain \mathcal{D} at time t, i.e. the set of allowed positions of particles at time t:

$$\mathcal{D}(t) = \{ h / h - \frac{t}{2} \in \mathbb{Z}, (h, t) \in \mathcal{D} \}$$
 (2-18)

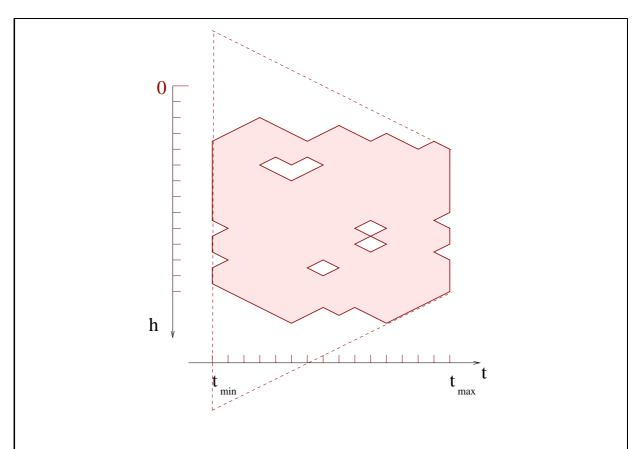


Figure 7: The maximal domain of \mathcal{D} is the region comprised in the dashed line.

Let us call $\overline{\mathcal{D}}(t)$ the slice of $\overline{\mathcal{D}}$ at time t, i.e. the position of holes:

$$\overline{\mathcal{D}}(t) = \{ h / h - \frac{t}{2} \in \mathbb{Z}, \ (h, t) \in \overline{\mathcal{D}} \}$$
 (2-19)

Let us assume that the number of particles N, is such that:

$$\forall t = t_{\min}, \dots, t_{\max} \qquad , \#\mathcal{D}(t) \ge N, \tag{2-20}$$

in other words such that it is indeed possible for N avoiding particles to move in \mathcal{D} .

Remark 2.1 Most often we will choose $N = \#\mathcal{D}(t_{\text{max}})$, i.e. the position of all particles at time t_{max} are fixed. Very often we will also choose the domain such that $N = \#\mathcal{D}(t_{\text{max}}) = \#\mathcal{D}(t_{\text{min}})$, i.e. the position of all particles are also fixed at time t_{min} .

But we emphasize that the method we present here works also without those assumptions.

2.3.3 Filling fractions

In general, the domain at time t, is a union of intervals:

$$\mathcal{D}(t) = \bigcup_{i=1}^{m_t} [a_i(t), b_i(t)].$$
 (2-21)

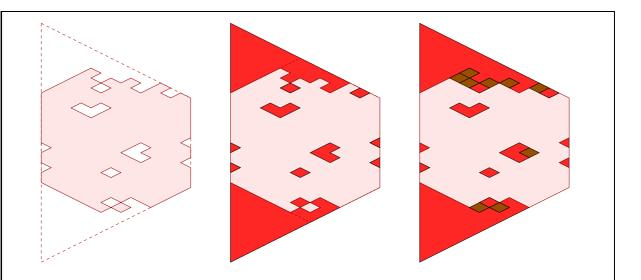


Figure 8: Consider a given domain \mathcal{D} . Its maximal domain $\operatorname{Max}(\mathcal{D})$ is represented with dashed line on the left figure (it is obtained by lines of slopes $\pm \frac{1}{2}$ starting from the extremities of the domain at t_{\max}). In the middle figure we have represented the defect of \mathcal{D} , that is $\overline{\mathcal{D}} = \operatorname{Max}(\mathcal{D}) \setminus \mathcal{D}$ (the red region). In the right figure we have represented the shadow of $\overline{\mathcal{D}}$, that is the domain $\widehat{\overline{\mathcal{D}}} \subset \operatorname{Max}(\mathcal{D})$ which is unaccessible to particles moving in \mathcal{D} , with slopes $\pm \frac{1}{2}$ (the brown+red region), it contains $\overline{\mathcal{D}}$. This means that particles moving in \mathcal{D} can never enter the brown tiles.

If the intervals are disconnected, no particle can jump from one interval to another, and thus the number of particles moving in an interval is constant in time, until intervals join. We may thus fix the number of particles in each interval. Call it $n_i(t)$ = filling fraction of the interval $[a_i, b_i]$ at time t. We have:

$$\sum_{i=1}^{m_t} n_i(t) = N. (2-22)$$

In general, if the domain has k holes, there are k independent filling fractions.

2.4 Partition function

The partition function which we wish to compute is:

$$Z_{N}(\mathcal{D}; q, \alpha, \beta) = \sum_{h_{1}(t) > \dots > h_{N}(t), h_{i}(t) \in \mathcal{D}(t)} q^{\sum_{i, t} h_{i}(t)} \prod_{t' = t_{\min} + \frac{1}{2}}^{t_{\max} - \frac{1}{2}} \alpha(t')^{\#(\mathcal{D})_{(t')}} \beta(t')^{\#(\mathcal{D})_{(t')}}$$
(2-23)

where at each time t we have $h_1(t) > h_2(t) > \ldots > h_N(t)$, and where $h_i(t_{\min})$ and $h_i(t_{\max})$ have fixed values given by two partitions μ and ν (encoded by the boundaries

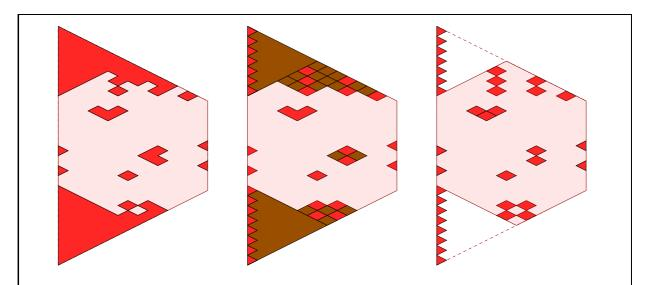


Figure 9: The left figure represents the domain \mathcal{D} and its defect $\overline{\mathcal{D}}$ in red. The right figure represents (in red) the minimal defect $\overline{\mathcal{D}}_0$ of \mathcal{D} . The middle figure shows that both $\overline{\mathcal{D}}$ and $\overline{\mathcal{D}}_0$ have the same shadow (in brown+red).

of
$$\mathcal{D}$$
):

$$h_i(t_{\min}) = h_i(\mu) \qquad , \qquad h_i(t_{\max}) = h_i(\nu) \tag{2-24}$$

We count the configuration with a weight $q^{|\pi|} \propto q^{\sum_{t,i} h_i(t)}$, and with weights $\alpha(t+\frac{1}{2})$ per number of upward jumps \square between time t and t+1, and with weights $\beta(t+\frac{1}{2})$ per number of downward jumps \square between time t and t+1.

It can be rewritten:

$$Z_{N}(\mathcal{D}; q, \alpha, \beta) = \sum_{\substack{h_{1}(t) > \dots > h_{N}(t), h_{i}(t) \in \mathcal{D}(t) \\ \text{I} \\ \text{I} \\ t' = t_{\min} + 1/2}} \prod_{i=1}^{N} \prod_{t=t_{\min}}^{t_{\max}} q^{h_{i}(t)}$$

$$= \prod_{\substack{t' = t_{\min} + 1/2 \\ t' = t_{\min} + 1/2}} \prod_{i=1}^{N} \left[\alpha(t') \delta \left(h_{i}(t' + \frac{1}{2}) - h_{i}(t' - \frac{1}{2}) - \frac{1}{2} \right) + \beta(t') \delta \left(h_{i}(t' + \frac{1}{2}) - h_{i}(t' - \frac{1}{2}) + \frac{1}{2} \right) \right]$$

$$= \sum_{\substack{t' = t_{\min} + 1/2 \\ t' = t_{\min} + 1/2}} \prod_{i=1}^{N} \left[\alpha(t') \delta \left(h_{i}(t' + \frac{1}{2}) - h_{i}(t' - \frac{1}{2}) + \frac{1}{2} \right) \right]$$

$$= \sum_{\substack{t' = t_{\min} + 1/2 \\ t' = t_{\min} + 1/2}} \prod_{i=1}^{N} \left[\alpha(t') \delta \left(h_{i}(t' + \frac{1}{2}) - h_{i}(t' - \frac{1}{2}) + \frac{1}{2} \right) \right]$$

$$= \sum_{\substack{t' = t_{\min} + 1/2 \\ t' = t_{\min} + 1/2}} \prod_{i=1}^{N} \left[\alpha(t') \delta \left(h_{i}(t' + \frac{1}{2}) - h_{i}(t' - \frac{1}{2}) + \frac{1}{2} \right) \right]$$

where here, δ is the Kroenecker's δ -function.

2.5 Applications

• In topological string theory, Gromov Witten invariants of toric Calabi-Yau 3-folds are computed with the topological vertex, which is the following sum of plane partitions

[3, 58]:
$$Z_{\infty}(q, 1, 1; \lambda, \mu, \nu) = \sum_{\pi, \partial \pi = (\lambda, \mu, \nu)} q^{|\pi|}$$
 (2-26)

• When $\lambda = \mu = \nu = \emptyset$, and $N_{\lambda} = N_{\mu} = N_{\nu} = \infty$, and $\alpha = \beta = 1$, this sum is known, it is the Mac-Mahon formula:

$$Z_{\infty}(q,1,1;\emptyset,\emptyset,\emptyset) = \sum_{\pi} q^{|\pi|} = \prod_{k=1}^{\infty} (1-q^k)^{-k} = 1 + q + 3q^2 + 6q^3 + 13q^4 + \dots$$
 (2-27)

• The Razumov-Stroganov conjecture [4, 22] has put forward a problem of combinatorics of totally symmetric sel-complementary plane partitions (TSSCPP), and the claim is about the relationship with the combinatorics of alternating sign matrices (ASM). There is a 6-vertex matrix model formulation for ASM [72], and it would be interesting to also have a matrix model for TSSCPP, that's what we address in section 8 below.

3 Matrix model

We are going to represent the TASEP partition function eq. (2-23) as a multi-matrix integral.

Let us sketch the idea of the next subsection: we shall introduce $t_{\text{max}} - t_{\text{min}} + 1$ normal matrices M_t of size $N \times N$, for all integer times t between t_{min} and t_{max} , whose eigenvalues are the $h_i(t)$. Moreover, we shall Fourrier-transform the δ -functions which enforce $h_i(t+1) = h_i(t) \pm \frac{1}{2}$:

$$\left[\alpha(t+\frac{1}{2})\,\delta(h_i(t+1)-h_i(t)-\frac{1}{2})+\beta(t+\frac{1}{2})\,\delta(h_i(t+1)-h_i(t)+\frac{1}{2})\right] \\ = \int_{-\infty}^{+\infty} dr_i \,\left[\alpha(t+\frac{1}{2})\,\mathrm{e}^{2i\pi\,r_i(h_i(t+1)-h_i(t)-\frac{1}{2})}+\beta(t+\frac{1}{2})\,\mathrm{e}^{2i\pi\,r_i(h_i(t+1)-h_i(t)+\frac{1}{2})}\right] \\ = \int_{-\infty}^{+\infty} dr_i \,\,\mathrm{e}^{2i\pi\,r_i(h_i(t+1)-h_i(t))} \,\left[\alpha(t+\frac{1}{2})\,\mathrm{e}^{-i\pi\,r_i}+\beta(t+\frac{1}{2})\,\mathrm{e}^{i\pi\,r_i}\right] \\ (3-1)$$

i.e. we shall introduce some Lagrange multipliers $r_i(t+\frac{1}{2})$ at all half-integer times, and we will introduce a $N \times N$ hermitian matrix $R_{t+\frac{1}{2}}$ whose eigenvalues are the Lagrange multipliers $r_i(t+\frac{1}{2})$, $i=1,\ldots,N$, which implement the δ -functions for the jumps between time t and t+1. See fig.10.

More generally, if we wanted to allow jumps of several steps $h_i(t+1) = h_i(t) + s$, $s \in \{s_1, \ldots, s_k\}$, we would take the Fourrier transform of $\sum_j \alpha_j e^{2i\pi s_j r_i}$.

The non-intersecting condition for paths can be realized as a determinant, like Gessel-Viennot formula [37], which allows to rewrite

$$\prod_{i} e^{2i\pi r_i h_i} \to \det(e^{2i\pi r_i h_j})$$
(3-2)

and we recognize that this expression is the Itzykson-Zuber-Harish-Chandra formula [39, 41]:

$$\det(e^{2i\pi r_i h_j}) = \Delta(R)\Delta(h) \int_{U(N)} dU \ e^{2i\pi \operatorname{tr} RU h U^{\dagger}}.$$
 (3-3)

This is the key to obtain a matrix integral, it introduces angular degrees of freedom in addition to eigenvalues:

$$M_t = U h(t) U^{\dagger}$$
 , $h = \text{diag}(h_1(t), h_2(t), \dots, h_N(t)).$ (3-4)

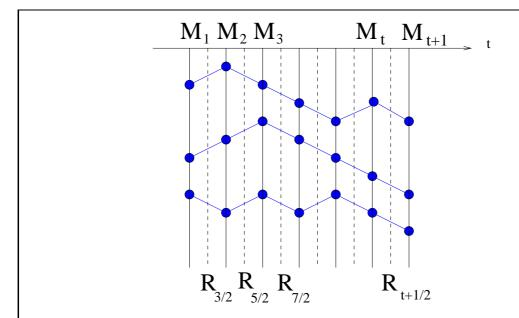


Figure 10: We introduce a chain of matrices. The eigenvalues of the random matrices M_t with t integer, are the random $h_i(t)$. And the $R_{t'}$ with t' half integer are Lagrange multipliers which enforce the relations $h_i(t+1) - h_i(t) = \pm \frac{1}{2}$.

And we shall introduce some potential V_t for the matrices M_t , to ensure that their eigenvalues are in $\mathcal{D}(t)$, and $V_{t_{\min}}$ and $V_{t_{\max}}$ enforce the initial values at time $t=t_{\min}$ or $t=t_{\max}$.

We shall find that the sum over $h_i(t)$'s can be rewritten as a "chain of matrices" matrix model.

So, let us describe the model now.

3.1 The multi-matrix model

Let us consider the following multi-matrix integral:

$$\mathcal{Z} = \int_{(H_N)^{t_{\max}-t_{\min}}} \prod_{t=t_{\min}}^{t_{\max}-1} dM_t \int_{(iH_N)^{t_{\max}-t_{\min}}} \prod_{t'=t_{\min}+\frac{1}{2}}^{t'=t_{\max}-\frac{1}{2}} dR_{t'}$$

$$\prod_{t=t_{\min}}^{t_{\max}} e^{-\operatorname{Tr} V_t(M_t)} q^{\operatorname{Tr} M_t} \prod_{t'=t_{\min}+\frac{1}{2}}^{t_{\max}-\frac{1}{2}} e^{-\operatorname{Tr} U_{t'}(R_{t'})} \prod_{t'=t_{\min}+\frac{1}{2}}^{t_{\max}-\frac{1}{2}} e^{\operatorname{Tr} R_{t'} (M_{t'+\frac{1}{2}}-M_{t'-\frac{1}{2}})}$$

$$(3-5)$$

Each integral over M_t with $t = t_{\min}, \dots, t_{\max} - 1$ is over the set H_N of hermitian matrices of size N, and each integral over $R_{t'}$ with $t' = t_{\min} + \frac{1}{2}, \dots, t_{\max} - \frac{1}{2}$ is over the set iH_N of anti-hermitian matrices of size N. And there is no integration over $M_{t_{\max}}$, which is a fixed external field, which we choose equal to:

$$M_{t_{\text{max}}} = \operatorname{diag}(h_1(\nu), \dots, h_N(\nu)) \tag{3-6}$$

The potentials V_t or $U_{t'}$ are defined as follows:

• for t' half-integer:

$$e^{-U_{t'}(r)} = \alpha(t') e^{-\frac{r}{2}} + \beta(t') e^{\frac{r}{2}}$$
 (3-7)

this potential for $R_{t'}$ is the Fourrier transform of the jumps, see eq. (3-1), we have just rescaled r by $2i\pi$.

• and for t integer, $t_{\min} < t < t_{\max}$, we choose the potential $V_t(x)$ such that:

$$\forall x \in (\frac{t}{2} + \mathbb{Z}) \cap \text{Max}(\mathcal{D}) , \qquad e^{-V_t(x)} = \begin{cases} 1 \text{ if } x \in \mathcal{D}(t)/\widehat{\overline{\mathcal{D}}} \\ 0 \text{ if } x \in \overline{\mathcal{D}}_0(t) \\ \text{arbitrary otherwise} \end{cases}$$
(3-8)

 e^{-V_t} can be more or less interpreted as the characteristic function of the domain $\mathcal{D}(t)$, or more precisely, the complementary domain of the defect $\overline{\mathcal{D}}(t)$.

However, this definition does not define a unique potential V_t , and many potentials V_t may have the property eq. (3-8). In particular, we see that the value of $V_t(x)$ in the shadow of \mathcal{D} , more precisely in $\widehat{\mathcal{D}}/\overline{\mathcal{D}}_0$, is undetermined. We show below some rather canonical examples of V_t satisfying those constraints.

We will see below that the value of the partition function \mathcal{Z} does not depend on the choice of V_t .

• and for $t = t_{\min}$, we choose the potential $V_{t_{\min}}(x)$ such that:

$$\forall x \in \left(\frac{t_{\min}}{2} + \mathbb{Z}\right) \cap \operatorname{Max}(\mathcal{D}) , \qquad e^{-V_{t_{\min}}(x)} \begin{cases} \neq 0 \text{ if } x = h_i(\mu) \\ = 0 \text{ if } x \neq h_i(\mu) \\ \text{arbitrary otherwise} \end{cases}$$
(3-9)

In other words, we do not even require that $e^{-V_{t_{\min}}} = 1$ in the domain, we only require that it is $\neq 0$.

Examples of V_t :

Since our domain is compact, we have to find a potential V_t with prescribed values at a finite number of points, and a possibility is to choose e^{-V_t} to be the Lagrange interpolating polynomial going through the prescribed values.

For example, if our domain at time t is contained in the interval

$$\mathcal{D}(t) \subset [k_{t-}, k_{t+}],\tag{3-10}$$

we may choose the potential V_t as the Lagrange interpolating polynomial:

$$e^{-V_t(x)} = 1 - \sum_{i \in \overline{\mathcal{D}}(t)} \frac{P_{k_t, k_{t+}}(x)}{(x-i) P'_{k_t, k_{t+}}(i)} , \qquad P_{k_-, k_+}(h) = \prod_{j=k_-}^{k_+} (h-j).$$
 (3-11)

Another possibility is to take the limit $k_+ \to \infty$:

$$e^{-V_t(x)} = 1 - \sum_{i \in \overline{\mathcal{D}}(t)} \frac{(-1)^i}{i! (x-i) \Gamma(-x)}.$$
 (3-12)

or we may also choose:

$$e^{-V_t(x)} = \frac{e^{i\pi x} \sin \pi x}{\pi} \sum_{i \in \mathcal{D}(t)} \frac{1}{x - i}$$
 (3-13)

Depending on the type of applications we are interested with, it is sometimes more convenient to work with a potential of type eq. (3-11) or a potential of type eq. (3-12), or also their q-deformations, or sometimes other potentials having property eq. (3-8).

In general, we see that $-V_t(x)$ must have logarithmic singularities on $\overline{\mathcal{D}}_0(t)$, and thus we may write:

$$V'_t(x) = -\sum_{i \in \overline{\mathcal{D}}_0(t)} \frac{1}{x - i} + f'(x) + g'(x - \frac{t}{2})$$
 (3-14)

where g(x) can be any arbitrary entire function which vanishes on $x \in \mathbb{Z}$, and where f(x) is an analytical function such that if $i \in \mathcal{D}(t)$ we have $V_t(x) = 0$. Since fixing the values of f and g does not fix the values of f' and g' at those points, we see that what characterizes V'_t is that it has simple poles with residue -1 in $\overline{\mathcal{D}}_0(t)$, plus an almost arbitrary analytical function.

3.1.1 Diagonalization

Let us diagonalize all matrices in eq. (3-5). One needs to know that any normal matrix (and in particular hermitian matrices) can be diagonalized by a unitary transformation:

$$M_t = \mathcal{U}_t X_t \mathcal{U}_t^{\dagger}$$
 , $\mathcal{U}_t \in U(N)$, $X_t = \operatorname{diag}(X_1(t), \dots, X_N(t))$ (3-15)

and the matrix measures are:

$$dM_t = \frac{1}{N!} d\mathcal{U}_t dX_t \ \Delta(X_t)^2 \tag{3-16}$$

where $d\mathcal{U}_t$ is the Haar measure on U(N) and $\Delta(X_t)$ is the Vandermonde determinant:

$$\Delta(X_t) = \prod_{i>j} (X_i(t) - X_j(t)) \tag{3-17}$$

Similarly for the matrices $R_{t'}$:

$$R_{t'} = \tilde{\mathcal{U}}_{t'} Y_{t'} \tilde{\mathcal{U}}_{t'}^{\dagger} \qquad , \qquad \tilde{\mathcal{U}}_{t'} \in U(N) , Y_{t'} = \operatorname{diag}(Y_1(t'), \dots, Y_N(t'))$$
 (3-18)

Therefore we may rewrite eq. (3-5) as:

$$(N!)^{2(t_{\text{max}}-t_{\text{min}})+1} \mathcal{Z}$$

$$= \int_{\mathbb{R}} \prod_{t=t_{\text{min}}}^{t_{\text{max}}-1} dX_{t} \int_{i\mathbb{R}} \prod_{t'=t_{\text{min}}+\frac{1}{2}}^{t'=t_{\text{max}}-\frac{1}{2}} dY_{t'} e^{-\operatorname{Tr} V_{t_{\text{max}}}(X_{t_{\text{max}}})} q^{\operatorname{Tr} X_{t_{\text{max}}}}$$

$$\prod_{t=t_{\text{min}}}^{t_{\text{max}}-1} e^{-\operatorname{Tr} V_{t}(X_{t})} q^{\operatorname{Tr} X_{t}} \Delta(X_{t})^{2} \prod_{t'=t_{\text{min}}+\frac{1}{2}}^{t_{\text{max}}-\frac{1}{2}} e^{-\operatorname{Tr} U_{t'}(Y_{t'})} \Delta(Y_{t'})^{2}$$

$$\prod_{t'=t_{\text{min}}+\frac{1}{2}}^{t_{\text{max}}-1} I(X_{t'+\frac{1}{2}}, Y_{t'}) I(-X_{t'-\frac{1}{2}}, Y_{t'})$$

$$(3-19)$$

where I(X,Y) is the Itzykson-Zuber integral

$$I(X,Y) = \int_{U(N)} d\mathcal{U} e^{\operatorname{Tr} X \mathcal{U} Y \mathcal{U}^{\dagger}}$$
(3-20)

It is well known that [39, 41]:

$$I(X,Y) = \frac{\det(e^{X_i Y_j})}{\Delta(X) \Delta(Y)}$$
(3-21)

and therefore [53], we get:

$$(N!)^{2(t_{\text{max}}-t_{\text{min}})+1} \mathcal{Z}$$

$$= \frac{1}{\Delta(X_{t_{\max}})} \int_{\mathbb{R}} \prod_{t=t_{\min}}^{t_{\max}-1} dX_{t} \int_{i\mathbb{R}} \prod_{t'=t_{\min}+\frac{1}{2}}^{t'=t_{\max}-\frac{1}{2}} dY_{t'} \Delta(X_{t_{\min}})$$

$$\prod_{t=t_{\min}}^{t_{\max}} e^{-\operatorname{Tr} V_{t}(X_{t})} q^{\operatorname{Tr} X_{t}} \prod_{t'=t_{\min}+\frac{1}{2}}^{t_{\max}-\frac{1}{2}} e^{-\operatorname{Tr} U_{t'}(Y_{t'})}$$

$$\prod_{t'=t_{\min}+\frac{1}{2}}^{t_{\max}-\frac{1}{2}} \det\left(e^{X_{i}(t'+\frac{1}{2})Y_{j}(t')}\right) \det\left(e^{-X_{i}(t'-\frac{1}{2})Y_{j}(t')}\right)$$

$$(3-22)$$

3.2 Relation between the matrix model and the TASEP model

3.2.1 Integrals over Lagrange multipliers

Then let us perform the integral over $Y_i(t')$, we have:

$$\int dY_{t'} \det \left(e^{X_{i}(t'+\frac{1}{2})Y_{j}(t')} \right) \det \left(e^{-X_{i}(t'-\frac{1}{2})Y_{j}(t')} \right) e^{-\operatorname{Tr} U_{t'}(Y(t'))}$$

$$= \sum_{\sigma_{t'},\tilde{\sigma}_{t'}} (-1)^{\sigma_{t'}\tilde{\sigma}_{t'}} \prod_{i} \int dY_{i}(t') e^{Y_{i}(t')(X_{\sigma_{t'}(i)}(t'+\frac{1}{2})-X_{\tilde{\sigma}_{t'}(i)}(t'-\frac{1}{2}))} e^{-U_{t'}(Y_{i}(t'))}$$

$$= \sum_{\sigma_{t'},\tilde{\sigma}_{t'}} (-1)^{\sigma_{t'}\tilde{\sigma}_{t'}} \prod_{i} \left[\alpha(t')\delta(X_{\sigma_{t'}(i)}(t'+\frac{1}{2})-X_{\tilde{\sigma}_{t'}(i)}(t'-\frac{1}{2})-\frac{1}{2}) + \beta(t')\delta(X_{\sigma_{t'}(i)}(t'+\frac{1}{2})-X_{\tilde{\sigma}_{t'}(i)}(t'-\frac{1}{2})+\frac{1}{2}) \right]$$

$$= N! \det \left[\alpha(t')\delta(X_{i}(t'+\frac{1}{2})-X_{j}(t'-\frac{1}{2})-\frac{1}{2}) + \beta(t')\delta(X_{i}(t'+\frac{1}{2})-X_{j}(t'-\frac{1}{2})+\frac{1}{2}) \right]$$

$$(3-23)$$

This term implies that there must exist some permutation such that

$$X_i(t' + \frac{1}{2}) = X_{\sigma_{t'}(i)}(t' - \frac{1}{2}) \pm \frac{1}{2}$$
(3-24)

with respective probabilities $\beta(t')$, $\alpha(t')$. And in particular, since this is true for $t = t_{\text{max}}$, we have $\forall t$:

$$X_i(t) - \frac{t}{2} \in \mathbb{Z} \cap [h_N(t_{\text{max}}) - \frac{t_{\text{max}} - t}{2}, h_1(t_{\text{max}}) + \frac{t_{\text{max}} - t}{2}]$$
 (3-25)

In particular that implies that $X_i(t) \in (\frac{t}{2} + \mathbb{Z}) \cap \operatorname{Max}(\mathcal{D})$, and thus $e^{-V_t(X_i(t))} = 1$ if $X_i(t) \in \mathcal{D}$ and $e^{-V_t(X_i(t))} = 0$ if $X_i(t) \in \overline{\mathcal{D}}_0(t)$. In particular, the matrix integral is indeed independent of the choice of V_t , provided that it satisfies eq. (3-8).

Then, since the quantities we are summing are symmetric, we can assume, up to a multiplication by N!, that all $X_i(t)$ are ordered:

$$X_1(t) > X_2(t) > \dots > X_N(t)$$
 (3-26)

and this yields a factor $(N!)^{t_{\text{max}}-t_{\text{min}}}$, which we shall discard because we consider the partition function up to global trivial constants.

In other words, the result of the integral is a sum over $X_i(t) = h_i(t)$, where $h_i(t) - \frac{t}{2}$ are ordered integers:

$$\mathcal{Z} = \frac{1}{\Delta(h_{\nu})} \sum_{h_{i}(t), i=1,\dots,N, t=t_{\min}+1,\dots,t_{\max}-1} \Delta(h_{i}(t_{\min})) \prod_{i,t} e^{-V_{t}(h_{i}(t))} q^{h_{i}(t)}$$

$$\prod_{i,t'} \left[\alpha(t') \delta_{h_{i}(t'+\frac{1}{2})-h_{i}(t'-\frac{1}{2})-\frac{1}{2}} + \beta(t') \delta_{h_{i}(t'+\frac{1}{2})-h_{i}(t'-\frac{1}{2})+\frac{1}{2}} \right]$$
(3 - 27)

where the sum over $h_i(t)$, is such that:

$$h_i(t) - \frac{t}{2} \in \mathbb{Z}$$
 , and $h_1(t) > h_2(t) > \dots > h_N(t)$ (3-28)

and

$$h_i(t_{\text{max}}) = h_i(\nu) \tag{3-29}$$

Then, notice that $e^{-V_t(h_i(t))} = 1$ if $h_i(t) \in \mathcal{D}$ and $e^{-V_t(h_i(t))} = 0$ if $h_i(t) \in \overline{\mathcal{D}}_0(t)$. In other words, the sum is only over $h_i(t)$'s such that

$$h_i(t) - \frac{t}{2} \notin \overline{\mathcal{D}}_0(t) \tag{3-30}$$

In other words, we have a TASEP process which avoids a prescribed domain $\overline{\mathcal{D}}$, i.e. we recover our TASEP partition function:

Theorem 3.1 The TASEP partition function $Z_N(\mathcal{D}, q, \alpha, \beta)$ in a domain \mathcal{D} , is proportional to the matrix integral \mathcal{Z} :

$$\mathcal{Z} = C_{N,t_{\text{max}}-t_{\text{min}}} \frac{\Delta(h_{\mu})}{\Delta(h_{\nu})} e^{-\sum_{i} V_{t_{\text{min}}}(h_{i}(\mu))} Z_{N}(\mathcal{D}, q, \alpha, \beta)$$
(3-31)

where the constant $C_{N,T}$ depends only on N and T, and nothing else. It contains the normalization factors, such as the volumes of unitary groups, and the powers of N!.

This theorem implies immediately, as a tautology, that whatever limit we consider (for instance large size limit, $q \to 1$ limit, bulk regime, behavior near edges, ...), the asymptotic statistical properties are always matrix models limit laws!

This explains why one finds sine kernel laws in the bulk, Tracy-Widom laws near some boundaries, Pearcey laws, and many more...

3.3 Determinantal formulae

Theorem 3.1 allows to apply to TASEP and plane partitions, all the technology developed for matrix models, in particular the methods of orthogonal polynomials [53, 54].

Consider a "chain of matrices" integral:

$$\mathcal{Z} = \int_{\prod H_N(\mathcal{C}_i)} \prod_{i=1}^p dM_i \ e^{-Q \operatorname{Tr} \left[\sum_{i=1}^p V_i(M_i) + \sum_i c_i M_i M_{i+1}\right]}$$
(3-32)

where V_i are some potentials, where $H_N(\mathcal{C}_i)$ is the set of $N \times N$ normal matrices having their eigenvalues on contour \mathcal{C}_i , and where M_{p+1} is not integrated upon.

The Eynard-Mehta theorem [31] shows that correlation functions of densisities of eigenvalues $\rho_i(x) = \text{Tr } \delta(x - M_i)$, are determinants. Namely, there exist some kernels $H_{i,j}(x,x')$ such that:

$$\langle \rho_{k_1}(x_1) \dots \rho_{k_n}(x_n) \rangle = \det \left(H_{k_i, k_j}(x_i, x_j) \right), \tag{3-33}$$

where the kernels $H_{i,j}$ are Christoffel-Darboux kernels for some families of biorthogonal polynomials.

From the point of view of TASEP and plane partitions, this should allow to recover many determinantal formulae in the TASEP literature, see for instance [50, 9, 59].

Another consequence of the "orthogonal polynomials method" [54], is that matrix integrals of type 3-32 are Tau-functions for the Integrable Toda hierarchy [1]. This should allow to recover many differential equations in the TASEP literature.

4 Matrix model's topological expansion

The good thing about theorem 3.1, is that the general expansion of matrix integrals of the chain of matrices type is known to all orders.

4.1 Generalities about the expansion of matrix integrals

See appendix C for a more detailed description.

Consider a "chain of matrices" integral:

$$\mathcal{Z} = \int_{\prod H_N(C_i)} \prod_{i=1}^p dM_i \ e^{-Q \operatorname{Tr} \left[\sum_{i=1}^p V_i(M_i) + \sum_i c_i M_i M_{i+1}\right]}$$
(4-1)

where V_i are some potentials, where $H_N(\mathcal{C}_i)$ is the set of $N \times N$ normal matrices having their eigenvalues on contour \mathcal{C}_i , and where M_{p+1} is not integrated upon.

In some good cases (depending on the choice of potentials V_i and paths C_i), such an integral has a large Q expansion of the form:

$$\ln \mathcal{Z} \sim \sum_{g=0}^{\infty} Q^{2-2g} \mathcal{F}_g. \tag{4-2}$$

Such an expansion does not always exist. It exists only if the paths C_i which support the eigenvalues, are "steepest descent paths" for the potentials V_i (see e.g. [28, 25]). Finding the steepest descent paths associated to given potentials is an extremely difficult problem.

Fortunately, many applications of random matrices regard combinatorics, i.e. they are formal series in some formal parameter, and very often, the corresponding so-called "formal matrix integrals" do have a large Q expansion almost by definition², and eq. (4-2) holds order by order in the formal parameter (a formal parameter which is not necessarily Q). Here, we are considering applications to statistical physics, our partition functions are formal series, and we shall assume that such an expansion exists (order by order in a suitable formal parameter).

The problem is then to compute the coefficients \mathcal{F}_q .

The answer was found in [33], by using loop equations (i.e. Schwinger-Dyson equations in the context of matrix models), and which just correspond to integrations by parts.

The solution proceeds in two steps (which we explain below):

- 1) Compute the "spectral curve" S of the matrix model. The spectral curve S = (x, y) is a pair of two analytical functions x(z), y(z) of a variable z living on a Riemann surface. The spectral curve is obtained from the "classical limit" of the integrable system whose tau-function is the matrix integral. Roughly speaking, if we eliminate z, the function y(x) is more or less the equilibrium density of eigenvalues of the first matrix of the chain. We explain in appendix C how to find the spectral curve of a general chain of matrices. We emphasize that associating a spectral curve S = (x, y) to a given matrix model, is something already done in the matrix models literature.
- 2) Then compute the symplectic invariants $F_g(S)$ of that spectral curve (symplectic invariants of an arbitrary spectral curve S were first introduced in [27], they are rather easy to compute, and we recall their definition in appendix B), and the main result of [33] is that $\mathcal{F}_g = F_g(S)$, i.e.:

$$ln \mathcal{Z} = \sum_{g=0}^{\infty} Q^{2-2g} F_g(\mathcal{S})$$
(4-3)

²For formal matrix integrals, the integration paths C_i for eigenvalues, are most often not known explicitly, they can be determined so that a large Q power series expansion does exist.

4.2 Spectral curve of the TASEP matrix model

We recall in appendix C the main results of [33], i.e. how to compute the spectral curve of an arbitrary chain of matrices. Here, in this section, we merely apply the general recipe of [33] (see appendix C) to our matrix integral eq. (3-5), and we give a "ready to use recipe".

Recipe for finding the spectral curve of the matrix integral eq. (3-5):

• Find $2(t_{\text{max}} - t_{\text{min}} + 1)$ analytical functions of a variable z (z belongs to a Riemann surface \mathcal{L}). There is one such analytical function for each matrix of the chain, plus one additional function at the end of the chain. Let us call them:

$$\hat{X}(z,t), t = t_{\min}, \dots, t_{\max}$$
, $\hat{Y}(z,t'), t' = t_{\min} - \frac{1}{2}, \dots, t_{\max} - \frac{1}{2}$. (4-4)

Those functions are completely determined by the following constraints:

1. Those functions must obey the following system of equations $\forall z$:

Those functions must obey the following system of equations
$$\forall z$$
:
$$\begin{cases}
\hat{X}(z, t' + \frac{1}{2}) - \hat{X}(z, t' - \frac{1}{2}) = U'_{t'}(\hat{Y}(z, t')), & \forall t' = t_{\min} + \frac{1}{2}, \dots, t_{\max} - \frac{1}{2} \\
\hat{Y}(z, t + \frac{1}{2}) - \hat{Y}(z, t - \frac{1}{2}) = \ln q - V'_{t}(\hat{X}(z, t)), & \forall t = t_{\min}, \dots, t_{\max} - 1 \\
\end{cases}$$
(4-5)

2. There exists a point in \mathcal{L} , which we call $\infty \in \mathcal{L}$, such that $\hat{X}(z, t_{\min})$ has a simple pole at $z \to \infty$, and we have:

$$\hat{Y}(z, t_{\min} - \frac{1}{2}) \sim \frac{N}{\hat{X}(z, t_{\min})}$$
 (4-6)

3. There exists points $\zeta_i \in \mathcal{L}$, such that $\hat{X}(\zeta_i, t_{\text{max}})$ is an eigenvalue of $M_{t_{\text{max}}}$:

$$\hat{X}(\zeta_i, t_{\text{max}}) = h_i(\nu), \tag{4-7}$$

and $\hat{Y}(z, t_{\text{max}} - \frac{1}{2})$ has simple poles at the points ζ_i and behaves like:

$$\hat{Y}(z, t_{\text{max}} - \frac{1}{2}) \sim \frac{1}{\hat{X}(z, t_{\text{max}}) - h_i(\nu)}$$
 (4-8)

4. Define for $t = t_{\min}, \dots, t_{\max}$:

$$W(x,t) = \operatorname{Res}_{z \to \infty} \frac{\hat{Y}(z, t - \frac{1}{2}) d\hat{X}(z, t)}{x - \hat{X}(z, t)},$$
(4-9)

and call it "the resolvent" of the matrix M_t . We require that $\forall t$, W(x,t) is analytical in a vicinity of $x \to \infty$, and behaves like:

$$W(x,t) \underset{x \to \infty}{\sim} \frac{N}{x},$$
 (4-10)

and W(x,t) can be analytically continued to

$$\mathbb{C} \setminus \mathcal{D}(t) \tag{4-11}$$

where we recall that $\mathcal{D}(t) \subset \mathbb{R}$ is a compact region of \mathbb{R} .

5. Typically, W(x,t) may have branchcuts or isolated singularities, like poles or log singularities. The set of points at which W(x,t) is not analytical is called the support:

$$supp(t) = \{x, W(x,t) \text{ not analytical }\}. \tag{4-12}$$

The interior of supp(t) is called "the liquid region" (it contains the cuts, it excludes the isolated singularities). We have supp(t) $\subset \mathcal{D}(t)$, and

$$\stackrel{\circ}{\text{supp}}(t) \subset \mathcal{D}(t) \tag{4-13}$$

If $\mathcal{D}(t) = \bigcup_i [a_i(t), b_i(t)]$, we require that $\forall i$: supp $(t) \cap [a_i(t), b_i(t)]$ is connected.

6. If the domain $\mathcal{D}(t)$ at time t is a disconnected union $\mathcal{D}(t) = \bigcup_{i=1}^{m_t} [a_i(t), b_i(t)]$, we require that $\forall i = 1, \ldots, m_t$:

$$\frac{1}{2i\pi} \oint_{[a_i(t),b_i(t)]} W(x,t) \, dx = n_i(t), \tag{4-14}$$

where the integration contour surrounds the interval $[a_i(t), b_i(t)]$ in the $\hat{X}(z, t)$ plane, in the clockwise direction.

Finding functions satisfying all those requirements for a general domain, with general weights $\alpha(t')$, $\beta(t')$ is a difficult problem. But for not too complicated domains and weights, some simplifications may occur, and we will see many examples of explicit solutions below.

From now on, let us assume that we have found the functions \hat{X} and \hat{Y} satisfying all the requirements. Once we have found a solution to this problem, i.e. found the functions $\hat{X}(z,t)$ and $\hat{Y}(z,t')$, we define the spectral curves:

Definition 4.1 The spectral curve at time t is the pair of functions:

$$S_t = (\hat{X}(.,t), \hat{Y}(.,t-\frac{1}{2})). \tag{4-15}$$

Remark 4.1 Because of eq. (4-5), the following 2-forms in $T^*\mathbb{C} \wedge T^*\mathbb{C}$, restricted to the spectral curve, are equal:

$$\begin{array}{lll} d\hat{X}(z,t) \wedge d\hat{Y}(z,t-\frac{1}{2}) & = & d\hat{X}(z,t) \wedge d\hat{Y}(z,t+\frac{1}{2}) \\ & = & d\hat{X}(z,t+1) \wedge d\hat{Y}(z,t+\frac{1}{2}) \\ & (4-16) & \end{array}$$

and therefore, the spectral curves S_t and S_{t+1} are symplectically equivalent:

$$S_t \equiv S_{t+1}. \tag{4-17}$$

4.3 Symplectic invariants and topological expansion

The symplectic invariants $F_g(S)$ were introduced in [27]. To any spectral curve S, one can associate, by simple algebraic computations, an infinite sequence of complex numbers $F_g(S)$, $g = 0, 1, 2, 3, \ldots$ We recall their definition in appendix B.

One of their main properties, is that if two spectral curves \mathcal{S} and $\tilde{\mathcal{S}}$ are symplectically equivalent, then we have $F_g(\mathcal{S}) = F_g(\tilde{\mathcal{S}})$.

In our case, because of eq. (4-17), we have:

$$F_q(\mathcal{S}_t) = F_q(\mathcal{S}_{t+1}),\tag{4-18}$$

and therefore $F_g(\mathcal{S}_t)$ is independent of t, the $F_g(\mathcal{S}_t)$'s are conserved quantities.

It was proved in [33], for any chain of matrices, and here we apply it to our case, that:

Theorem 4.1

$$ln \mathcal{Z} = \sum_{g=0}^{\infty} F_g(\mathcal{S}_t)$$
(4-19)

where the right hand side is independent of t.

This theorem holds order by order in some appropriate formal large parameter expansion. We will see examples below, where the formal parameter can be the size of the system, or $\ln q$, or α ,...etc.

4.3.1 Arctic circle

For most interesting applications, there is some "large parameter Q" in our problem (typically the size of the domain \mathcal{D} , or $Q = 1/\ln q$, or sometimes other parameters), such that the spectral curve scales like Q, typically:

$$S = Q S_{\infty} + o(Q) \tag{4-20}$$

(where we write $\lambda S = (x, \lambda y)$ for a spectral curve S = (x, y)).

The large Q spectral curve S_{∞} was already computed in many works and in particular by Kenyon-Okounkov-Sheffield [48] who found the limit shape of the liquid region.

From the homogeneity property of F_g 's (see [27] and appendix B) we have $F_g(S) = Q^{2-2g} F_g(Q^{-1}S)$, i.e. we find a large Q expansion:

$$\ln \mathcal{Z} = \sum_{g=0}^{\infty} Q^{2-2g} F_g(Q^{-1} \mathcal{S})$$
 (4-21)

Such an expansion is not very useful if $F_q(Q^{-1}S)$ depends on Q.

In fact, in many examples related to TASEP and plane partitions, we find that the spectral curve $Q^{-1}S$ depends on Q, but up to a symplectic transformation we have miraculously (this happens for instance in the matrix model considered in [26]):

$$Q^{-1} \mathcal{S} \equiv \mathcal{S}_{\infty}$$
 modulo symplectomorphisms. (4-22)

which implies:

$$F_a(Q^{-1}\mathcal{S}) = F_a(\mathcal{S}_{\infty}),\tag{4-23}$$

and in that case, $F_g(Q^{-1}S) = F_g(S_\infty)$ is independent of Q.

This miracle is deeply related to the structure of the TASEP partition function, and with the so called "arctic circle phenomenon", i.e. the fact that the system freezes beyond a certain size [42]. This can also be related to the fact that we have some arbitrariness in choosing the potentials V_t , and we could choose some potentials V_t which depend on Q in an appropriate way such that the spectral curve $Q^{-1}S$ would not depend on Q. Although it is doable in theory, finding the corresponding V_t 's seems horrendous. A rather explicit example of this phenomenon was discussed in [26].

Only in the case where we have this "arctic circle phenomenon", we have:

$$\ln \mathcal{Z} = \sum_{g=0}^{\infty} Q^{2-2g} F_g(\mathcal{S}_{\infty}), \tag{4-24}$$

where the spectral curve S_{∞} is the curve derived from the Harnack curve of Kenyon-Okounkov-Sheffield [48].

In that case, we can compute the large Q expansion of our TASEP model, to all orders in Q, not only the large Q leading order limit.

4.4 Reduced matrix model

For a fully general domain \mathcal{D} , there are as many equations eq. (4-5) to solve as the size of the domain, but, when the domain has very few defects, many of those equations simplify considerably, and we may consider a reduced problem.

Notice, that everytime $\overline{\mathcal{D}}(t) = \emptyset$, we may choose $V_t(x) = 0$ for all x, and thus $V'_t = 0$. Therefore, it is possible to simplify dramatically the equations determining the spectral curve.

Notice also, that there can be many times t at which $\overline{\mathcal{D}}(t) \neq \emptyset$, but since particles can only follow lines with slopes $\pm \frac{1}{2}$, many places (the shadow of \mathcal{D}) are never visited. In other words, we may replace the defects $\overline{\mathcal{D}}$ by the minimal defect $\overline{\mathcal{D}}_0$ of \mathcal{D} , and since in general $\overline{\mathcal{D}}_0$ is a very small subset of $\overline{\mathcal{D}}$, this allows to simplify the problem.

Only the minimal defect $\overline{\mathcal{D}}_0(t)$ needs to be specified.

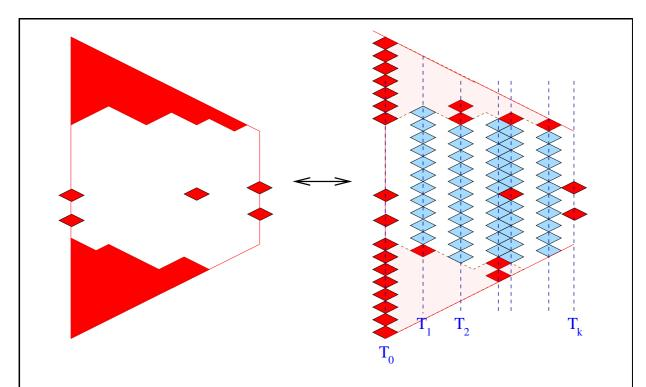


Figure 11: The left figure represents the domain \mathcal{D} and its defect $\overline{\mathcal{D}}$ in red. The right figure represents the minimal defect $\overline{\mathcal{D}}_0$ in red. If there are k+1 times T_0, \ldots, T_k containing red lozenges, then the reduced matrix model is a 2k+1 matrix model. The potentials of the reduced model must be such that $e^{-V_{T_i}} = 0$ at the center of red lozenges, and $e^{-V_{T_i}} = 1$ at the blue ones. The values of $e^{-V_{T_i}}$ elsewhere are arbitrary.

Let the times at which $\overline{\mathcal{D}}_0(t) \neq \emptyset$ be called:

$$\{T_0, T_1, \dots, T_k\} \subset \{t_{\min}, \dots, t_{\max}\},$$
 (4-25)

among those T_j 's we include the extremities t_{\min} and t_{\max} :

$$T_0 = t_{\min} \qquad , \qquad T_k = t_{\max}. \tag{4-26}$$

The spectral curve equations eq. (4-5) can be rewritten:

$$\begin{cases}
\hat{X}(z, T_{i+1}) - \hat{X}(z, T_i) = \sum_{t'=T_i+\frac{1}{2}}^{T_{i+1}-\frac{1}{2}} U'_{t'}(\hat{Y}(z, T_{i+1} - \frac{1}{2}) + (t' - T_{i+1} + \frac{1}{2}) \ln q) \\
\hat{Y}(z, T_{i+1} - \frac{1}{2}) - \hat{Y}(z, T_i - \frac{1}{2}) = (T_{i+1} - T_i) \ln q - V'_{T_i}(\hat{X}(z, T_i))
\end{cases}$$
(4-27)

We thus define:

$$\hat{X}_i(z) = \hat{X}(z, T_i)$$
 , $\hat{Y}_i(z) = \hat{Y}(z, T_i - \frac{1}{2})$ (4-28)

and the potentials

$$\tilde{U}'_{i}(y) = \sum_{t'=T_{i-1}+\frac{1}{2}}^{T_{i}-\frac{1}{2}} U'_{t'}(y + (t'-T_{i} + \frac{1}{2}) \ln q)$$
(4-29)

i.e.

$$e^{-\tilde{U}_i(y)} = \prod_{t'=T_{i-1}+\frac{1}{2}}^{T_i-\frac{1}{2}} \left(\alpha(t') \, q^{-\frac{1}{2}(t'-T_i+\frac{1}{2})} \, e^{-\frac{y}{2}} + \beta(t') \, q^{\frac{1}{2}(t'-T_i+\frac{1}{2})} \, e^{\frac{y}{2}} \right). \tag{4-30}$$

The loop equations eq. (4-27) are equivalent to:

$$\begin{cases}
\hat{X}_{i+1}(z) - \hat{X}_{i}(z) = \tilde{U}'_{i+1}(\hat{Y}_{i+1}(z)) &, & \forall i = 0, \dots, k-1 \\
\hat{Y}_{i+1}(z) - \hat{Y}_{i}(z) = (T_{i+1} - T_{i}) \ln q - V'_{T_{i}}(\hat{X}_{i}(z)) &, & \forall i = 0, \dots, k-1 \\
\end{cases}$$
(4-31)

One recognizes that these equations are exactly the equations of the spectral curve of another matrix model, which is a chain of matrices, but with only 2k + 1 matrices instead of $2(t_{\text{max}} - t_{\text{min}}) - 1$, and we get the following result:

Theorem 4.2 The matrix model partition function can be rewritten:

$$\mathcal{Z} = \int_{H_{N}(\mathcal{C})} dM_{0} \int_{(H_{N})^{k}} \prod_{i=1}^{k-1} dM_{i} \int_{(iH_{N})^{k}} \prod_{i=1}^{k} dR_{i}$$

$$\prod_{i=0}^{k-1} e^{-\operatorname{Tr} V_{T_{i}}(M_{i})} q^{(T_{i+1}-T_{i})\operatorname{Tr} M_{i}} \prod_{i=1}^{k} e^{-\operatorname{Tr} \tilde{U}_{i}(R_{i})} \prod_{i=1}^{k} e^{\operatorname{Tr} R_{i} (M_{i}-M_{i-1})}$$

$$(4-32)$$

i.e. a chain of 2k+1 matrices, instead of a chain of $2(t_{\text{max}}-t_{\text{min}})-1$ as we had before.

Notice that knowing \hat{X}_i , we can reconstruct $\hat{X}(z,t)$ for all times $t \in [T_i, T_{i+1}]$:

$$\hat{X}(z,t) = \hat{X}_i(z) + \sum_{t'=T_i+\frac{1}{2}}^{t-\frac{1}{2}} U'_{t'}(\hat{Y}(z,T_{i+1}-\frac{1}{2}) + (t'-T_{i+1}+\frac{1}{2})\ln q), \tag{4-33}$$

and if $t' \in [T_i + \frac{1}{2}, T_{i+1} - \frac{1}{2}]$

$$\hat{Y}(z,t') = \hat{Y}_{i+1}(z) + (T_{i+1} - \frac{1}{2} - t') \ln q. \tag{4-34}$$

5 Liquid region

Our spectral curve is thus given by a collection of functions $\hat{X}(z,t)$ and $\hat{Y}(z,t+\frac{1}{2})$, defined for all integer times t. We assume that the potentials V_t are non-zero only for times $t \in \{T_1, T_2, \ldots, T_k\}$, and the domain at time T_i is the union of m_i intervals:

$$\mathcal{D}(T_i) = \bigcup_{j=1}^{m_i} [a_{i,j}, b_{i,j}], \tag{5-1}$$

with filling fractions $n_{i,j}$, i.e. we require that there are $n_{i,j}$ particles in $[a_{i,j}, b_{i,j}]$. This implies that the potentials $V(x, T_i)$ are of the form:

$$V'(x,T_i) = f'(x,T_i) + \sum_{j=1}^{m_i} \psi(x - a_{i,j}) - \psi(x - b_{i,j}),$$
 (5-2)

where $f'(x, T_i)$ is some analytical function, and $\psi = \Gamma'/\Gamma$ is the digamma function. We used the well known property of ψ that:

$$\sum_{i=1}^{n} \frac{1}{x-i} = \psi(x) - \psi(x-n). \tag{5-3}$$

5.1 Interpolation to real times

It is in fact better to enlarge these definitions to all times (not necessarily integers or half-integers) by interpolation:

$$\forall t' \in]T_{i-1}, T_i], \qquad \hat{Y}(z, t') = \hat{Y}(z, T_i - \frac{1}{2}) + (T_i - \frac{1}{2} - t') \ln q \qquad (5-4)$$

and we write:

$$y(z,t) = e^{\hat{Y}(z,t)} \tag{5-5}$$

i.e.:

$$\forall t' \in]T_{i-1}, T_i], \qquad y(z, t') = y(z, T_i - \frac{1}{2}) \ q^{T_i - \frac{1}{2} - t'} = y_i(z) \ q^{T_i - \frac{1}{2} - t'}$$
 (5-6)

The function y(z, t') is discontinuous at time T_i :

$$\frac{y_i(z)}{q^{T_i - T_{i-1}} y_{i-1}(z)} = e^{-V'(\hat{X}(z, T_i), T_i)}$$
(5-7)

Similarly we define for $t \in]T_{i-1}, T_i]$:

$$\hat{X}(z,t) = \hat{X}(z,T_i) - \frac{1}{2} \sum_{t'=t+\frac{1}{2}}^{T_i - \frac{1}{2}} \frac{q^{t'}\alpha(t')/\beta(t') - y_i(z) \ q^{T_i - \frac{1}{2}}}{q^{t'}\alpha(t')/\beta(t') + y_i(z) \ q^{T_i - \frac{1}{2}}}$$
(5-8)

If α/β is constant over some interval, then we can find explicitly the interpolating function:

$$\hat{X}(z,t) = \hat{X}(z,T_i) + \frac{t - T_i}{2} + \psi_q(-\frac{\alpha}{\beta} \frac{1}{y_i(z)} q^{t+1-T_i}) - \psi_q(-\frac{\alpha}{\beta} \frac{q}{y_i(z)})$$
 (5-9)

where $\psi_q(x)$ is defined as (see appendix A):

$$\psi_q(x) = x \frac{g'(x)}{g(x)} = \sum_{n=1}^{\infty} \frac{q^n}{x - q^n}.$$
 (5-10)

If q = 1, we have:

$$\hat{X}(z,t) = \hat{X}(z,T_i) + \frac{t - T_i}{2} \frac{\frac{\alpha}{\beta} - y_i(z)}{\frac{\alpha}{\beta} + y_i(z)},$$
(5-11)

Notice that this expression depends linearly on t.

5.2 Densities of particles

Consider the density of particles at time t (in section 2.2.2, we have seen that these densities are related to the profile of the plane partitions):

$$\bar{\rho}(x,t) = \sum_{i=1}^{N} \langle \delta(x - h_i(t)) \rangle = \langle \operatorname{Tr} \delta(x - M_t) \rangle.$$
 (5-12)

We also consider their Stieltjes transforms, i.e. the resolvents:

$$\bar{W}(x,t) = \sum_{i=1}^{N} \left\langle \frac{1}{x - h_i(t)} \right\rangle = \left\langle \operatorname{Tr} \frac{1}{x - M_t} \right\rangle = \int_{\mathbb{R}} \frac{\bar{\rho}(x',t) \, dx'}{x - x'}.$$
 (5-13)

Let us assume that our model has a formal large Q expansion in some parameter Q, it follows from the general solution of the chain of matrices [33], that one can write:

$$\bar{W}(x,t) = \sum_{g=0}^{\infty} Q^{1-2g} W^{(g)}(x,t) \qquad , \qquad \bar{\rho}(x,t) = \sum_{g=0}^{\infty} Q^{1-2g} \rho^{(g)}(x,t). \tag{5-14}$$

where the first term $W^{(0)}(x,t) = W(x,t)$ is given by eq. (4-9):

$$W^{(0)}(x,t) = W(x,t) = \operatorname{Res}_{z \to \infty} \frac{\hat{Y}(z,t - \frac{1}{2}) d\hat{X}(z,t)}{x - \hat{X}(z,t)},$$
 (5-15)

and the density is the discontinuity of W(x,t) across supp(t):

$$\frac{W(x-i0,t) - W(x+i0,t)}{2i\pi} = \rho(x,t).$$
 (5-16)

All the higher corrections $W^{(g)}(x,t)$ for $g \geq 1$ were also computed in [33], and they are the correlators $W_1^{(g)}$ of the symplectic invariants (see appendix B or [27]) of the spectral curve \mathcal{S}_t . In other words, if we know the spectral curve \mathcal{S}_t at time t, there is a simple recursive algebraic algorithm to compute all the corrections, of any correlation function, to all orders in Q. We shall not detail this here.

Remark 5.1 Let us mention, that if the arctic circle property does not hold (this may be the case for complicated domains), then the spectral curve S_t may depend on Q, and thus all the $W^{(g)}$ depend on Q. In other words, eq. (5-14) is true as an equality of formal series, but it is not really a large Q expansion. In particular, $W^{(0)}$ is not necessarily the large Q limit. When the arctic circle property holds, then, the $W^{(g)}$ are independent of Q, and we really have a large Q expansion. We will see examples where this holds, below in section 7.

Let us now study the leading term.

W(x,t) can have various sorts of singularities, it can have isolated singularities, like poles, or log singularities, and it can have branchcuts. In terms of the density $\rho(x,t)$, the poles of W(x,t) correspond to δ -Dirac distributions, and cuts correspond to smooth positive densities. Log singularities of W(x,t) correspond to discontinuous jumps of the density.

Notice that eq. (4-10) implies that $\rho(x,t)$ is normalized, with total weight N:

$$\int_{\mathbb{R}} \rho(x,t) \, dx = N,\tag{5-17}$$

but if we exclude the isolated singularities, i.e. if we integrate only in the liquid region (the interior of the support), we have:

$$\int_{\text{supp}(t)} \rho(x,t) \, dx \le N. \tag{5-18}$$

Notice also that if $\mathcal{D}(t)$ is disconnected, i.e. a union of intervals $\mathcal{D}(t) = \bigcup_{i=1}^{m_t} [a_i(t), b_i(t)]$, we have required that the filling fraction is fixed:

$$\int_{a_i(t)}^{b_i(t)} \rho(x,t) \, dx = n_i(t). \tag{5-19}$$

5.3 The Envelope of the liquid region

The liquid region, is the interior of the support of the density, i.e. it excludes all the isolated singularities of W(x,t), it contains only the cuts.

The complement of the liquid region in \mathcal{D} , is called the "solid" region, it contains the isolated singularities of W(x,t), and possibly their accumulation points.

The boundary of the liquid region is called the envelope of the liquid region. It is given by the branchpoints.

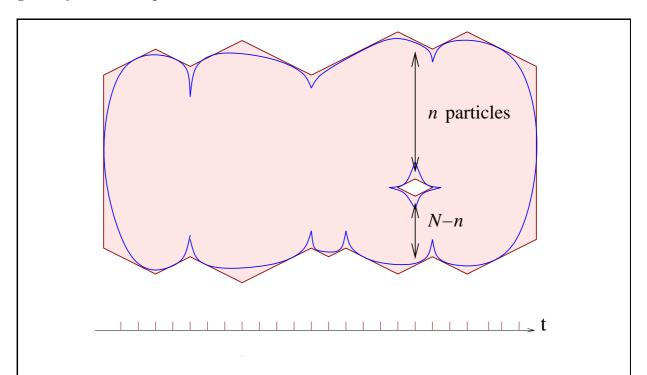


Figure 12: Given a domain \mathcal{D} , we compute its spectral curve \mathcal{S}_t for all times t. From the spectral curves we compute the densities $\rho(x,t)$, whose supports are contained in $\mathcal{D}(t)$. The interior of the support is called the "liquid region". The liquid region is delimited by the envelope, which is a curve $X_c(t)$ contained in \mathcal{D} . The points on the envelope are branchpoints of the functions $\hat{X}(z,t)$, i.e. zeroes of $d\hat{X}(z,t)$ We shall see below that the envelope has some special properties of tangency to the domain \mathcal{D} .

The branchpoints $z_c(t)$ at time t, are zeroes of the differential form dX, i.e. they are the points where the density has a vertical tangent:

$$d\hat{X}(z_c(t), t) = 0 \tag{5-20}$$

where d is the differential with respect to z. Not all branchpoints are boundaries of the liquid region, let us consider only those which are on the envelope. The boundary

of the liquid region is thus at $X_c(t)$ such that:

$$X_c(t) = \hat{X}(z_c(t), t).$$
 (5-21)

By definition, the envelope $X_c(t)$ is a curve contained in \mathcal{D} . Let us study some of its properties.

5.3.1 Tangency

Theorem 5.1 If a point of the envelope has a tangent of slope $\pm 1/2$, then this point must be on the boundary of the shadow of \mathcal{D} .

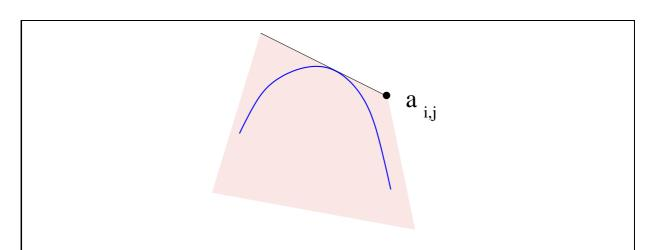


Figure 13: A point of the envelope at which the tangent has a slope $\pm 1/2$, is necessarily on the boundary of the shadow of \mathcal{D} , this means that there is a point $a_{i,j}$ of the defect $\overline{\mathcal{D}}$ on the tangent.

proof:

Let $\bar{t} \in]T_{i-1}, T_i]$ be such that the point $(\bar{t}, X_c(\bar{t}))$ is a point of the envelope at which the tangent has slope +1/2 (resp. -1/2). Let $\alpha = z_c(\bar{t})$, i.e. we have $X_c(\bar{t}) = \hat{X}(\alpha, \bar{t})$. Since on the envelope we have $d\hat{X} = 0$, we see that at all times t we have:

$$\frac{dX_c(t)}{dt} = \left. \frac{\partial \hat{X}(z,t)}{\partial t} \right|_{z=z_c(t)}$$
(5-22)

and therefore we must have:

$$\frac{\partial \hat{X}(\alpha, t)}{\partial t} = \frac{1}{2} \quad (\text{resp.} - \frac{1}{2}), \tag{5-23}$$

and, from eq. (5-8), this implies that

$$y_i(\alpha) = 0$$
 (resp. $y_i(\alpha) = \infty$). (5-24)

Then, if $y_i(\alpha) = 0$ (resp. ∞), we see from eq. (5-8), that $\forall t \in]T_{i-1}, T_i]$:

$$\hat{X}(\alpha, t) = X_i(\alpha) + \frac{t - T_i}{2} \qquad (\text{resp. } X_i(\alpha) - \frac{t - T_i}{2}). \tag{5-25}$$

and in particular at $t = \bar{t}$, we have:

$$X_c(t) = X_i(\alpha) + \frac{\bar{t} - T_i}{2} \qquad (\text{resp. } X_i(\alpha) - \frac{\bar{t} - T_i}{2}), \tag{5-26}$$

which means that the tangent to the envelope at point \bar{t} , passes through the point $a = \hat{X}(\alpha, T_i)$ at time T_i :

$$a = \hat{X}(\alpha, T_i). \tag{5-27}$$

Then, notice that $y_i(\alpha) = e^{\hat{Y}(\alpha, T_i - \frac{1}{2})}$ can be equal to 0 or ∞ , only if $\hat{Y}(z, T_i - \frac{1}{2})$ has a singularity at $z = \alpha$. Because of eq. (4-31), we see that, singularities of $\hat{Y}(z, T_i - \frac{1}{2})$ can occur only if $V'(a, T_i)$ has a singularity.

Remember that V'(x,t) has no singularity on $\mathcal{D}(t)$, it has singularities only at the defects $\overline{\mathcal{D}}(t)$, and thus, this means that the point (a,T_i) belongs to the defect $\overline{\mathcal{D}}$. But we know that the point $(X_c(\bar{t}),t)$ belongs to \mathcal{D} , and the slope between the points (a,T_i) and $(X_c(\bar{t}),t)$ is equal to $\pm \frac{1}{2}$, i.e. the point $(X_c(\bar{t}),t)$ is in the shadow of the defect (a,T_i) .

5.3.2 Local Convexity

In the classical case, where $q^t \alpha(t)/\beta(t)$ is constant, we have a convexity property:

Theorem 5.2 If $q^t \alpha/\beta$ is constant in time, the liquid region is locally convex.

proof:

The density at time t must have a real support, starting at a branchpoint, i.e. at $X_c(t)$. Consider that, up to a reparametrization of z, and up to trivial translations in t and \hat{X} , we can write locally, near the branchpoint point $X_c(0)$ we write:

$$\hat{X}(z,t) = X_c + X_t t + \frac{1}{2} X_{z,z} z^2 + X_{z,t} z t + \dots$$
 (5-28)

and up to a rescaling of z, we assume $X_{z,z} = 1$. Notice from eq. (5-11), that the assumption $q^t \alpha/\beta$ constant guarantees that $\hat{X}(z,t)$ is linear in t, there is no t^2 term.

The branch point at time t is at $z_c(t)$ given by $d\hat{X}(z,t)/dz = 0$, i.e.:

$$z_c(t) = -X_{z,t} \ t + \dots {(5-29)}$$

i.e., the envelope $X_c(t) = \hat{X}(z_c(t), t)$ is, up to order 2:

$$X_c(t) = X_c + X_t t - \frac{X_{z,t}^2}{2} t^2 + O(t^2)$$
 (5-30)

Our assumption on the reality of the supports, implies that $X_c(t) \in \mathbb{R}$ for all t, and therefore X_t and $X_{z,t}^2$ must be real quantities.

The point \bar{z} such that $X(z,t) = X(\bar{z},t)$ is:

$$\bar{z} = 2z_c(t) - z + \dots \tag{5-31}$$

The function y(z) is then given by solving eq. (5-8):

$$y(z,t') = q^{t'-T_i+\frac{1}{2}} \frac{\alpha(t')}{\beta(t')} \frac{1-2(X_t+X_{z,t}z+\ldots)}{1+2(X_t+X_{z,t}z+\ldots)}$$

$$= q^{t'-T_i+\frac{1}{2}} \frac{\alpha(t')}{\beta(t')} \frac{1-2X_t}{1+2X_t} \left(1 - \frac{4X_{z,t}z}{1-4X_t^2} + \ldots\right)$$
(5-32)

and therefore

$$\frac{y(z,t')}{y(\bar{z},t')} \sim 1 - \frac{8X_{z,t}}{1 - 4X_t^2} (z - z_c(t)) + \dots$$
 (5-33)

and the density $\rho(x,t) = \frac{1}{2i\pi} \ln \frac{y(\bar{z})}{y(z)}$, with $x = \hat{X}(z,t)$ is, up to order 2:

$$\rho(x,t) = \frac{4X_{z,t}}{i\pi (1 - 4X_t^2)} (z - z_c(t)) + \dots = \frac{4\sqrt{2}}{\pi (1 - 4X_t^2)} \sqrt{X_{z,t}^2 (X_c(t) - x)} + \dots$$
 (5-34)

This implies that $X_{z,t}^2(X_c(t)-x) \geq 0$ in the liquid region. If the liquid region is above $X_c(t)$, we must have $X_{z,t}^2 < 0$, and if the liquid region is below $X_c(t)$, we must have $X_{z,t}^2 > 0$. In all cases, the liquid region is locally convex. \square

Remark 5.2 If we are not in the classical case, i.e. if $q^t \alpha/\beta$ is not constant, then $\hat{X}(z,t)$ is not linear in t, there maybe a second derivative $X_{t,t} \neq 0$, and the envelope is locally:

$$X_c(t) = X_c + X_t t + \frac{X_{t,t} - X_{z,t}^2}{2} t^2 + O(t^2)$$
(5-35)

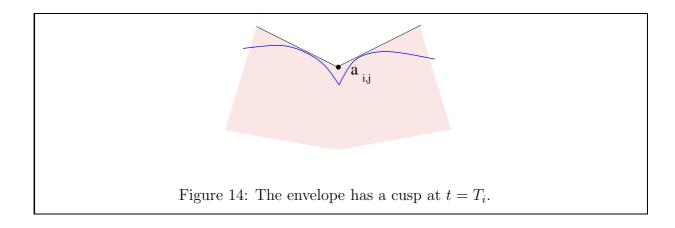
and although $X_{z,t}^2$ has a constant sign, $X_{t,t} - X_{z,t}^2$ can have any sign, and the envelope is not necessarily convex.

5.3.3 Cusps

Notice that $\hat{Y}(z,t)$ is discontinuous at $t=T_i$, i.e. there is a left value and a right value. This implies that dX_c/dt has a right tangent and left tangent, and thus generically, the envelope has cusps at $t=T_i$.

5.3.4 Genus and holes

Condition 6 of section 4.2, i.e. eq. (4-14) tells us that the spectral curve must have at least as many non trivial cycles as the number of holes in our domain, i.e. the genus of our spectral curve is at least the number of holes, and generically, it coincides with the number of holes.



In particular, if we consider a simply connected domain \mathcal{D} with no holes, we can expect to have genus 0, which means that the functions $\hat{X}(z,t)$ and $\hat{Y}(z,t)$ are analytical functions of a complex variable z. The Riemann surface in which z lives can be chosen as a domain of the complex plane.

6 Asymptotic regimes

Of course, our model depends on so many parameters (shape of the domain, coefficients $\alpha(t')$, $\beta(t')$, potentials V_t , ...) that it is almost impossible to classify all possible asymptotic regimes. However, a few asymptotic regimes are more relevant for applications in statistical physics or algebraic geometry.

We classify them into 2 kinds:

- macroscopic asymptotic regimes, which describe the behavior of the partition function, i.e. the statistics of our TASEP model at the scale of the size of the domain. Typically, we shall consider asymptotic behaviors for large size, of for small $\ln q$.
- microscopic asymptotic regimes, which describe the statistics of our TASEP particles in a very small region of the domain, typically, the behavior in the bulk, or near the edges, especially near special points, like near the envelope, or near cusps of the envelope.

Let us comment a few of them, and let us emphasize that our method, works for all possible asymptotic regimes, and it gives not only the leading order asymptotics, it gives the full asymptotic expansion to all orders.

6.1 Classical case q=1, and large size asymptotics

Classical means that we choose q = 1. Here, we shall assume that the weights $\alpha(t') = \beta(t') = 1$ are constant, although the general case is doable by the same methods.

Consider a domain \mathcal{D} whose size is $T = t_{\text{max}} - t_{\text{min}}$. Assume that there are k defects, and k does not depend on T:

$$k = O(1). (6-1)$$

The defects are at times $T_i = T\tau_i$, where τ_i are independent of T, and the defect at time T_i is the union of m_i intervals:

$$\overline{\mathcal{D}}(T_i) = \bigcup_{j=1,\dots,m_i} [Ta_{i,j}, Tb_{i,j}] \tag{6-2}$$

where again $a_{i,j}$ and $b_{i,j}$ don't depend on T.

Assume also that the number of particles N scales like T:

$$N = \mathcal{N}T,\tag{6-3}$$

and the number of particles $n_{i,j}$ in each interval $[a_{i,j}, b_{i,j}]$ scales like T:

$$n_{i,j} = \mathcal{N}_{i,j} T, \tag{6-4}$$

and of course $\forall i$

$$\sum_{i} \mathcal{N}_{i,j} = \mathcal{N}. \tag{6-5}$$

See fig 15.

6.1.1 The spectral curve

The spectral curve equations eq. (4-31) are:

$$\begin{cases} \hat{X}_i - \hat{X}_{i-1} = -\frac{T}{2} (\tau_i - \tau_{i-1}) \tanh \frac{\hat{Y}_i}{2} \\ \hat{Y}_{i+1} - \hat{Y}_i = -V_i'(\hat{X}_i) \end{cases}$$
 (6-6)

where we choose the potentials V_i according to eq. (3-14):

$$V_i'(X) = f'(X) + \sum_{i=1}^{m_i} \psi(X - Ta_{i,j}) - \psi(X - Tb_{i,j})$$
(6-7)

where f' has no singularity, and $\psi = \Gamma'/\Gamma$ is the digamma function. We used the well known property of ψ that:

$$\sum_{i=1}^{n} \frac{1}{x-i} = \psi(x) - \psi(x-n). \tag{6-8}$$

Moreover, the last matrix of the chain $M_k = M(t_{\text{max}}) = \text{diag}(\lambda_j)$ is not integrated upon. Its spectrum is $\mathcal{D}(t_{\text{max}})$, i.e. it is delimited by the intervals $[Ta_{k,j}, Tb_{k,j}]$. Then, equation eq. (4-8) reads:

$$\hat{Y}_{k} \underset{X_{k} \to \text{e.v. of } M_{k}}{\sim} \sum_{j=1}^{m_{k}} \sum_{i=Ta_{k,j}}^{Tb_{k,j}} \frac{1}{X_{k} - i} = \sum_{j=1}^{m_{k}} \psi(X_{k} - Ta_{k,j}) - \psi(X_{k} - Tb_{k,j})$$
 (6-9)

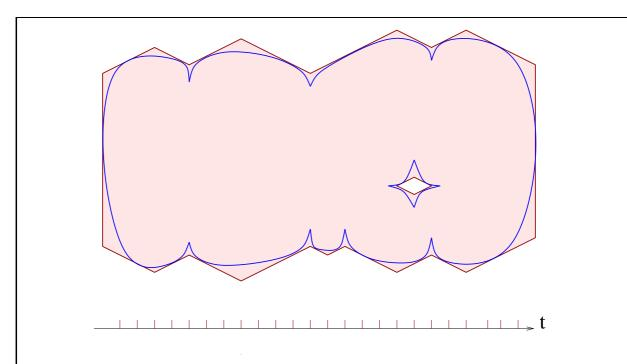


Figure 15: A polygonal domain with k defect at times $T_i = T\tau_i$. The envelope of the spectral curve, is the algebraic curve of smallest degree, tangent to all boundaries.

6.1.2 Rescaling

Since our model is defined as a formal power series, and we are looking for the large T expansion, we should try to find the spectral curve in the large T expansion. In that purpose we rescale the variables:

$$\hat{X}_i = Tx_i \qquad , \qquad \hat{Y}_i = \ln y_i, \tag{6-10}$$

and we use Stirling's asymptotic formula for the Γ and ψ functions, see appendix A:

$$\psi(x) \sim \ln x - \frac{1}{2x} - \sum_{n=1}^{\infty} \frac{B_{2n}}{2n \, x^{2n}},$$
 (6-11)

where B_n are the Bernouilli numbers.

That gives:

$$\frac{y_{i+1}}{y_i} = \prod_{j=1}^{m_i} \frac{x_i - b_{i,j}}{x_i - a_{i,j}} \left(1 + \text{regular} + O(1/T) \right)$$
 (6-12)

where the O(1/T) term is, to each power of T^{-1} , a rational function of x_i with poles at $a_{i,j}$ or $b_{i,j}$, plus possibly an arbitrary analytical function with no singularity. We also have:

$$y_k \sim \prod_{j=1}^{m_k} \frac{x_k - a_{k,j}}{x_k - b_{k,j}} \left(1 + \text{regular} + O(1/T) \right)$$
 (6-13)

where the O(1/T) term is, to each power of T^{-1} , a rational function of x_k with poles at $a_{k,j}$ or $b_{k,j}$, plus possibly an arbitrary analytical function with no singularity.

We also have from eq. (6-6):

$$x_i - x_{i-1} = \frac{\tau_i - \tau_{i-1}}{2} \frac{1 - y_i}{1 + y_i} \tag{6-14}$$

i.e.

$$y_i = \frac{\tau_i - \tau_{i-1} - 2(x_i - x_{i-1})}{\tau_i - \tau_{i-1} + 2(x_i - x_{i-1})}.$$
(6-15)

6.1.3 Singularities

We see from eq. (6-12),and eq. (6-13), that if $x_i = a_{i,j}$, the ratio y_i/y_{i+1} has a zero, and thus either y_i has a zero, or y_{i+1} has a pole, or both.

In fact, since y_i and y_{i+1} are multivalued function of x_i , there might be several points on the spectral curve such that $x_i = a_{i,j}$. In that case, it may happen that $y_i = 0$ corresponds to $x_i = a_{i,j}$ in one sheet, and $y_{i+1} = \infty$ corresponds to $x_i = a_{i,j}$ in another sheet. Or if both y_i has a zero, and y_{i+1} has a pole at the same point, this means that $x_i - a_{i,j}$ has a double zero, i.e. dx_i has a zero, and this means that we are at a branchpoint, i.e. the point where two sheets meet.

Therefore, we shall assume that generically both possibilities occur, and we conclude that:

• y_i has a zero when $x_i = a_{i,j}$ or $x_{i-1} = b_{i-1,j}$, and has a pole when $x_i = b_{i,j}$ or $x_{i-1} = a_{i-1,j}$.

Since the x_i 's and y_i 's have only meromorphic singularities, it is natural to look for an algebraic solution, i.e. such that x_i and y_i are meromorphic functions on an algebraic curve \mathcal{L} . Indeed, our freedom to choose the potential V_t can be used to eliminate all the singularities except those described above.

The problem then consists in finding algebraic functions x_i , y_i , such that:

- $\bullet \ x_i x_{i-1} = \frac{\tau_i \tau_{i-1}}{2} \ \frac{1 y_i}{1 + y_i},$
- y_i has a simple zero when $x_i = a_{i,j}$ or $x_{i-1} = b_{i-1,j}$, and has a simple pole when $x_i = b_{i,j}$ or $x_{i-1} = a_{i-1,j}$.
- the density measures $\frac{1}{2i\pi} \ln \left(\frac{y_i(\bar{z})}{y_i(z)} \right) dx_i(z)$ (where $x_i(z) = x_i(\bar{z})$ are the two points on each side of the support) must have their supports in \mathcal{D} (in particular the supports are real). Those reality conditions for an algebraic curve, are closely related to the conditions which defines the Harnack curve in Kenyon-Okounkov-Sheffield [48].

6.1.4 The large size limit: Harnack curve

So, we have to find a spectral curve, and its envelope, satisfying many equations (which give the poles and zeroes), as well as many reality conditions. Since we have only meromorphic types of singularities (poles), it is natural to look for real algebraic spectral curves.

It is also natural to look for minimal degree algebraic curves, i.e. having just the number of poles and zeroes implied by our equations and no other poles. In fact introducing other poles would most probably break the condition on the homology of steepest descent paths. Also we can again use our freedom to choose the potential V_t in order to reduce the degree, so that we eliminate all the singularities except those described above.

An envelope and spectral curve having all the required properties can be found from the work of Kenyon-Okounkov-Sheffield [48], and they proved that their envelope is indeed the limit shape of the liquid domain to leading order at large T.

Their spectral curve is a Harnack curve, and the envelope $x_c(\tau)$ is an algebraic curve given by a polynomial equation

$$P(x_c, \tau) = 0 \tag{6-16}$$

where P is a real polynomial, which has some very special properties.

In particular, it satisfies all the properties we want for our envelope, and also, being a maximal Harnack curve means that the area enclosed by the envelope is maximal. Another property, is that the genus of P, is exactly the number of holes of the domain in the envelope.

6.1.5 Recipe for an algebraic spectral curve

Therefore, let us make the assumption that the spectral curve is the algebraic curve of smallest degree satisfying all the constraints. We shall discuss the consistency of that assumption in section 6.1.7 below.

The problem we have to solve in order to find the spectral curve is then:

- Find a Riemann surface whose genus is equal to the number of holes in \mathcal{D} .
- Find 2 meromorphic functions u(z) and v(z), with only simple poles, and let us denote the set of poles as $\infty_{i,j}$, $i = 0, \ldots, k, j = 1, \ldots, m_i$.
- We denote

$$x(z,\tau) = u(z) + \tau v(z), \tag{6-17}$$

and $\forall i$:

$$x_i(z) = u(z) + \tau_i v(z).$$
 (6-18)

and we require that $\forall i, j$ (cusp condition):

$$\operatorname{Res}_{\infty_{i,i}} x_i(z) = 0 \tag{6-19}$$

• The meromorphic functions u(z) and v(z) must be such that $\forall i, j$:

if
$$i < k \quad \exists z$$
 such that $x_i(z) = a_{i,j}$ and $v(z) = -\frac{1}{2}$, (6-20)

if
$$i > 0$$
 $\exists z$ such that $x_i(z) = a_{i,j}$ and $v(z) = +\frac{1}{2}$, (6-21)

if
$$i < k \quad \exists z$$
 such that $x_i(z) = b_{i,j}$ and $v(z) = +\frac{1}{2}$, (6-22)

if
$$i > 0$$
 $\exists z$ such that $x_i(z) = b_{i,j}$ and $v(z) = -\frac{1}{2}$. (6-23)

• and we have the filling fractions:

$$\frac{1}{2i\pi} \int_{[a_{i,j},b_{i,j}]} \frac{x_i(z)}{y(z)} \, dy(z) = \mathcal{N}_{i,j} \tag{6-24}$$

where

$$y(z) = \frac{1 - 2v(z)}{1 + 2v(z)},\tag{6-25}$$

and where we assume that the number of particles in $[a_{i,j}, b_{i,j}]$ is $n_{i,j} = T \mathcal{N}_{i,j}$.

Explicit examples for given domains (hexagon, cardioid) are treated in section 7.

6.1.6 Envelope of the liquid region

The envelope of the liquid region corresponding to the spectral curve above, is obtained as follows:

the branchpoints $z_c(\tau)$ are solutions of $dx(z_c, \tau) = 0 = du(z_c) + \tau dv(z_c)$, and in fact, it is much easier to compute τ as a function of z_c , namely:

$$\tau = -\frac{du(z_c)}{dv(z_c)}. (6-26)$$

Then, one computes $x_c(\tau) = x(z_c(\tau), \tau)$, and again, it is easier to parametrize this equation by z_c , that gives:

$$x_c(\tau) = \begin{cases} \tau = -\frac{du(z_c)}{dv(z_c)} \\ x_c = u(z_c) - v(z_c) \frac{du(z_c)}{dv(z_c)} \end{cases}$$
 (6-27)

We see that the envelope is an algebraic curve, and from section 5.3.1,we know that it is an algebraic curve tangent to the boundary of the shadow of \mathcal{D} , with cusps at $\tau = \tau_i$, and whose genus is the same as the number of holes of \mathcal{D} .

Again, explicit examples of envelopes are given in section 7. For example, the envelope of an hexagonal domain is the ellipse tangent to all sides of the hexagon, see fig 17.

Recovering the spectral curve from the envelope:

Assume that we know the envelope $x_c(\tau_c)$, i.e. the algebraic curve tangent to the boundaries of \mathcal{D} . Let us explain how to recover the full spectral curve $x(z,\tau)$.

Given the equation of the envelope $x_c(\tau_c)$ (which is a multivalued algebraic function), one can choose locally $z = \tau_c$ as a local parameter. One finds that the spectral curve is (at least in the domain of τ where τ_c can be chosen as a local parameter):

$$\begin{cases} x(z,\tau) = x_c(z) + (\tau - z) v(z), \\ y(z) = \frac{1 - 2v(z)}{1 + 2v(z)}, & \text{where} \quad v(z) = \frac{dx_c(z)}{dz}. \end{cases}$$
 (6-28)

Therefore, knowing the envelope allows to recover the full spectral curve, i.e. the functions $x(z,\tau)$ and y(z).

6.1.7 Large size Asymptotic expansion

Now, suppose that we have found those functions, and that we have indeed found the correct spectral curve. The spectral curve is then the pair of functions $S_t = (\hat{X}(z,t), \hat{Y}(z,t))$, i.e., up to a symplectic transformation:

$$S = (Tu(z), \ln(y(z))), \tag{6-29}$$

and we notice that u(z) and y(z) do not depend on T, therefore we have $F_g(Tu, \ln y) = T^{2-2g}F_g(u, \ln y)$.

And thus, from theorem 4.1, we have the full large T asymptotic expansion:

Conjecture 6.1 $\ln \mathcal{Z}$ has the large size T expansion

$$\ln \mathcal{Z} \sim \sum_{g=0}^{\infty} T^{2-2g} F_g(u, \ln y).$$
 (6-30)

where the meromorphic functions u(z) and y(z) are computed by solving the requirements of section 6.1.5, and F_g is the $g^{\rm th}$ symplectic invariant defined in [27].

sketch of a possible proof:

A hint to that conjecture, is that the leading large T densities are governed by $F_0(u, \ln y)$, and it can be seen that this coincides with the limit shape found by Kenyon-Okounkov-Sheffield [48].

In order to prove this conjecture, relying on the work of [33], we only have to prove that we have indeed found the correct spectral curve, and that our guess (that u and v are algebraic functions of smallest possible degree) is correct.

In principle, this means proving that the integration paths in our TASEP matrix model, are indeed the steepest descent paths for our potentials, but this seems too difficult. For matrix models with polynomial potentials, this is usually proved by the Riemann-Hilbert method of Deift & co [17].

Another possible proof, is to prove this order by order in some formal parameter, especially if the model tends to a Gaussian matrix integral in the small parameter limit.

One suggestion is to notice that in our matrix model, the potentials V_t may depend on T, and our spectral curve can be expected to depend on T, and somehow, the Harnack curve gives only the leading term:

$$S(T) = S_{\infty} + O(1/T) \tag{6-31}$$

where S_{∞} is given by the Harnack curve of [48]. Indeed, we have not really taken into account the O(1/T) term in eq. (6-12) and eq. (6-13).

However, we have some freedom in the choice of V_t , and we can choose any V_t provided that the spectral curve satisfies eq. (6-12) and eq. (6-13), and in particular, we may choose the spectral curve S_{∞} , which does satisfy eq. (6-12) and eq. (6-13), with the O(1/T) term vanishing. In other words, we use the freedom of choosing the potentials V_t , and we define V_t from the spectral curve through eq. (6-12), instead of the contrary.

Somehow, we go backwards. we first construct the spectral curve \mathcal{S}_{∞} , and then we construct the potentials V_t which correspond to it.

This very special choice of V_t guarantees that \mathcal{S}_{∞} is the spectral curve of our model, and then it is independent of T \square .

6.2 Quantum case

Now we consider $q \neq 1$. We also assume for simplicity that the weights $\alpha(t') = \beta(t') = 1$ are constant.

The potential $\tilde{U}_i(Y)$ appearing in eq. (4-30) is:

$$e^{-\tilde{U}_i(Y)}$$
 = $e^{-(T_i - T_{i-1})\frac{Y}{2}} \frac{g(-e^{-Y} q^{T_i - T_{i-1}})}{g(-e^{-Y})}$

$$(6 - 32)$$

where $g(y) = \prod_{j=1}^{\infty} (1 - q^j/y)$ is the q-product (it is a quantum deformation of the Γ -function, see appendix A). And thus:

$$\tilde{U}_{i}'(Y) = \frac{T_{i} - T_{i-1}}{2} + \psi_{q}(-e^{-Y}) - \psi_{q}(-e^{-Y}) q^{(T_{i} - T_{i-1})}$$
(6-33)

where $\psi_q(x) = xg'(x)/g(x) = \sum_{j=1}^{\infty} q^j/(x - q^j)$.

Thus, eq. (4-31) gives:

$$\hat{X}_i - \hat{X}_{i-1} = \frac{T_i - T_{i-1}}{2} + \sum_{i=0}^{T_i - T_{i-1} - 1} \frac{1}{1 + q^j e^{-\hat{Y}_i}}$$
(6-34)

and at intermediate times $T_{i-1} \leq t \leq T_i$:

$$\hat{X}(z,t) = \hat{X}_i(z) + \frac{t - T_i}{2} - \sum_{j=0}^{T_i - t - 1} \frac{1}{1 + q^j e^{-\hat{Y}_i(z)}}$$
(6-35)

We choose the same domain \mathcal{D} as in the classical case, i.e. a domain which scales with a factor $T=t_{\max}-t_{\min}$.

Several possibilities may occur:

- The regime $T \ll \frac{1}{\ln q}$, is more or less the same as q = 1, which we have studied in the previous section, i.e. there is a liquid region of typical size T.
- In the regime $T \gg \frac{1}{|\ln q|}$, there is a liquid region of typical size $1/|\ln q|$, and most of the domain \mathcal{D} is in a frozen phase.
- In the intermediate regime $q^T \sim O(1)$, the liquid phase if of typical size $T \sim \frac{1}{\ln q}$. This is the most interesting regime.

6.3 Case $q^T \sim O(1)$

We consider the regime where T is large and $\ln q$ is small, and $q^T \sim O(1)$. We define:

$$q^T = \mathfrak{q} \tag{6-36}$$

Then we shall repeat most of the steps of the classical case q=1. First we rescale:

$$x_i = q^{\hat{X}_i}$$
 , $y_i = e^{\hat{Y}_i}$, $\tau = t/T$. (6-37)

6.3.1 Equation of the spectral curve

The equations eq. (4-31) read:

$$\frac{y_{i+1}}{y_i} = \mathfrak{q}^{(\tau_{i+1} - \tau_i)} \prod_{j=1}^{m_i} \frac{x_i - \mathfrak{q}^{b_{i,j}}}{x_i - \mathfrak{q}^{a_{i,j}}} \left(1 + \text{regular} + O(\ln q) \right)$$
 (6-38)

$$y_k = \prod_{i=1}^{m_k} \frac{x_i - \mathfrak{q}^{a_{i,j}}}{x_i - \mathfrak{q}^{b_{i,j}}} \left(1 + \text{regular} + O(\ln q) \right)$$
 (6-39)

And to leading order at small $\ln q$ we have:

$$\frac{x_{i-1}}{x_i} = \mathfrak{q}^{-\frac{\tau_i - \tau_{i-1}}{2}} \frac{y_i + \mathfrak{q}^{\tau_i - \tau_{i-1}}}{y_i + 1} (1 + O(\ln q)))$$
 (6-40)

Notice that those equations imply only meromorphic singularities for y_i and x_i , and again, it is natural to look for an algebraic spectral curve. Notice that if y_i has a zero (resp. a pole) at z, then we have $x_{i+1}(z) = \mathfrak{q}^{-(\tau_{i+1}-\tau_i)}x_i(z)$ (resp. $x_{i-1}(z) = \mathfrak{q}^{(\tau_{i-1}-\tau_i)}x_i(z)$).

6.3.2 Recipe for an algebraic spectral curve

Therefore, let us make the assumption that our functions $x_i(z)$ are algebraic of smallest possible degree satisfying all the constraints. The consistency of that assumption can be discussed like in section 6.1.7 for q = 1, and we discuss it again in section 6.3.4 below.

The problem we have to solve in order to find the spectral curve is then:

- Find a Riemann surface whose genus is equal to the number of holes in \mathcal{D} .
- Find 2 meromorphic functions u(z) and v(z), with only simple poles, and let us denote the set of poles as $\infty_{i,j}$, $i=0,\ldots,k,\ j=1,\ldots,m_i$.
- We denote

$$x(z,\tau) = \mathfrak{q}^{\tau/2}u(z) + \mathfrak{q}^{-\tau/2}v(z),$$
 (6-41)

and $\forall i$:

$$x_i(z) = x(z, \tau_i) = \mathfrak{q}^{\tau_i/2} u(z) + \mathfrak{q}^{-\tau_i/2} v(z).$$
 (6-42)

and we require that $\forall i, j$ (cusp condition):

$$\operatorname{Res}_{\infty_{i,i}} x_i(z) = 0 \tag{6-43}$$

• The meromorphic functions u(z) and v(z) must be such that $\forall i, j$ (tangency conditions):

if
$$i < k \quad \exists z$$
 such that $x_i(z) = \mathfrak{q}^{a_{i,j}}$ and $x_{i+1}(z) = \mathfrak{q}^{a_{i,j} - \frac{\tau_{i+1} - \tau_i}{2}}$, $(6-44)$ if $i > 0 \quad \exists z$ such that $x_i(z) = \mathfrak{q}^{a_{i,j}}$ and $x_{i-1}(z) = \mathfrak{q}^{a_{i,j} + \frac{\tau_{i-1} - \tau_i}{2}}$, $(6-45)$ if $i < k \quad \exists z$ such that $x_i(z) = \mathfrak{q}^{b_{i,j}}$ and $x_{i+1}(z) = \mathfrak{q}^{b_{i,j} + \frac{\tau_{i+1} - \tau_i}{2}}$, $(6-46)$ if $i > 0 \quad \exists z$ such that $x_i(z) = \mathfrak{q}^{b_{i,j}}$ and $x_{i-1}(z) = \mathfrak{q}^{b_{i,j} - \frac{\tau_{i-1} - \tau_i}{2}}$. $(6-47)$

• and we have the filling fractions:

$$\frac{1}{2i\pi} \int_{[a_{i,j},b_{i,j}]} \hat{Y}_i(z) \, d\hat{X}_i(z) = n_{i,j} \tag{6-48}$$

where $x_i = q^{\hat{X}_i}$ and \hat{Y}_i is obtained by solving eq. (6-34).

Explicit examples for given domains (hexagon) are treated in section 7.

6.3.3 Envelope

The envelope is given by the branchpoints $z_c(t)$ solutions of $dx(z_c, \tau) = 0$, and again, it is easier to find τ as a function of z_c than the contrary. We have:

$$q^t = \mathfrak{q}^{\tau} = -\frac{dv(z)}{du(z)}. (6-49)$$

The envelope $X_c(t)$ is also better given in a parametric form with the parameter z_c as:

$$\begin{cases}
q^t = -\frac{dv(z_c)}{du(z_c)} \\
q^{X_c} = q^{t/2} u(z_c) + q^{-t/2} v(z_c)
\end{cases}$$
(6-50)

Since u and v are meromorphic, this implies that q^t and q^{X_c} are related by a polynomial equation:

$$P(q^t, q^{X_c}) = 0. (6-51)$$

Again, we claim that this polynomial is the same as the Harnack curve of Kenyon-Okounkov-Sheffield [48].

In other words, the plane curve $x_c(q^t) = q^{X_c(t)}$, is an algebraic plane curve inscribed in the image of the domain \mathcal{D} under the map $(x,t) \to (q^x,q^t)$.

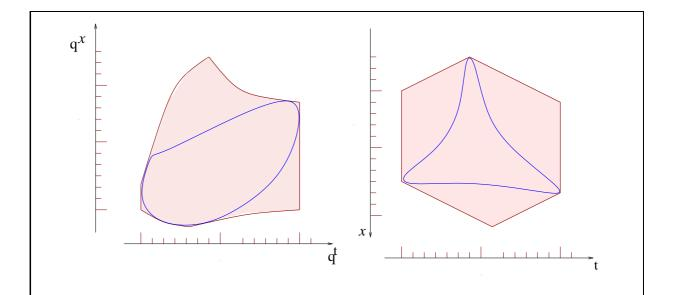


Figure 16: The envelope of the liquid region, is the smallest degree algebraic plane curve, tangent to the image of the hexagon under $(x, t) \to (q^x, q^t)$.

Recovering the spectral curve from the envelope:

Assume that we know the envelope $X_c(t)$, or, writing $x_c = q^{X_c}$ and $z = q^{t/2}$, assume that we know the plane curve $x_c(z)$, i.e. an algebraic curve tangent to the boundaries of the image of \mathcal{D} under $(x,t) \to (q^x,q^{t/2})$. Let us explain how to recover the full spectral curve $x(z,\tau)$.

Given the equation of the envelope $x_c(q^{t/2})$ (which is a multivalued algebraic function), one can choose locally $z = q^{t/2}$ as a local parameter.

One finds that the spectral curve is (at least in the domain of t where q^t can be chosen as a local parameter):

$$x(z,t) = \frac{q^{t/2}}{2} \left(\frac{x_c(z)}{z} + x'_c(z) \right) + \frac{q^{-t/2}}{2} \left(zx_c(z) - z^2 x'_c(z) \right). \tag{6-52}$$

Therefore, knowing the envelope allows to recover the full spectral curve, i.e. the functions $x(z,\tau) = q^{\hat{X}(z,t)}$ and also $\hat{Y}_i(z)$ from eq. (6-34).

6.3.4 Small $\ln q$ Asymptotic expansion

Now, suppose that we have found those functions, and that we have indeed found the correct spectral curve. The spectral curve is then the pair of functions $S_t = (\hat{X}(z,t), \hat{Y}(z,t))$, i.e., up to a symplectic transformation:

$$S = \left(\frac{1}{\ln q} \ln (x(z,\tau)), \ln (y(z,\tau))\right), \tag{6-53}$$

and we notice that $x(z,\tau)$ and $y(z,\tau)$ do not depend on q, they depend only on \mathfrak{q} , therefore we have $F_g(\frac{1}{\ln q}\ln x, \ln y) = (\ln q)^{2g-2}F_g(\ln x, \ln y)$.

And thus, from theorem 4.1, we have the full large T asymptotic expansion:

Conjecture 6.2 $\ln \mathcal{Z}$ has the small $\ln q$ expansion

$$\ln \mathcal{Z} \sim \sum_{q=0}^{\infty} (\ln q)^{2g-2} F_g(\ln x, \ln y).$$
 (6-54)

where the meromorphic functions x(z) and y(z) are computed by solving the requirements of section 6.3.2, and F_g is the g^{th} symplectic invariant defined in [27].

A possible proof could follow the same ideas which we discussed in section 6.1.7 for q = 1.

6.4 Microscopic asymptotics

It is a truism to say that since our model is a matrix model, it has all the local universal behaviors of matrix models.

6.4.1 Zoom near a point

Let us choose a point (x_0, t_0) anywhere in the plane (it can be in or outside the domain, or on the border).

Let us rescale x and t with some scaling parameter s, with some exponents α and δ , i.e. we write:

$$x = x_0 + s^{\alpha} \xi$$
 , $t = t_0 + s^{\delta} \tau$. (6-55)

Also, on the spectral curve, we choose a point z_0 such that $\hat{X}(z_0, t_0) = x_0$, and we rescale it by choosing a rescaled local parameter ζ :

$$z = z_0 + s^{\gamma} \zeta. \tag{6-56}$$

We rewrite the asymptotics of the functions $\hat{X}(z,t)$ and $\hat{Y}(z,t)$ in terms of those rescaled variables:

$$\hat{X}(z,t) = x_0 + s^{\alpha} \hat{\xi}(\zeta,\tau) + o(s^{\alpha})$$
 , $\hat{Y}(z,t) = y_0 + s^{\beta} \hat{\eta}(\zeta,\tau) + o(s^{\beta})$. (6-57)

If the exponents $\alpha, \beta, \gamma, \delta$ are well chosen, then the spectral curve $\mathcal{S}_{\text{zoom}} = (\xi(\zeta,\tau),\eta(\zeta,\tau))$, is a regular spectral curve (it has only branchpoints of square-root types). We call this curve, the **blow up** of the spectral curve (\hat{X},\hat{Y}) near the point (x_0,t_0) . In practice, finding the blow up is a rather trivial task, it merely consists in finding the first non-vanishing terms in the Taylor expansion near a point.

From [27], we have that the correlation functions $W_n^{(g)}(x_1,\ldots,x_n;t)$:

$$\sum_{q} W_n^{(g)}(x_1, \dots, x_n; t) = \left\langle \operatorname{tr} \frac{1}{x_1 - M_t} \operatorname{tr} \frac{1}{x_2 - M_t} \dots \operatorname{tr} \frac{1}{x_n - M_t} \right\rangle_c$$
 (6-58)

behave at small s like:

$$W_n^{(g)}(x_1, \dots, x_n; t) \sim s^{(2-2g-n)(\alpha+\beta)-n\alpha} \omega_n^{(g)}(\xi_1, \dots, \xi_n; \tau) (1 + o(s^0)),$$
 (6-59)

where $\omega_n^{(g)}$ are the "symplectic invariants" correlation functions of [27] associated to the spectral curve $\mathcal{S}_{\text{zoom}}$.

In other words, since the correlation functions are symplectic invariant correlators of a spectral curve S, their local behavior is, to leading order, given by the symplectic invariant correlators of the blown up spectral curve. This theorem found in [27] is very easy to prove by recursion on n and g (see appedix B).

Therefore, it suffices to find the blown up spectral curve to characterize the leading behavior of the correlation functions near a point.

6.4.2 Airy kernel near regular boundaries of the liquid region

Near a regular point of the envelope $X_c(t_0)$, we have $d\hat{X}/dz = 0$ at $t = t_0$ and thus, we have a Taylor expansion in z of the form:

$$\hat{X}(z,t) \sim X_0(t) + (t - t_0)X_1(t)z + X_2(t)z^2 + \dots,$$
(6-60)

where each $X_i(t)$ has a regular Taylor expansion in $t-t_0$. Let us rescale:

$$z = s \zeta \qquad , \qquad t = t_0 + s\tau. \tag{6-61}$$

We have to the first few orders in s:

$$\hat{X}(z,t) = X_0(t_0) + s\left(\dot{X}_0\tau\right) + s^2\left(X_1\tau\zeta + X_2\zeta^2\right) + O(s^3).$$
 (6-62)

We also have

$$\dot{\hat{X}}(z,t) = \dot{X}_0 + s \ (X_1 \zeta \tau) + O(s^2), \tag{6-63}$$

and therefore

$$\hat{Y}(z,t) \sim Y_0 + s X_1 \zeta + O(s^2).$$
 (6-64)

The blown up curve is thus:

$$S_{Airy} = \begin{cases} x(\zeta, \tau) = \zeta \tau + \zeta^2 \\ y(\zeta, \tau) = \zeta \end{cases}, \tag{6-65}$$

which satisfies:

$$(y + \tau/2)^2 = x + \tau^2/4. \tag{6-66}$$

The spectral curves such that $\operatorname{Pol}_q(y) = \operatorname{Pol}_p(x)$ where Pol_q is a polynomial of degree q and Pol_p is a polynomial of degree p, appear in the so-called (p,q)-minimal models, i.e. in the classification of conformal field theories [49, 20]. It has central charge $c = 1 - 6(p - q)^2/pq$. Here, this is the (1,2) minimal model, with central charge c = -2, which is well known to be generated by the Airy differential system Ai'' = xAi, and the correlation functions are determinants of the Airy kernel. It is also well known to be related to the Tracy-Widom law of extreme eigenvalues statistics [70].

6.4.3 Pearcey kernel near cusps

We have a cusp each time a pole disappears, generically a simple pole. Thus we have a Laurent expansion in z starting at z^{-1} , and such that the residue of the pole vanishes at $t = t_0$, i.e.:

$$\hat{X}(z,t) \sim \frac{(t-t_0)v(t)}{z} + x_0(t) + u(t)z + \dots,$$
 (6-67)

and all the coefficients $v(t), x_0(t), u(t), \ldots$ have a regular Taylor expansion near $t = t_0$. Let us rescale $z = s\zeta/u(t_0)$ and $t = t_0 + s^2\tau/u(t_0)v(t_0)$, to order s, and up to constant terms, we have:

$$\hat{X}(z,t) = x_0 + s \left(\zeta + \frac{\tau}{\zeta}\right) + O(s^2), \tag{6-68}$$

and generically, \hat{Y} behaves like:

$$\hat{Y}(z,t) = y_0 - \frac{z}{v_0} + \dots {(6-69)}$$

The blown up curve is thus:

$$S_{Pearcey} = \begin{cases} x(\zeta, \tau) = \zeta + \frac{\tau}{\zeta} \\ y(\zeta, \tau) = \zeta \end{cases}, \tag{6-70}$$

and the local behaviors of correlation functions, are the correlation functions of that universal curve.

This is the spectral curve whose correlators are generated by the Pearcey kernel. We thus recover the well known Pearcey kernel behaviour [71].

6.4.4 Critical points

If we consider a point on the boundary, such that more derivatives vanish, typically we find that the spectral curve behaves locally like:

$$y(x) \sim y(a) + (x - x(a))^{\frac{p}{q}} + \dots$$
 (6-71)

It was shown in [27], that the correlation functions tend towards those of the (p,q) reduction of the K-P hierarchy, i.e. the (p,q) minimal model of central charge $c = 1 - 6(p-q)^2/pq$.

The model (3,2) of central charge c=0 is called "pure gravity", the model (5,2) of central charge c=-22/5 is called Lee-Yang, The model (4,3) of central charge $c=\frac{1}{2}$ is called the Ising model,... Their correlators are generated by determinantal formulae from a kernel involving the ψ -system associated to a non-linear equation of Gelfand-Dikii type (Painlevé I is the Gelfand-Dikii equation for pure gravity (3,2)). Some details can be found in [20,8].

6.4.5 Other local behaviors

Also, we expect that locally in the bulk of the liquid region, the behavior is given by the sine-kernel [10, 6, 43], and near vertical boundaries of the liquid region, we have $y(x) \sim y(a) + (x-a)^2$, i.e. we expect the (2, 1) model, described by the Hermit kernel of the "birth of a cut" (see [13, 34]). And we also expect to find the "Bead model" limit in the tentacles of the amoeba when $|T \ln q|$ is large, see [12].

However, these cases are such that the blown up curve is not regular, and we cannot directly apply the method of [27].

6.4.6 Arbitrary local behaviors

Then, one could easily invent some domains, for which a local blown up curve could be any spectral curve specified in advance, and by choosing sufficiently complicated domains one can obtain any limit law.

The classifications of all possible laws is more or less the classification of singularities of spectral curves, and it is more or less the classification of spectral curves themselves.

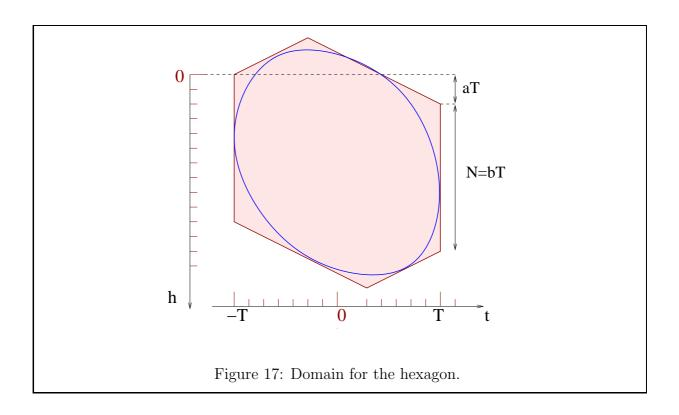
7 Examples

In this section, we illustrate our method by applying it to several classical examples, which were already studied in the literature with other methods. Here, however, we have a method to obtain not only the large size limit, but also all corrections to all orders.

7.1 The hexagon

Our domain \mathcal{D} is the hexagon of figure 17, with slopes $\pm \frac{1}{2}$.

We choose $t_{\text{max}} = -t_{\text{min}} = T$. We choose the weighs $\alpha(t) = \beta(t) = 1$ at all times. We write N = bT.



There is no defect, therefore we have k=1, the reduced matrix integral is a 2-matrix model with an external field:

$$\mathcal{Z}_{\text{hexagon}} = \int_{H_N} dM_0 \int_{iH_N} dR_1 e^{-\text{Tr } V_0(M_0)} e^{-\text{Tr } \tilde{U}_1(R_1)} e^{\text{Tr } R_1 (M_1 - M_0)}$$
(7-1)

where M_1 is the fixed following matrix:

$$M_1 = \operatorname{diag}(Ta + 1, Ta + 2, \dots, Ta + N) = T \operatorname{diag}(a + \frac{1}{T}, a + \frac{2}{T}, \dots, a + b).$$
 (7-2)

For V_0 , we can choose

$$e^{-V_0(X)} = \frac{1}{\Gamma(X)\Gamma(N+1-X)}$$
 (7-3)

7.1.1 The classical hexagon q = 1

We apply the recipe of section 6.1.5.

First, the domain has no hole, and we look for an algebraic curve of genus 0, therefore it can be parametrized by a uniformizing variable in the complex plane $z \in \mathbb{C}$. Let us look for 2 rational fractions u(z) and v(z), with 2 poles, and we write:

$$x(z,\tau) = u(z) + \tau v(z). \tag{7-4}$$

Up to a reparametrization of z, we choose the poles to be at z=0 and $z=\infty$. Moreover, we require that at $\tau=-1$ the pole at z=0 disappears, and that at $\tau=+1$ the pole at $z = \infty$ disappears, this implies that u and v and x are of the form:

$$x(z,\tau) = c + r\tau + \gamma \left((1-\tau)z + \frac{1+\tau}{z} \right), \tag{7-5}$$

$$u(z) = c + \gamma \left(z + \frac{1}{z}\right)$$
 , $v(z) = r + \gamma \left(-z + \frac{1}{z}\right)$. (7-6)

We define:

$$x_0(z) = x(z, -1) = c - r + 2\gamma z$$
 , $x_1(z) = x(z, 1) = c + r + 2\gamma/z$. (7-7)

Then we find the coefficients r, c, γ by solving the following system:

$$\begin{cases}
\exists z & \text{such that} & x_0(z) = 0 & \text{and} & v(z) = -\frac{1}{2}, \\
\exists z & \text{such that} & x_0(z) = b & \text{and} & v(z) = \frac{1}{2}, \\
\exists z & \text{such that} & x_1(z) = a & \text{and} & v(z) = \frac{1}{2}, \\
\exists z & \text{such that} & x_1(z) = a + b & \text{and} & v(z) = -\frac{1}{2}.
\end{cases}$$
(7-8)

We have 3 unknowns and 4 equations, but one can check that there are only 3 independent equations, and the system has a solution.

We easily find:

$$c = \frac{a+b}{2}$$
 , $r = \frac{a(1+b)}{2}$, $16\gamma^2 = (1-a)(1+a)b(b+2)$. (7-9)

Envelope

The branchpoints $z_c(\tau)$ are found from $x'(z_c, \tau) = 0$, and we find that there are two branchpoints:

$$z_c(\tau) = \pm \sqrt{\frac{1+\tau}{1-\tau}}. (7-10)$$

That gives:

$$x_c(\tau) = c + r\tau \pm 2\gamma\sqrt{1 - \tau^2},\tag{7-11}$$

or explicitely

$$x_c(\tau) = \frac{1}{2} \left(a + b + \tau \, a(1+b) \pm \sqrt{(1-\tau^2)(1-a^2)\,b(b+2)} \right). \tag{7-12}$$

One can easily check that this is the equation of the ellipse tangent to all sides of the hexagon. See the ellipse in fig.17.

7.1.2 The quantum hexagon $q \neq 1$

Now consider $q^T = O(1)$, and write:

$$\mathfrak{q} = q^T \tag{7-13}$$

and we shall define the \mathfrak{q} -numbers:

$$[\tau] = \frac{\mathfrak{q}^{-\frac{\tau}{2}} - \mathfrak{q}^{\frac{\tau}{2}}}{\mathfrak{q}^{-\frac{1}{2}} - \mathfrak{q}^{\frac{1}{2}}}.$$
 (7-14)

Let us now apply the recipe of section 6.3.2.

We write:

$$x(z,\tau) = \mathfrak{q}^{\tau/2}u(z) + \mathfrak{q}^{-\tau/2}v(z)$$
 (7-15)

where u and v are rational fractions with two poles. Up to a reparametrization of z, we choose the poles to be at z=0 and $z=\infty$. Moreover, we require that at $\tau=-1$ the pole at z=0 disappears, and that at $\tau=+1$ the pole at $z=\infty$ disappears, this implies that u and v and x are of the form:

$$x(z,\tau) = \frac{[1-\tau]}{[2]}(c+z) + \frac{[1+\tau]}{[2]}(r+\frac{d}{z}), \tag{7-16}$$

We define:

$$x_0(z) = x(z, -1) = c + z$$
 , $x_1(z) = x(z, 1) = r + \frac{d}{z}$. (7-17)

Then we find the coefficients r, c, d by solving the following system:

$$\begin{cases}
\exists z & \text{such that} & x_0(z) = 1 & \text{and} & x_1(z) = \mathfrak{q}^{-1}, \\
\exists z & \text{such that} & x_0(z) = \mathfrak{q}^b & \text{and} & x_1(z) = \mathfrak{q}^{b+1}, \\
\exists z & \text{such that} & x_1(z) = \mathfrak{q}^a & \text{and} & x_0(z) = \mathfrak{q}^{a-1}, \\
\exists z & \text{such that} & x_1(z) = \mathfrak{q}^{a+b} & \text{and} & x_0(z) = \mathfrak{q}^{a+b+1}.
\end{cases}$$
(7-18)

We have 3 unknowns and 4 equations, but one can check that there are only 3 independent equations, and the system has a solution. We find:

$$c = \frac{\mathfrak{q}^{-1} + \mathfrak{q}^{a+b} - \mathfrak{q}^a - \mathfrak{q}^{b+1}}{\mathfrak{q}^{-1} - \mathfrak{q}} , \qquad r = -\frac{1 + \mathfrak{q}^{a+b+1} - \mathfrak{q}^{a-1} - \mathfrak{q}^b}{\mathfrak{q}^{-1} - \mathfrak{q}}, \qquad (7-19)$$

$$d = \frac{(1 - \mathfrak{q}^b)(\mathfrak{q}^a - \mathfrak{q})(\mathfrak{q}^a - \mathfrak{q}^{-1})(\mathfrak{q}^{b+1} - \mathfrak{q}^{-1})}{(\mathfrak{q}^{-1} - \mathfrak{q})^2}.$$
 (7-20)

Envelope

The branchpoints are at $z_c(\tau) = \pm \sqrt{d[1+\tau]/[1-\tau]}$, and thus the envelope is:

$$x_c(\tau) = \frac{[1-\tau]c + [1+\tau]r \pm 2\sqrt{d[1+\tau][1-\tau]}}{[2]}.$$
 (7-21)

See some examples plotted in figure 18.

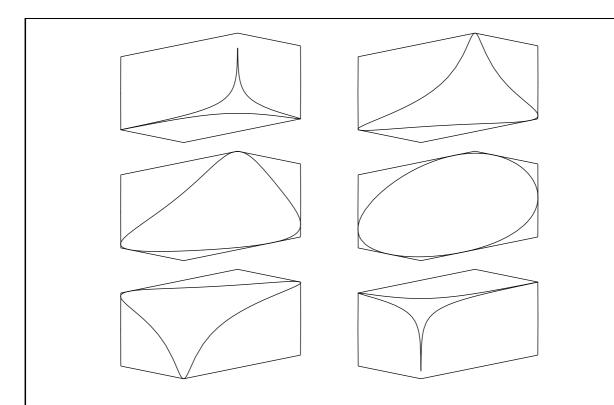


Figure 18: The envelope of the hexagonal domain. The plots of eq. (7-21) are for the hexagon $a=0.3,\,b=2,$ and for values of q respectively q=0.001,0.1,0.3,0.8,10,1000. Notice that the liquid region is convex only for q close to 1.

7.2 The cardiod

Consider the classical case q = 1. The domain is the one represented in figure 19. We assume 0 < a < 1, and b > 0.

We find the spectral curve by applying the recipe of section 6.1.5.

Consider

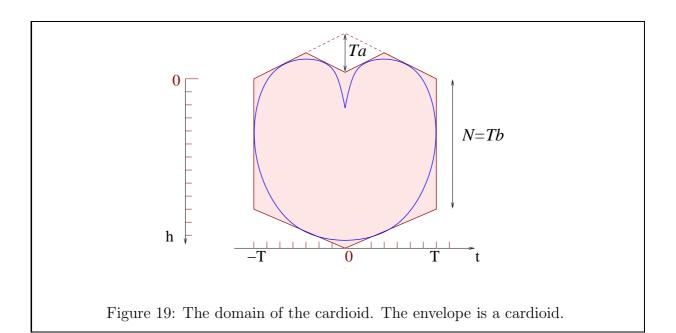
$$x(z,\tau) = u(z) + \tau v(z), \tag{7-22}$$

where u and v are rational fractions with 3 poles.

Up to a reparametrization of z, we choose the poles to be at z=-1,0,1. Moreover, we require that at $\tau=-1$ the pole at z=-1 disappears, at $\tau=0$ the pole at z=0 disappears, and at $\tau=+1$ the pole at z=+1 disappears. Moreover, since the domain has a symmetry $\tau \to -\tau$, we choose u and v and v of the form:

$$x(z,\tau) = a + b - \frac{1}{2} - 2w + \frac{\gamma(1-\tau)}{1-z} + \frac{s\tau}{z} + \frac{\gamma(1+\tau)}{1+z},$$
 (7-23)

$$u(z) = a + b - \frac{1}{2} - 2w + \frac{2\gamma}{1 - z^2}$$
, $v(z) = \frac{2\gamma z}{z^2 - 1} + \frac{s}{z}$. (7-24)



The symmetry $\tau \to -\tau$ is such that $x(-z, -\tau) = x(z, \tau)$.

We write:

$$x_0(z) = x(z, -1) = a + b - \frac{1}{2} - 2w + \frac{2\gamma}{1-z} - \frac{u}{z},$$
 (7-25)

$$x_1(z) = x(z,0) = a + b - \frac{1}{2} - 2w + \frac{2\gamma}{1-z^2},$$
 (7-26)

$$x_2(z) = x(z,1) = a + b - \frac{1}{2} - 2w + \frac{u}{z} + \frac{2\gamma}{1+z}.$$
 (7-27)

The coefficients w, s, γ are determined from the following system (we have written only the independent equations):

$$\begin{cases} \exists z & \text{such that} & x_2(z) = 0 \quad \text{and} \quad v(z) = \frac{1}{2}, \\ \exists z & \text{such that} & x_0(z) = b \quad \text{and} \quad v(z) = \frac{1}{2}, \\ \exists z & \text{such that} & x_1(z) = a - \frac{1}{2} \quad \text{and} \quad v(z) = \frac{1}{2}. \end{cases}$$
 (7-28)

Those equations imply that:

$$3w^{2} - w(2a + 2b - 1) + b(a - 1) = 0, (7-29)$$

$$\gamma = 2w(b+1-w)(a-w) = 2(w+1)(b-w)(a-w-1), \tag{7-30}$$

$$2s = -(2w+1)(2b+1-2w)(2a-1-2w). (7-31)$$

And we have:

$$3w = a + b - \frac{1}{2} + 2\gamma + s. (7-32)$$

Envelope

Let $s/2\gamma = e$.

Parametrically

$$\tau = \frac{2z^3}{z^2(1+z^2) + e(z^2-1)^2} \tag{7-33}$$

$$X_c = a + b - \frac{1}{2} - 2w + 2\gamma \frac{z^2 + e(1+z^2)}{z^2(z^2+1) + e(1-z^2)^2}$$
 (7-34)

One can check that it is the equation of the cardioid inscribed in the domain, see fig.19.

The same domain can also be considered in the quantum case, but we don't do it here.

7.3 The trapezoid

Take N = T, \mathcal{D} is the domain $\mathcal{D}(t_{\min}) = [0, 2T]$ at $t_{\min} = 0$ and $\mathcal{D}(t_{\max}) = [\frac{T}{2}, \frac{3T}{2}]$ at $t_{\max} = T$. We choose the weights $\beta = 1$ and $\alpha \neq 1$ with α constant in time. We study the classical case q = 1.

Notice that $\#\mathcal{D}(t_{\min}) = 2N \neq N = \#\mathcal{D}(t_{\max})$, therefore the initial matrix $M_{t_{\min}}$ is not fixed, it must have a potential $V_{t_{\min}}$ satisfying conditions eq. (3-8) instead of eq. (3-9), but in fact it suffices to choose:

$$V_{t_{\min}} = 0. \tag{7-35}$$

Let us look for an algebraic genus zero spectral curve of minimal degree. First, notice that we have no cusp condition at t_{\min} . We thus need to have only 2 poles, let us say at z=0 and $z=\infty$, and the pole at z=0 disappears at t=T. Thus we write (with $\tau=t/T$):

$$x(z,\tau) = 1 + c + r\tau + (u\tau + v)z - \frac{1-\tau}{z}.$$
 (7-36)

That means

$$x_0(z) = x(z,0) = 1 + c + vz - \frac{1}{z}$$
, $x_1(z) = x(z,1) = 1 + c + r + (u+v)z$. (7-37)

and

$$y_0(z) = y_1(z) = \alpha \frac{\frac{1}{2} - (r + uz + \frac{1}{z})}{\frac{1}{2} + (r + uz + \frac{1}{z})}.$$
 (7-38)

The coefficients c, r, u, v can be determined by requiring that:

- $\exists z$ such that $x_0(z) = 0$ and $x_1(z) = \frac{1}{2}$.
- $\exists z \text{ such that } x_0(z) = 2 \text{ and } x_1(z) = \frac{3}{2}$.
- $\ln(y_0(z)) \sim 1/x_0(z)$ at $z \to \infty$.

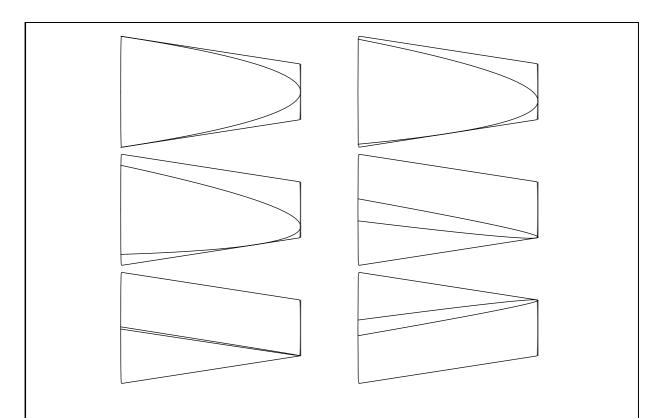


Figure 20: The envelope of the trapezoidal domain. The plots are for $\alpha = 1, 0.5, 0.25, 0.01, 0.0001, 200$.

The last condition implies u=0 and $r=\frac{1}{2}\frac{\alpha-1}{\alpha+1}$. Then, the 2 other conditions imply c=0 and $v=(r-\frac{1}{2})(r+\frac{1}{2})$.

Finally we find the following spectral curve:

$$x_0(z) = 1 - \frac{\alpha z}{(\alpha + 1)^2} - \frac{1}{z}$$
 , $x_1(z) = 1 + \frac{1}{2} \frac{\alpha - 1}{\alpha + 1} - \frac{\alpha z}{(\alpha + 1)^2}$ (7-39)

$$x(z,t) = 1 + \frac{t}{2} \frac{\alpha - 1}{\alpha + 1} - \frac{\alpha z}{(\alpha + 1)^2} - \frac{1 - t}{z}$$
 (7-40)

$$y_1(z) = \frac{z - 1 - \alpha}{z + 1 + \frac{1}{\alpha}} \tag{7-41}$$

The envelope of the liquid region is:

$$x_c(t) = 1 + \frac{t}{2} \frac{\alpha - 1}{\alpha + 1} \pm \frac{2}{\alpha + 1} \sqrt{(1 - t)\alpha}$$
 (7-42)

this is a parabola shifted by a straight line, and tangent to at least two of the trapezoid boundaries.

Notice that when $\alpha = 1$, particles have the same probability to go upward $h_i \to h_i + \frac{1}{2}$ or downward $h_i \to h_i - \frac{1}{2}$, and the spectral curve is symmetric with respect to

 $x \to 2-x$. When α is very small, the probability to go downward is very small, and therefore almost all the particles are in the solid region going upward, and the liquid region becomes a narrow region around the line $x=1-\frac{t}{2}$. On the countrary, when α is very large, the probability to go downward is very large, and almost all the particles are in the solid region going downward, and the liquid region becomes a narrow region around the line $x=1+\frac{t}{2}$. See fig.21.

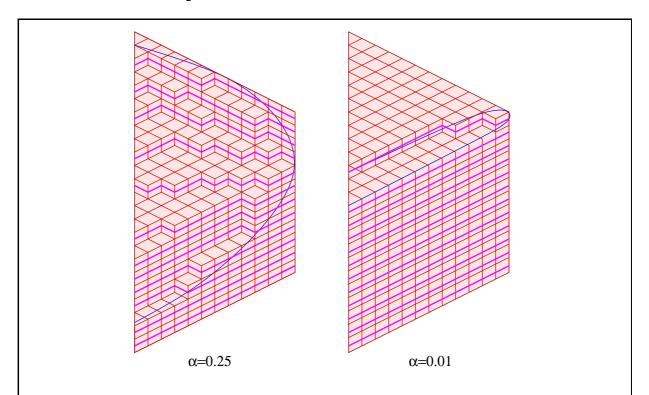


Figure 21: Typical TASEP, or typical plane partitions in the trapezoid. The tiling outside the liquid region is regular, it is frozen. For small α , the probability to go downward is very small, and therefore almost all the particles are in the solid region going upward, and the liquid region becomes a narrow region around the line $x = 1 - \frac{t}{2}$.

7.4 The Plancherel law

Let us choose a partition μ , and $N \geq n(\mu)$. we write:

$$h_i(\mu) = \mu_i - i + N \tag{7-43}$$

we have:

$$h_1(\mu) > h_2(\mu) > \dots > h_N(\mu) \ge 0$$
 (7-44)

Consider the domain \mathcal{D} , comprised between $t_{\min} = 0$, and $t_{\max} = T$, and such that at t = T the particles are at $h_i(T) = \frac{T}{2} + N - i$ (in some sense the boundary is the trivial

partition shifted by $\frac{T}{2}$), and at t = 0, the particles are at $h_i(0) = h_i(\mu)$ (the boundary is the partition μ). See fig 22.

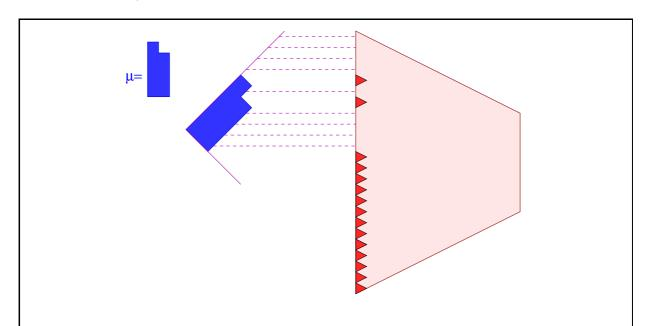


Figure 22: The domain for the Plancherel law. At time $t = t_{\text{max}} = T$, we have $h_i(t_{\text{max}}) = \frac{T}{2} + N - i$, and at time $t = 0 = t_{\text{min}}$ we have $h_i(t_{\text{min}}) = h_i(\mu)$.

Let us call $\mathcal{P}_T(\mu)$ the plane partitions generating function in this domain:

$$\mathcal{P}_T(\mu) = Z_T(\mu) = \sum_{\pi, \partial \pi|_0 = \mu, \partial \pi|_T = \emptyset} q^{|\pi|}$$

$$(7-45)$$

Let us define the "Plancherel law" as the the limit $T \to \infty$:

Plancherel(
$$\mu$$
) = $\mathcal{P}(\mu)$ = $\mathcal{P}_{\infty}(\mu)$. (7-46)

It has been well known from a really long time [68], that:

$$\mathcal{P}(\mu) = \frac{\prod_{i>j} \left(q^{\frac{h_i(\mu) - h_j(\mu)}{2}} - q^{\frac{h_j(\mu) - h_i(\mu)}{2}} \right)}{\prod_{i=1}^N \prod_{j=1}^{h_i(\mu)} \left(q^{\frac{-h_i(\mu)}{2}} - q^{\frac{h_i(\mu)}{2}} \right)} = \frac{\prod_{i>j} [h_i(\mu) - h_j(\mu)]}{\prod_i [h_i(\mu)]!}, \tag{7-47}$$

and if q = 1, that reduces to the classical Plancherel law:

$$\mathcal{P}(\mu) = \frac{\Delta(h_i(\mu))}{\prod_{i=1}^N h_i(\mu)!}.$$
(7-48)

As a check of our matrix model approach, let us recover this classical result from the matrix model.

7.4.1 The classical Plancherel law q = 1

As presented in section 3, the domain \mathcal{D} is characterized by:

• the matrix M_T :

$$M_T = \frac{T}{2} \operatorname{Id} + \operatorname{diag}(0, 1, 2, \dots, N - 1),$$
 (7-49)

• a potential at t=0, which satisfies the conditions of eq. (3-9), we choose:

$$e^{-V_0(x)} = \frac{e^{i\pi x}}{\Gamma(-x)} \prod_{i=1}^{N} \frac{1}{x - h_i(\mu)}$$
 (7-50)

Notice that we have:

$$e^{-V_0(h_i(\mu))} = \frac{h_i(\mu)!}{\prod_{j \neq i} (h_i(\mu) - h_j(\mu))}$$
 (7-51)

and thus:

$$e^{-\sum_{i} V_0(h_i(\mu))} = (-1)^{N(N-1)/2} \frac{\prod_{i} h_i(\mu)!}{\Delta^2(h_i(\mu))}$$
 (7-52)

 \bullet and

$$\tilde{U}(y) = -T \ln\left(2\cosh\frac{y}{2}\right). \tag{7-53}$$

Theorem 3.1, or more precisely its reduced version theorem 4.2, gives the relationship between the TASEP partition function $\mathcal{P}_T(\mu)$ and the matrix model:

$$\mathcal{Z} = \int dM_0 dR_1 e^{-\text{Tr } V_0(M_0)} e^{-\text{Tr } \tilde{U}(R)} e^{\text{Tr } R_1(M_T - M_0)}$$

$$= C_{N,T,2} \frac{\Delta(h_i(\mu))}{\Delta(M_T)} e^{-\sum_i V_0(h_i(\mu))} \mathcal{P}_T(\mu)$$
(7-54)

i.e.:

$$\mathcal{P}_T(\mu) = C \frac{\Delta(h_i(\mu))}{\prod_i h_i(\mu)!} \mathcal{Z}$$
 (7-55)

And we can already guess, that in the large T limit, the role of the $h_i(\mu)$'s in the spectral curve going to be subleading, i.e., to large T leading order \mathcal{Z} is going to be independent of $h_i(\mu)$.

In principle, our matrix model could be used to find the asymptotics of the Plancherel measure [60].

8 Obliged places and TSSCPPs

So far, we have considered a TASEP with defects, i.e. forbidden places for the particles. Defects were introduced by choosing $e^{-V_t}(x) = 0$ at the corresponding place (x, t).

One could also be interested in constrained TASEP, where we want to oblige some places to be visitted at some given times. This cannot be achieved directly by tuning the potentials V_t , but this can be achieved as follows.

8.1 Obliged places

We choose a potential V_t such that $e^{-V_t(x)} = 1 - \eta$ at the place (x, t), i.e. we enforce a probability $1 - \eta$ that the place (x, t) can be visited. In other words, the contribution of TASEP configurations such that one particle visits (x, t) will be proportional to $1 - \eta$, and the contribution of TASEP configurations such that no particle visits (x, t) will be independent of η (notice that no more than one particle can visit (x, t)). Therefore the partition function \mathcal{Z} is made of two terms:

$$\mathcal{Z} = \mathcal{Z}_0 + (1 - \eta)\mathcal{Z}_1 \tag{8-1}$$

where \mathcal{Z}_1 is the partition function of TASEP configurations which visit (x,t). We have:

$$\mathcal{Z}_1 = -\left. \frac{d}{d\eta} \mathcal{Z} \right|_{\eta=0} = \mathcal{Z} \left\langle \frac{d}{d\eta} \operatorname{Tr} V_t(M_t) \right\rangle_{\eta=0}$$
 (8-2)

In other words, \mathcal{Z}_1 can be realized as some expectation value in our matrix integral. We write:

$$A(x) = \frac{d}{d\eta} \operatorname{Tr} V_t(M_t) \bigg|_{\eta=0}$$
(8-3)

We have that:

$$\frac{\mathcal{Z}_1}{\mathcal{Z}} = \langle \operatorname{Tr} A(M_t) \rangle. \tag{8-4}$$

More generally, if we want to have several obliged places (x_i, t_i) , i = 1, ..., s, we introduce a function $A(x, t_i)$ for each of them.

$$\frac{\mathcal{Z}_{\{(x_i,t_i)\}}}{\mathcal{Z}} = <\prod_{i=1}^s \operatorname{Tr} A(M_{t_i}, t_i) > . \tag{8-5}$$

Again, we have some arbitrariness in the choice of A(x,t). The only requirements are:

• and for t integer, $t_{\min} < t < t_{\max}$, we choose A(x,t) such that:

$$\forall x \in \mathcal{D}(t)/\widehat{\overline{\mathcal{D}}}, \qquad A(x,t) = \begin{cases} 1 \text{ if } \exists i \ (x,t) = (x_i, t_i) \\ 0 \text{ otherwise, in } \mathcal{D}(t)/\widehat{\overline{\mathcal{D}}}, \end{cases}$$
(8-6)

and arbitrary values everywhere else.

A possible choice could be:

$$A(x,t) = \sum_{i} \delta_{t,t_i} \frac{\sin(\pi(x-x_i))}{\pi(x-x_i)},$$
(8-7)

but many other choices could also be made.

8.2 TSSCPP

An application of what precedes is the partition function for counting TSSCPP (Totally symmetric self-complementary plane partitions) see fig 23. Counting TSSCPP has become a famous combinatorics problem, due to its link with alternating sign matrices, Razumov-Stroganoff conjecture, Hecke algebras and qKZ relations [21, 4].

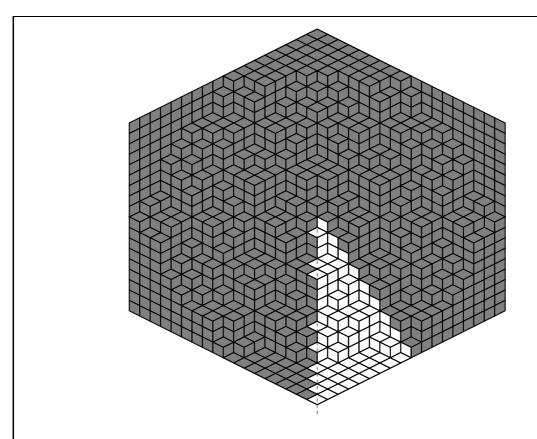


Figure 23: A TSSCPP, is a plane partition with all symmetries of the hexagon+ self complementarity (i.e. imagine that it is a pile of cubes within a big cube, then it must be equal to its complement). A TSSCPP configuration is completely determined by a partition of 1/12th of the hexagon (the white region).

A TSSCPP configuration is completely determined by a partition of 1/12th of the hexagon.

In terms of a TASEP process, see fig. 24, this can be viewed as N self avoiding particles $h_i(t)$ jumping by $\pm \frac{1}{2}$, and such that particle i has to follow a straight line after time $t \geq N - i$:

$$h_i(t) = N - i + \frac{t}{2}$$
 if $t \ge N - i$. (8-8)

In other words, we have a TASEP process with some obliged positions. Also, we

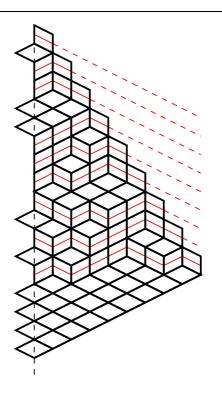


Figure 24: A plane partition of 1/12th of the hexagon, can be realized as a TASEP process such that $h_i(t) = N - i + \frac{t}{2}$ if $t \ge N - i$.

don't fix the positions of the particles at time t=0 (although we could easily do it in our matrix model).

Notice that if we fix $h_i(N-1) = N - i + \frac{N-1}{2}$ at time t = N-1, and if we oblige $h_i(N-i) = \frac{3}{2}(N-i)$ only at time t = N-i, then the TASEP process necessarily evolves in a way such that $h_i(t) = N - i + \frac{t}{2}$ if $t \geq N-i$. In other words, it is sufficient to oblige only 1 position at each time: we oblige the position $(\frac{3t}{2}, t)$ at time t.

8.2.1 The matrix model

We choose for $t = 0, \ldots, N-1$:

$$A_t(x) = \frac{C_t}{x - \frac{3t}{2}} \prod_{j=0}^{2N-2-t} \left(x - \frac{t}{2} - j\right)$$
 (8-9)

where the constant $C_t = 1/t!(2N-2-2t)!$ is such that $A_t(\frac{3t}{2}) = 1$.

We may also choose:

$$A_t(x) = \frac{C_t}{(x - \frac{3t}{2})\Gamma(x - \frac{t}{2})}$$
 (8-10)

where the constant $C_t = (-1)^t/t!$ is such that $A_t(\frac{3t}{2}) = 1$.

For our matrix model, we choose the potential $V_t = 0$ for all t (there is no defect). The TSSCPP partition function is thus realized by the matrix model:

$$\mathcal{Z}_{\text{TSSCPP}}(N;q) = \int \prod_{t=0}^{N-2} dM_t \prod_{t'=\frac{1}{2}}^{N-\frac{3}{2}} dR_{t'} \left(\prod_{t=0}^{N-1} \text{Tr } A_t(M_t) \right)$$

$$\prod_{t=0}^{N-2} q^{\text{Tr } M_t} \prod_{t'=\frac{1}{2}}^{N-\frac{3}{2}} e^{-\text{tr } U_{t'}(R_{t'})} e^{\text{tr } R_{t'}(M_{t'+\frac{1}{2}} - M_{t'-\frac{1}{2}})}$$
(8-11)

where we integrate M_0, \ldots, M_{N-2} an $R_{\frac{1}{2}}, \ldots, R_{N-\frac{3}{2}}$, and $M_{N-1} = \operatorname{diag}(\frac{N-1}{2}, \ldots, \frac{N-1}{2} + N-1)$ is not integrated upon. All matrices are of size $N \times N$.

8.2.2 Examples

• N = 2:

$$\mathcal{Z}_{\text{TSSCPP}}(2) = \int dM_0 dR_{\frac{1}{2}} \operatorname{Tr} A_0(M_0) \ q^{\operatorname{Tr} M_0} e^{-\operatorname{tr} U_{\frac{1}{2}}(R_{\frac{1}{2}})} e^{\operatorname{tr} R_{\frac{1}{2}}(M_1 - M_0)}$$
(8-12)

$$M_1 = \operatorname{diag}(\frac{1}{2}, \frac{3}{2})$$
 , $A_0(x) = \frac{1}{2}(x-1)(x-2)$ (8-13)

• N = 3:

$$\mathcal{Z}_{\text{TSSCPP}}(3) = \int dM_0 dM_1 dR_{\frac{1}{2}} dR_{\frac{3}{2}} \operatorname{Tr} A_0(M_0) \operatorname{Tr} A_1(M_1) q^{\operatorname{Tr} M_0} q^{\operatorname{Tr} M_1}$$

$$e^{-\operatorname{tr} U_{\frac{1}{2}}(R_{\frac{1}{2}})} e^{\operatorname{tr} R_{\frac{1}{2}}(M_1 - M_0)} e^{-\operatorname{tr} U_{\frac{3}{2}}(R_{\frac{3}{2}})} e^{\operatorname{tr} R_{\frac{3}{2}}(M_2 - M_1)}$$
(8-14)

$$M_2 = \operatorname{diag}(1, 2, 3)$$
 , $A_0(x) = \frac{1}{24}(x - 1)(x - 2)(x - 3)(x - 4)$ (8-15)

$$A_1(x) = \frac{1}{2} \left(x - \frac{1}{2} \right) \left(x - \frac{5}{2} \right) \left(x - \frac{7}{2} \right) \tag{8-16}$$

8.2.3 The spectral curve

Since we have chosen all $V_t = 0$, we have the same spectral curve as for the Trapezoid of section 7.3. Our partition function is computed as an expectation value.

$$\mathcal{Z}_{\text{TSSCPP}}(N) = \sum_{g} (\ln q)^{2g-2+N} \underset{\infty_{1}}{\text{Res}} \dots \underset{\infty_{N}}{\text{Res}}$$

$$W_{N}^{(g)}(z_{1}, \dots, z_{N}) A_{1}(\hat{X}_{1}(z_{1})) \dots A_{N}(\hat{X}_{N}(z_{N}))$$
 (8-17)

8.2.4 Fixed position at time t=0

If we want to fix the positions of particles at time t = 0, it suffices to introduce a potential

$$e^{-V_0(x)} = \frac{\prod_{i=0}^{2N-2} (x-i)}{\prod_{i=1}^{N} (x-h_i(0))}.$$
 (8-18)

It would be interesting to relate those partition functions with fixed initial conditions for the particles, and see if we have some qKZ equations, and if they can be related to Alternating sign matrices partition functions.

It was already noted [72] that there is a matrix model formulation for the 6-vertex model counting Alternating sign matrices. It would be interesting to compare the spectral curve of the 6-vertex matrix model, and the spectral curve of the matrix model we introduced here.

9 Application to topological strings

Regarding the applications to algebraic geometry and topological strings, our method allows to see that Gromov-Witten invariants of the toric Calabi-Yau 3-folds $\mathfrak{X} = \mathbb{C}^3$ with branes (called the topological vertex), are the symplectic invariants of their mirror's spectral curve $\mathcal{S}_{\mathfrak{X}}$. In other words, we confirm that the "remodelling the B-model" proposal of BKMP [11] holds for those \mathbb{C}^3 toric CY 3-folds:

BKMP's claim:
$$GW_g(\mathfrak{X}) = F_g(\mathcal{S}_{\tilde{\mathfrak{X}}}).$$
 (9-1)

This claim is in the spirit of Dijkgraaf-Vafa conjecture, saying that B-model topological strings should be equivalent to some matrix model. Here, we have proved, that the topological vertex itself can be written as a matrix model.

In order to prove BKMP for general toric CY 3 folds, It remains to find a "matrix-model way" to glue topological vertices together.

10 Conclusion

We have introduced a new formulation of TASEP statistical physics, or lozenge tilings, dimer models, or plane partitions, in terms of matrix models. Then we briefly discussed how to apply the rich technology of matrix models.

However, this is only a starting point, it is only a proposed framework, and we expect that exploiting the immense knowledge of matrix integrals developed since Wigner-Dyson-Mehta, we can find new consequences for TASEP.

It should be possible to look at many extensions of this approach, for instance taking appropriate limits, it should be possible to apply this formalism to Dyson processes, or vicious walkers, and recover many results in the matrix model framework.

As an application to algebraic geometry, we have only found the "topological vertex", i.e. the building block for computing Gromov-Witten invariants of all toric CY 3-folds, but unfortunately, it is at the present time, not known how to perform the gluing of vertices, in the language of symplectic invariants of [27]. This question needs to be addressed.

Acknowledgments

We would like to thank Marcos Mariño for numerous discussions. We would also like to thank G. Borot, P. Di Francesco, A. Kashani-Poor, P. Ferrari, K. Mallick, M. Mulase, N. Orantin, A. Prats-Ferrer, S. Sheffield, C. Tracy, H. Widom, P. Zinn-Justin for useful and fruitful discussions on this subject. This work is partly supported by the Enigma European network MRT-CT-2004-5652, by the ANR project GIMP (Géométrie et intégrabilité en physique mathématique) ANR-05-BLAN-0029-01, by the ANR project GranMa (Grandes Matrices Aléatoires) ANR-08-BLAN-0311-01, by the Enrage European network MRTN-CT-2004-005616, by the European Science Foundation through the Misgam program, by the Quebec government with the FQRNT.

A Gamma-function and q-product

A.1 Gamma-function

The Gamma-function $\Gamma(x)$ is such that:

$$\Gamma(x) = \int_0^\infty t^{x-1} dt \ e^{-t}$$
 (1-1)

If x = n + 1 is a positive integer:

$$\Gamma(n+1) = n! = n(n-1)(n-2)\dots$$
 (1-2)

 Γ has poles at all negative integers:

$$\Gamma(-n+\epsilon) \underset{\epsilon \to 0}{\sim} \frac{(-1)^n}{n! \ \epsilon}$$
 (1-3)

We have:

$$\Gamma(x)\Gamma(-x) = \frac{-\pi}{x\sin(\pi x)}$$
 (1-4)

Stirling formula:

$$\frac{\Gamma'(x)}{\Gamma(x)} = \psi(x) \sim \ln x - \frac{1}{2x} - \sum_{n=1}^{\infty} \frac{B_{2n}}{2n \, x^{2n}}$$
 (1-5)

where B_n are the Bernouilli numbers.

$$B_1 = -\frac{1}{2}$$
 , $B_2 = \frac{1}{6}$, $B_4 = -\frac{1}{30}$, ... (1-6)

A.2 q-product

The q-product is defined as an infinite product:

$$g(x) = \prod_{n=1}^{\infty} \left(1 - \frac{1}{x} q^n\right) \stackrel{\text{def}}{=} \frac{1}{\left(1 - \frac{1}{x}\right) \Gamma_q(\frac{1}{x})}$$
 (1-7)

The function $\Gamma_q(x)$ shares many similarities with the function $\Gamma(x)$, by replacing integers with q-numbers. It is a quantum Γ -function. q-numbers are:

$$[n] = q^{\frac{-n}{2}} - q^{\frac{n}{2}} \tag{1-8}$$

They tend to usual numbers in the limit $q \to 1$.

If n is an integer we have:

$$g(q^n) = 0$$
 , $g'(q^n) = g(1) q^{-\frac{n(n+1)}{2}} \prod_{m=1}^{n-1} [m] = g(1) q^{-\frac{n(n+1)}{2}} [n-1]!$ (1-9)

Stirling formula at small $\ln q$:

$$\ln g(x) = \frac{1}{\ln q} \sum_{n=0}^{\infty} \frac{(-1)^n B_n}{n!} (\ln q)^n Li_{2-n}(1/x)$$
 (1-10)

$$x\frac{g'(x)}{g(x)} = -\frac{1}{\ln q} \sum_{n=0}^{\infty} \frac{(-1)^n B_n}{n!} (\ln q)^n Li_{1-n}(1/x)$$
 (1-11)

where Li_n is the Polylogarithme:

$$Li_n(x) = \sum_{k=1}^{\infty} \frac{x^k}{k^n}$$
 (1-12)

$$Li_1(x) = -\ln(1-x)$$
 , $Li_0(x) = \frac{x}{1-x}$, $Li'_n(x) = \frac{1}{x}Li_{n-1}(x)$ (1-13)

That is:

$$\frac{x g'(x)}{g(x)} \sim \frac{1}{\ln q} \left[\ln \left(1 - \frac{1}{x} \right) - \frac{\ln q}{2(x-1)} - \sum_{n=1}^{\infty} \frac{B_{2n}}{(2n)!} \left(\ln q \right)^{2n} Li_{1-2n}(x) \right]$$
(1-14)

B Introduction to symplectic invariants

Here, we briefly recall the definition of symplectic invariants, but we refer the reader to [27, 28] for more details.

They were first introduced in [24, 15] and further formalized in [27], as a solution of the so called "topological expansion" of matrix integrals. But then, in [27], they were defined as algebraic quantities for spectral curves, independently of the existence of an underlying matrix model.

B.1 Definition of symplectic invariants

Consider a spectral curve $S = (\mathcal{L}, x, y)$, where \mathcal{L} is a compact Riemann surface, and x and y are two analytical functions, such that dx and dy are meromorphic forms on \mathcal{L} .

The branchpoints a_i are defined as the zeroes of dx:

$$dx(a_i) = 0 (2-1)$$

We assume that the spectral curve is regular, i.e. we have a finite number of branchpoints, and they are simple branchpoints, which means that each a_i is a simple zero of dx, and $dy(a_i) \neq 0$. This is equivalent to say that near a_i , we have a square root behaviour:

$$y(z) \sim y(a_i) + C\sqrt{x(z) - x(a_i)}.$$
 (2-2)

Since we have a square root branchpoint near a_i , this means that in the vicinity of a_i , there exists $\bar{z} \neq z$ on the other branch, i.e. $x(\bar{z}) = x(z)$:

near
$$a_i$$
, $\exists! \, \bar{z} \neq z$, $x(\bar{z}) = x(z)$. (2-3)

 \bar{z} is called the conjugate of z near a_i . It is defined only locally near branchpoints, and it is not necessarily defined globally.

On a Riemann surface \mathcal{L} , there exists a "Bergman kernel", i.e. a symmetric meromorphic 2-form, having a double pole, with no residue, on the diagonal, i.e. which behaves like:

$$B(z_1, z_2) \underset{z_1 \to z_2}{\sim} \frac{dz_1 dz_2}{(z_1 - z_2)^2} + O(1)$$
 (2-4)

where z is any local parameter.

The Bergman kernel is unique if we also fix its periods $\oint_{\mathcal{A}_i} B$, but this is not necessary for the definition of symplectic invariants. Let us assume that we have choosen one Bergman kernel $B(z_1, z_2)$.

Definition B.1 We define the following n-forms:

$$W_1^{(0)}(z) = -y(z)dx(z) (2-5)$$

$$W_2^{(0)}(z_1, z_2) = B(z_1, z_2)$$
(2-6)

and by recursion for 2-2g-n<0 and $n\geq 1$, and if we denote collectively $J=\{z_2,\ldots,z_n\}$:

$$W_{n}^{(g)}(z_{1}, J) = \sum_{i} \underset{z \to a_{i}}{\operatorname{Res}} K(z_{1}, z) \left[W_{n+1}^{(g-1)}(z, \bar{z}, J) + \sum_{h=0}^{g} \sum_{I \subset J}' W_{1+|I|}^{(h)}(z, I) W_{n-|I|}^{(g-h)}(\bar{z}, J \setminus I) \right].$$
(2-7)

where:

$$K(z_1, z) = \frac{\int_z^{\bar{z}} B(z_1, z')}{2(y(z) - y(\bar{z})) dx(z)}.$$
 (2-8)

For n = 0, and $g \ge 2$, we define:

$$F_g = W_0^{(g)} = \frac{1}{2 - 2g} \sum_{i} \underset{z \to a_i}{\text{Res}} W_1^{(g)}(z) \Phi(z)$$
 (2-9)

where Φ is any function such that $d\Phi = ydx$.

The $W_n^{(g)}$'s defined in this way are always symmetric meromorphic *n*-forms, having poles only at branchpoints (except $W_1^{(0)}$ and $W_2^{(0)}$). And F_g does not depend on the choice of integration constant for Φ .

There is also a definition for F_0 and F_1 , but we refer the reader to [27].

B.2 Symplectic invariants of genus zero spectral curves

An interesting example is when \mathcal{L} is the complex plane \mathbb{C} . x and y are functions of a complex variable z. In that case we have:

$$B(z_1, z_2) = \frac{dz_1 dz_2}{(z_1 - z_2)^2}. (2-10)$$

For example we have:

$$W_3^{(0)}(z_1, z_2, z_3) = \sum_i \frac{1}{x''(a_i) y'(a_i)} \frac{dz_1 dz_2 dz_3}{(z_1 - a_i)^2 (z_2 - a_i)^2 (z_3 - a_i)^2}.$$
 (2-11)

B.3 Examples of spectral curves and their symplectic invariants

Let us give a few examples of spectral curves:

- The spectral curve S_{WP} defined by the functions $x(z) = z^2, y(z) = \frac{1}{2\pi} \sin{(2\pi z)}$, i.e. $y = \frac{1}{2\pi} \sin{(2\pi \sqrt{x})}$ appears in the Weil-Petersson volumes of moduli spaces, its F_g 's are the Weil-Petersson volumes: $F_g(S_{WP}) = \text{Vol}(\mathcal{M}_g)$, see [29].
- The spectral curve S_{Airy} defined by $y^2 x = 0$, i.e. $y = \sqrt{x}$ is associated to the Airy kernel law, and to the universal behavior of extreme eigenvalues distribution, i.e. to the Tracy-Widom law [70]. The F_g 's of the Airy curve are equal to zero: $F_g(S_{Airy}) = 0$.
- The spectral curve $y = \sqrt{\operatorname{Pol}_{2m+1}(x)}$, where $\operatorname{Pol}_{2m+1}$ is a polynomial of degree 2m+1, is associated to the (2m+1,2) minimal model in conformal field theory (with central charge $c=1-3\frac{(2m-1)^2}{2m+1}$), i.e. a reduction of the KdV hierarchy. Its F_g 's are related to the KdV Tau-function, and they can be computed by the asymptotic expansion of the solution of a Painlevé type equation (in fact the $m+1^{\text{st}}$ Gelfand-Dikii equation $R_{m+1}(u(t))=t$). The case m=0 i.e. the (1,2) minimal model is the Airy case. The case m=1 i.e. the (3,2) minimal model is called pure gravity, and the case m=2 i.e. the (5,2) minimal model is called Lee-Yang singularity.
- Spectral curves of type $\operatorname{Pol}(e^x, e^y) = 0$ appear in topological strings, where Pol is a polynomial. More precisely, consider a Toric Calabi-Yau 3-fold \mathfrak{X} . Through mirror symmetry [40], it has a mirror $\tilde{\mathfrak{X}}$, which is also a toric Calabi-Yau 3-fold, and which is given by a submanifold of \mathbb{C}^4 of equation $H(e^x, e^y) = uv$ where H is a polynomial. The spectral curve $\mathcal{S}_{\tilde{\mathfrak{X}}}$, is defined as the singular locus of $\tilde{\mathfrak{X}}$, which satisfies the equation $H(e^x, e^y) = 0$. The "remodelling the B-model" conjecture of BKMP [11], is that the generating function of Gromov-Witten invariants $GW_g(\mathfrak{X})$ of genus g of \mathfrak{X} , is equal to the symplectic invariant $F_g(\mathcal{S}_{\tilde{\mathfrak{X}}})$ of the spectral curve $\mathcal{S}_{\tilde{\mathfrak{X}}}$ of the mirror:

$$GW_q(\mathfrak{X}) \stackrel{?}{=} F_q(\mathcal{S}_{\tilde{\mathfrak{X}}})$$
 (2-12)

This conjecture was proved in few cases, and in particular for the family of Hirzebruch manifolds $\mathfrak{X}_p = O(-p) \oplus O(p-2) \to \mathbb{P}^1$ (which include the connifold), see [26]. It was also partially proved for SU(n) Seiberg-Witten theories [46], and for 2^* geometries [66].

B.4 Some properties of symplectic invariants

Let us now give a few properties of symplectic invariants. We refer the reader to [27, 28] for the general theory, and for proofs and details.

Properties:

• Homogeneity: If we rescale $y \to \lambda y$, which we note $\lambda S = (x, \lambda y)$, we have:

$$F_g(\lambda \mathcal{S}) = \lambda^{2-2g} F_g(\mathcal{S}) \qquad , \qquad W_n^{(g)}(\lambda \mathcal{S}) = \lambda^{2-2g-n} W_n^{(g)}(\mathcal{S}). \tag{2-13}$$

In particular that implies $F_g(-S) = F_g(S)$.

• Symplectic invariance: if two spectral curves $S = \{y(x)\}$ and $\tilde{S} = \{\tilde{y}(\tilde{x})\}$ are symplectically equivalent, i.e. if there is a map from $\mathbb{C} \times \mathbb{C}$ to $\mathbb{C} \times \mathbb{C}$ which sends one spectral curve to the other and conserves the symplectic form $dx \wedge dy = d\tilde{x} \wedge d\tilde{y}$, then:

$$F_q(\mathcal{S}) = F_q(\tilde{\mathcal{S}}) \tag{2-14}$$

For instance we can change $y \to y + R(x)$ where R(x) is a rational function, or $(y \to x, x \to -y)$, or $(x \to \ln x, y \to xy)$, ... etc, without changing F_g .

The $W_n^{(g)}$ with $n \geq 1$ are not symplectic invariants, they change under symplectic transformations, but they change in a covariant way. For example $W_1^{(g)}(\mathcal{S}) - W_1^{(g)}(\tilde{\mathcal{S}})$ is an exact form.

• Variations: Consider an infinitesimal deformation of the spectral curve $(x, y) \rightarrow (x + \epsilon \delta x, y + \epsilon \delta y)$, such that $\Omega = \delta y \, dx - \delta x \, dy$ is a meromorphic differential form on the spectral curve. Any meromorphic form Ω is dual to a cycle Ω^* on the curve, the duality pairing is realized through the Bergman kernel:

$$\Omega(z) = \oint_{\Omega^*} B(z, z') \tag{2-15}$$

Then, the infinitesimal variation of F_g and $W_n^{(g)}$ is given by:

$$\frac{d}{d\epsilon} W_n^{(g)}(z_1, \dots, z_n) = \oint_{\Omega^*} W_{n+1}^{(g)}(z_1, \dots, z_n, z')$$
 (2-16)

The infinitesimal variation of F_g is the case n=0: $\frac{dF_g}{d\epsilon}=\oint_{\Omega^*}W_1^{(g)}(z')$.

• Limits: Consider a one parameter family of spectral curves S(t), such that at $t = t_c$, the spectral curve $S(t_c)$ becomes singular. Consider its blow up: $S(t) \sim (t - t_c)^{\nu} S_c + o((t - t_c)^{\nu})$, where the exponent ν is chosen such that the curve S_c is regular. Then we have:

$$F_g(\mathcal{S}(t)) \sim (t - t_c)^{(2-2g)\nu} F_g(\mathcal{S}_c) + o((t - t_c)^{(2-2g)\nu})$$
 (2-17)

and more generally

$$W_n^{(g)}(\mathcal{S}(t)) \sim (t - t_c)^{(2 - 2g - n)\nu} W_n^{(g)}(\mathcal{S}_c) + o((t - t_c)^{(2 - 2g - n)\nu}).$$
 (2-18)

This theorem is very useful, it gives the asymptotic behaviors. For instance, if we zoom near a regular branch point, the spectral curve always behaves like $y = \sqrt{x}$,

i.e. $S_c = S_{Airy}$, and we find the Airy law, and Tracy-Widom. Near an algebraic cusp singularity $y \sim x^{p/q}$, we find the spectral curve $S_c = S_{(p,q)}$ of the (p,q) minimal model of conformal field theories (of central charge $c = 1 - 6 \frac{(p-q)^2}{pq}$), which is a reduction of the KP hierarchy.

Thes are just a few of the properties satisfied by the F_g 's. See [27] for more. For instance there are also modular properties and holomorphic anomaly equations, Hirota equations, and diagrammatic representations.

C Solution of matrix models

Let us present a brief review about matrix models.

C.1 Generalities on the solution of matrix models

Consider a matrix integral of type:

$$\mathcal{Z} = \int_{\prod H_N(C_i)} \prod_{i=1}^p dM_i \ e^{-Q \operatorname{Tr} \left[\sum_{i=1}^p V_i(M_i) + \sum_i c_i M_i M_{i+1}\right]}$$
(3-1)

where $H_N(\mathcal{C}_i)$ is the set of normal matrices having their eigenvalues on contour \mathcal{C}_i , and where M_{p+1} is not integrated upon.

If one wants to find a large Q expansion of $\ln \mathcal{Z}$, the answer, is that one has first to compute the "spectral curve" \mathcal{S} (defined below), then, in [33], it is proved that:

Theorem C.1 If S is the spectral curve associated to potentials V_i and paths C_i , and if Z has a large Q expansion of the form

$$\ln \mathcal{Z} = \sum_{g=0}^{\infty} Q^{2-2g} F_g(\mathcal{S})$$
(3-2)

then, the coefficient $F_g = F_g(S)$ is the symplectic invariant of degree 2-2g of the spectral curve S. Symplectic invariants $F_g(S)$ of a spectral curve S were defined and introduced in [27].

We shall explain the meaning of this theorem below in further details. We shall explain how to compute the spectral curve S of a matrix model, and how to compute its symplectic invariants F_g . We recall the definition of symplectic invariants in appendix B.

Let us just mention that finding the spectral curve is rather automatic, it is mostly an algebraic task, and for most examples the spectral curve is a rather simple object. Here, we have the spectral curves of Kenyon-Okounkov-Sheffield [48].

Then, computing the symplectic invariants of a spectral curve, is rather easy. The definition of symplectic invariants [27] involves computing residues of rather standard functions (exponentials, logs, rational functions, ...), and can be completely automatized, see appendix B. It is really an efficient method. For example F_1 can often be computed by hand. Moreover, symplectic invariants satisfy many properties, which make them really convenient to use, for example there are formulae for computing their derivatives with respect to any parameter, and formulae for finding their limits near singularities.

C.2 Generalities about loop equations

The theorem C.1 for the chain of matrices was proved from loop equations [33].

Loop equations are obtained by integration by parts in the matrix integral, or equivalently, by writing that an integral is invariant under change of variable. For example, assume that we make an infinitesimal change of variable in eq. (3-1):

$$M_3 \to M_3 + \epsilon M_2^5 M_3^3 + O(\epsilon^2)$$
 (3-3)

one finds the Jacobian to first order in ϵ :

$$dM_3 \to dM_3 \left(1 + \epsilon \left(\operatorname{Tr} M_2^5 \operatorname{Tr} M_3^2 + \operatorname{Tr} M_2^5 M_3 \operatorname{Tr} M_3 + \operatorname{Tr} M_2^5 M_3^2 \operatorname{Tr} \operatorname{Id} \right) + O(\epsilon^2) \right)$$
 (3-4)

Writing that the integral is invariant to first order in ϵ implies:

$$< \operatorname{Tr} M_2^5 \operatorname{Tr} M_3^2 + \operatorname{Tr} M_2^5 M_3 \operatorname{Tr} M_3 + \operatorname{Tr} M_2^5 M_3^2 \operatorname{Tr} \operatorname{Id} >$$

$$= Q < \operatorname{Tr} V_3'(M_3) M_2^5 M_3^3 + c_2 \operatorname{Tr} M_2^6 M_3^3 + c_3 \operatorname{Tr} M_2^5 M_3^2 M_4 >$$
(3-5)

Similarly, by considering other appropriate changes of variables, one can write a family of relationships of the type eq. (3-5) between expectation values, this was done systematically in [33].

Instead of considering expectation values of powers < Tr $M^k>$, is is more convenient to group them in a formal generating function $\bar{W}_1(x)=<$ Tr $\frac{1}{x-M}>=\sum_{k=0}^{\infty}\frac{<\operatorname{Tr} M^k>}{x^{k+1}}$. This leads to introduce:

$$\bar{W}_n(x_1, \dots, x_n) = < \operatorname{Tr} \frac{1}{x_1 - M_1} \operatorname{Tr} \frac{1}{x_2 - M_1} \dots \operatorname{Tr} \frac{1}{x_n - M_1} >_c$$
 (3-6)

(where the subscript $<...>_c$ means the cumulant, or connected part). Since we made the hypothesis that there exists a large Q expansion we write:

$$\bar{W}_n(x_1,\dots,x_n) = \sum_{g=0}^{\infty} Q^{2-2g-n} \ \bar{W}_n^{(g)}(x_1,\dots,x_n).$$
 (3-7)

The problem consists in finding a family of relationships among those quantities, and which allow to find the solution, i.e. compute all of them. This was done in [33, 32].

The result of [33], is that the $W_n^{(g)}(x_1,\ldots,x_n) = \bar{W}_n^{(g)}(x_1,\ldots,x_n) dx_1\ldots dx_n$'s are the n-forms of theorem C.1, i.e. the $W_n^{(g)}$'s of [27], and where the spectral curve S = (x,y) is $y = -\bar{W}_1^{(0)}(x)$.

In some sense, $\overline{W}_{1}^{(0)}(x)$ can be viewed as the "large Q" limit of the resolvent of the matrix M_{1} (the first matrix in the chain eq. (3-1)), it is often called the "equilibrium distribution of eigenvalues of M_{1} ", but one should take this denomination with some care. Indeed, $\overline{W}_{1}^{(0)}$ can be shown to be the "weak" large Q limit of the resolvent, for some potentials (in particular in the potentials don't depend on Q), and some integration paths C_{i} , but this is probably wrong in general. In fact, in our case, the potentials do depend on Q, and saying that the spectral curve is the "large Q" limit of the resolvant is slightly wrong (and at least one needs to make precise the notion of large Q limit).

The only correct definition of the spectral curve, which corresponds to theorem C.1, is that $y = \bar{W}_1^{(0)}(x)$, is the first term in the formal large Q expansion, doing as if the potentials were independent of Q.

Working to order g = 0 in the expansion eq. (3-7) within the loop equations, is formally equivalent to replacing expectation values of product of traces, by product of expectation values of each trace (indeed, the connected part comes with a factor Q^{2-2g-n} , whereas the non-connected term, i.e. the factorized term comes with a factor Q^{2-2g+n} , i.e. all terms which are not disconnected don't contribute to the highest power of Q):

$$< \operatorname{Tr} A_1 \operatorname{Tr} A_2 \dots \operatorname{Tr} A_k > \longrightarrow < \operatorname{Tr} A_1 > < \operatorname{Tr} A_2 > \dots < \operatorname{Tr} A_k >$$
 (3-8)

This formal manipulation allows to find an equation which determines the spectral curve $\bar{W}_{1}^{(0)}(x)$.

C.3 Spectral curve of the chain of matrices

Here, we shall just give a "ready to use" recipe of how to find the spectral curve for a chain of matrices matrix model of type eq. (3-1). This recipe is extracted from [33], and it is really technical to explain how to obtain it. However, it is easy to use.

C.4 General case

The spectral curve of a matrix integral of type eq. (3-1):

$$\mathcal{Z} = \int_{\prod H(C_i)} \prod_{i=1}^p dM_i e^{-Q \operatorname{Tr} \left[\sum_{i=1}^p V_i(M_i) + \sum_i c_i M_i M_{i+1}\right]}$$
(3-9)

is characterized by a set (see [32, 33]) of p+2 analytical functions of a variable z (z belongs to a Riemann surface \mathcal{L}). There is one such analytical function for each matrix M_i , $i=1,\ldots,p+1$ of the chain, plus one additional function at the end of the chain. Let us call them:

$$\hat{X}_i(z)$$
 , $i = 0, \dots, p+1$. (3-10)

Those functions are completely determined by the following system of equations:

$$\forall i = 2, \dots, p, \qquad c_{i-1}\hat{X}_{i-1}(z) + c_i\hat{X}_{i+1}(z) + V_i'(\hat{X}_i(z)) = 0$$
 (3-11)

and

$$\bar{W}_{1}^{(0)}(\hat{X}_{1}(z)) = \hat{X}_{0}(z) = V_{1}'(\hat{X}_{1}(z)) - c_{1}\hat{X}_{2}(z), \tag{3-12}$$

together with the conditions:

• $\hat{X}_p(z)$ has simple poles at the values of z such that $\hat{X}_{p+1}(z)$ is an eigenvalue of M_{p+1} . Let us call ζ_i , the value of z such that $\hat{X}_{p+1}(z) = \lambda_i$ the i^{th} eigenvalue of M_{p+1} . Then we have in the vicinity of $z \to \zeta_i$:

$$\hat{X}_p(z) \sim \frac{1}{\hat{X}_{p+1}(z) - \lambda_i} \tag{3-13}$$

• The function $\bar{W}_1^{(0)}(x)$, is analytical outside of the cuts $[a_i, b_i]$, the endpoints of the cuts being zeroes of $d\hat{X}_1$. Near $\hat{X}_1 \to \infty$ (only in the physical sheet), we have:

$$\hat{X}_0(z) \sim \frac{N/Q}{\hat{X}_1(z)} + O(1/\hat{X}_1(z)^2)$$
 (3-14)

• the genus of the Riemann surface \mathcal{L} , and the period integrals $\oint_{\mathcal{A}_i} \hat{X}_0 d\hat{X}_1$ on non-contractible cycles \mathcal{A}_i of \mathcal{L} , are related to the choice of contours \mathcal{C}_i in the matrix integral eq. (3-9). The following quantity is called "filling fraction"

$$\epsilon_i = \frac{1}{2i\pi} \oint_{\mathcal{A}_i} \hat{X}_0 d\hat{X}_1, \tag{3-15}$$

and it is such that $Q\epsilon_i$ is the number of eigenvalues of M_1 contained in the domain surrounded by the projection in \mathbb{C} of the cycle \mathcal{A}_i by the application \hat{X}_1 .

More generally, $\frac{Q}{2i\pi} \oint_{\mathcal{A}_i} \hat{X}_{j-1} d\hat{X}_j$ is the number of eigenvalues of M_j contained in the projection in \mathbb{C} of the cycle \mathcal{A}_i by the application \hat{X}_j .

Finding the spectral curve for arbitrary potentials V_i and arbitrary contours C_i can be extremely tedious. However, here we are interested in formal matrix integrals, which are defined as formal power series expansions in some formal parameter, and in particular, the spectral curve we are looking for, must also be found as a formal power series. In particular, the genus is the genus of the spectral curve when we send the formal parameter to 0, and in general that simplifies the computation of the spectral curve a lot. Very often the genus is in fact zero.

C.4.1 Topological expansion

When we have determined the spectral curve S, i.e. the two functions $x(z) = \hat{X}_1(z)$ and $y(z) = \hat{X}_0(z)$:

$$S = (x, y) = S_{1,0} = (\hat{X}_1, \hat{X}_0)$$
, $x(z) = \hat{X}_1(z), y(z) = \hat{X}_0(z),$ (3-16)

we have:

$$ln \mathcal{Z} = \sum_{g=0}^{\infty} F_g(\mathcal{S}).$$
(3-17)

It is then useful to use the symplectic invariance of the F_g 's.

Consider the following spectral curves:

$$S_{i,j} = (\hat{X}_i, \hat{X}_j) \tag{3-18}$$

Due to eq. (3-11), we have:

$$c_i d\hat{X}_{i+1} \wedge d\hat{X}_i = -c_{i-1} d\hat{X}_{i-1} \wedge d\hat{X}_i = c_{i-1} d\hat{X}_i \wedge d\hat{X}_{i-1}$$
(3-19)

i.e. all the spectral curves $S_{i,i+1}$ are symplectically equivalent:

$$c_i S_{i,i+1} \equiv c_{i-1} S_{i-1,i} \equiv -c_{i-1} S_{i,i-1}$$
 (3-20)

and therefore, the theorem of symplectic invariance of the F_g 's [27, 30] gives $\forall i$:

$$c_i^{2-2g} F_q(\mathcal{S}_{i,i+1}) = c_{i-1}^{2-2g} F_q(\mathcal{S}_{i-1,i}) = c_{i-1}^{2-2g} F_q(\mathcal{S}_{i,i-1})$$
 (3-21)

In other words, the F_g 's can be computed with the spectral curve $\mathcal{S} = (x, y)$ where x and y are any two consecutive \hat{X}_i, \hat{X}_{i+1} , we don't need to choose the pair \hat{X}_1, \hat{X}_0 .

C.4.2 Densities and correlation functions

For the general chain of matrices, the $W_n^{(g)}$'s were defined as the Stieltjes transforms of the density correlation functions of the first matrix M_1 in the chain, i.e. the resolvents eq. (3-6). The densities can be recovered by taking the discontinuities:

$$\rho(h) = \sum_{g} Q^{1-2g} \rho^{(g)}(h) = \left\langle \sum_{i} \delta(h - h_i) \right\rangle$$
 (3-22)

where

$$\rho^{(g)}(h) = \frac{1}{2i\pi} \left(\bar{W}_1^{(g)}(h - i0) - \bar{W}_1^{(g)}(h + i0) \right). \tag{3-23}$$

We recall that the spectral curve used to compute $W_n^{(g)}$ here, is the spectral curve $S_{1,0} = (\hat{X}_1, \hat{X}_0)$, and the $W_n^{(g)}$'s are not invariant under symplectic transformations.

However, just by applying eq. (2-16), one can see that, for any matrix M_j of the chain, one has that the density of eigenvalues of M_j :

$$\rho_j(h) = \sum_{g} Q^{1-2g} \, \rho_j^{(g)}(h) = \left\langle \sum_{i} \operatorname{Tr} \delta(h - M_j) \right\rangle \tag{3-24}$$

is given by:

$$\rho_j^{(g)}(h) = \frac{1}{2i\pi \ d\hat{X}_i(h)} \left(W_1^{(g)}(h-i0) - W_1^{(g)}(h+i0) \right)_{\mathcal{S}_{j,j-1}}.$$
 (3-25)

Therefore, the density of eienvalues of each matrix of the chain, can be computed to all orders in the large Q expansion, using the $W_n^{(g)}$'s defined in [27].

In the general chain of matrices, the support of the densities must be related to the integration paths C_i 's: One defines the support of densities as the loci where densities are real. The supports of densities, together with their analytical continuations, must be homologically equivalent to the integration paths C_i 's. And saying that the paths C_i are steepest descent paths, is more or less equivalent to saying that the densities ρ_i must be real and positive on their supports, and i times the analytical continuation of the densities, along the analytical continuations of the supports, must be real and strictly positive (stability condition). This is a highly non trivial condition in general.

Fortunately, for formal matrix integrals, defined as formal power series in a formal parameter, the small limit of the parameter often gives a very simple matrix model, with a very simple spectral curve, and it is often easy to check positivity to leading order, and then, that the formal power series expansion does not destroy the supports and positivity.

References

- [1] M Adler, P van Moerbeke, "The spectrum of coupled random matrices", Annals of Mathematics, 1999.
- [2] D.J. Aldous, P. Diaconis, Longest increasing subsequences: from patience sorting to the Baik-Deift-Johansson theorem, Bull. Amer. Math. Soc. 36 (1999), 413-432.
- [3] M. Aganagic, A. Klemm, M. Mariño, C. Vafa, The topological vertex, hep-th 0305132.
- [4] G. Andrews, Plane partitions. V. The TSSCPP conjecture, J. Combin. Theory Ser. A 66 (1994), no. 1, 2839.

- [5] J. Baik, E.M. Rains, Symmetrized random permutations, Random Matrix Models and Their Applications, vol. 40, Cambridge University Press, 2001, pp. 1-19.
- [6] J. Baik, P. Deift, K. Johansson, On the distribution of the length of the longest increasing subsequence of random permutations, Journal of AMS, 12 (1999), 11191178.
- [7] K. Behrend, Gromov-Witten invariants in algebraic geometry, Invent. Math. 127 (1997), 601617.
- [8] M. Bergère, B. Eynard, Determinantal formulae and loop equations, math-ph: arxiv.0901.3273.
- [9] N. M. Bogoliubov, Determinantal Representation of the Time-Dependent Stationary Correlation Function for the Totally Asymmetric Simple Exclusion Model, SIGMA 5 (2009), 052, arXiv:0904.3680.
- [10] A Borodin, A Okounkov, G Olshanski, Asymptotics of Plancherel measures for symmetric groups, Journal of the American Mathematical Society, 2000 ams.org.
- [11] V. Bouchard, A. Klemm, M. Mariño, S. Pasquetti, Remodelling the B-model, hep-th 0709.1453.
- [12] C. Boutillier, The bead model and limit behaviors of dimer models, arXiv:math/0607162.
- [13] E. Brezin and S. Hikami, Universal singularity at the closure of a gap in a random matrix theory, cond-mat/9804023. Phys. Rev. E (3) 57 (1998), no. 4, 41404149.
- [14] J. Bryan and R. Pandharipande, The local Gromov-Witten theory of curves. math.AG/0411037.
- [15] L. Chekhov and B. Eynard, Hermitean matrix model free energy: Feynman graph technique for all genera, JHEP 0603, 014 (2006) [arXiv:hep-th/0504116].
- [16] H. Cohn, M. Larsen, and J. Propp, The shape of a typical boxed plane partition, New York J. Math. 4 (1998), 137165, arXiv:math/9801059.
- [17] P. Deift, T. Kriecherbauer, K. T-R McLaughlin, S. Venakides, X. Zhou, "Uniform asymptotics for polynomials orthogonal with respect to varying exponential weights and applications to universality questions in random matrix theory", Comm. Pure and applied Maths., Vol 52, 1335-1425, 1999.

- [18] Derrida, An exactly soluble non-equilibrium system: the asymmetric simple exclusion process, Phys. Rep. 301, 65, (1998).
- [19] B. Derrida, M. R. Evans, V. Hakim, V. Pasquier, 1993, Exact solution of a 1D asymmetric exclusion model using a matrix formulation, J. Phys. A: Math. Gen. 26, 1493.
- [20] P. Di Francesco, P. Ginsparg, J. Zinn-Justin, 2D Gravity and Random Matrices, Phys. Rep. 254, 1 (1995).
- [21] P. Di Francesco, Totally symmetric self-complementary plane partitions and the quantum Knizhnik-Zamolodchikov equation: a conjecture, J. Stat. Mech. Theory Exp. (2006), no. 9, P09008, 14 pp., arXiv:cond- mat/0607499.
- [22] P. Di Francesco, P. Zinn-Justin, Around the Razumov-Stroganov conjecture: proof of a multi-parameter sum rule, arXiv:math-ph/0410061.
- [23] P. Di Francesco, P. Zinn-Justin, J.-B. Zuber, Determinant Formulae for some Tiling Problems and Application to Fully Packed Loops, arXiv:math-ph/0410002.
- [24] B. Eynard, "Topological expansion for the 1-hermitian matrix model correlation functions," arXiv:hep-th/0407261.
- [25] B. Eynard, "Formal matrix integrals and combinatorics of maps," arXiv:math-ph/0611087.
- [26] B. Eynard, All orders asymptotic expansion of large partitions, math-ph: arxiv.0804.0381.
- [27] B. Eynard and N. Orantin, "Invariants of algebraic curves and topological expansion", arXiv:math-ph/0702045.
- [28] B. Eynard and N. Orantin, Algebraic methods in random matrices and enumerative geometry, math-ph: arxiv.0811.3531.
- [29] B. Eynard, Recursion between Mumford volumes of moduli spaces, math-ph: arXiv:0706.4403.
- [30] B. Eynard and N. Orantin, Topological expansion of mixed correlations in the hermitian 2 Matrix Model and x-y symmetry of the F_g algebraic invariants, math-ph/arXiv:0705.0958, to appear in J.Phys A.
- [31] B. Eynard, M.L. Mehta, Matrices coupled in a chain: eigenvalue correlation, Journal of Physics A 19 (1998) 4449, arxiv: cond-mat/9710230.

- [32] B. Eynard, Master loop equations, free energy and correlations for the chain of matrices, JHEP11(2003)018, hep-th/0309036.
- [33] B. Eynard, A. Prats Ferrer, Topological expansion of the chain of matrices, mathph: arxiv.0805.1368.
- [34] B. Eynard, Universal distribution of random matrix eigenvalues near the "birth of a cut" transition, math-ph/0605064, JSTAT, Theory and Experiment P07005 (2006) P07005.
- [35] P. L. Ferrari, M. Praehofer, One-dimensional stochastic growth and Gaussian ensembles of random matrices, proceedings of "Inhomogeneous Random Systems 2005", Markov Processes Relat. Fields 12 (2006) 203-234, arXiv:math-ph/0505038.
- [36] Patrik L. Ferrari, Polynuclear growth on a flat substrate and edge scaling of GOE eigenvalues, Comm. Math. Phys., 252 (2004), 77-109, arXiv:math-ph/0402053.
- [37] IM. Gessel, X. Viennot, Determinants, paths, and plane partitions, preprint, 1989 132.180.197.15.
- [38] O. Golinelli, K. Mallick, 2006, The asymmetric simple exclusion process: an integrable model for non-equilibrium statistical mechanics, J. Phys. A: Math. Gen. 39 12679.
- [39] Harish-Chandra, Amer. J. Math. 79 (1957) 87-120.
- [40] K. Hori, S. Katz, A. Klemm, R. Pandharipande, R. Thomas, C. Vafa, R. Vakil, E. Zaslow, AMS, Providence, 2003.
- [41] C. Itzykson and J.-B. Zuber, Jour. Math. Phys. 21 (1980) 411.
- [42] K. Johansson, The arctic circle boundary and the Airy process, Ann. Probab. 33 (2005), 1-30.
- [43] K. Johansson, The longest increasing subsequence in a random permutation and a unitary random matrix model, Math. Res. Lett., 5 (1998), no. 1-2, 6382.
- [44] Kasteleyn, P. W. (1961), "The statistics of dimers on a lattice. I. The number of dimer arrangements on a quadratic lattice", Physica 27 (12): 12091225, doi:10.1016/0031-8914(61)90063-5.
- [45] P. Kasteleyn, Graph theory and crystal physics, Graph Theory and Theoretical Physics, Academic Press, London, 1967, pp. 43110.

- [46] A. Klemm, P. Sulkowski, Seiberg-Witten theory and matrix models, eprint arXiv:0810.4944.
- [47] R. Kenyon, Local statistics of lattice dimers, Ann. Inst. H. Poincaré Probab. Statist. 33 (1997), no. 5, 591618.
- [48] R. Kenyon, A. Okounkov, S. Sheffield, Dimers and Amoebae, Annals of mathematics, Vol. 163, N 3,2006, 1019-1056, arXiv:math-ph/0311005.
- [49] V.A. Kazakov, I. Kostov, A.A. Migdal, "Critical properties of randomly triangulated planar random surfaces", *Physics Letters* **B**, 1985.
- [50] C. Krattenthaler, "Generating functions for plane partitions of a given shape", manuscripta mathematica, vol 69, 1, 1432-1785, 1990.
- [51] T.M. Liggett, Coupling the simple exclusion process, Ann. Probab. 4 (1976), 339-356.
- [52] M. Mariño, "Les Houches lectures on matrix models and topological strings," arXiv:hep-th/0410165.
- [53] M. L. Mehta, "A method of integration over matrix variables", Comm. Math. Phys., vol 79, 3, 327-340, 1981.
- [54] M.L. Mehta, Random Matrices, 3rd edition, (Academic Press, New York, 2004).
- [55] D. Maulik, A. Oblomkov, A. Okounkov, R. Pandharipande, Gromov-Witten/Donaldson-Thomas correspondence for toric 3-folds, arXiv:0809.3976.
- [56] A. Neitzke and C. Vafa, "Topological strings and their physical applications," arXiv:hep-th/0410178.
- [57] N. Nekrasov, A. Okounkov, Seiberg-Witten Theory and Random Partitions, hepth/0306238.
- [58] A. Okounkov, N. Reshetikhin, C. Vafa, Quantum Calabi-Yau and Classical Crystals, arXiv:hep-th/0309208.
- [59] A. Okounkov and N. Reshetikhin, Correlation function of Schur process with application to local geometry of a random 3-dimensional Young diagram, J. Amer. Math. Soc. 16 (2003), no. 3, 581603, arXiv:math.CO/0107056.
- [60] A. Okounkov, Asymptotics of Plancherel measures for symmetric groups, Journal of American Mathematical Society, Vol 13, 3, 481-515.

- [61] A. Okounkov, Random surfaces enumerating algebraic curves, hep-th 0412008.
- [62] A. Okounkov and R. Pandharipande, Gromov-Witten theory, Hurwitz numbers, and matrix models, I, math.AG/0101147.
- [63] M. Prähofer and H. Spohn, Universal Distributions for Growth Processes in 1+1 Dimensions and Random Matrices, Phys. Rev. Lett. 84, 4882 (2000).
- [64] G. de B. Robinson, "On representations of the symmetric group," Amer. J. Math. 60 (1938), 745760.
- [65] C. Schensted, Longest increasing and decreasing subsequences, Canad. J. Math., 13, 1961, 179-191. MR 22:12047
- [66] P. Sulkowski, "Matrix models for 2* theories", arXiv:0904.3064.
- [67] K. Takasaki, Integrable structure of melting crystal model with two q-parameters, arxiv:0903.2607 [math-ph].
- [68] A. Vershik and S. Kerov, Asymptotics of the Plancherel measure of the symmetric group and the limit form of Young tableaux, Soviet Math. Dokl., 18, 1977, 527531.
- [69] A. Vershik, Statistical mechanics of combinatorial partitions and their limit configurations, Func. Anal. Appl., 30, no. 2, 1996, 90105.
- [70] C. A. Tracy and H. Widom, Level-spacing distributions and the Airy kernel, Commun. Math. Phys., 159, 1994, 151174.
- [71] C. Tracy and H. Widom, The Pearcey Process, math.PR/0412005.
- [72] P. Zinn-Justin, Six-vertex model with domain wal l boundary conditions and one-matrix model, Phys. Rev. E 62 (2000), no. 3, part A, 34113418, arXiv:math-ph/0005008 .