

Hysteretic magnetotransport in p-type AlxGa1-xAs heterostructures with In/Zn/Au ohmic contacts

B. Grbic, R. Leturcq, T. Ihn, K. Ensslin, G. Blatter, D. Reuter, A.D. Wieck

▶ To cite this version:

B. Grbic, R. Leturcq, T. Ihn, K. Ensslin, G. Blatter, et al.. Hysteretic magnetotransport in p-type AlxGa1-xAs heterostructures with In/Zn/Au ohmic contacts. Physical Review B: Condensed Matter and Materials Physics (1998-2015), 2008, 77, pp.245307-1-4. 10.1103/PhysRevB.77.245307. hal-00357350

HAL Id: hal-00357350

https://hal.science/hal-00357350

Submitted on 15 Jul 2022

HAL is a multi-disciplinary open access archive for the deposit and dissemination of scientific research documents, whether they are published or not. The documents may come from teaching and research institutions in France or abroad, or from public or private research centers.

L'archive ouverte pluridisciplinaire **HAL**, est destinée au dépôt et à la diffusion de documents scientifiques de niveau recherche, publiés ou non, émanant des établissements d'enseignement et de recherche français ou étrangers, des laboratoires publics ou privés.

Hysteretic magnetotransport in p-type AlGaAs heterostructures with In/Zn/Au ohmic contacts

B. Grbić, R. Leturcq, T. Ihn, K. Ensslin, G. Blatter, D. Reuter, and A. D. Wieck Solid State Physics Laboratory, ETH Zurich, 8093 Zurich, Switzerland Institute of Theoretical Physics, ETH Zurich, 8093 Zurich, Switzerland Angewandte Festkörperphysik, Ruhr-Universität Bochum, 44780 Bochum, Germany (Dated: October 26, 2018)

The two-terminal magneto-conductance of a hole gas in C-doped AlGaAs/GaAs heterostructures with ohmic contacts consisting of alloyed In/Zn/Au displays a pronounced hysteresis of the conductance around zero magnetic field. The hysteresis disappears above magnetic fields of around 0.5 T and temperatures above 300 mK. For magnetic fields below 10 mT we observe a pronounced dip in the magneto-conductance. We tentatively discuss these experimental observations in the light of superconductivity of the ohmic contacts.

PACS numbers:

Transport measurements in semiconductors require ohmic contacts between the external metallic leads and the carriers in the semiconductor. At the interface between a semiconductor and a metal usually a Schottky contact forms giving rise to non-linear current-voltage (I-V) characteristics. In order to obtain linear I-V traces this Schottky barrier has to be overcome, which is usually achieved by highly doping the semiconductor in the contact region. For n-type AlGaAs heterostructures this is routinely achieved by using Au/Ge/Ni alloys. For p-type AlGaAs heterostructures one usually uses layers of AuZn, AuBe or InZn [1]. Especially at liquid He temperatures and below, the quality of the contacts to hole systems is inferior to the ohmic contacts on electron gases. As long as the I-V characteristics are linear, high contact resistances can be experimentally overcome by using fourterminal measurements. However, for high impedance devices such as quantum dots one has to perform voltagebiased measurements and the contact quality becomes crucial.

Here we report on a peculiar hysteresis effect observed in two-terminal magnetoconductance measurements on a two-dimensional hole gas contacted by In/Zn/Au alloys. For voltage biased devices the current signal shows a pronounced dip-like feature around zero magnetic field and hysteretic behavior up to magnetic fields where Shubnikov-de Haas (SdH) oscillations become relevant. The feature disappears for high magnetic fields and high temperatures. We tentatively ascribe these observations to the contacts becoming superconducting. This way we extract an estimate for T_c , the superconducting transition temperature as well as for critical magnetic fields of the In/Zn/Au alloy which are in tune with values reported in the literature.

Our experiments have been performed on AlGaAs heterostructures doped with carbon (C) acting as an acceptor on (100) substrates [2, 3]. The integer as well as the fractional quantum Hall effects have been observed in such samples [4, 5] testifying to the electronic quality of

these structures. The material quality has strongly improved over the last couple of years [6, 7] with mobilities now exceeding $10^6 \,\mathrm{cm}^2/\mathrm{Vs}$ [8]. Also single electron transistors [9] as well as high-quality Aharonov-Bohm rings [10] have been realized. The effects, which we describe in the following, have been observed in two-terminal measurements on four different samples. We present data from one sample. The wafer consists (from surface to bottom) from 5 nm GaAs, 15 nm Al_{0.35}Ga_{0.65}As with C doping, 25 nm Al_{0.35}Ga_{0.65}As, 650 nm GaAs grown on a semi-insulating substrate. At 4.2 K the carrier density is $n = 3.8 \times 10^{11} \, \mathrm{cm}^{-2}$ and the mobility is $\mu = 120'000 \,\mathrm{cm^2/Vs}$. The sample is patterned into a square mesa $(20 \times 20 \,\mu\text{m}^2)$ geometry by standard photo lithography and etching procedures. Before each evaporation of ohmic contact metallization, the sample surface is cleaned for 2 minutes with oxygen plasma ashing (power 200 W) and the sample is then immediately placed in an evaporation machine.

Our experience shows that making ohmic contacts to two-dimensional hole gases (2DHGs) deeper than 100 nm below the surface is relatively straightforward and can be achieved by using only Zn/Au metallization. In the case of shallow 2DHG heterostructures (45 nm below the sample surface) using only Au and Zn did not give satisfactory results. Therefore we also added In in the contact metallization. We emphasize that the effects reported in this paper were observed only for In/Zn/Au and not for Zn/Au contacts. This suggests that the presence of In is responsible for the observed effects. We also found that for a thick initial layer of gold (40 nm) usually used as a sticking layer the contacts did not work and we had to reduce this thickness to 2 nm. Therefore we use the following contact metallization for shallow 2DHG samples: 2nm Au, 40nm Zn, 40nm In, 200nm Au annealed at 480-500°C in 95% N_2 and 5% H_2 atmosphere for 2 minutes. The two-terminal resistances of these contacts are 300-500 k Ω at room temperature and they drop very fast to values around 10-20 k Ω upon cooling the sample to 4.2K. It is important to point out that the room temperature value of the two-terminal contact resistance cannot give a clear answer whether the contacts are good at low temperature. For some samples with similar values at room temperature, the contact resistance increased upon cooling to 4.2K. Therefore it is crucial to check if the contacts are good at 4.2K, before proceeding with the fabrication of nanostructures. It is important to note that Indium becomes superconducting at $T_{c,\rm In}=3.4$ K, and zinc at $T_{c,\rm Zn}=0.85$ K. Therefore, for experiments in a dilution fridge at temperatures in the mK range the possible transition of the Au/Zn/In contact metallization into a superconducting state might be relevant for transport measurements.

Figure 1 shows a typical two-terminal voltage biased transport measurement in the linear regime on a sample with Au/Zn/In contacts. Figure 2 displays the dependence of the hysteresis on temperature and sweep rate. The observed effects are described in the following:

- 1. A hysteresis is observed for up and down sweeps of the magnetic field. A pronounced minimum occurs in the current around B=0 with a width of about 10 mT. The conductivity (current) next to the minimum is low before the minimum is reached and high after the minimum has been passed.
- 2. The hysteresis persists into the regime of Shubnikov-de Haas oscillations and peters out at magnetic fields around 0.5 T.
- 3. The current dip around B=0 as well as the hysteresis weaken with increasing temperature and disappear around 230 mK.
- 4. The difference between up and down sweeps becomes smaller as the sweep rate is reduced and almost disappears for a sweep-rate of $0.01T/\min$. The depth of the minimum around B=0 does not depend on the sweep rate.

Samples without In in their contacts did not display any of these features. These effects are present only in two-terminal measurements, and they are absent in four-terminal measurements. This indicates that these features originate from the contacts and not from the 2DHG. In particular the zero field behavior is completely opposite for these two cases. While the two-terminal conductance displays a dip, the four-terminal resistance displays a minimum due to weak antilocalization [11], which corresponds to a maximum in the four-terminal conductance.

Finally, we have measured the I-V characteristics of the ohmic contacts at different temperatures [Fig. 3 (a)]. At $T=65\,\mathrm{mK}$ a nonlinearity around zero bias is observed, which becomes weaker as the temperature increases and almost completely disappears above 340 mK. In order to visualize these data in a clearer way we plot in Fig. 3 (b) the differential conductance dI/dV, obtained

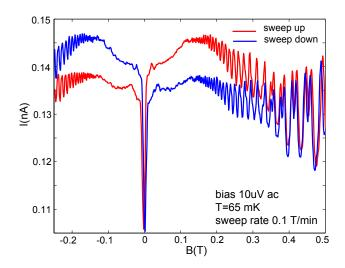


FIG. 1: Current through a pair of ohmic contacts at T=65mK as a function of magnetic field at fixed ac bias of 10μ V and B-sweep rate 0.1T/min. The red trace correspond to B-field up-sweeps and the blue trace to a down-sweep. As the B-field approaches a value around 0.5 T, the hysteresis disappears.

by numerical differentiation of the measured I-V curves, as a function of bias. It can be seen that at $T=65\,\mathrm{mK}$ a very expressed dip in the differential conduction develops around zero bias with a minimum around 1×10^{-5} $1/\Omega$. This dip weakens as the temperature increases to 340 mK. If we analyze this change quantitatively we see that at $T=340\,\mathrm{mK}$, the low-bias differential resistance is around 30 k Ω and it increases to around 100 k Ω as the temperature is reduced to 65 mK. Such a strong increase of the low-bias two terminal contact resistance as the temperature is lowered below 100 mK can be very harmful for low-noise transport measurements, which require low contact resistances and linear I-V characteristics of the contacts.

We like to note that the temperature dependence of the conductance is pronounced for all magnetic fields investigated. The curves in Fig. 2 (a) are not vertically offset. Rather the background conductance changes from about $1/70~\mathrm{k}\Omega^{-1}$ to $1/37~\mathrm{k}\Omega^{-1}$ when the temperature is increased from 65 mK to 340 mK. In the same temperature range the resistance around B=0 changes from 90 k Ω to 35 k Ω which is consistent with the data of Fig. 3 (b). We conclude that there are two different contributions to the temperature dependence of the resistance, one which is present for the entire magnetic field regime investigated and another one which is particularly pronounced around B=0.

These experimental features are linked to the presence of In in the contact material. Motivated by the temperature and magnetic field dependence of the observed effects we discuss in the following possible relations to type II superconductivity in the $\rm In/Zn/Au$ contact pads.

Proximity effects extending between semiconductor

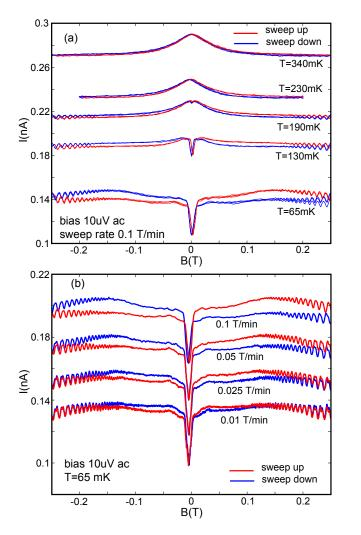


FIG. 2: (a) Hysteretic magnetoconductance for different temperatures. Red traces correspond to up-sweeps and blue traces to down-sweeps of the magnetic field. The sweep rate is 0.1T/min, and an ac bias of $10\mu\text{V}$ is applied across the contacts. The measurements are performed at different temperatures indicated on the right side. Note that the vertical offsets between the traces for different temperatures are not artificially introduced, but originate from the change of contact resistance with temperature. At each temperature six B-field sweeps are performed (three up and three down). The sweeps corresponding to the same sweep direction lie perfectly on top of each other demonstrating the reproducibility of the measurement. (b) Magnetoresistance for different sweep rates. The traces are vertically offset by 0.02 nA for clarity.

contacts [12] have been investigated in InAs-Nb systems where great care was taken to optimize the interface between the superconductor and the semiconductor. Indium ohmic contacts were deposited on an n-type Al-GaAs heterostructure at a distance of 1 μ m and the flow of a supercurrent was demonstrated [13] and explained in the framework of phase-coherent Andreev reflections [14]. Once the mobility of the electron gas was reduced by electron-beam irradiation, a zero-bias dip in the dif-

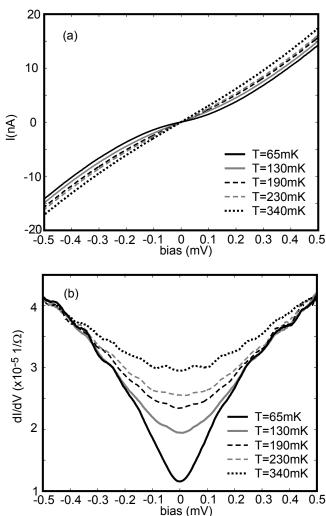


FIG. 3: (a) Temperature dependence of the I-V characteristics of In/Zn/Au ohmic contacts at B=0. (b) Temperature dependence of the differential conductance dI/dV, obtained by numerical differentiation of the I-V traces shown in (a).

ferential conductance was observed, which was strongly reduced as the magnetic field was increased above 40 mT. Superconducting Sn/Ti contacts were fabricated close to a quantum point contact in a high-mobility two-dimensional electron gas in a AlGaAs heterostructure [15]. The authors reported an enhanced weak localization signal around zero gate voltage. The experimental signatures of this dip in the magnetoconductance have a similar temperature dependence as the effects which we report about in this paper. The observation of hysteresis in the conductance upon sweeping the magnetic field was not reported in these publications [12, 13, 15].

Since the contacts are annealed into the GaAs host material, we do not expect a sharp and well-defined interface between the superconductor and the hole gas in the semiconductor. Also there is a comparatively large distance (about 250 $\mu \rm m)$ between the contacts, much larger than

the mean free path, the inelastic scattering length of the holes in the carrier gas and the pair coherence length in the superconductor. The experiments were done on a square mesa and the observed features did not depend on the contact pair used for the two-terminal experiment. Similar observations were also obtained on another sample with Hall-bar geometry.

Several experimentally observed features such as two typical magnetic field scales and a critical temperature indicate a possible relation to the contacts becoming superconducting. In the following, we discuss possible scenarios and their limitations to explain the experimental observations. It is conceivable that a potential barrier exists for Cooper pairs in the contact region, with a low transmission to the hole Fermi gas. One may then attempt to interpret the above findings by assuming a superconductor-insulator-metal contact with guenched Andreev scattering: Charge transmission below the superconducting gap is suppressed, leading to a small contact conductance at zero magnetic field. In the presence of a magnetic field, vortices enter the superconductor, driving the material normal within the core regions of the flux lines. As a result, the contact conductance is expected to increase rapidly as vortices flood the superconducting contacts in agreement with the experimental observation. A particular feature is the recovery of the zerofield dip in the current flow upon field decrease, signalling that vortices leave the contact region as the external magnetic field approaches zero. This feature is particular to surface pinning through Bean-Livingston barriers [16] or due to geometrical barriers [17] — in both cases vortices do leave the superconductor smoothly as the field vanishes. Beyond this sharp minimum, which is nearly reversible, the magnetoconductivity becomes strongly hysteretic, as displayed in Figs. 1 and 2. It is here that the above scenario fails: for a given magnetic field one expects that the number of vortices and therefore the current is smaller/larger for increasing/decreasing fields, a simple consequence of the magnetic behavior of a type II superconductor with surface pinning, cf. Ref. [18]. This is opposite to the experimental observation.

If on the other hand the contacts between superconductor and electron gas are assumed to be of good quality without an insulator in between, then the high current state would be related to the situation with few vortices. Such a scenario would better explain the hysteretic behavior at finite magnetic fields, but fails to account for the current minimum at B=0.

The sweep-rate dependence of the hysteresis indicates the presence of vortex creep. Relaxation to the equilibrium magnetization should then be asymmetric [18], with the high current branch (many vortices) decaying slower than the low current one (fewer vortices). From Fig. 2 (b) we learn that the curves swept from high fields towards B=0 (red curves for B<0) and blue curves for B>0) are equidistantly spaced in the vertical direction,

i.e., they are independent of sweep velocity. On the contrary the sweeps from low fields to high fields (blue curves for B<0 and red curves for B>0) depend strongly on the sweep rate and approach their lower-lying counterpart as the sweep rate is reduced. This experimental observation is in contrast to the theoretical scenario described before.

Since all the observed effects disappear above about 300 mK, this temperature can be interpreted as the critical temperature of the superconductor. The values for the critical fields as well as for the critical temperature T_c are not unreasonable considering the numbers known in the literature [19, 20]. While the likelihood that the observed effects are related to the superconductivity of the contacts is large, we conclude, however, that the microscopic understanding of the contact region and the transport mechanism is lacking.

The flat region of the I-V curve in Fig. 3 (a) probably arises from two different effects. One is a simple heating effect which we have also observed for other p-type nanostructures. This effect appears to be very significant in the case of holes. Heating effects may explain the bias dependence of the conductance over the entire magnetic field range investigated. Another weaker bias dependence of the conductivity (Fig. 2 (a)) could be related to the superconductivity of the contacts. Because the two effects occur simultaneously it is not possible to estimate a gap energy from the non-linear I-V characteristics at low temperatures.

We refrain from a more detailed and elaborate interpretation of the data in view of many experimental uncertainties. The superconductivity of the contacts has been discussed as a possible origin for the observed features. For experimentalists working with nanostructures in semiconductors it is crucial to recall the importance of ohmic contacts in general and in particular for two-terminal transport measurements.

Financial support from the Swiss Science Foundation (Schweizerischer Nationalfonds) is gratefully acknowledged.

R. Williams, "Modern GaAs Processing Methods", Artech House (1990)

^[2] D. Reuter, A. D. Wieck and A. Fischer, Review of Scientific Instruments 70, 3435 (1999).

^[3] A. D. Wieck and D. Reuter, Inst. Phys. Conf. Ser. 166, 51 (2000).

^[4] B. Grbić, C. Ellenberger, T. Ihn, K. Ensslin, D. Reuter, and A. D. Wieck, Appl. Phys. Lett. 85, 2277 (2004).

^[5] B. Grbić, C. Ellenberger, T. Ihn, K. Ensslin, D. Reuter, and A. D. Wieck, AIP Conference Proceedings 772, 407 (2005).

^[6] C. Gerl, S. Schmult, H.-P. Tranitz, C. Mitzkus, and W. Wegscheider, Appl. Phys. Lett. 86, 252105 (2005).

- [7] M. J. Manfra, L. N. Pfeiffer, K. W. West, R. de Picciotto, and K. W. Baldwin, Appl. Phys. Lett. 86, 162106 (2005).
- [8] H. Zhu, K. Lai, D. Tsui, S. Bayrakci, N. Ong, M. Manfra, L. Pfeiffer, and K. West, Solid State Commun. 141, 510 (2007).
- [9] B. Grbić, R. Leturcq, K. Ensslin, D. Reuter, and A. D. Wieck Appl. Phys. Lett. 87, 232108 (2005).
- [10] B. Grbić, R. Leturcq, T. Ihn, K. Ensslin, D. Reuter, A. D. Wieck arXiv:0704.1264, Phys. Rev. Lett., in print.
- [11] B. Grbić, R. Leturcq, T. Ihn, K. Ensslin, D. Reuter, A. D. Wieck, in preparation, and B. Grbić, PhD thesis, ETH Zurich.
- [12] C. Nguyen, J. Werking, H. Kroemer, and E. L. Hu, Appl. Phys. Lett. 57, 87 (1990).
- [13] A. M. Marsh, D. A. Williams, and H. Ahmed, Phys. Rev. B 50, 8118 (1994).
- [14] I. K. Marmorkos and C. W. J. Beenakker, Phys. Rev. B.

- **48**, 2811, (1993).
- [15] K.-M. H. Lenssen, L. A. Westerling, C. J. P. M. Harmans, J. E. Mooji, M. R. Leys, W. van der Vleuten, and J. H. Wolter, Surf, Science 305, 476 (1994).
- [16] C. P. Bean and J. D. Livingston, Phys. Rev. Lett. 12, 14 (1964).
- [17] E. Zeldov, A.I. Larkin, V.B. Geshkenbein, M. Konczykowski, D. Majer, B. Khaykovich, V.M. Vinokur, and H. Shtrikman, Phys. Rev. Lett. 73, 1428 (1994).
- [18] L. Burlachkov, Phys. Rev. B 47, 8056 (1993).
- [19] AuIn₂ is a type I superconductor with $T_c = 0.22$ K and $B_c = 1.7$ mT. AuIn₃ is a type II superconductor with $T_c = 50~\mu$ K. Au_xZn_(1-x) is a type II superconductor with $T_c = 0.56 1.21$ K.
- [20] P. Martinoli, Physica **55**, 711 (1971), $T_c = 2.1 3.3$ K for various In/Zn layers, lower critical fields 5-10 mT.