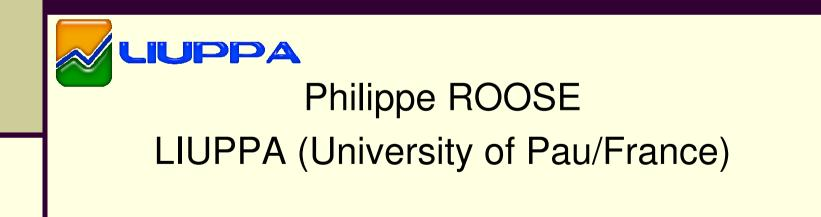
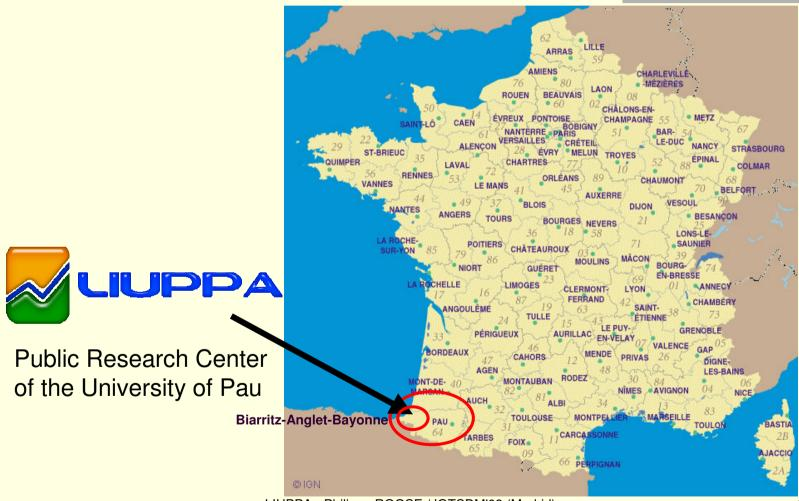
IS-COTS: a help to COTS Products Integration



Introduction – LIUPPA (France)



LIUPPA - Philippe ROOSE / IOTSDM'08 (Madrid)

Subject

COTS Based Software applications a help to COTS Products Integration

Acknowledgement

An increasing interest in the use of COTS

In Return

An important loss of control over the systems onto which COTS are deployed

A strong dependence on COTS editors

Subject

How to reduce these difficulties

- With a set of knowledge about COTS
 - Functionality
 - Integration Environment
 - Execution Environment
- Problem
 - How to get useful information
 - Availability, accessibility, validity, etc.

A solution

- Prototyping the COTS based application
 - Experimentation to collect information

Proposition

How

With tool to help to collect and to manipulate such information.

Helping developers with the integration of COTS.

Proposition

Solutions

- An ID Card for each COTS (ICOTS)
- An Information System (IS) for COTS
- An approach to use the IS with several actors
 - Give useful information for the integration of COTS

Gains

- Quick collection of information
- Help with data consolidation
- Capitalization on experiences
- Help with COTS integration

A COTS Product : Commercial-Off-The-Shelf

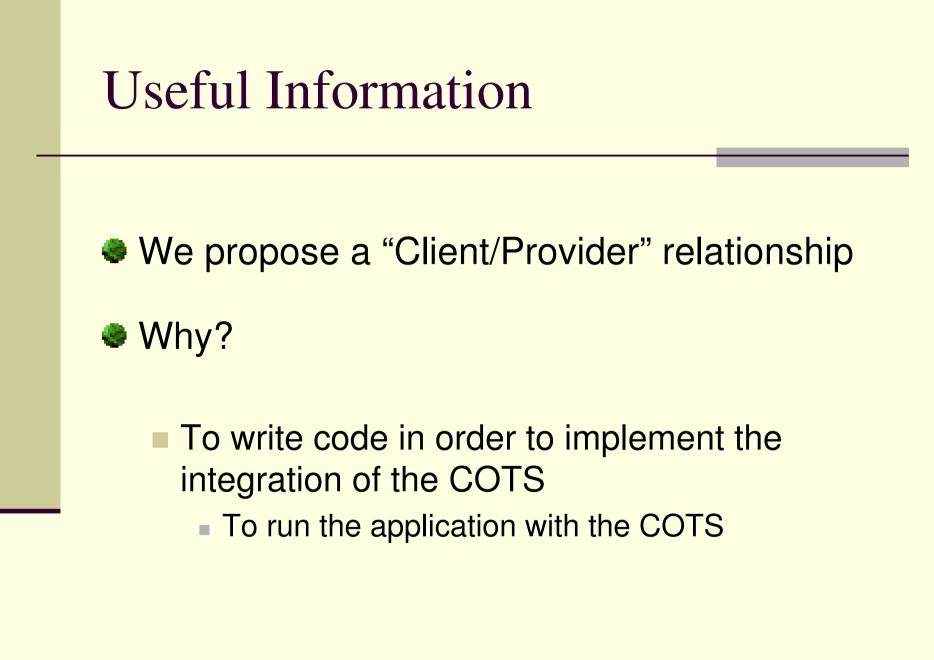
A software component

- With several copies (not unique)
- Source code available or not (black, grey, white boxes)
- Sold, rented, freely provided by a vendor
- With periodic updates having increasing functionality whereas some other functionality becomes deprecated.
- Propose one (or several) services as an essential part for another application

The use of a prototype

Problems with collecting information

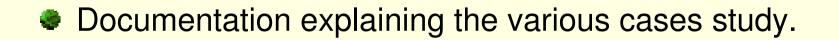
- Volume (600 risky conditions or combination of entry parameters)
- Spreading, loss of accessibility
- COTS based developers often say that they need to prototype their application to integrate one or several COTS in order to:
 - Experiment and test the veracity of explanations given for the COTS about its services.
 - Collect qualitative and quantitative information
 - Collect information on compatibility, execution environment, etc.
 - Validate information and ensure the processes' validity with correct test beds.



Useful Information for using COTS

All software needed to execute the COTS

- Depends on the COTS
- Depends on the needed service
- All software not permitted to execute the COTS
 - Depends on the COTS
 - Depends on the needed service



Useful Information for the Integration of COTS

All software needed for the implementation Software development tools, API, etc.

Programming languages

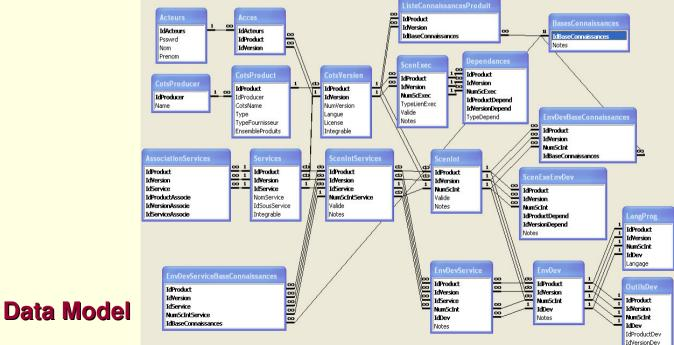


Associated documentation Examples of source code

ID Card for COTS: ICOTS

We need some information

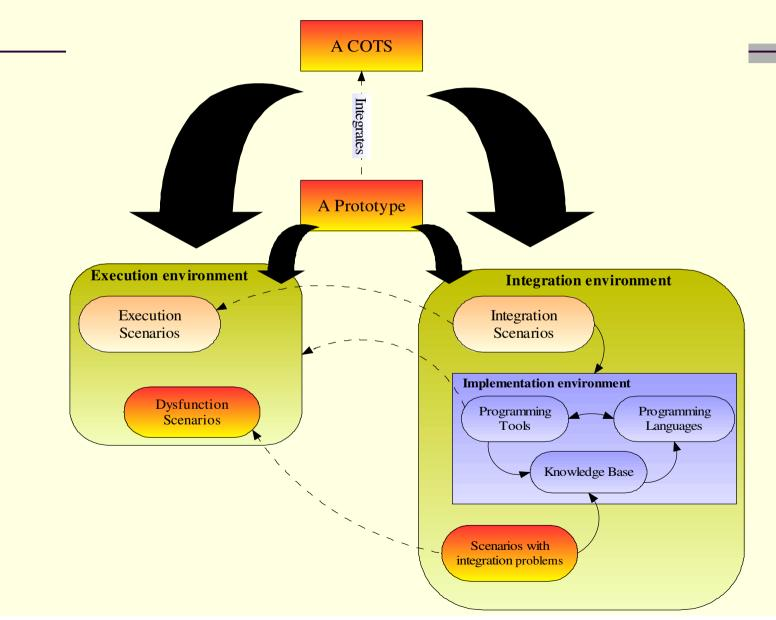
- A unique identifier for COTS
- A reference to another COTS or application
 - A prerequisite for the use of COTS for example
 - An example of a non compatibility with another product



Environment and scenarios

- Each scenario is a particular case to evaluate.
- To describe a prototype or a COTS, we will identify three environments with reports production (see figure next slide):
 - Execution environment,
 - Integration environment,
 - Implementation environments.

Environment and Scenarios



14

Report (1) on execution environment

Set of software needed to the execution of each COTS product.

List of incompatible software.

List of compatible operating systems common to all COTS products.

Report (2) on integration environment

List of software needed for integration.

Services provided by selected COTS product and those remaining to develop to complete the integration.

Documents linked to each COTS service.

Report (3) on failure

List of non-compatibilities for each COTS product.

Identification of the COTS products responsible for non-compatibility in an assemblage.

Actors (actor 1 : FourCo)

1) COTS provider and designer is called FourCo

- Classically, one must dissociate the manufacturer of a product from the distribution circuit or the vendor.
- Most of the time, they represent two distinct entities.
- It is not relevant to know who provides the product and who gets the information needed by the client.
- The only difference should be the quality of the service provided by the various distribution circuits.
- This criterion is important for the selection of the COTS vendor, but has no impact on the quality of the service nor the choice of the product.

Actors (actor 2 : COTS User)

2) COTS User

- Has to fish for information.
- For those that are not easily retrieved, user will have to search for them with evaluation and tests realized via prototypes.
- This means that the "COTS User" will
 - Start the first implementation process activity (technological survey).
 - Initialize the communication process with FourCo
 - Go on communicating with it during all the application's development process.
 - Get some help from a new actor called 'COTS Community".

Actors (actor 3 : COTS Community)

3) COTS Community

- Represents the set of developers with at least one COTS based application development experience.
- The history of their development will help to compare estimates with real costs and risks of the COTS users managed project.
- Play an important part, by enriching the reports associated with each COTS product.

Prototype: An Environment to capture information

The Prototype

- Records the ID Card with information linked to the COTS product and to the COTS based application.
- The ICOTS becomes available, and is open to new ICOTS downloading.
- IS-COTS enables the identification of all 'COTS Products' services that are needed for the COTS based application.
- Identifies the interoperable services (those that are not interoperable are not interesting)
- Helps to:
 - input prerequisites, development tools, code samples, and identified failures.
 - target the set of software needed for the development, the execution of the prototype as well as possible failures in the prototype execution.

Prototype: Provider Part

🖳 Système d'Informations pour COT	S (Raphaël MICHEL)					EP
Définir l'Application	Identifiez votre application					Fiche ICOT
Modifier le Scénario d'Intégration d'un Service	⊟ i Microsoft	Editeur : M	licrosoft			
Ajouter une Documentation	Ms Outlook/V.2003/Fr	Editeur	Microsoft	Id Editeur	ms	
Ajouter un environnement de	_ Vstudio	★ Produit : Ms Outlook				
développement d'un Service	- Our Visual Studio/2003 - Int specifique contacts - Inc Doc Lire Contacts Outlook.t	Produit	Ms Outlook	Id Produit	ms: MsOutl]
Supprimer	Outlook ObjectLibrary/11.0 S Gestion des contacts	Catégorie	Produit			
	Fint specifique contacts Dec Lire Contacts Outlook.t	* Vers. 20	003			
	S Gestion des tâches S Courrier S Calendrier	Version	2003	Id Version	ms:MsOutl:2003fr	
	🖃 💽 OS préconisé	Langue	Fr	Intégrable		
	D OS/Windows	License	Payante			
	B D OS/Windows Windows/V.2000 SP2/Fr ⊕ P Active X Data Objects Library	★ Service : G	Sestion des contacts			
	⊕ P Windows Serveur ⊕ P Visual Studio ⊕ P SQL Server	Service	Gestion des contacts	Id Service	ms:MsOutl:2003fr:Gest_Cc	
				Intégrable		
	⊕ P Project ⊕ P IIS ⊕ P Outlook ObjectLibrary			⊙ Intégrable	⊙NON Intégrable	
	⊕ P Data Access Components ⊕ P .Net Frameworks	✿ Scénario d'Intégration <specifique contacts=""> du Service : "Gestion des contacts"</specifique>				
	⊕ P Windows		ntégration d'un service 003fr:Gest_Cont:specifique c	Service	Gestion des contacts	
		basé sur le S	cénario d'Intégration d'un produ	it Editeur	Microsoft	
		ms:MsOutl:2	003fr:Par microsoft	Produit	Ms Outlook 2003	
				Version		
		Notes	Scenario de Fonction	nement (permetta	nt l'Intégration du Service)	
Définir l'Application						
Télécharger / Retirer les fiches ICOTS	-					
Sélectionner des COTS	-					
Sélectionner les services des COTS	-					
Rapports Demander des informations	-					
Fournir des informations						
	* *					
	- < >					

Prototype: User Part

	s (Raphaël MICHEL)					
Définir l'Application	Identifiez votre application		Fiche ICOTS			
Modifier l'environnement d'exécution	Perso_RM	♥ Editeur : Perso_RM				
	🖨 💎 IPPOP1/V.0.5/Française	× Produit : IPPOP1				
Ajouter une dépenandance	S Manipulation Grille GRAI	Vers. 0.5				
	 S Gestion de Projet S Gestion des utilisateurs 	Version 0.5	Id Version Perso: Ippop1:0.5			
Supprimer	Image: Section of the section of	Langue Française	NON Intégrable			
	→ VP/V.Professionnel SP2/Française → D OS/Windows 2000 → V Windows 2000/V.Service Pack 2/Fr	License Gratuit				
	Bada - a national de construction de la construction de la Characteria de la Characteria de la Characteria de la	★ Scénario nécessaire à l'exécution du produit : Scénario Principal				
Définir l'Application		Scénario d'exécution	Perso: Ippop1:0.5: Scénario Principal			
Télécharger / Retirer les fiches ICOTS						
Sélectionner des COTS		Scénario permettant l'exécution o	au produit			
Sélectionner les services des COTS		Natas				
Rapports		Notes Scenario prioritaire pour l'environnem	pent d'exécution du projet IPPOP			
Demander des informations						
Fournir des informations						

Conclusion

- The prototype has been implemented with .NET Technology for Windows.
- It is downloadable at the following URL
 - http://www.iutbayonne.univ-pau.fr/~roose/pub/recherche/SICOTS
- It allows improvement of the collection of information, facilitates and accelerates the access to information for the integration.
- It assists evaluations thanks to its reports and allows information capitalization by the COTS Products User Community.

Access to information is precious. It is important to capitalize it.

Limits

- Interoperability problems for ICOTS : it needs a normalization of exchanges and data.
- We have only addressed COTS products with an integration point of view. This does not cover the wide spectrum of selection, evaluation, qualification, risks and costs steps.



- Specialization in Multimedia oriented COTS
 - ID-Card for MM-COTS
 - Specification of interactions
 - Automatic generation of connectors (even transitively) with QoS constraints
 - Dynamic links
 - Preservation of the QoS : dynamic reconfiguration

Questions



LIUPPA - Philippe ROOSE / IOTSDM'08 (Madrid)