

## N2-H2 isotropic Raman Q-branch linewidths: an energy-corrected sudden scaling law

Pierre Joubert, Jeanine Bonamy, Laura Gomez, Dionisio Bermejo

#### ▶ To cite this version:

Pierre Joubert, Jeanine Bonamy, Laura Gomez, Dionisio Bermejo. N2-H2 isotropic Raman Q-branch linewidths: an energy-corrected sudden scaling law. Journal of Raman Spectroscopy, 2008, Proceedings of the European Conference on Nonlinear Optical Spectroscopy (ECONS), St Petersburg, Russia, 12-15 May 2007, 39 (6), pp.707-710. 10.1002/jrs.1975. hal-00337028

HAL Id: hal-00337028

https://hal.science/hal-00337028

Submitted on 27 Aug 2018

**HAL** is a multi-disciplinary open access archive for the deposit and dissemination of scientific research documents, whether they are published or not. The documents may come from teaching and research institutions in France or abroad, or from public or private research centers.

L'archive ouverte pluridisciplinaire **HAL**, est destinée au dépôt et à la diffusion de documents scientifiques de niveau recherche, publiés ou non, émanant des établissements d'enseignement et de recherche français ou étrangers, des laboratoires publics ou privés.

# N<sub>2</sub>-H<sub>2</sub> isotropic Raman Q-branch linewidths: an Energy-Corrected Sudden scaling law

### Pierre Joubert,<sup>1</sup>\* Jeanine Bonamy,<sup>1</sup> Laura Gomez<sup>2</sup> and Dionisio Bermejo<sup>2</sup>

<sup>1</sup> Institut UTINAM, UMR CNRS 6213, Université de Franche-Comté, 25030 Besançon Cedex, France

The Energy-Corrected Sudden (ECS) model has been widely developed to calculate rovibrational Raman linewidths as well as the overlap between lines through the off-diagonal elements of the relaxation matrix. The accuracy of the results depends on the precision of the input data on which the ECS parameters are fitted. Starting from recent experimental and theoretical data for nitrogen ( $N_2$ ) Q-branch perturbed by hydrogen from 77 to 580 K, we have determined the ECS parameters for this molecular system and calculated systematically the  $N_2$ – $H_2$  line broadening coefficients for J=0 to 20 up to 2000 K, which will be useful for combustion diagnostics purposes.

**KEYWORDS:** stimulated Raman spectroscopy; collisional line broadening; nitrogen—hydrogen mixture; Energy-Corrected Sudden model

#### **INTRODUCTION**

Stimulated Raman scattering from nitrogen is an improved technique for the purpose of temperature and concentration diagnostics in atmospheric and combustion media. For practical applications, precise studies of the collisional processes involving N2 as an active molecule are needed, from low temperatures for atmospheric purposes up to very high temperatures in combustions. But the diagnostics is complicated by the phenomenon of 'motional narrowing' that arises in the nitrogen isotropic Raman Q-branch. The Q-branch band shape has to be analyzed through rotational relaxation models such as the Energy-Corrected Sudden (ECS) model.<sup>1,2</sup> The pure nitrogen isotropic Raman linewidths have been measured with high accuracy several years ago,3,4 as well as those of N<sub>2</sub>-CO<sub>2</sub><sup>5</sup> and N<sub>2</sub>-H<sub>2</sub>O<sup>6</sup> mixtures. Concerning flame thermometry, the line broadening values of nitrogen by hydrogen are also required.<sup>7</sup> Since very few experimental data were available, self-broadened N2 linewidths instead of  $N_2$ - $H_2$  ones were commonly used in rovibrational thermometry.8

The present work, devoted to  $N_2$ – $H_2$ , is based on a previous extensive experimental and theoretical study for the collisional line broadening coefficients of this molecular system. <sup>9,10</sup> The experimental measurements were obtained from high-resolution stimulated Raman spectra recorded

\*Correspondence to: Pierre Joubert, Institut UTINAM, UMR CNRS 6213, Université de Franche-Comté, 25030 Besançon Cedex, France. E-mail: pierre.joubert@univ-fcomte.fr

in Madrid at the temperatures of 77, 298, 440, and 580 K. The corresponding theoretical calculations, using an *ab initio* calculation of the potential energy surface (PES),<sup>11</sup> have been done with the exact close-coupling (CC) method for the three lower temperatures as the computational time remains reasonable until 440 K, and with a coupled-states (CS) treatment at 580 K. The overall agreement<sup>10,12</sup> obtained between experimental and theoretical linewidth values then allows us to build ECS models using three different scaling laws. Finally, the model that gives the best agreement with the input data is used to calculate with reasonable confidence the Q(J) linewidths up to J = 20 and T = 2000 K, which will be essential for combustion purpose.

#### THE ECS MODEL

The dynamical scaling law, originally proposed by Goldflam  $et\ al.^{13}$  to describe the rotational excitation of a simple system, is based on the so-called Infinite Orden Sudden (IOS) approximation. The molecule is assumed not to rotate during the collision, which results in an important simplification of the quantum mechanical equations for molecular scattering. Let us consider here the case of isotropic Raman scattering. For a diatomic molecule, it leads to the following relation between the off-diagonal matrix elements  $W_{j,j',i}^{(OS)}(T)$  and the basis rate constants  $Q_{\lambda}(T)$ :

$$W_{j_ij_i'}^{(IOS)}(T) = [2j_{i'} + 1] \sum_{\lambda} [2\lambda + 1] \begin{pmatrix} j_i & j_{i'} & \lambda \\ 0 & 0 & 0 \end{pmatrix}^2 Q_{\lambda}(T) \quad (1)$$

<sup>&</sup>lt;sup>2</sup> Instituto de Estructura de la Materia, CSIC, Serrano 123, 28006 Madrid, Spain

where  $\lambda$  is one component of the intermolecular potential developed on Legendre polynomial basis and  $\begin{cases} - & - & - \\ - & - & - \end{cases}$  is a 3-j symbol. In particular, for  $j'_i = 0$ , we have  $W_{i0}^{(IOS)}(T) = Q_{\lambda}(T)$ , which represents the transition probability from  $j_i$  to 0 . Equation (1) means that the entire rotational relaxation matrix is determined by the knowledge of a single column. But the applicability of the IOS approximation is restricted to molecular systems for which the duration of the collision is very short compared to the rotational period of the diatom, such as CO–He for instance. For most other systems, the finite duration of the collision has to be introduced. De Pristo  $et\ al.^1$  have therefore proposed an adiabatic correction to the IOS scaling law and the resulting equation is:

$$W_{j_{i}j'_{i}}^{(ECS)}(T) = [2j_{i'} + 1]e^{-\frac{E_{j_{i>}} - E_{j_{i}}}{kT}} \Omega_{j_{i>}}^{2}$$

$$\times \sum_{\lambda} [2\lambda + 1] \begin{pmatrix} j_{i} & j_{i'} & \lambda \\ 0 & 0 & 0 \end{pmatrix} \frac{Q_{\lambda}(T)}{\Omega_{\lambda}^{2}}$$
(2)

where  $j_{i>}$  is the largest number of  $j_i$  and  $j_{i'}$ , and the adiabaticity factor  $\Omega_j$  is given for a homonuclear molecule by:

$$\Omega_{j} = \frac{1}{1 + \frac{\omega_{j,j-\delta}^{2} \ell_{c}^{2}}{24\overline{v}^{2}}}$$

$$(3)$$

In Eqn (3),  $\omega_{j,j-\delta}$  is the frequency of the transition to the nearest level ( $\delta=2$  for a homonuclear molecule),  $\ell_c$  characterizes the interaction length,  $\overline{v}$  is the mean collision velocity of the molecular pair given by the Maxwell–Boltzmann statistics at a given temperature T:

$$\overline{v} = \sqrt{\frac{8kT}{\pi\mu}} \tag{4}$$

where  $\mu$  is the reduced mass of the system. The term  $\ell_c^2/\overline{v}^2 = \tau_c^2$  represents the square of the effective duration of collisions.

The transfer rates  $Q_{\lambda}(T)$  may be represented by simple analytical forms. The resulting laws are called ECS-EP, ECS-P, or ECS-E following the choice of the empirical form. Starting from the exponential-polynomial law (EP) proposed by Millot<sup>2</sup> and Bonamy *et al.*<sup>14</sup>

$$Q_{\lambda}(T) = A_0 \left(\frac{T}{T_0}\right)^{-N} \frac{e^{-\frac{\beta E_{\lambda}}{kT}}}{[\lambda(\lambda+1)]^{\gamma}}$$
 (5)

where  $T_0$  is a reference temperature ( $T_0 = 296$  K), one gets the polynomial law (P) by putting  $\beta = 0$  and the exponential law (E) for  $\gamma = 0$ .

Equation (5) shows the four fitting parameters (N,  $\beta$ ,  $\gamma$ ,  $A_0$ ). Let us recall that the scaling length  $\ell_C$  is an additional one. These five parameters have to be determined from linewidth data (experimental and/or theoretical).

#### RESULTS AND DISCUSSION

The N<sub>2</sub>-Q branch collisional line broadening coefficients have been measured by stimulated Raman loss spectroscopy in Madrid<sup>9,15</sup> for a large set of temperatures and rotational quantum numbers, (between 77 and 580 K and for J = 22 for the highest temperature). The corresponding linewidth calculations may be performed using two main ab initio approaches. At high temperature, the semiclassical approach<sup>9</sup> is the only tractable one and is commonly used for a large variety of molecular systems. For lower temperatures, exact pure quantum methods such as CC or CS approaches<sup>10,12</sup> are available. All these ab initio models need an adequate description of the molecular interactions such as the PES, which we have recently introduced in pure quantum approaches for the  $N_2$ - $H_2$  mixture. <sup>11</sup> In Ref. 10, we have presented the new results obtained using the CC method (for T = 77, 298, and 440 K) and the CS method (for T = 580 K). The measured and calculated line broadening coefficients are reported in Table 1. As stated in Ref. 10, we obtain satisfactory agreement between experiment and theory, which confirms that the new PES allows us to reproduce quite well the experimental data and their temperature dependence.

Temperature diagnostics in combustion engines requires the values of the collisional broadening coefficient at temperatures higher than 580 K. Owing to the greatly increasing computing time needed when using pure quantum methods, no evaluation of collisional linewidths is reasonably possible at high temperatures. Apart from the semiclassical model already mentioned, approximate methods like ECS scaling laws have shown their usefulness. In this work, we propose to use the ECS scaling laws to calculate the rovibrationnal linewidths for N<sub>2</sub> perturbed by H<sub>2</sub> in a large temperature range. The first step of the calculation consists in the determination of the parameters (N,  $\beta$ ,  $\gamma$ ,  $A_0$  and  $\ell_C$ ) describing the ECS scaling laws (cf Eqn (5)). Note that only four parameters must be fitted for ECS-E ( $\gamma = 0$ ) and ECS-P ( $\beta = 0$ ) laws. To evaluate the temperature power law introduced in the transfer rates  $Q_{\lambda}(T)$  (cf Eqn (5)), a grid of values for different temperatures is needed. In this study, four temperatures (77, 298, 440, and 580 K) were investigated. 11,12 Using the calculated line broadening coefficients of Table 1, we have obtained a new set of ECS parameters for the three different laws (ECS-E, ECS-P, and ECS-EP). The fitted parameters are reported in Table 2. The Raman Q-branch line broadening coefficients obtained from the fitted parameters are represented in Figs 1 to 4 for T = 77, 298, 440, and 580 K for ECS-E, ECS-P, and ECS-EP laws. The pure quantum calculations are also reported for comparison.

For all the temperatures studied, we observe good agreement between the pure quantum calculations and the ECS methods. Except for the lowest J values, we can reproduce quite well the J dependence using these three sets of ECS parameters. The ECS-EP law seems to be the most adapted model to describe the temperature dependence

**Table 1.** Comparison between experimental and theoretical values  $^{10,11}$  of the Q-branch line broadening coefficients of the N<sub>2</sub>-H<sub>2</sub> system for several *J* values and temperatures. Calculations were made using the close-coupling (CC) or coupled-states (CS) method depending on the considered temperature.  $^{10}$  All values are in  $10^{-3}$  cm<sup>-1</sup> atm<sup>-1</sup>

	Exp.	CC	Exp.	CC	Exp.	CC	Exp.	CS
J	77 K	77 K	298 K	298 K	440 K	440 K	580 K	580 K
0	127.48 (28.5)	121.90	58.2 (12.0)	64.08	45.5 (16.4)	53.49	44.9 (39.3)	47.66
1	82.64 (16.2)	74.17	49.5 (9.8)	45.85	36.0 (11.4)	_	50.3 (17.6)	_
2	82.93 (15.4)	85.2	45.4 (4.3)	46.51	36.4 (9.0)	39.60	47.1 (15.0)	35.91
3	78.11 (19.5)	89.24	50.6 (6.9)	48.29	41.6 (10.9)	_	36.5 (17.2)	_
4	84.75 (10.8)	92.39	46.5 (3.8)	49.45	39.0 (11.3)	41.48	25.5 (10.3)	36.69
5	92.69 (12.1)	91.90	44.6 (5.6)	50.13	38.4 (9.0)	_	32.1 (11.8)	_
6	101.82 (16.1)	92.62	47.8 (4.6)	50.56	37.1 (8.3)	42.31	31.2 (11.2)	37.21
7	_	92.62	51.1 (5.4)	50.85	40.1 (6.5)	_	36.5 (11.4)	_
8	-	92.77	46.4 (3.4)	50.97	42.5 (9.0)	42.58	40.2 (10.3)	37.38
9	-	_	50.5 (4.0)	50.92	38.9 (8.1)	_	37.4 (8.3)	_
10	-	_	48.6 (4.0)	50.79	37.3 (9.6)	42.62	35.9 (11.8)	37.45
11	-	_	41.5 (11.2)	50.47	42.6 (6.2)	_	43.3 (10.5)	_
12	-	_	_	_	43.1 (5.3)	_	38.6 (12.6)	37.44
13	-	_	_	_	40.7 (9.5)	_	34.7 (14.0)	_
14	-	_	_	48.87	38.6 (6.7)	41.54	40.1 (9.0)	37.28
15	-	_	_	_	42.9 (9.3)	_	32.2 (11.1)	_
16	_	_	_	_	33.4 (6.1)	_	39.7 (10.6)	36.98
17	-	_	_	_	32.3 (19.6)	_	30.9 (13.4)	_
18	-	_	_	_	34.2 (6.0)	40.27	26.7 (13.3)	36.48
19	-	_	_	_	_	_	22.6 (17.7)	_
20	-	_	_	_	_	_	26.4 (16.1)	35.83
21	-	_	_	_	_	_	39.9 (9.3)	-
22	_	-	_	-	_	-	20.1 (15.5)	35.01

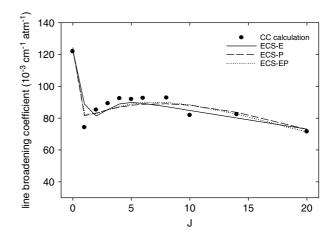
**Table 2.** Fitting parameters of ECS-E, ECS-P, and ECS-EP<sup>1,2,14</sup>for N<sub>2</sub> Q-branch perturbed by H<sub>2</sub> using pure quantum calculations of collisional line broadening coefficients. <sup>10</sup>  $A_0$  is expressed in 10<sup>-3</sup> cm<sup>-1</sup> atm<sup>-1</sup>;  $\ell_{\rm C}$  in Å; N,  $\gamma$ , and  $\beta$  are dimensionless

N <sub>2</sub> -H <sub>2</sub>	$A_0$	N	γ	β	$\ell_{C}$
ECS-E	3.03	1.6181	0	1.4738	0.4647
ECS-P	72.26	0.7594	1.202	0	0.9291
ECS-EP	46.595	0.8521	1.028	0.167	0.6511

of line broadening coefficient with confidence. Systematic calculations of the  $N_2$ – $H_2$  Q-branch collisional linewidth perturbed by using the ECS-EP law were then performed, and they are reported in Fig. 5 vs the J rotational quantum number for temperatures up to 2000 K.

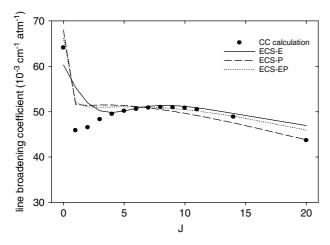
#### **CONCLUSIONS**

The ECS dynamical model has been widely used for the purpose of temperature diagnostics in combustion media. Accurate measurements of the collisional linewidths of the Q-branch lines of  $N_2$  in  $H_2$  have been performed by stimulated

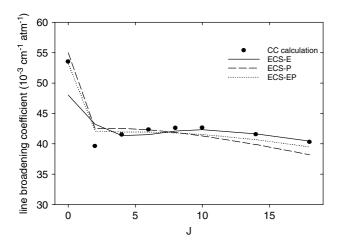


**Figure 1.** Calculated line broadening coefficient of  $N_2$  Q-branch perturbed by  $H_2$  vs the rotational quantum number J at T=77 K. Comparison between results obtained by pure quantum calculations  $^{10}$  and those deduced from ECS-E (solid line), ECS-P (dashed line), and ECS-EP (dotted line) laws.  $^{2,14,15}$ 

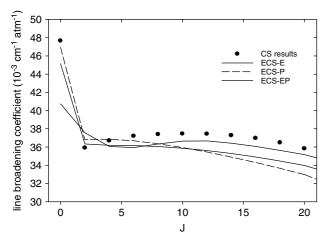
Raman loss spectroscopy from 77 to 580 K. A concomitant quantum mechanical CC study using a new, accurate PES has given very good agreement with experiment. Using



**Figure 2.** Same as Fig. 1 but at T = 296 K.

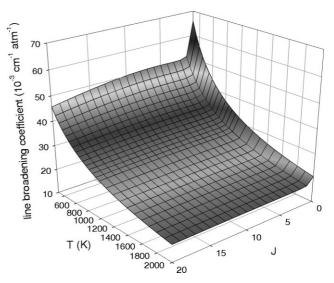


**Figure 3.** Same as Fig. 1 but at T = 440 K.



**Figure 4.** Same as Fig. 1 but at T = 580 K.

these data, three different sets of ECS parameters (ECS-E, ECS-P, and ECS-EP) have been obtained, allowing linewidths



**Figure 5.** Line broadening coefficient of  $N_2$  Q-branch perturbed by  $H_2$  vs J quantum number and temperature evaluated using the ECS-EP law and the fitting parameters (*cf* Table 2).

calculations. As the ECS-EP formulation gives the best agreement with the existing data, it has been retained to extrapolate the linewidths values up to 2000 K.

#### **REFERENCES**

- 1. De Pristo AE, Augustin SD, Ramaswamy R, Rabitz H. J. Chem. Phys. 1979; 71: 850.
- 2. Millot G. J. Chem. Phys. 1990; 93: 8001.
- 3. Lavorel B, Millot G, Saint-Loup R, Wenger C, Berger H, Sala JP, Bonamy J, Robert D. J. Phys. (France) 1986; 47: 417.
- 4. Rahn LA, Palmer RE. J. Opt. Soc. Am. 1986; B3: 1164.
- Gonze ML, Saint-Loup R, Santos J, Lavorel B, Chaux R, Millot G, Berger H, Bonamy L, Bonamy J, Robert D. Chem. Phys. 1990; 148: 417.
- Bonamy J, Bonamy L, Robert D, Gonze ML, Millot G, Lavorel B, Berger H. Chem. Phys. 1991; 94: 6584.
- 7. Vestin F, Afzelius M, Brackmann C, Bengtsson PE. Dual-broadband rotational CARS thermometry in the product gas of hydrocarbons flames. In *Proceedings of the 30th International Symposium on Combustion*, Chicago, vol. 30, 2004; 1673.
- 8. Afzelius M. Thesis, Lund Institute of Technology, Lund, 2004.
- Gomez L, Bermejo D, Joubert P, Bonamy J. Mol. Phys. 2006; 104: 1869.
- Gomez L, Martinez RZ, Bermejo D, Thibault F, Bussery-Honvault B, Joubert P, Bonamy J. J. Chem. Phys. 2007; 126: 204302.
- Gomez L, Bussery-Honvault B, Cauchy T, Bartolomei M, Cappelletti D, Pirani F. Chem. Phys. Lett. 2007; 445: 99.
- 12. Gomez L. Thesis, Universidad Completense de Madrid, Madrid, 2007
- 13. Goldflam R, Green S, Kouri D. J. Chem. Phys. 1977; 67: 4149.
- 14. Bonamy L, Bonamy J, Robert D, Lavorel B, Saint-Loup R, Chaux R, Santos J, Berger H. J. Chem. Phys. 1988; 89: 5565.
- Bermejo D, Santos J, Cancio P, Domnénech JL, Domingo C, Orza JM, Ortigoso J, Escribano R. J. Raman Spectrosc. 1990; 21: 197.