

# Implementing general belief function framework with a practical codification for low complexity

Arnaud Martin

## ▶ To cite this version:

Arnaud Martin. Implementing general belief function framework with a practical codification for low complexity. Florentin Smarandache & Jean Dezert. Advances and Applications of DSmT for Information Fusion, American Research Press Rehoboth, pp.Pnd, 2008. hal-00304125

HAL Id: hal-00304125

https://hal.science/hal-00304125

Submitted on 22 Jul 2008

**HAL** is a multi-disciplinary open access archive for the deposit and dissemination of scientific research documents, whether they are published or not. The documents may come from teaching and research institutions in France or abroad, or from public or private research centers.

L'archive ouverte pluridisciplinaire **HAL**, est destinée au dépôt et à la diffusion de documents scientifiques de niveau recherche, publiés ou non, émanant des établissements d'enseignement et de recherche français ou étrangers, des laboratoires publics ou privés.

## Implementing general belief function framework with a practical codification for low complexity

Arnaud Martin \*
ENSIETA E3I2-EA3876
Arnaud.Martin@ensieta.fr

July 22, 2008

#### Abstract

In this chapter, we propose a new practical codification of the elements of the Venn diagram in order to easily manipulate the focal elements. In order to reduce the complexity, the eventual constraints must be integrated in the codification at the beginning. Hence, we only consider a reduced hyper power set  $D_r^{\Theta}$  that can be  $2^{\Theta}$  or  $D^{\Theta}$ . We describe all the steps of a general belief function framework. The step of decision is particularly studied, indeed, when we can decide on intersections of the singletons of the discernment space no actual decision functions are easily to use. Hence, two approaches are proposed, an extension of previous one and an approach based on the specificity of the elements on which to decide.

The principal goal of this chapter is to provide practical codes of a general belief function framework for the researchers and users needing the belief function theory.

Keywords: DSmT, practical codification, DSmT decision, low complexity.

## 1 Introduction

Today the belief function theory initiated by [6, 26] is recognized to propose one of the more complete theory for human reasoning under uncertainty, and have been applied in many kinds of applications [32]. This theory is based on the use of functions defined on the power set  $2^{\Theta}$  (the set of all the subsets of  $\Theta$ ), where  $\Theta$  is the set of considered elements (called *discernment space*), whereas the probabilities are defined only on  $\Theta$ . A mass function or basic belief assignment, m is defined by the mapping of the power set  $2^{\Theta}$  onto [0, 1] with:

$$\sum_{X \in 2^{\Theta}} m(X) = 1. \tag{1}$$

<sup>\*</sup>This work was carried out while the author was visiting DRDC (Defense Research and Development Canada) at Valcatier, Québec, Canada, and is partially supported by the DGA (Délégation générale pour l'Armement) and by BMO (Brest Métropole Océane).

One element X of  $2^{\Theta}$ , such as m(X) > 0, is called *focal* element. The set of focal elements for m is noted  $\mathcal{F}_m$ . A mass function where  $\Theta$  is a focal element, is called a *non-dogmatic* mass functions.

One of the main goal of this theory is the combination of information given by many experts. When this information can be written as a mass function, many combination rules can be used [23]. The first combination rule proposed by Dempster and Shafer is the normalized conjunctive combination rule given for two basic belief assignments  $m_1$  and  $m_2$  and for all  $X \in 2^{\Theta}$ ,  $X \neq \emptyset$  by:

$$m_{\rm DS}(X) = \frac{1}{1-k} \sum_{A \cap B = X} m_1(A) m_2(B),$$
 (2)

where  $k = \sum_{A \cap B = \emptyset} m_1(A)m_2(B)$  is the inconsistence of the combination.

However the high computational complexity, especially compared to the probability theory, remains a problem for more industrial uses. Of course, higher the cardinality of  $\Theta$  is, higher the complexity becomes [38]. The combination rule of Dempster and Shafer is #P-complete [25]. Moreover, when combining with this combination rule, non-dogmatic mass functions, the number of focal elements can not decrease.

Hence, we can distinguish two kinds of approaches to reduce the complexity of the belief function framework. First we can try to find optimal algorithms in order to code the belief functions and the combination rules based on Möbius transform [18, 33] or based on local computations [28] or to adapt the algorithms to particulars mass functions [27, 3]. Second we can try to reduce the number of focal elements by approximating the mass functions [37, 36, 4, 9, 16, 17], that could be particularly important for dynamic fusion.

In practical applications the mass functions contain at first only few focal elements [7, 1]. Hence it seems interesting to only work with the focal elements and not with the entire space  $2^{\Theta}$ . That is not the case in all general developed algorithms [18, 33].

Now if we consider the extension of the belief function theory proposed by [10], the mass function are defined on the extension of the power set into the hyper power set  $D^{\Theta}$  (that is the set of all the disjunctions and conjunctions of the elements of  $\Theta$ ). This extension can be seen as a generalization of the classical approach (and it is also called DSmT for Dezert and Smarandache Theory [29, 30]). This extension is justified in some applications such as in [20, 21]. Try to generate  $D^{\Theta}$  is not easy and becomes untractable for more than 6 elements in  $\Theta$  [11].

In [12], a first proposition have been proposed to order elements of hyper power set for matrix calculus such as [18, 33] made in  $2^{\Theta}$ . But as we said herein, in real applications it is better to only manipulate the focal elements. Hence, some authors propose algorithms considering only the focal elements [9, 15, 22]. In the previous volume [30], [15] have proposed Matlab<sup>1</sup> codes for DSmT hybrid rule. These codes are a preliminary work, but first it is really not optimized for Matlab and second have been developed for a dynamic fusion.

Matlab is certainly not the best program language to reduce the speed of processing, however most of people using belief functions do it with Matlab.

 $<sup>^1\</sup>mathrm{Matlab}$  is a trademark of The Math Works, Inc.

In this chapter, we propose a codification of the focal elements based on a codification of  $\Theta$  in order to program easily in Matlab a general belief function framework working for belief functions defined on  $2^{\Theta}$  but also on  $D^{\Theta}$ .

Hence, in the following section we recall a short background of belief function theory. In section 3 we introduce our practical codification for a general belief function framework. In this section, we describe all the steps to fuse basic belief assignments in the order of necessity: the codification of  $\Theta$ , the addition of the constraints, the codification of focal elements, the step of combination, the step of decision, if necessary the generation of a new power set: the reduced hyper power set  $D_r^{\Theta}$  and for the display, the decoding. We particularly investigate the step of the decision for the DSmT. In section 5 we give the major part of the Matlab codes of this framework.

## 2 Short background of belief functions theory

In the DSmT, the mass functions m are defined by the mapping of the hyperpower set  $D^{\Theta}$  onto [0,1] with:

$$\sum_{X \in D^{\Theta}} m(X) = 1,\tag{3}$$

with less terms in the sum than in the equation (3).

In the more general model, we can add constraints on some elements of  $D^{\Theta}$ , that means that some elements can never be focal elements. Hence, if we add the constraints that all the intersections of elements of  $\Theta$  are impossible (i.e. empty) we recover  $2^{\Theta}$ . So, the constraints given by the application can drastically reduce the number of possible focal elements and so the complexity of the framework. On the contrary of the suggestion given by the flowchart on the cover of the book [29] and the proposed codes in [15], we think that the constraints must be integrated directly in the codification of the focal elements of the mass functions as we shown in section 3. Hereunder, the hyper power set  $D^{\Theta}$  taking into account the constraints is called the reduced hyper power set and noted  $D_r^{\Theta}$ . Hence,  $D_r^{\Theta}$  can be  $D^{\Theta}$ ,  $2^{\Theta}$ , have a cardinality between these two power sets or inferior to these two power sets. So the normality condition is given by:

$$\sum_{X \in D^{\Theta}} m(X) = 1. \tag{4}$$

Once defined the mass functions coming from numerous sources, many combination rules are possible (see [5, 31, 20, 35, 23] for recent reviews of the combination rules). The most of the combination rules are based on the conjunctive combination rule, given for mass functions defined on  $2^{\Theta}$  by:

$$m_{\rm c}(X) = \sum_{Y_1 \cap \dots \cap Y_s = X} \prod_{j=1}^s m_j(Y_j),$$
 (5)

where  $Y_j \in 2^{\Theta}$  is the response of the source j, and  $m_j(Y_j)$  the corresponding basic belief assignment. This rule is commutative, associative, not idempotent, and the major problem that try to resolve the majority of the rules is the increasing of the belief on the empty set with the number of sources and the

cardinality of  $\Theta$  [19]. Now, in  $D^{\Theta}$  without any constraint, there is no empty set, and the conjunctive rule given by the equation (5) for all  $X \in D^{\Theta}$  with  $Y_j \in D_r^{\Theta}$  can be used. If we have some constraints, we must to transfer the belief  $m_c(\emptyset)$  on other elements of the reduced hyper power set. There is no optimal combination rule, and we cannot achieve this optimality for general applications.

The last step in a general framework for information fusion system is the decision step. The decision is also a difficult task because no measures are able to provide the best decision in all the cases. Generally, we consider the maximum of one of the three functions: credibility, plausibility, and pignistic probability. Note that other decision functions have been proposed [13].

In the context of the DSmT the corresponding generalized functions have been proposed [14, 29]. The generalized credibility Bel is defined by:

$$Bel(X) = \sum_{Y \in D_r^{\Theta}, Y \subseteq X, Y \not\equiv \emptyset} m(Y)$$
 (6)

The generalized plausibility Pl is defined by:

$$Pl(X) = \sum_{Y \in D_r^{\Theta}, X \cap Y \not\equiv \emptyset} m(Y) \tag{7}$$

The generalized pignistic probability is given for all  $X \in D_r^{\Theta}$ , with  $X \neq \emptyset$  is defined by:

$$GPT(X) = \sum_{Y \in D_{\bullet}^{\Theta}, Y \not\equiv \emptyset} \frac{\mathcal{C}_{\mathcal{M}}(X \cap Y)}{\mathcal{C}_{\mathcal{M}}(Y)} m(Y), \tag{8}$$

where  $\mathcal{C}_{\mathcal{M}}(X)$  is the DSm cardinality corresponding to the number of parts of X in the Venn diagram of the problem [14, 29]. Generally in  $2^{\Theta}$ , the maximum of these functions is taken on the elements in  $\Theta$ . In this case, with the goal to reduce the complexity we only have to calculate these functions on the singletons. However, first, there exist methods providing decision on  $2^{\Theta}$  such as in [2] and that can be interesting in some application [24], and secondly, the singletons are not the more precise elements on  $D_r^{\Theta}$ . Hence, to calculate these functions on the entire reduced hyper power set could be necessary, but the complexity could not be inferior to the complexity of  $D_r^{\Theta}$  and that can be a real problem if there are few constraints.

## 3 A general belief function framework

We introduce here a practical codification in order to consider all the previous remarks to reduce the complexity:

- only manipulate focal elements,
- add constraints on the focal elements before combination, and so work on  $D_r^\Theta,$
- a codification easy for union and intersection operations with programs such as Matlab.

We first give the simple idea of the practical codification for enumerating the distinct parts of the Venn diagram and so a codification of the discernment space  $\Theta$ . Then we explain how simply add the constraints on the distinct elements of  $\Theta$  and so the codification of the focal elements. The subsections 3.4 and 3.5 show how to combine and decide with this practical codification, giving a particular reflexion on the decision in DSmT. The subsection 3.6 presents the generation of  $D_r^{\Theta}$  and the subsection 3.7 the decoding.

## 3.1 A practical codification

The simple idea of the practical codification is based on the affectation of an integer number in  $[1; 2^n - 1]$  to each distinct part of the Venn diagram that contains  $2^n - 1$  distinct parts with  $n = |\Theta|$ . The figures 1 and 2 illustrate the codification for respectively  $\Theta = \{\theta_1, \theta_2, \theta_3\}$  and  $\Theta = \{\theta_1, \theta_2, \theta_3, \theta_4\}$  with the code given in section 5. Of course other repartitions of these integers are possible.

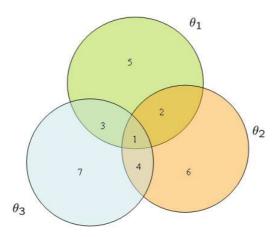


Figure 1: Codification for  $\Theta = \{\theta_1, \theta_2, \theta_3\}.$ 

Hence, for example the element  $\theta_1$  is given by the concatenation of 1, 2, 3 and 5 for  $|\Theta| = 3$  and by the concatenation of 1, 2, 3, 4, 6, 7, 9 and 12 for  $|\Theta| = 4$ . We will note respectively  $\theta_1 = [1\ 2\ 3\ 5]$  and  $\theta_1 = [1\ 2\ 3\ 4\ 6\ 7\ 9\ 12]$  for  $|\Theta| = 3$  and for  $|\Theta| = 4$ , with increasing order of the integers. Hence,  $\Theta$  is given respectively for  $|\Theta| = 3$  and  $|\Theta| = 4$  by:

$$\Theta = \{[1\ 2\ 3\ 5], [1\ 2\ 4\ 6], [1\ 3\ 4\ 7]\}$$

and

 $\Theta = \{ [1\ 2\ 3\ 4\ 6\ 7\ 9\ 12], [1\ 2\ 3\ 5\ 6\ 8\ 10\ 13], [1\ 2\ 4\ 5\ 7\ 8\ 11\ 14], [1\ 3\ 4\ 5\ 9\ 10\ 11\ 15] \}.$ 

The number of integers for the codification of one element  $\theta_i \in \Theta$  is given by:

$$1 + \sum_{i=1}^{n-1} C_{n-1}^i, \tag{9}$$

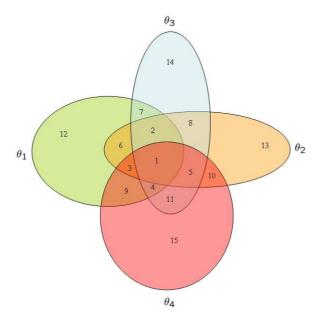


Figure 2: Codification for  $\Theta = \{\theta_1, \theta_2, \theta_3, \theta_4\}.$ 

with  $n = |\Theta|$  and  $C_n^p$  the number of p-uplets with n numbers. The number 1 will be still by convention the intersection of all the elements of  $\Theta$ . The codification of  $\theta_1 \cap \theta_3$  is given by  $\begin{bmatrix} 1 & 3 \end{bmatrix}$  for  $|\Theta| = 3$  and  $\begin{bmatrix} 1 & 2 & 4 & 7 \end{bmatrix}$  for  $|\Theta| = 4$ . And the codification of  $\theta_1 \cup \theta_3$  is given by  $\begin{bmatrix} 1 & 2 & 3 & 4 & 5 & 7 \end{bmatrix}$  for  $|\Theta| = 3$  and  $\begin{bmatrix} 1 & 2 & 3 & 4 & 6 & 7 & 9 & 12 \end{bmatrix}$  for  $|\Theta| = 4$ .

In order to reduce the complexity, especially using more hardware language than Matlab, we could use binary numbers instead of the integer numbers.

The Smarandache's codification [11], was introduce for the enumeration of distinct parts of a Venn diagram. If  $|\Theta| = n, < i >$  denotes the part of  $\theta_i$  with no covering with other  $\theta_j$ ,  $i \neq j$ . < ij > denotes the part of  $\theta_i \cap \theta_j$  with no covering with other parts of the Venn diagram. So if n = 2,  $\theta_1 \cap \theta_2 = \{< 12 >\}$  and if n = 3,  $\theta_1 \cap \theta_2 = \{< 12 >, < 123 >\}$ , see the figure 3 for an illustration for n = 3. The authors note a problem for  $n \geq 10$ , but if we introduce space in the codification we can conserve integers instead of other symbols and we write  $< 1 \ 2 \ 3 >$  instead of < 123 >.

On the contrary of the Smarandache's codification, the proposed codification gives only one integer number to each part of the Venn diagram. This codification is more complex for the reader then the Smarandache's codification. Indeed, the reader can understand directly the Smarandache's codification thanks to the mining of the numbers knowing the n: each disjoint part of the Venn diagram is seen as an intersection of the elements of  $\Theta$ . More exactly, this is a part of the intersections. For example,  $\theta_1 \cap \theta_2$  is given with the Smarandache's codification by  $\{<12>\}$  if n=2 and by  $\{<12>,<123>\}$  if n=3. With the codification practical codification the same element has also different codification according to the number n. For the previous example  $\theta_1 \cap \theta_2$  is given by [1] if n=2, and by [12] if n=3.

The proposed codification is more practical for computing union and intersection operations and the DSm cardinality, because only one integer represent one of the distinct parts of the Venn diagram. With the Smarandache's codification computing union and intersection operations and the DSm cardinality could be very similar than with the practical codification, but adding a routine in order to treat the code of one part of the Venn diagram.

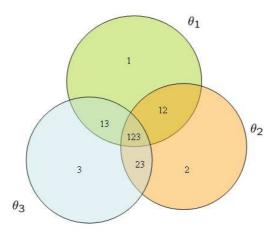


Figure 3: Smarandache's codification for  $\Theta = \{\theta_1, \theta_2, \theta_3\}$ .

Hence, we propose to use the proposed codification to compute union, intersection and DSm cardinality, and the Smarandache's codification, easier to read, to present the results in order to safe eventually a scan of  $D_r^{\Theta}$ .

## 3.2 Adding constraints

With this codification, adding constraints is very simple and can reduce rapidly the number of integers. E.g. assume that in a given application we know  $\theta_1 \cap \theta_3 \equiv \emptyset$  (i.e.  $\theta_1 \cap \theta_3 \notin D_r^{\Theta}$ ), that means that the integers [1 3] for  $|\Theta| = 3$  and [1 2 4 7] for  $|\Theta| = 4$  do not exist  $\Theta$ . Hence, the codification of  $\Theta$  with the reduced discernment space, noted  $\Theta_r$ , is given respectively for  $|\Theta| = 3$  and  $|\Theta| = 4$  by:

$$\Theta_r = \{ [2\ 5], [2\ 4\ 6], [4\ 7] \}$$

and

$$\Theta_r = \{[3\ 6\ 9\ 12], [3\ 5\ 6\ 8\ 10\ 13], [5\ 8\ 11\ 14], [3\ 5\ 9\ 10\ 11\ 15]\}.$$

Generally we have  $|\Theta| = |\Theta_r|$ , but it is not necessary if a constraint gives  $\theta_i \equiv \emptyset$ , with  $\theta_i \in \Theta$ . This can happen in dynamic fusion, if one element of the discernment space can disappear.

Thereby, the introduction of the simple constraint  $\theta_1 \cap \theta_3 \equiv \emptyset$  in  $\Theta$ , includes all the other constraints that follow from it such as the intersection of all the elements of  $\Theta$  is empty. In [15] all the constraints must be given by the user.

## 3.3 Codification of the focal elements

In  $D_r^{\Theta}$ , the codification of the focal elements is given from the reduced discernment space  $\Theta_r$ . The codification of an union of two elements of  $\Theta$  is given by the concatenation of the codification of the two elements using  $\Theta_r$ . The codification of an intersection of two elements of  $\Theta$  is given by the common numbers of the codification of the two elements using  $\Theta_r$ . In the same way, the codification of an union of two focal elements is given by the concatenation of the codification of the two focal elements and the codification of an intersection of two focal elements is given by the common numbers of the codification of the two focal elements. In fact, for union and intersection operations we only consider one element as the set of the numbers given in its codification.

Hence, with the previous example (we assume  $\theta_1 \cap \theta_3 \equiv \emptyset$ , with  $|\Theta| = 3$  or  $|\Theta| = 4$ ), if the following elements  $\theta_1 \cap \theta_2$ ,  $\theta_1 \cup \theta_2$  and  $(\theta_1 \cap \theta_2) \cup \theta_3$  are some focal elements, there are coded for  $|\Theta| = 3$  by:

$$\theta_1 \cap \theta_2 = [2],$$
 
$$\theta_1 \cup \theta_2 = [2 \ 4 \ 5 \ 6],$$
 
$$(\theta_1 \cap \theta_2) \cup \theta_3 = [2 \ 4 \ 7],$$
 and for  $|\Theta| = 4$  by: 
$$\theta_1 \cap \theta_2 = [3 \ 6],$$
 
$$\theta_1 \cup \theta_2 = [3 \ 5 \ 6 \ 8 \ 9 \ 10 \ 12 \ 13],$$
 
$$(\theta_1 \cap \theta_2) \cup \theta_3 = [3 \ 5 \ 6 \ 8 \ 11 \ 14].$$

The DSm cardinality  $\mathcal{C}_{\mathcal{M}}(X)$  of one focal element X is simply given by the number of integers in the codification of X. The DSm cardinality of one singleton is given by the equation (9), only if there is none constraint on the singleton, and inferior otherwise.

The previous example with the focal element  $(\theta_1 \cap \theta_2) \cup \theta_3$  illustrates well the easiness to deal with the brackets in one expression. The codification of the focal elements can be made with any brackets.

## 3.4 Combination

In order to manage only the focal elements and their associated basic belief assignment, we can use a list structure [9, 15, 22]. The intersection and union operations between two focal elements coming from two mass functions are made as described before. If the intersections between two focal elements is empty the associated codification is []. Hence the conjunctive combination rule algorithm can be done by the algorithm 1. The disjunctive combination rule algorithm is exactly the same by changing  $\cap$  in  $\cup$ .

Once again, the interest of the codification is for the intersection and union operations. Hence in Matlab, we do not need to redefine these operations as in [15].

For more complicated combination rules such as PCR6, we have generally to conserve the intermediate calculus in order to transfer the partial conflict. Algorithms for these rules have been proposed in [22], and Matlab codes are given in section 5.

### Algorithm 1: Conjunctive rule

## 3.5 Decision

As we write before, we can decide with one of the functions given by the equations (6), (7), or (8). These functions are increasing functions. Hence generally in  $2^{\Theta}$ , the decision is taken on the elements in  $\Theta$  by the maximum of these functions. In this case, with the goal to reduce the complexity, we only have to calculate these functions on the singletons. However, first, we can provide a decision on any element of  $2^{\Theta}$  such as in [2] that can be interesting in some applications [24], and second, the singletons are not the more precise or interesting elements on  $D_r^{\Theta}$ . The figures 4 and 5 show the DSm cardinality  $\mathcal{C}_{\mathcal{M}}(X)$ ,  $\forall X \in D^{\Theta}$  with respectively  $|\Theta| = 3$  and  $|\Theta| = 4$ . The specificity of the singletons (given by the DSm cardinality) appears at a central position in the set of the specificities of the elements in  $D^{\Theta}$ .

Hence, to calculate these decision functions on all the reduced hyper power set could be necessary, but the complexity could not be inferior to the complexity of  $D_r^{\Theta}$  and that can be a real problem. The more reasonable approach is to consider either only the focal elements or a subset of  $D_r^{\Theta}$  on which we calculate decision functions.

## 3.5.1 Extended weighted approach

Generally in  $2^{\Theta}$ , the decisions are only made on the singletons [8, 34], and only few approaches propose a decision on  $2^{\Theta}$ . In order to provide decision on any elements of  $D_r^{\Theta}$ , we can first extend the principle of the proposed approach in [2] on  $D_r^{\Theta}$ . This approach is based on the weighting of the plausibility with a Bayesian mass function taking into account the cardinality of the elements of  $2^{\Theta}$ .

In a general case, if there is no constraint, the plausibility is not interesting because all elements contain the intersection of all the singletons of  $\Theta$ . According the constraints the plausibility could be applied.

Hence, we generalize here the weighted approach to  $D_r^{\Theta}$  for every decision function  $f_d$  (plausibility, credibility, pignistic probability, ...). We note  $f_{wd}$  the

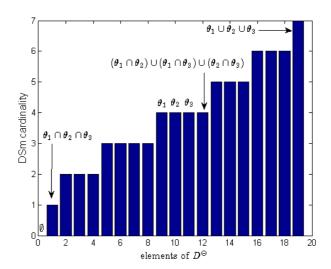


Figure 4: DSm cardinality  $\mathcal{C}_{\mathcal{M}}(X)$ ,  $\forall X \in D^{\Theta}$  with  $|\Theta| = 3$ .

weighted decision function given for all  $X \in D_r^{\Theta}$  by:

$$f_{wd}(X) = m_d(X)f_d(X), \tag{10}$$

where  $m_d$  is a basic belief assignment given by:

$$m_d(X) = K_d \lambda_X \left(\frac{1}{\mathcal{C}_{\mathcal{M}}(X)^s}\right),$$
 (11)

s is a parameter in [0,1] allowing a decision from the intersection of all the singletons (s=1) (instead of the singletons in  $2^{\Theta}$ ) until the total indecision  $\Theta$  (s=0).  $\lambda_X$  allows the integration of the lack of knowledge on one of the elements X in  $D_r^{\Theta}$ . The constant  $K_d$  is the normalization factor giving by the condition of the equation (4). Thus we decide the element A:

$$A = \underset{X \in D_r^{\Theta}}{\operatorname{arg}} \max_{f_{wd}}(X), \tag{12}$$

If we only want to decide on whichever focal element of  $D_r^{\Theta}$ , we only consider  $X \in \mathcal{F}_m$  and we decide:

$$A = \underset{X \in \mathcal{F}_m}{\arg\max} f_{wd}(X), \tag{13}$$

with  $f_{wd}$  given by the equation (10) and:

$$m_d(X) = K_d \lambda_X \left(\frac{1}{\mathcal{C}_{\mathcal{M}}(X)^s}\right), \, \forall X \in \mathcal{F}_m,$$
 (14)

s and  $K_d$  are both parameters defined above.

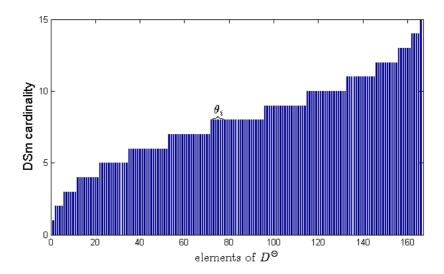


Figure 5: DSm cardinality  $\mathcal{C}_{\mathcal{M}}(X)$ ,  $\forall X \in D^{\Theta}$  with  $|\Theta| = 4$ .

### 3.5.2 Decision according to the specificity

The cardinality  $\mathcal{C}_{\mathcal{M}}(X)$  can be seen as a specificity measure of X. The figures 4 and 5 show that for a given specificity there is different kind of elements such as singletons, unions of intersections or intersections of unions. The figure 6 shows well the central role of the singletons (the DSm cardinality of the singletons for  $|\Theta|=5$  is 16), but also that there is many other elements (619) with exactly the same cardinality. Hence, it could be interesting to precise the specificity of the elements on which we want to decide. This is the role of s in the Appriou approach. Here we propose to directly give the wanted specificity or an interval of the wanted specificity in order to build the subset of  $D_r^{\Theta}$  on which we calculate decision functions. Thus we decide the element A:

$$A = \operatorname*{arg\,max}_{X \in \mathcal{S}} f_d(X),\tag{15}$$

where  $f_d$  is the chosen decision function (credibility, plausibility, pignistic probability, ...) and

$$S = \left\{ X \in D_r^{\Theta}; \min_S \le \mathcal{C}_{\mathcal{M}}(X) \le \max_S \right\}, \tag{16}$$

with  $min_S$  and  $max_S$  respectively the minimum and maximum of the specificity of the wanted elements. If  $min_S \neq max_S$ , if have to chose a pondered decision function for  $f_d$  such as  $f_{wd}$  given by the equation (10).

However, in order to find all  $X \in \mathcal{S}$  we must scan  $D_r^{\Theta}$ . To avoid to scan all  $D_r^{\Theta}$ , we have to find the cardinality of  $\mathcal{S}$ , but we can only calculate an upper bound of the cardinality, unfortunately never reached. Let define the number of elements of the Venn diagram  $n_V$ . This number is given by:

$$n_V = \mathcal{C}_{\mathcal{M}} \left( \bigcup_{i=1}^n \theta_i \right), \tag{17}$$

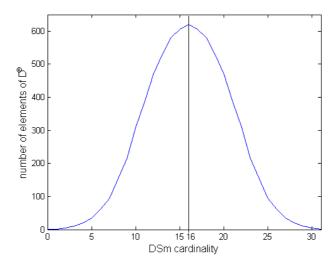


Figure 6: Number of elements of  $D^{\Theta}$  for  $|\Theta| = 5$ , with the same DSm cardinality.

where n is the cardinality of  $\Theta_r$  and  $\theta_i \in \Theta_r$ . Recall that the DSm cardinality is simply given by the number of integers of the codification. The upper bound of the cardinality of S is given by:

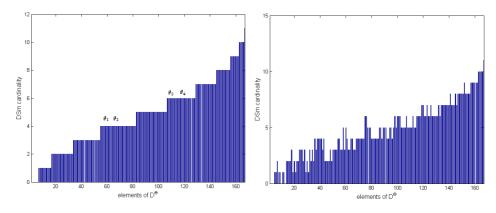
$$|\mathcal{S}| < \sum_{s=min_S}^{max_S} C_{n_V}^s, \tag{18}$$

where  $C_{n_V}^s$  is the number of combinations of s elements among  $n_V$ . Note that it also works if  $min_S = 0$  for the empty set.

## **3.6** Generation of $D_r^{\Theta}$

The generation of  $D_r^{\Theta}$  could have the same complexity than the generation of  $D^{\Theta}$  if there is none constraint given by the user. Today, the complexity of the generation of  $D^{\Theta}$  is the complexity of the proposed code in [11]. Assume for example, the simple constrain  $\theta_1 \cap \theta_2 \equiv \emptyset$ . First, the figures 7(a) and 7(b) show the DSm cardinality for the elements of  $D_r^{\Theta}$  with  $|\Theta| = 4$  and the previous given constraint. On the left figure, the elements are ordered by increasing DSm cardinality and on the right figure with the same order than the figure 5. We can observe that the cardinality of the elements have naturally decreased and the number of non empty elements also. This is more interesting if the cardinality of  $\Theta$  is higher. Figure 8 presents for a given positive DSm cardinality, the number of elements of  $D_r^{\Theta}$  for  $|\Theta| = 5$  and with the same constraint  $\theta_1 \cap \theta_2 \equiv \emptyset$ . Compared to the figure 6, the total number of non empty elements (the integral of the curve) is considerably lower.

Thus, we have to generate  $D_r^{\Theta}$  and not  $D^{\Theta}$ . The generation of  $D^{\Theta}$  (see [11] for more details) is based on the generation of monotone boolean functions. A monotone boolean function  $f_{mb}$  is a mapping of  $(x_1, ..., x_b) \in \{0, 1\}^b$  to a single binary output such as  $\forall \mathbf{x}, \mathbf{x}' \in \{0, 1\}^b$ , with  $\mathbf{x} \leq \mathbf{x}'$  then  $f_{mb}(\mathbf{x}) \leq$ 



- (a) Elements are ordered by increasing DSm cardinality.
- (b) Elements are ordered with the same order than the figure 5.

Figure 7: DSm cardinality  $\mathcal{C}_{\mathcal{M}}(X)$ ,  $\forall X \in D_r^{\Theta}$  with  $|\Theta| = 4$  and  $\theta_1 \cap \theta_2 \equiv \emptyset$ .

 $f_{mb}(\mathbf{x}')$ . Hence, a monotone boolean function is defined by the values of the  $2^{b}$  elements  $(x_1,...,x_b)$ , and there is  $|D^b|$  different monotone boolean functions. All the values of all these monotone boolean function can be represented by a  $|D^b| \times 2^b$  matrix. If we multiply this matrix by the vector of all the possible intersections of the singletons in  $\Theta$  with  $|\Theta| = b$  (there is  $2^b$  intersections) given an union of intersections, we obtain all the elements of  $D^{\Theta}$ . We can also use the basis of all the unions of  $\Theta$  (and obtain the intersections of unions), but with our codification the unions are coded with more integer numbers. So, the intersection basis is preferable.

Moreover, if we have some constraints (such as  $\theta_1 \cap \theta_2 \equiv \emptyset$ ), some elements of the intersection basis can be empty. So we only need to generate a  $|D^b| \times n_b$ matrix where  $n_b$  is the number of non empty intersections of elements in  $\Theta_r$ . For example, with the constraint given in example for  $|\Theta| = 3$ , the basis is given by:  $\emptyset$ ,  $\theta_1$ ,  $\theta_2$ ,  $\theta_3$ ,  $\theta_1 \cap \theta_3$ ,  $\theta_2 \cap \theta_3$ , and there is no  $\theta_1 \cap \theta_2$  and  $\theta_1 \cap \theta_2 \cap \theta_3$ . Hence, the generation of  $D_r^{\Theta}$  can run very fast if the basis is small, *i.e.* if

there is some constraints. The Matlab code is given in section 5.

#### 3.7 Decoding

Once the decision on one element A of  $D_r^{\Theta}$  is taken, we have to transmit this decision to the human operator. Hence we must to decode the element A (given by the integer numbers of the codification) in terms of unions and intersections of elements of  $\Theta$ . If we know that A is in a subset of elements of  $D_r^{\Theta}$  given by the operator, we only have to scan this subset. Now, if the decision A comes from the focal elements (a priori unknown) or from all the elements of  $D_r^{\Theta}$  we must scan all  $D_r^{\Theta}$  with possibly high complexity. What we propose here is to consider the elements of  $D_r^{\Theta}$  ordering with first the elements most encountered in applications. Hence, we first scan the elements of  $2^{\Theta}$  and in the same time the intersection basis that we must build for the generation of  $D_r^{\Theta}$ . Then, only if the element is not found we generate  $D_r^{\Theta}$  and stop the generation when found

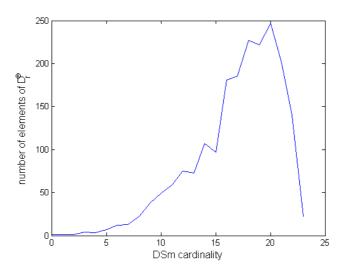


Figure 8: Number of elements of  $D_r^{\Theta}$  for  $|\Theta| = 5$  and  $\theta_1 \cap \theta_2 \equiv \emptyset$ , with the same positive DSm cardinality.

(see the section 5 for more details).

The Smarandache's codification is an alternative to the decoding because user can directly understand it. Hence we can represent the focal element as an union of the distinct part of the Venn diagram. The Smarandache's codification allows a clear understanding of the different parts of the Venn diagram on the contrary than the proposed codification. This representation of the results (for the combination or the decision) does not need the generation of  $D_r^{\Theta}$ . However, if we need to generate  $D_r^{\Theta}$  according to the strategy of decision, the decoding will give a better display without more generation of  $D_r^{\Theta}$ .

## 4 Concluding remarks

This chapter presents a general belief function framework based on a practical codification of the focal elements. First the codification of the elements of the Venn diagram gives a codification of  $\Theta$ . Then, the eventual constraints are integrated giving a reduced discernment space  $\Theta_r$ . From the space  $\Theta_r$ , we obtain the codification of the focal elements. Hence, we manipulate elements of a reduced hyper power set  $D_r^{\Theta}$  and not the complete hyper power set  $D^{\Theta}$ , reducing the complexity according to the kind of given constraints.

With the practical codification, the step of combination is easily made using union and intersection functions.

The step of decision was particularly studied, because of the difficulties to decide on  $D^{\Theta}$  or  $D_r^{\Theta}$ . An extension of the approach given in [2] in order to give the possibility to decide on the unions in  $2^{\Theta}$  was proposed. Another approach based on the specificity was proposed in order to simply choose the elements on which decide according to their specificity.

The principal goal of this chapter is to provide practical codes of a general

belief function framework for the researchers and users needing the belief function theory. However, for sake of clarity, all the Matlab codes are not in the listing, but can be provided on demand to the author. The proposed codes are not optimized either for Matlab, or in general and can still have bugs. All suggestions in order to improve them are welcome.

## 5 Matlab codes

We give and explain here some Matlab codes of the general belief function framework<sup>2</sup>. Note that the proposed codes are not optimized either for Matlab, or in general.

First the human operator have to describe the problem (see function 1) giving the cardinality of  $\Theta$ , the list of the focal elements and the corresponding bba for each experts, the eventual constraints (''if there is no constraint), the list of elements on which he want to obtain a decision and the parameters corresponding to the choice of combination rule, the choice of decision criterium the mode of fusion (static or dynamic) and the display. When the description of the problem is made, he just has to call the fuse function 2.

#### **Function 1** - Command configuration

```
% description of the problem
CardTheta=4; % cardinality of Theta
% list of experts with focal elements and associated bba
   expert(1).focal={'1' '1u3' '3' '1u2u3'};
   expert(1).bba=[0.5421 0.2953 0.0924 0.0702];
   expert(2).focal={'1' '2' '1u3' '1u2u3'};
   expert(2).bba=[0.2022 0.6891 0.0084 0.1003];
   expert(3).focal={'1' '3n4' '1u2u3'};
   expert(3).bba=[0.2022 0.6891 0.1087];
constraint={'1n2' '1n3' '2n3'}; % set of empty elements
elemDec={'F'}; % set of decision elements
%-----
% parameters
criteriumComb=1: % combination citerium
criteriumDec=0; % decision criterium
mode='static'; % mode of fusion
display=3; % kind of display
% fusion
fuse(expert,constraint,CardTheta,criteriumComb,criteriumDec,...
mode, elemDec, display)
```

<sup>&</sup>lt;sup>2</sup>Copyright © 2008 Arnaud Martin. May be used free of charge. Selling without prior written consent prohibited. Obtain permission before redistributing.

The first step of the fuse function 2 is the coding. The cardinality of  $\Theta$ gives the codification of the singletons of  $\Theta$ , thanks to the function 3, then we add the constraints to  $\Theta$  with the function 4 and obtain  $\Theta_r$ . With  $\Theta_r$ , the function 6 calling the function 5 codes the focal elements of the experts given by the human operator. The combination is made by the function 7 in static mode. For dynamic fusion, we just consider one expert with the previous combination. In this case the order of the experts given by the user can have an important signification. The decision step is made with the function 11. The last step concern the display and the hard problem of the decoding. Thus, 4 choices are possible: no display, the results of the combination only, the results of decision only and both results. These displays could take long time according to the parameters given by the human operator. Hence, the results of the combination could have the complexity of the generation of  $D_r^{\Theta}$  and must be avoid if the user does not need it. The complexity of the decision results could also be high if the user does not give the exact set of elements on witch decide, or only the singletons with 'S' or on  $2^{\Theta}$  with '2T'. In other cases, with luck, the execution time can be short thanks to the function 18.

## Function 2 - Fuse function

%

function fuse(expert,constraint,n,criteriumComb,criteriumDec,mode,elemDec,display)

```
% To fuse experts' opinions
% fuse(expert,constraint,n,criteriumComb,criteriumDec,mode,elemDec,display)
% Inputs:
% expertC = containt the structure of the list of coded focal elements and
% corresponding bba for all the experts
% constraint = the empty elements
% elemDec = list of elements on which we can decide
% n = size of the discernment space
% criteriumComb = is the combination criterium
%
          criteriumComb=1 Smets criterium
%
          criteriumComb=2 Dempster-Shafer criterium (normalized)
%
          criteriumComb=3 Yager criterium
%
          criteriumComb=4 disjunctive combination criterium
%
          criteriumComb=5 Florea criterium
%
          criteriumComb=6 PCR6
%
          criteriumComb=7 Mean of the bbas
%
          criteriumComb=8 Dubois criterium (normalized and
%
                                   disjunctive combination)
%
          criteriumComb=9 Dubois and Prade criterium (mixt combination)
%
          criteriumComb=10 Mixt Combination (Martin and Osswald criterium)
%
          criteriumComb=11 DPCR (Martin and Osswald criterium)
%
          criteriumComb=12 MDPCR (Martin and Osswald criterium)
%
          criteriumComb=13 Zhang's rule
%
```

```
% criteriumDec = is the combination criterium
           criteriumDec=0 maximum of the bba
%
            criteriumDec=1 maximum of the pignistic probability
%
            criteriumDec=2 maximum of the credibility
%
            criteriumDec=3 maximum of the credibility with reject
%
            criteriumDec=4 maximum of the plausibility
%
            criteriumDec=5 Appriou criterium
%
            criteriumDec=6 DSmP criterium
%
% mode = 'static' or 'dynamic'
% elemDec = list of elements on which we can decide,
      or A for all, S for singletons only, F for focal elements only,
%
      SF for singleton plus focal elements, Cm for given specificity,
%
      2T for only 2^Theta (DST case)
% display = kind of display
        display = 0 for no display,
%
%
        display = 1 for combination display,
%
        display = 2 for decision display,
%
        display = 3 for both displays,
%
        display = 4 for both displays with Smarandache codification
%
% Output:
% res = containt the structure of the list of focal elements and
\% corresponding bbas for the combinated experts
\% Copyright (c) 2008 Arnaud Martin
% Coding
[Theta,Scod] = codingTheta(n);
ThetaRed=addConstraint(constraint,Theta);
expertCod=codingExpert(expert,ThetaRed);
switch nargin
   case 1:5
       mode='static';
        elemDec=ThetaRed;
        display=4;
    case 6
        elemDec=ThetaRed;
        display=4;
    case 7
        elemDec=string2code(elemDec);
        display=4;
end
if (display==1) || (display==2) || (display==3)
    [DThetar, D_n] = generationDThetar(ThetaRed);
else
```

```
switch elemDec{1}
        case {'A'}
            [DThetar, D_n] = generationDThetar(ThetaRed);
        otherwise
            DThetar.s={[]};
            DThetar.c={[]};
    end
end
%----
% Combination
if strcmp(mode, 'static')
    [expertComb] = combination(expertCod, ThetaRed, criteriumComb);
else % dynamic case
   nbexp=size(expertCod,2);
    expertTmp(1)=expertCod(1);
    for exp=2:nbexp
        expertTmp(2)=expertCod(exp);
        expertTmp(1)=combination(expertTmp,ThetaRed,criteriumComb);
    expertComb=expertTmp(1);
end
% Decision
[decFocElem] = decision(expertComb, ThetaRed, DThetar.c, criteriumDec, elemDec);
% Display
switch display
    case 0
        'no display'
    case 1
        % Result of the combination
        sFocal=size(expertComb.focal,2);
        focalRec=decodingExpert(expertComb,ThetaRed,DThetar);
        focal=code2string(focalRec)
        for i=1:sFocal
            disp ( [ focal{i},'=',num2str(expertComb.bba(i)) ] )
        end
    case 2
        % Result of the decision
        if isstruct(decFocElem)
            focalDec=decodingFocal(decFocElem.focal,elemDec,ThetaRed);
            disp(['decision:',code2string(focalDec)])
        else
            if decFocElem==0
                disp(['decision: rejected'])
            else
                if decFocElem==-1
                    disp(['decision: cannot be taken'])
                end
```

```
end
       end
   case 3
       % Result of the combination
       sFocal=size(expertComb.focal,2);
       expertDec=decodingExpert(expertComb,ThetaRed,DThetar);
       focal=code2string(expertDec.focal)
       for i=1:sFocal
           disp ( [ focal{i},'=',num2str(expertDec.bba(i)) ] )
       end
       % Result of the decision
       if isstruct(decFocElem)
           focalDec=decodingFocal(decFocElem.focal,elemDec,ThetaRed,DThetar);
           disp(['decision:',code2string(focalDec)])
           if decFocElem==0
               disp(['decision: rejected'])
           else
               if decFocElem==-1
                   disp(['decision: cannot be taken'])
               end
           end
       end
   case 4
       % Result of the combination
       sFocal=size(expertComb.focal,2);
       expertDec=cod2ScodExpert(expertComb,Scod);
       for i=1:sFocal
           disp ([expertDec.focal{i},'=',num2str(expertDec.bba(i))])
       end
       % Result of the decision
        if isstruct(decFocElem)
           focalDec=cod2ScodFocal(decFocElem.focal,Scod);
           disp(['decision:',focalDec])
       else
           if decFocElem==0
               disp(['decision: rejected'])
           else
               if decFocElem==-1
                   disp(['decision: cannot be taken'])
               end
           end
       end
   otherwise
       'Accident in fuse: choice of display is uncorrect'
end
```

#### 5.1 Codification

The codification is based on the function 3. The order of the integer numbers could be different, here the choice is made to number the intersection of all the elements with 1 and the smallest integer among the  $|\Theta| = n$  bigger integers for the first singleton. In the same time this function give the correspondence between the integer numbers of the practical codification and the Smarandache's codification. This function 3 is based on the Matlab function nchoosek(tab,k) given the array of all the combination of k elements of the vector tab. If the length of tab is n, this function return an array of  $C_n^k$  rows and k columns.

## Function 3 - codingTheta function

```
function [Theta,Scod]=codingTheta(n)
% Code Theta for DSmT framework
 [Theta,Scod] = codingTheta(n)
% Input:
% n = cardinality of Theta
%
% Outputs:
% Theta = the liste of coded elements in Theta
% Scod = the bijection function between the integer of
   the coded elements in Theta and the Smarandache codification
% Copyright (c) 2008 Arnaud Martin
i=2^n-1;
tabInd=[];
for j=n:-1:1
    tabInd=[tabInd j];
    Theta{j}=[i];
    Scod{i}=[j];
    i=i-1;
end
i=i+1;
for card=2:n
    tabPerm=nchoosek(tabInd,card);
    for j=1:n
        [1,c]=find(tabPerm==j);
        tabi=i.*ones(1,size(1,1));
        Theta{j}=[sort(tabi-l') Theta{j}];
        for nb=1:size(1,1)
            Scod{i-l(nb)}=[Scod{i-l(nb)} j];
        end
    end
```

```
i=i-size(tabPerm,1);
end
```

The addition of the constraints is made in two steps: first the codification of the elements in the list constraint is made with the function 5, then the integer numbers in the codification of the constraints are suppressed from the codification of  $\Theta$ . The function string2code is just the translation of the brackets and union and intersection operators in negative numbers (-3 for '(', -4 for ')', -1 for ' $\cup$ ' and -2 for ' $\cap$ ') in order to manipulate faster integers than strings. This simple function is not provided here.

## Function 4 - addConstraint function

function [ThetaR] = addConstraint(constraint, Theta)

```
% Code ThetaR the reduced form of Theta
\% taking into account the constraints given by the user
% [ThetaR] = addConstraint(constraint, Theta)
%
% Inputs:
% constraint = the list of element considered as constraint
              or '2T' to work on 2 Theta
% Theta = the description of Theta after coding
% Output:
% ThetaR = the description of coded Theta after reduction
% taking into account the constraints
% Copyright (c) 2008 Arnaud Martin
if strcmp(constraint{1}, '2T')
    n=size(Theta,2);
    nbCons=1;
    for i=1:n
        for j=i+1:n
            constraint(nbCons)={[i -2 j]};
            nbCons=nbCons+1;
        end
    end
else
    constraint=string2code(constraint);
end
constraintC=codingFocal(constraint,Theta);
sConstraint=size(constraintC,2);
unionCons=[];
for i=1:sConstraint
    unionCons=union(unionCons,constraintC{i});
```

```
end
sTheta=size(Theta,2);
for i=1:sTheta
```

ThetaR{i}=setdiff(Theta{i},unionCons);

end

The function 5 simply transforms the list of focal elements given by the user with the codification of  $\Theta$  to obtain the list of constraints and with  $\Theta_r$  for the focal elements of each expert. The function 6 prepares the coding of focal elements and return the list of the experts with the coded focal elements.

## Function 5 - codingFocal function

```
function [focalC]=codingFocal(focal,Theta)
% Code the focal element for DSmT framework
% [focalC] = codingFocal(focal, Theta)
%
% Inputs:
% focal = the list of focal element for one expert
% Theta = the description of Theta after coding
% Output:
% focalC = the list of coded focal element for one expert
% Copyright (c) 2008 Arnaud Martin
 nbfoc=size(focal,2);
 if nbfoc
     for foc=1:nbfoc
         elemC=treat(focal{foc},Theta);
         focalC{foc}=elemC;
     end
 else
     focalC={[]};
 end
end
function [elemE] = eval(oper,a,b)
    if oper==-2
        elemE=intersect(a,b);
        elemE=union(a,b);
    end
end
```

```
%%
function [elemC,cmp]=treat(focal,Theta)
    nbelem=size(focal,2);
    PelemC=0;
    oper=0;
    e=1;
    if nbelem
        while e <= nbelem
           elem=focal(e);
           switch elem
               case -1
                   oper=-1;
               case -2
                   oper=-2;
               case -3
                  [elemC,nbe] = treat(focal(e+1:end),Theta);
                  e=e+nbe;
                   if oper~=0 & ~isequal(PelemC,0)
                       elemC=eval(oper,PelemC,elemC);
                       oper=0;
                   end
                   PelemC=elemC;
               case -4
                   cmp=e;
                   e=nbelem;
               otherwise
                   elemC=Theta{elem};
                   if oper~=0 & ~isequal(PelemC,0)
                       elemC=eval(oper,PelemC,elemC);
                       oper=0;
                   end
                   PelemC=elemC;
           end
           e=e+1;
        end
    else
        elemC=[];
    end
end
```

## Function 6 - codingExpert function

```
function [expertC] = codingExpert(expert, Theta)
% Code the focal element for DSmT framework
%
```

## 5.2 Combination

The function 7 proposes many combination rules. Most of them are based on the function 8, but for some combination rules we need to keep more information, so we use the function 9 for the conjunctive combination. E.g. in the function 10 note the simplicity of the code for the PCR6 combination rule. Other combination rules' codes are not given here for the sake of clarity.

## Function 7 - combination function

function [res]=combination(expertC,ThetaR,criterium)

```
% Give the combination of many experts
% [res]=combination(expert,constraint,n,criterium)
%
% expertC = containt the structure of the list of focal elements
            and corresponding bba for all the experts
% ThetaR = the coded and reduced discernment space
% criterium = is the combination criterium
%
     criterium=1 Smets criterium (conjunctive rule in open world)
%
     criterium=2 Dempster-Shafer criterium (normalized)
%
                 (conjunctive rule in closed world)
%
    criterium=3 Yager criterium
%
    criterium=4 disjunctive combination criterium
%
     criterium=5 Florea criterium
%
     criterium=6 PCR6
     criterium=7 Mean of the bbas
```

```
%
    criterium=8 Dubois criterium
%
                 (normalized and disjunctive combination)
%
    criterium=9 Dubois and Prade criterium (mixt combination)
%
    criterium=10 Mixt Combination (Martin and Osswald criterium)
%
    criterium=11 DPCR (Martin and Osswald criterium)
%
    criterium=12 MDPCR (Martin and Osswald criterium)
%
     criterium=13 Zhang's rule
%
% Output:
% res = containt the structure of the list of focal elements and
        corresponding bbas for the combinated experts
% Copyright (c) 2008 Arnaud Martin
switch criterium
    case 1
        %Smets criterium
        res=conjunctive(expertC);
    case 2
        %Dempster-Shafer criterium (normalized)
        expConj=conjunctive(expertC);
        ind=findeqcell(expConj.focal,[]);
        if ~isempty(ind)
            k=expConj.bba(ind);
            expConj.bba=expConj.bba/(1-k);
            expConj.bba(ind)=0;
        end
        res=expConj;
    case 3
        %Yager criterium
        expConj=conjunctive(expertC);
        ind=findeqcell(expConj.focal,[]);
        if ~isempty(ind)
            k=expConj.bba(ind);
            eTheta=ThetaR{1};
            for i=2:n
                eTheta=[union(eTheta,ThetaR{i})];
            end
            indTheta=findeqcell(expConj.focal,eTheta);
            if ~isempty(indTheta)
                expConj.bba(indTheta) = expConj.bba(indTheta) + k;
                expConj.bba(ind)=0;
            else
                sFocal=size(expConj.focal,2);
                expConj.focal(sFocal+1)={eTheta};
                expConj.bba(sFocal+1)=k;
                expConj.bba(ind)=0;
            end
        end
        res=expConj;
```

```
case 4
    %disjounctive criterium
    [res] = disjunctive(expertC);
case 5
    % Florea criterium
    expConj=conjunctive(expertC);
    expDis=disjunctive(expertC);
    ind=findeqcell(expConj.focal,[]);
    if ~isempty(ind)
        k=expConj.bba(ind);
        alpha=k/(1-k+k*k);
        beta=(1-k)/(1-k+k*k);
        expFlo=expConj;
        expFlo.bba=beta.*expFlo.bba;
        expFlo.bba(ind)=0;
        nbFocConj=size(expConj.focal,2);
        nbFocDis=size(expDis.focal,2);
        expFlo.focal(nbFocConj+1:nbFocConj+nbFocDis)=expDis.focal;
        expFlo.bba(nbFocConj+1:nbFocConj+nbFocDis)=alpha.*expDis.bba;
        expFlo=reduceExpert(expFlo);
    else
        expFlo=expConj;
    end
    res=expFlo;
case 6
    % PCR6
    [res] = PCR6 (expertC);
case 7
    % Means of the bba
    [res] = meanbba(expertC);
case 8
    \% Dubois criterium (normalized and disjunctive combination)
    expDis=disjunctive(expertC);
    ind=findeqcell(expDis.focal,[]);
    if ~isempty(ind)
        k=expDis.bba(ind);
        expDis.bba=expDis.bba/(1-k);
        expDis.bba(ind)=0;
    end
    res=expDis;
    % Dubois and Prade criterium (mixt combination)
    [res] = DP(expertC);
case 10
    % Martin and Ossawald criterium (mixt combination)
```

## Function 8 - conjunctive function

```
function [res]=conjunctive(expert)
% Conjunctive Rule
% [res]=conjunctive(expert)
% Inputs:
% = 1000 expert = containt the structures of the list of focal element and
% corresponding bba for all the experts
% Output:
% res = is the resulting expert (structure of the list of focal
%
        element and corresponding bba)
%
% Copyright (c) 2008 Arnaud Martin
nbexpert=size(expert,2);
for i=1:nbexpert
    nbfocal(i)=size(expert(i).focal,2);
    nbbba(i)=size(expert(i).bba,2);
    if nbfocal(i)~=nbbba(i)
        'Accident: in conj: the numbers of bba and focal element...
                are different'
    end
end
interm=expert(1);
for exp=2:nbexpert
    nbfocalInterm=size(interm.focal,2);
    i=1;
    comb.focal={};
    comb.bba=[];
```

```
for foc1=1:nbfocalInterm
    for foc2=1:nbfocal(exp)
        tmp=intersect(interm.focal{foc1},expert(exp).focal{foc2});
    if isempty(tmp)
        tmp=[];
    end
    comb.focal(i)={tmp};
    comb.bba(i)=interm.bba(foc1)*expert(exp).bba(foc2);
    i=i+1;
    end
end
interm=reduceExpert(comb);
end
res=interm;
```

## Function 9 - globalConjunctive function

```
function [res,tabInd]=globalConjunctive(expert)
```

```
% Conjunctive Rule conserving all the focal elements
% during the combination
% [res,tabInd]=globalConjunctive(expert)
%
% Input:
% expert = containt the structures of the list of focal element and
% corresponding bba for all the experts
%
% outputs:
% res = is the resulting expert (structure of the list of focal
        element and corresponding bba)
% tabInd = table of the indices given the combination
% Copyright (c) 2008 Arnaud Martin
nbexpert=size(expert,2);
for i=1:nbexpert
   nbfocal(i)=size(expert(i).focal,2);
   nbbba(i)=size(expert(i).bba,2);
    if nbfocal(i)~=nbbba(i)
        'Accident: in conj: the numbers of bba and focal element...
          are different'
    end
end
interm=expert(1);
tabIndPrev=[1:1:nbfocal(1)];
for exp=2:nbexpert
    nbfocalInterm=size(interm.focal,2);
```

```
i=1;
    comb.focal={};
    comb.bba=[];
    tabInd=[];
    for foc1=1:nbfocalInterm
        for foc2=1:nbfocal(exp)
            tmp=intersect(interm.focal{foc1},expert(exp).focal{foc2});
            tabInd=[tabInd [tabIndPrev(:,foc1);foc2]];
            if isempty(tmp)
                tmp=[];
            end
            comb.focal(i)={tmp};
            comb.bba(i)=interm.bba(foc1)*expert(exp).bba(foc2);
            i=i+1;
        end
    end
    tabIndPrev=tabInd;
    interm=comb;
end
res=interm;
```

## Function 10 - PCR6 function

```
function [res] = PCR6(expert)
% PCR6 combination rule
% [res]=PCR6(expert)
\% expert = containt the structures of the list of focal element and
% corresponding bba for all the experts
% Output:
\% res = is the resulting expert (structure of the list of focal
%
       element and corresponding bba)
% Reference: A. Martin and C. Osswald, ''A new generalization of the
% proportional conflict redistribution rule stable in terms of decision,''
  Applications and Advances of DSmT for Information Fusion, Book 2,
% American Research Press Rehoboth, F. Smarandache and J. Dezert,
% pp. 69-88 2006.
% Copyright (c) 2008 Arnaud Martin
[expertConj,tabInd]=globalConjunctive(expert);
ind=findeqcell(expertConj.focal,[]);
nbexp=size(tabInd,1);
```

```
if ~isempty(ind)
    expertConj.bba(ind)=0;
    sInd=size(ind,2);
    for i=1:sInd
        P=1;
        S=0;
        for exp=1:nbexp
            bbaexp=expert(exp).bba(tabInd(exp,ind(i)));
            P=P*bbaexp;
            S=S+bbaexp;
        end
        for exp=1:nbexp
            expertConj.focal(end+1)=expert(exp).focal(tabInd(exp,ind(i)));
            expertConj.bba(end+1)=expert(exp).bba(tabInd(exp,ind(i)))*P/S;
        end
    end
end
res=reduceExpert(expertConj);
```

## 5.3 Decision

The function 11 gives the decision on the expert focal element list for the corresponding bba with one of the chosen criterium and on the elements given by the user for the decision. Note that the choices 'A' and 'Cm' for the variable elemDec could take a long time because it need the generation of  $D_r^{\Theta}$ . This function can call one of the decision functions 13, 14, 15, 16. If any decision is possible on the chosen elements given by elemDec, the function return -1. In case of reject element, te function return 0.

## Function 11 - decision function

function [decFocElem] = decision(expert, Theta, criterium, elemDec)

```
% Give the decision for one expert
% [decFocElem] = decision(expert, Theta, criterium)
%
% expert = containt the structure of the list of focal elements and
          corresponding bba for all the experts
% Theta = list of coded (and reduced with constraint) of the
          elements of the discernement space
% criterium = is the combination criterium
%
    criterium=0 maximum of the bba
%
     criterium=1 maximum of the pignistic probability
%
    criterium=2 maximum of the credibility
%
    criterium=3 maximum of the credibility with reject
%
     criterium=4 maximum of the plausibility
%
     criterium=5 DSmP criterium
     criterium=6 Appriou criterium
```

```
criterium=7 Credibility on DTheta criterium
     criterium=8 pignistic on DTheta criterium
% elemDec = list of elements on which we can decide,
     or A for all, S for singletons only, F for focal elements only,
%
     SF for singleton plus focal elements, Cm for given specificity,
%
     2T for only 2^Theta (DST case)
%
% Output:
\% decFocElem = the retained focal element, 0 in case of rejet, -1
               if the decision cannot be taken on elemDec
% Copyright (c) 2008 Arnaud Martin
type=1;
switch elemDec{1}
   case 'S'
        type=0;
        elemDecC=Theta;
        expertDec=expert;
    case 'F'
        elemDecC=expert.focal;
        expertDec=expert;
    case 'SF'
        expertDec=expert;
        n=size(Theta,2);
        for i=1:n
            expertDec.focal{end+1}=Theta{i};
            expertDec.bba(end+1)=0;
        end
        expertDec=reduceExpert(expertDec);
        elemDecC=expertDec.focal;
    case 'Cm'
        sElem=size(elemDec,2);
        switch sElem
            case 2
                minSpe=str2num(elemDec{2});
                maxSpe=minSpe;
            case 3
                minSpe=str2num(elemDec{2});
                maxSpe=str2num(elemDec{3});
                'Accident in decision: with the option {\tt Cm} for ....
                elemDec give the specifity of decision element ...
                (eventually the minimum and the maximum of the ...
                desired specificity'
                pause
        end
        elemDecC=findFocal(Theta,minSpe,maxSpe);
```

```
expertDec.focal=elemDecC;
    expertDec.bba=zeros(1,size(elemDecC,2));
    for foc=1:size(expert.focal,2)
        ind=findeqcell(elemDecC,expert.focal{foc});
        if ~isempty(ind)
            expertDec.bba(ind)=expert.bba(foc);
        else
            expertDec.bba(ind)=0;
        end
    end
case '2T'
   type=0;
   natoms=size(Theta,2);
    expertDec.focal(1)={[]};
    indFoc=findeqcell(expert.focal,{[]});
    if isempty(indFoc)
        expertDec.bba(1)=0;
    else
        expertDec.bba(1)=expert.bba(indFoc);
    end
    step =2;
    for i=1:natoms
        expertDec.focal(step)=codingFocal({[i]},Theta);
        indFoc=findeqcell(expert.focal,expertDec.focal{step});
        if isempty(indFoc)
            expertDec.bba(step)=0;
        else
            expertDec.bba(step) = expert.bba(indFoc);
        end
        step=step+1;
        indatom=step;
        for step2=2:indatom-2
            expertDec.focal(step)={[union(expertDec.focal{step2},...
                                   expertDec.focal{indatom-1})]};
            indFoc=findeqcell(expert.focal,expertDec.focal{step});
            if isempty(indFoc)
                expertDec.bba(step)=0;
            else
                expertDec.bba(step)=expert.bba(indFoc);
            end
            step=step+1;
        end
    end
    elemDecC=expertDec.focal;
```

```
case 'A'
       elemDecC=generationDThetar(Theta);
       elemDecC=reduceFocal(elemDecC);
       expertDec.focal=elemDecC;
       expertDec.bba=zeros(1,size(elemDecC,2));
       for foc=1:size(expert.focal,2)
          expertDec.bba(findeqcell(elemDecC,expert.focal{foc}))...
                    =expert.bba(foc);
       end
   otherwise
       type=0;
       elemDec=string2code(elemDec);
       elemDecC=codingFocal(elemDec,Theta);
       expertDec=expert;
       nbElemDec=size(elemDecC,2);
       for foc=1:nbElemDec
           if ~isElem(elemDecC{foc}, expertDec.focal)
               expertDec.focal{end+1}=elemDecC{foc};
               expertDec.bba(end+1)=0;
           end
       end
end
%-----
nbFocal=size(expertDec.focal,2);
switch criterium
   case 0
       % maximum of the bba
       nbFocal=size(expertDec.focal,2);
       nbElem=0;
       for foc=1:nbFocal
            ind=findeqcell(elemDecC,expertDec.focal{foc});
           if ~isempty(ind)
               bba(ind)=expertDec.bba(foc);
           end
       end
       [bbaMax,indMax]=max(bba);
       if bbaMax~=0
           decFocElem.bba=bbaMax;
           decFocElem.focal={elemDecC{indMax}};
           decFocElem=-1;
       end
    case 1
       % maximum of the pignistic probability
       [BetP] = pignistic(expertDec);
       decFocElem=MaxFoc(BetP,elemDecC,type);
   case 2
       % maximum of the credibility
```

```
[Bel]=credibility(expertDec);
    decFocElem=MaxFoc(Bel,elemDecC,type);
case 3
    % maximum of the credibility with reject
    [Bel]=credibility(expertDec);
   TabSing=[];
    focTheta=[]:
    for i=1:size(Theta,2)
        focTheta=union(focTheta,Theta{i});
    end
    for foc=1:nbFocal
        if isElem(Bel.focal{foc}, elemDecC)
           TabSing=[TabSing [foc ; Bel.Bel(foc)]];
        end
    end
    [BelMax,indMax]=max(TabSing(2,:));
    if BelMax~=0
        focMax=Bel.focal{TabSing(1,indMax)};
        focComplementary=setdiff(focTheta,focMax);
        if isempty(focComplementary)
            focComplementary=[];
        end
        ind=findeqcell(Bel.focal,focComplementary);
        if BelMax < Bel.Bel(ind)</pre>
        \% if ind is empty this is always false
            decFocElem=0; % That means that we reject
        else
           if isempty(ind)
               decFocElem=0; % That means that we reject
           else
            decFocElem.focal={Bel.focal{TabSing(1,indMax)}};
            decFocElem.Bel=BelMax;
           end
        end
    else
        decFocElem=-1; % That means that we reject
    end
case 4
    % maximum of the plausibility
    [P1]=plausibility(expertDec);
    decFocElem=MaxFoc(Pl,elemDecC,type);
case 5
    % DSmP criterium
    epsilon=0.00001; % 0 can allows problem
    [DSmP] = DSmPep(expertDec, epsilon);
```

```
decFocElem=MaxFoc(DSmP,elemDecC,type);
    case 6
        % Appriou criterium
        [P1]=plausibility(expertDec);
        lambda=1;
        r=0.5;
        bm=BayesianMass(expertDec,lambda,r);
        Newbba=Pl.Pl.*bm.bba:
        % normalization
        Newbba=Newbba/sum(Newbba);
        funcDec.focal=Pl.focal;
        funcDec.bba=Newbba;
        decFocElem=MaxFoc(funcDec,elemDecC,type);
    case 7
        % Credibility on DTheta criterium
        [Bel] = credibility(expertDec);
        lambda=1;
        r=0.5;
        bm=BayesianMass(expertDec,lambda,r);
        Newbba=Bel.Bel.*bm.bba;
        % normalization
        Newbba=Newbba/sum(Newbba);
        funcDec.focal=Bel.focal;
        funcDec.bba=Newbba;
        decFocElem=MaxFoc(funcDec,elemDecC,type);
    case 8
        % pignistic on DTheta criterium
        [BetP] = pignistic(expertDec);
        lambda=1;
        r=0.5;
        bm=BayesianMass(expertDec,lambda,r);
        Newbba=BetP.BetP.*bm.bba;
        % normalization
        Newbba=Newbba/sum(Newbba);
        funcDec.focal=BetP.focal;
        funcDec.bba=Newbba;
        decFocElem=MaxFoc(funcDec,elemDecC,type);
    otherwise
        'Accident: in decision choose of criterium: uncorrect'
end
end
%%
function [bool]=isElem(focal, listFocal)
\% The g oal of this function is to return a boolean on the test focal in
% listFocal
% [bool]=isElem(focal, listFocal)
```

```
%
% Inputs:
% focal = one focal element (matrix)
% listFocal = the list of elements in Theta (all different)
% Output:
% bool = boolean: true if focal is in listFocal, elsewhere false
% Copyright (c) 2008 Arnaud Martin
n=size(listFocal,2);
bool=false;
for i=1:n
    if isequal(listFocal{i},focal)
        bool=true;
        break;
    end
end
end
%%
function [decFocElem] = MaxFoc(funcDec, elemDecC, type)
fieldN=fieldnames(funcDec);
switch fieldN{2}
    case 'BetP'
        funcDec.bba=funcDec.BetP;
    case 'Bel'
        funcDec.bba=funcDec.Bel;
    case 'Pl'
        funcDec.bba=funcDec.Pl;
    case 'DSmP'
        funcDec.bba=funcDec.DSmP;
end
if type
    [funcMax,indMax] = max(funcDec.bba);
    FocMax={funcDec.focal{indMax}};
else
    nbFocal=size(funcDec.focal,2);
    TabSing=[];
    for foc=1:nbFocal
        if isElem(funcDec.focal{foc}, elemDecC)
            TabSing=[TabSing [foc ; funcDec.bba(foc)]];
        end
    end
    [funcMax,indMax]=max(TabSing(2,:));
    FocMax={funcDec.focal{TabSing(1,indMax)}};
```

```
if funcMax~=0
    decFocElem.focal=FocMax;
    switch fieldN{2}
        case 'BetP'
           decFocElem.BetP=funcMax;
        case 'Bel'
            decFocElem.Bel=funcMax;
        case 'Pl'
            decFocElem.Pl=funcMax;
        case 'DSmP'
            decFocElem.DSmP=funcMax;
    end
else
    decFocElem=-1;
end
end
```

end

## Function 12 - findFocal function

function [elemDecC]=findFocal(Theta,minSpe,maxSpe)

```
\% Find the element of DTheta with the minium of specifity minSpe
% and the maximum maxSpe
% [elemDecC]=findFocal(Theta,minSpe,maxSpe)
% Input:
% Theta = list of coded (and eventually reduced with constraint) of
         the elements of the discernment space
% minSpe = minimum of the wanted specificity
\% minSpe = maximum of the wanted specificity
% Output:
% elemDec = list of elements on which we want to decide with the
            minimum of specifity minSpe and the maximum maxSpe
% Copyright (c) 2008 Arnaud Martin
elemDecC{1}=[];
n=size(Theta,2);
ThetaSet=[];
for i=1:n
    ThetaSet=union(ThetaSet,Theta{i});
end
for s=minSpe:maxSpe
```

```
tabs=nchoosek(ThetaSet,s);
elemDecC(end+1:end+size(tabs,1))=num2cell(tabs,2)';
end
elemDecC=elemDecC(2:end);
```

## Function 13 - pignistic function

```
function [BetP]=pignistic(expert)
% Generalized Pignistic Transformation
% [BetP]=pignistic(expert)
% Input:
\% expert = containt the structures of the list of focal element and
           corresponding bba for all the experts
% expert.focal = list of focal elements
% expert.bba = matrix of bba
%
% Output:
\mbox{\ensuremath{\mbox{\%}}} 
 BetP = containt the structure of the list of focal element and
         the matrix of the plausibility corresponding
% BetP.focal = list of focal elements
% BetP.BetP = matrix of the pignistic transformation
\% Comment : 1- the code of the focal elements must inculde
%
                   the constraints
%
            2- The pignistic is given only on the elements
%
                    in the list of focal of expert (the
                    bba can be 0)
% Copyright (c) 2008 Arnaud Martin
nbFocal=size(expert.focal,2);
BetP.focal=expert.focal;
BetP.BetP=zeros(1,nbFocal);
for focA=1:nbFocal
    for focB=1:nbFocal
       focI=intersect(expert.focal{focA},expert.focal{focB});
       if ~isempty(focI)
          BetP.BetP(focA)=BetP.BetP(focA)+size(focI,2)/...
          size(expert.focal{focB},2)*expert.bba(focB);
           if isequal(expert.focal{focB},[])
           % for the empty set:
```

## Function 14 - credibility function

```
function [Bel]=credibility(expert)
% Credibility function
% [Bel]=credibility(expert)
% Input:
% expert = containt the structures of the list of focal element and
           corresponding bba for all the experts
% expert.focal = list of focal elements
% expert.bba = matrix of bba
% Output:
\% Bel = containt the structure of the list of focal element and
        the matrix of the credibility corresponding
% Bel.focal = list of focal elements
% Bel.Bel = matrix of the credibility
\% Comment : 1- the code of the focal elements must inculde
               the constraints
%
            2- The credibility is given only on the elements
%
               in the list of focal of expert (the
%
               bba can be 0)
% Copyright (c) 2008 Arnaud Martin
nbFocal=size(expert.focal,2);
Bel.focal=expert.focal;
Bel.Bel=zeros(1,nbFocal);
for focA=1:nbFocal
    for focB=1:nbFocal
        indMem=ismember(expert.focal{focB},expert.focal{focA});
       if sum(indMem) == size(expert.focal{focB},2)
          Bel.Bel(focA) = Bel.Bel(focA) + expert.bba(focB);
       else
           if isequal(expert.focal{focB},[])
```

#### Function 15 - plausibility function

```
function [P1]=plausibility(expert)
% Plausibility function
% [P1]=plausibility(expert)
%
% Input:
% expert = containt the structures of the list of focal element and
           corresponding bba for all the experts
% expert.focal = list of focal elements
% expert.bba = matrix of bba
%
% Output:
% Pl = containt the structure of the list of focal element and
       the matrix of the plausibility corresponding
% Pl.focal = list of focal elements
% Pl.Pl = matrix of the plausibility
\% Comment : 1- the code of the focal elements must inculde
               the constraints
%
            2- The plausibility is given only on the elements
%
               in the list of focal of expert (the
%
               bba can be 0)
% Copyright (c) 2008 Arnaud Martin
nbFocal=size(expert.focal,2);
Pl.focal=expert.focal;
Pl.Pl=zeros(1,nbFocal);
for focA=1:nbFocal
    for focB=1:nbFocal
       focI=intersect(expert.focal{focA}, expert.focal{focB});
       if ~isempty(focI)
          Pl.Pl(focA)=Pl.Pl(focA)+expert.bba(focB);
       else
           if isequal(expert.focal{focB},[])...
            && isequal(expert.focal{focA},[])
           \% for the empty set we keep the bba for the Pl
```

```
P1.P1(focA)=P1.P1(focA)+expert.bba(focB);
end
end
end
end
```

## Function 16 - DSmPep function

```
function [DSmP] = DSmPep(expert, epsilon)
% DSmP Transformation
% [DSmP] = DSmPep(expert, epsilon)
% Inputs:
% expert = containt the structures of the list of focal element and
           corresponding bba for all the experts
% expert.focal = list of focal elements
% expert.bba = matrix of bba
% epsilon = epsilon coefficient
%
% Output:
\% DSmPep = containt the structure of the list of focal element and
           the matrix of the plausibility corresponding
% DSmPep.focal = list of focal elements
% DSmPep.DSmP = matrix of the pignistic transformation
%
% Reference: Dezert & Smarandache,
   ''A new probbilistic transformation of belief mass assignment'',
%
   fusion 2008, Cologne, Germany.
%
% Copyright (c) 2008 Arnaud Martin
nbFocal=size(expert.focal,2);
DSmP.focal=expert.focal;
DSmP.DSmP=zeros(1,nbFocal);
for focA=1:nbFocal
    for focB=1:nbFocal
       focI=intersect(expert.focal{focA},expert.focal{focB});
       sumbbaFocB=0;
       sFocB=size(expert.focal{focB},2);
       for elB=1:sFocB
           ind=findeqcell(expert.focal,expert.focal{focB}(elB));
           if ~isempty(ind)
               sumbbaFocB=sumbbaFocB+expert.bba(ind);
           end
```

```
end
if ~isempty(focI)
    sumbbaFocI=0;
    sFocI=size(focI,2);
    for elB=1:sFocI
        ind=findeqcell(expert.focal,focI(elB));
        if ~isempty(ind)
            sumbbaFocI=sumbbaFocI+expert.bba(ind);
        end
    end
    DSmP.DSmP(focA)=DSmP.DSmP(focA)+expert.bba(focB)...
    *(sumbbaFocI+epsilon*sFocI)/(sumbbaFocB+epsilon*sFocB);
    end
end
end
```

# 5.4 Decoding and generation of $D_r^{\Theta}$

For the displays, we must decode the focal elements and/or the final decision. The function 17 decodes the focal elements in the structure expert that contain normally only one expert. This function calls the function 18 that really does the decoding for the user. This function is based on the generation of  $D_r^{\Theta}$  given by the function 21 that a is modified and adapted code from [11]. To generate  $D_r^{\Theta}$  we first must create the intersection basis. Hence in the function 18 we use a loop of  $2^{\Theta}$  in order to generate the basis and in the same time to scan the power set  $2^{\Theta}$  and also the elements of the intersection basis. These two basis (intersection and union) are in fact concatenated during the construction, so we scan also some elements such intersections of previous unions and unions of previous intersections. This generated set of elements does not cover  $D_r^{\Theta}$ . When all the searching focal elements (that can be only one decision element) are found, we stop the function and avoid to generate all  $D_r^{\Theta}$ . Hence if the searching elements are not all found after this loop, we begin to generate  $D_r^{\Theta}$  and stop when all elements are found. So, with luck, that can be fast.

We can avoid to generate  $D_r^{\Theta}$  for only the display if we use the Smarandache's codification. The function 19 transforms the used code of the focal elements in the structure expert in the Smarandache's code, easer to understand by reading. This function calls the function 20 that really does the transformation. The focal elements are directly in string for the display.

## Function 17 - decodingExpert function

function [expertDecod] = decodingExpert(expert, Theta, DTheta)

```
% The goal of this function is to decode the focal elements in expert
%
% [expertDecod]=decodingExpert(expert,Theta)
%
% Inputs:
% expert = containt the structure of the list of focal elements after
% combination and corresponding bba for all the experts (generally use
```

```
% for only one after combination)
% Theta = list of coded (and reduced with constraint) of the elements of
         the discernement space
% DTheta = list of coded (and reduced with constraint) of the elements of
%
           DTheta
%
% expertDecod = containt the structure of the list of decoded (for human)
%
        focal elements and corresponding bba for all the experts
% Copyright (c) 2008 Arnaud Martin
    nbExp=size(expert,2);
    for exp=1:nbExp
        focal=expert(exp).focal;
        expertDecod(exp).focal=decodingFocal(focal,{'A'},Theta,DTheta);
        expertDecod(exp).bba=expert(exp).bba;
    end
end
```

#### Function 18 - decodingFocal function

```
function [focalDecod] = decodingFocal(focal, elemDec, Theta, DTheta)
```

```
% The goal of this function is to decode the focal elements
% [focalDecod] = decodingFocal(focal, elemDec, Theta)
% Inputs:
\% expert = containt the structure of the list of focal elements after
% combination and corresponding bba for all the experts
% elemDec = the description of the subset of uncoded elements
            for decision
% Theta = list of coded (and reduced with constraint) of the
          elements of the discernement space
% DTheta = list of coded (and reduced with constraint) of the
            elements of DTheta, eventually empty if not necessary
% Output:
% focalDecod = containt the list of decoded (for human) focal elements
% Copyright (c) 2008 Arnaud Martin
switch elemDec{1}
    case {'F','A','SF','Cm'}
        opt=1;
    case 'S'
        opt=0;
        elemDecC=Theta;
```

```
for i=1:size(Theta,2)
            elemDec(i)={[i]};
        end
    case '2T'
        opt=0;
        natoms=size(Theta,2);
        elemDecC(1)={[]};
        elemDec(1)={[]};
        step =2;
        for i=1:natoms
            elemDecC(step)=codingFocal({[i]},Theta);
            elemDec(step)={[i]};
            step=step+1;
            indatom=step;
            for step2=2:indatom-2
                elemDec(step)={[elemDec{step2} -1 elemDec{indatom-1}]};
                elemDecC(step)={[union(elemDecC{step2},elemDecC{indatom-1})]};
                step=step+1;
            end
        end
    otherwise
        opt=0;
        elemDecN=string2code(elemDec);
        elemDecC=codingFocal(elemDecN,Theta);
end
if ~opt
    sFoc=size(focal,2);
    for foc=1:sFoc
        [ind] = findeqcell(elemDecC, focal{foc});
        if isempty(ind)
            'Accident in decodingFocal: elemDec does not be 2T'
            pause
        else
            focalDecod(foc) = elemDec(ind);
        end
    end
else
    focalDecod=cell(size(focal));
    cmp=0;
    sFocal=size(focal,2);
    sDTheta=size(DTheta.c,2);
    i=1;
    while i<sDTheta && cmp<sFocal
       DThetai=DTheta.c{i};
       indeq=findeqcell(focal,DThetai);
       if ~isempty(indeq)
           cmp=cmp+1;
           focalDecod(indeq)=DTheta.s(i);
```

```
end
i=i+1;
end
end
```

## Function 19 - cod2ScodExpert function

```
function [expertDecod] = cod2ScodExpert(expert,Scod)
% The goal of this function is to code the focal elements in
% expert with the Smarandache's codification from the practical
% codification in order to display the expert
% [expertDecod] = cod2ScodExpert(expert,Scod)
% Inputs:
% expert = containt the structure of the list of focal elements after
\% combination and corresponding bba for all the experts (generally use
% for only one after combination)
% Scod = list of distinct part of the Venn diagram coded with the
%
         Smarandache's codification
% Output:
% expertDecod = containt the structure of the list of decoded (for human)
%
                focal elements and corresponding bba for all the experts
% Copyright (c) 2008 Arnaud Martin
    nbExp=size(expert,2);
    for exp=1:nbExp
        focal=expert(exp).focal;
        expertDecod(exp).focal=cod2ScodFocal(focal,Scod);
        expertDecod(exp).bba=expert(exp).bba;
    end
```

## Function 20 - cod2ScodFocal function

end

```
function [focalDecod] = cod2ScodFocal(focal,Scod)
```

```
% The goal of this function is to code the focal elements with the
% Smarandache's codification from the practical codification in order to
% display the focal elements
%
% [focalDecod]=cod2ScodFocal(focal,Scod)
%
% Inputs:
```

```
\% expert = containt the structure of the list of focal elements after
    combination and corresponding bba for all the experts
% Scod = list of distinct part of the Venn diagram coded with the
         Smarandache's codification
% Output:
% focalDecod = containt the list of decoded (for human) focal elements
% Copyright (c) 2008 Arnaud Martin
sFocal=size(focal,2);
for foc=1:sFocal
    sElem=size(focal{foc},2);
    if sElem==0
        focalDecod{foc}='{}';
    else
        ch='{';
        ch=strcat(ch,'<');</pre>
        ch=strcat(ch,num2str(Scod{focal{foc}(1)}));
        ch=strcat(ch,'>');
        for elem=2:sElem
            ch=strcat(ch,',<');</pre>
            ch=strcat(ch,num2str(Scod{focal{foc}(elem)}));
            ch=strcat(ch,'>');
        end
        focalDecod{foc}=strcat(ch,')');
    end
end
```

## Function 21 - generation DT hetar function

function [DTheta] = generationDThetar(Theta)

```
step =1;
for i=1:n
    basetmp(step)={[Theta{i}]};
    step=step+1;
    indatom=step;
    for step2=1:indatom-2
        basetmp(step)={intersect(basetmp{indatom-1}, basetmp{step2}))};
        step=step+1;
    end
end
sBaseTmp=size(basetmp,2);
step=1;
for i=1:sBaseTmp
    if ~isempty(basetmp{i})
        base(step)=basetmp(i);
        step=step+1;
    end
end
sBase=size(base,2);
DTheta{1}=[];
step=1;
nbC=2;
stop=0;
D_n1 = [0 ; 1];
sDn1=2;
for nn=1:n
    D_n = [];
    cfirst=1+(nn==n);
    for i =1:sDn1
        Li=D_n1(i,:);
        sLi=size(Li,2);
        if (2*sLi>sBase)&& (Li(sLi-(sBase-sLi))==1)
            stop=1;
            break
        end
        for j=i:sDn1
            Lj=D_n1(j,:);
            if(and(Li,Lj)==Li)&(or(Li,Lj)==Lj)
                D_n=[D_n ; Li Lj ] ;
                if size(D_n,1)>step
                    step=step+1;
                    DTheta{step}=[];
                    for c=cfirst:nbC
                        if D_n(end,c)
                             if isempty(DTheta{step})
                                 DTheta{step}=base{sBase+c-nbC};
                            else
```

```
DTheta{step}=union(DTheta{step},base{sBase+c-nbC});
end
end
end
end
end
end
if stop
break
end
D_n1=D_n;
sDn1=size(D_n1,1);
nbC=2*size(D_n1,2);
end
```

# Acknowledgment

The author thanks Pascal Djiknavorian for the interesting discussion on the generation of  $D_r^{\Theta}$ , Florentin Smarandache for his comments on the codification and Jean Dezert for his advices on the representation of the DSm cardinality  $\mathcal{C}_{\mathcal{M}}(X)$ .

## References

- [1] A. Appriou. Uncertain data aggregation in classification an tracking process. In B. Bouchon-Meunier, editor, Aggregation and Fusion of Imperfect Information, pages 231–260. Springer, 1998.
- [2] A. Appriou. Approche générique de la gestion de l'incertain dans les processus de fusion multisenseur. *Traitement du signal*, 24(4):307–319, 2005.
- [3] J.A. Barnett. Computational methods for a mathematical theory of evidence. In *International Joint Conference on Artificial Intelligence (IJCAI)*, pages 868–875, Vancouver, Canada, August 1981.
- [4] M. Bauer. Approximation algorithms and decision making in the dempster-shafer theory of evidence. *International Journal of Approximate Reasoning*, 17:217–237, 1997.
- [5] M. Daniel. Classical combination rules generalized to DSm hyper-power sets and their comparison with the hybrid DSm rule. In F. Smarandache and J. Dezert, editors, Applications and Advances of DSmT for Information Fusion, volume 2, chapter 3, pages 89–112. American Research Press Rehoboth, 2006.
- [6] A.P. Dempster. Uper and Lower probabilities induced by a multivalued mapping. *Anals of Mathematical Statistics*, 38:325–339, 1967.

- [7] T. Denœux. A k-Nearest Neighbor Classification Rule Based on Dempster-Shafer Theory. *IEEE Transactions on Systems, Man, and Cybernetics Part A: Systems and Humans*, 25(5):804–813, May 1995.
- [8] T. Denœux. Analysis of evidence-theoric decision rules for pattern classification. *Pattern Recognition*, 30(7):1095–1107, 1997.
- [9] T. Denœux. Inner and outer approximation of belief structures using a hierarchical clustering approach. *Int. Journal of Uncertainty, Fuzziness and Knowledge-Based Systems*, 9(4):437–460, 2001.
- [10] J. Dezert. Foundations for a new theory of plausible and paradoxical reasoning. *Information & Security: An International Journal*, 9, 2002.
- [11] J. Dezert and F. Smarandache. The generation of the hyper-power sets. In F. Smarandache and J. Dezert, editors, *Applications and Advances of DSmT for Information Fusion*, volume 1, chapter 2, pages 37–48. American Research Press Rehoboth, 2004.
- [12] J. Dezert and F. Smarandache. Partial ordering on hyper-power sets. In F. Smarandache and J. Dezert, editors, Applications and Advances of DSmT for Information Fusion, volume 1, chapter 3, pages 49–60. American Research Press Rehoboth, 2004.
- [13] J. Dezert and F. Smarandache. A new probabilistic transformation of belief mass assignment. In *eleventh International Conference on Information Fusion*, Cologne, Germany, June 2008.
- [14] J. Dezert, F. Smarandache, and M. Daniel. The Generalized Pignistic Transformation. In Seventh International Conference on Information Fusion, Stockholm, Sweden, June 2004.
- [15] P. Djiknavorian and D. Grenier. Reducing DSmT hybrid rule complexity throught optimisation of the calculation algorithm. In F. Smarandache and J. Dezert, editors, Applications and Advances of DSmT for Information Fusion, volume 2, chapter 15, pages 365–430. American Research Press Rehoboth, 2006.
- [16] R. Haenni and N. Lehmann. Resource-bounded and anytime approximation of belief function computations. *International Journal of Approximate Reasoning*, 32(1–2):103–154, 2002.
- [17] R. Haenni and N. Lehmann. Implementing belief function computations. International Journal of Intelligent Systems, Special issue on the Dempster-Shafer theory of evidence, 18(1):31–49, 2003.
- [18] R. Kennes. Computational Aspect of the Möbius Transformation of Graphs. *IEEE Transactions on Systems, Man, and Cybernetics Part A: Systems and Humans*, 22(2):201–223, 1992.
- [19] A. Martin, A.-L. Jousselme, and C. Osswald. Conflict measure for the discounting operation on belief functions. In *International Conference on Information Fusion*, Cologne, Germany, July 2008.

- [20] A. Martin and C. Osswald. Generalized proportional conflict redistribution rule applied to sonar imagery and radar targets classification. In F. Smarandache and J. Dezert, editors, Applications and Advances of DSmT for Information Fusion, volume 2, chapter 11, pages 289–304. American Research Press Rehoboth, 2006.
- [21] A. Martin and C. Osswald. Human experts fusion for image classification. Information & Security: An International Journal, Special issue on Fusing Uncertain, Imprecise and Paradoxist Information (DSmT), 2006.
- [22] A. Martin and C. Osswald. A new generalization of the proportional conflict redistribution rule stable in terms of decision. In F. Smarandache and J. Dezert, editors, Applications and Advances of DSmT for Information Fusion, volume 2, chapter 2, pages 69–88. American Research Press Rehoboth, 2006.
- [23] A. Martin and C. Osswald. Toward a combination rule to deal with partial conflict and specificity in belief functions theory. In *International Confer*ence on *Information Fusion*, Québec, Canada, July 2007.
- [24] A. Martin and I. Quidu. Decision support with belief functions theory for seabed characterization. In *International Conference on Information Fusion*, Cologne, Germany, July 2008.
- [25] P. Orponen. Dempster's rule of combination is #P-complete. Artificial Intelligence, 44:245–253, 1990.
- [26] G. Shafer. A mathematical theory of evidence. Princeton University Press, 1976.
- [27] G. Shafer and R. Logan. Implementing Dempster's Rule for Hierarchical Evidence. Artificial Intelligence, 33:271–298, 1987.
- [28] P.P. Shenoy and G. Shafer. Propagating belief functions with local computations. *IEEE Expert*, 1(3):43–51, 1986.
- [29] F. Smarandache and J. Dezert. Applications and Advances of DSmT for Information Fusion, volume 1. American Research Press Rehoboth, 2004.
- [30] F. Smarandache and J. Dezert. Applications and Advances of DSmT for Information Fusion, volume 2. American Research Press Rehoboth, 2006.
- [31] F. Smarandache and J. Dezert. Proportional conflict redistribution rules for information fusion. In F. Smarandache and J. Dezert, editors, *Applications and Advances of DSmT for Information Fusion*, volume 2, chapter 1, pages 3–68. American Research Press Rehoboth, 2006.
- [32] Ph. Smets. Practical uses of belief functions. In K.B. Laskey and H. Prade, editors, Fifteenth Conference on Uncertainty in Artificial Intelligence, volume 99, pages 612–621, Stockholm, Sweden, July 1999.
- [33] Ph. Smets. The application of matrix calculs for belief functions. *International Journal of Approximate Reasoning*, 31:1–30, 2002.

- [34] Ph. Smets. Decision making in the tbm: the necessity of the pignistic transformation. *International Journal of Approximate Reasonning*, 38:133–147, 2005.
- [35] Ph. Smets. Analyzing the combination of conflicting belief functions. *Information Fusion*, 8:387–412, 2006.
- [36] B. Tessem. Approximations for efficient computation in the theory of evidence. *Artificial Intelligence*, 61:315–329, 1993.
- [37] F. Voorbraak. A computationally efficient approximation of dempstershafer teory. *International Journal Man-Machine Studies*, 30:525–536, 1989.
- [38] N. Wilson. Algorithms for Dempster-Shafer theory. In D.M. Gabbay and Ph. Smets, editors, *Hanbook of defeqsible reasoning and uncertainty management*, volume 5: Algorithms for uncertainty and Defeasible Reasoning, pages 421–475. Kluwer Academic Publisher, Boston, 2000.