

Sequential parameter estimation for stochastic systems G. A. Kivman

▶ To cite this version:

G. A. Kivman. Sequential parameter estimation for stochastic systems. Nonlinear Processes in Geophysics, 2003, 10 (3), pp.253-259. hal-00302205

HAL Id: hal-00302205 https://hal.science/hal-00302205

Submitted on 18 Jun 2008

HAL is a multi-disciplinary open access archive for the deposit and dissemination of scientific research documents, whether they are published or not. The documents may come from teaching and research institutions in France or abroad, or from public or private research centers. L'archive ouverte pluridisciplinaire **HAL**, est destinée au dépôt et à la diffusion de documents scientifiques de niveau recherche, publiés ou non, émanant des établissements d'enseignement et de recherche français ou étrangers, des laboratoires publics ou privés.

Sequential parameter estimation for stochastic systems

G. A. Kivman

Alfred Wegener Institute for Polar and Marine Research, Bremerhaven, Germany

Received: 24 August 2001 - Revised: 7 November 2002 - Accepted: 19 December 2002

Abstract. The quality of the prediction of dynamical system evolution is determined by the accuracy to which initial conditions and forcing are known. Availability of future observations permits reducing the effects of errors in assessment the external model parameters by means of a filtering algorithm. Usually, uncertainties in specifying internal model parameters describing the inner system dynamics are neglected. Since they are characterized by strongly non-Gaussian distributions (parameters are positive, as a rule), traditional Kalman filtering schemes are badly suited to reducing the contribution of this type of uncertainties to the forecast errors. An extension of the Sequential Importance Resampling filter (SIR) is proposed to this aim. The filter is verified against the Ensemble Kalman filter (EnKF) in application to the stochastic Lorenz system. It is shown that the SIR is capable of estimating the system parameters and to predict the evolution of the system with a remarkably better accuracy than the EnKF. This highlights a severe drawback of any Kalman filtering scheme: due to utilizing only first two statistical moments in the analysis step it is unable to deal with probability density functions badly approximated by the normal distribution.

1 Introduction

Our ability to predict the state of the atmosphere and the ocean highly depends on the accuracy to which initial conditions and forcing functions are known. Various data assimilation techniques have been developed to constrain models with observations in order to reduce the influence of uncertainties in these external model parameters on the forecast skill. In parallel with the forecast errors of this type, there are those caused by uncertainties in internal model parameters describing the inner system dynamics (such as mixing and diffusivity coefficients, etc.). The so-called adjoint

Correspondence to: G. A. Kivman (gkivman@awi-bremerhaven.de)

method borrowed from the engineering optimal control literature provides a tool to tune the model to available data by adjusting those model parameters. However, this method involves an assumption that the model structure is perfect which is too restrictive for oceanographic and meteorological applications. Accounting for model errors in the parameter estimation problem dramatically increases the dimension of the control space and is affordable only for low dimensional models (ten Brummelhuis et al., 1993; Eknes and Evensen, 1997; Gong et al., 1998).

Commonly, the physical model is calibrated initially to chose some "optimal" values of the external parameters. Then a scheme of the Kalman filtering is applied for correcting the prediction with available data. At this stage, the model parameters are assumed to be known precisely. However, neglecting uncertainties of this kind leads to overestimating the forecast skill. As a result, the data make a lesser contribution to the analyzed system state and the true trajectory of the system can be quickly lost.

A question arises of whether it is possible to embed parameter estimation into this scheme and to optimize the internal model parameters m sequentially together with filtering the system state. Though the model parameters are not dynamical variables, we can easily augment the original dynamical system

$$\frac{d\boldsymbol{x}}{dt} = \mathbf{M}\left(t, \boldsymbol{m}, \boldsymbol{x}\right),\tag{1}$$

by the equation

$$\frac{d\boldsymbol{m}}{dt} = 0.$$
 (2)

Filtering the extended dynamical system (1), (2) is a challenging task. First, the system becomes nonlinear even if the original system (1) was linear. Second, the model parameters m cannot take arbitrary values and usually are bounded below by 0. Consequently, any probability distribution expressing uncertainties in the parameter space is essentially non-Gaussian and even the Gaussian distribution is not absolutely continuous with respect to it. Thus, the system (1), (2)

provides a very sensitive test for evaluating of how a filtering scheme deals with nonlinearity and with distributions badly approximated by the normal one.

The aim of this paper is twofold. The first objective is to demonstrate that sequential tuning of the internal parameters is allowable by means of Monte Carlo methods with no additional computational cost. The other goal is to show that accounting for the whole error statistics leads to notably better forecast. Particle filters provide a tool for that. They are introduced in Sect. 2. Section 3 contains an example of filtering the Lorenz system with the well-known Ensemble Kalman filter (EnKF) and with the so-called Sequential Importance Resampling filter (SIR). An extension of the SIR to sequentially optimize the model parameters and comparison of the SIR with an analogous extension of the EnKF is presented in Sect. 4. In previous studies, to the best of the author's knowledge the particle filters were tested in application to estimating unknown parameters of linear dynamical systems only (Liu and West, 2001 and references therein). Section 5 contains discussion and conclusions.

2 Particle filters

It is well known, that the classical Kalman filter (KF) is optimal in the sense of minimizing the variance only for linear systems and the Gaussian statistics. A linearization of the error covariance evolution used in the Extended Kalman filter (EKF) (Jazwinski, 1973) often turns out to be inadequate. Unbounded growth of the computed error variances due to neglecting nonlinear saturation effects causes the update procedure to become unstable (Evensen, 1992). Miller et al. (1994, 1999) showed poor performance of the EKF in application to the Lorenz system when the data are too sparse or too inaccurate.

To go around the closure problem for the error statistics propagation, Evensen (1994) proposed the Ensemble Kalman filter (EnKF). The heart of the method is Monte Carlo integration of the Fokker-Planck-Kolmogorov (FPK) equation governing the evolution of the probability density function (PDF) that describes the forecast error statistics. In the analysis step, each ensemble member is updated according to the traditional scheme of the KF with the use of the forecast covariance matrix derived from the ensemble statistics. Then, if the data are randomly perturbed, the updated ensemble is shown to have the proper mean and covariance matrix (Burgers et al., 1998).

However, two potential problems for the EnKF are worth to mention. First, though the EnKF uses the full non-linear dynamics to propagate the forecast error statistics, it mimics the traditional KF in the analysis step and uses only the Gaussian part of the prior PDF. Bennett (1992) pointed out that "one thing is certain: least-squares estimation is very inefficient for highly intermittent processes, having probability distributions not well characterized by means and variances". Second, the updated ensemble preserves only two first moments of the posterior. Consequently, the initial condition for the further integration of the FPK does not coincide with the posterior PDF. In the case of a small system noise when the "diffusion" of probabilities is small compared with the "advection", the system does not forget its initial state for a long time and the ensemble becomes non-representative for the forecast error statistics after few analysis steps.

Particle filters provide a tool to solve these problems. As the EnKF, they rely on Monte Carlo integration of the FPK equation. However, instead of updating ensemble members in the analysis step they update their probabilities according to the fitness to observations. Consequently, they do not involve any model reinitialization that usually injects imbalance in the model state and leads to a shock in the system evolution. Another advantage of these filters is that they make use of the full statistics of the forecast and data errors and thus are truly variance minimizing methods.

The basic algorithm of the particle filtering consists of the following steps:

- 1. An initial ensemble $x_n, n = 1, ..., N$ is drawn from a prior distribution $\rho(x)$.
- 2. Each ensemble member x_n evolves according to the dynamical equations.
- 3. At $t = t_k$ when the data d_k become available, weights $w_n(t_k)$ expressing "fitness" of ensemble members to the data are computed

$$w_n(t_k) = w_n(t_{k-1})\rho(\boldsymbol{d}_k | \boldsymbol{x}_n(t_k))$$
(3)

and normalized so that

$$\sum_{n=1}^N w_n(t_k) = 1$$

Here $\rho(d_k|x_n(t_k))$ expresses the conditional PDF for the data d_k to be observed when the system state is $x_n(t_k)$ or, in other words, describes the statistics of the data errors.

4. The final prediction is calculated as the weighted ensemble mean.

This scheme was called as the direct ensemble method in van Leeuwen and Evensen (1996). They found that the vast majority of the ensemble members got negligible weights after few analysis steps and thus only a tiny fraction of the ensemble contributes to the mean. In this case, to obtain a reasonable approximation of the posterior PDF one needed to use an ensemble of about 10^4 members. This drawback of the method is explained by a Kong-Liu-Wong theorem (Kong et al., 1994) which states that the unconditional variance of the importance weights w_n , i.e. with observations treated as random variables, increases in time. Thus, the algorithm becomes more and more unstable.

To go around the degeneracy of the algorithm several approaches have been put forward. One of the most popular schemes is the Sequential Importance Resampling filter (SIR) proposed by Rubin (1988) and applied to filtering the dynamical systems in Gordon et al. (1993). The basic idea of the method is that there is no need in computing further evolution of ensemble members having bad fitness to the data. It is achieved by generating a new ensemble of equally probable members at each analysis step by means of sampling from the old ensemble with replacement. Probabilities for the members to be sampled at $t = t_k$ are assigned to their normalized weights $w_n(t_k)$ calculated by Eq. (3) with $w_n(t_{k-1}) = 1$. Smith and Gelfand (1992) have proven that a discrete approximation tends to the posterior PDF when the sample size tends to infinity. This is just opposite to the EnKF which does not produce an approximation to the posterior PDF and preserves only the mean and the covariance.

3 Filtering the Lorenz system

To compare the EnKF and the SIR filter, an identical twin experiment with the Lorenz system

$$\frac{dx}{dt} = \gamma (y - x),$$

$$\frac{dy}{dt} = rx - y - xz,$$

$$\frac{dz}{dt} = xy - \beta z,$$
(4)

with commonly used parameters $\gamma = 10, r = 28$, and $\beta = 8/3$ was performed. Each of Eqs. (4) were perturbed with white noise stochastic forcing having variances 2., 12.13 and 12.13 correspondingly. The reference solution for $t \in [0, 20]$ was computed starting from an initial condition obtained by adding a noise $N(0, \sqrt{2})$ to the first guess

 $(x_0, y_0, z_0) = (1.508870, -1.531271, 25.46091).$

The observations for the x- and z- components were generated at each $\delta t = 1$ by adding the $N(0, \sqrt{2})$ noise to the reference solution.

The experiment design is almost identical to that of Evensen and van Leeuwen (2000). The major differences are the distance between observations which was made twice larger and that only 2 components of the model state were observable. Observability of the whole system state is the case standing far away from that we deal with in meteorological and oceanographic applications. For the same reason of making the system less constrained by the data the data frequency was lowered. In addition, for more pictorial presentation of results, the assimilation period was chosen to be twice shorter than that in Evensen and van Leeuwen (2000).

Table 1 summarizes results of experiments made with use of the SIR and EnKF for 250 and 1000 ensemble members. As it is seen, performance of the filters improves with increasing the ensemble size. However, this improvement is less than 20% with four-fold increasing the ensemble size and is mostly achieved due to better representation of system oscillations near the attractor within $t \in [7.5, 11.5]$ (compare Fig. 1 and Fig. 2). This reflects the very slow convergence of

 Table 1. RMS deviation of the filtered solutions with the fixed model parameters from the true trajectory

Filter	EnKF	SIR	EnKF	SIR
Ensemble size	250	250	1000	1000
X	7.4	6.5	6.5	5.8
У	8.9	8.1	8.4	7.3
Z	8.0	7.8	7.1	6.6

Monte Carlo methods which is of the order of $O(N^{-1/2})$, where N is the amount of the ensemble members. Another important point worth to be mention is that the SIR for the smaller ensemble is almost as effective as the EnKF for the larger ensemble.

The main problem of the SIR with 250 ensemble members is its inability to capture the true trajectory within $t \in$ [7.5, 11.5]. The reason for this failure is bad scores of all ensemble members and consequently poor representation of the forecast error statistics. This problem for the SIR is recovered by enlarging the ensemble. One can notice that the EnKF with the smaller ensemble does a better job within this interval. Seemingly, it is a general point. If all ensemble members deviate much from the observations, the EnKF updates the ensemble trajectories and improves their fit to the data, while the SIR changes the ensemble probabilities and do not do anything with fitness of the ensemble members.

The filters for the both ensemble sizes lose the true trajectory at t = 3 when they assimilate a bad data on the x component coming just after the transition point. Before the analysis step, both filters predict a transition, but the data wrongly tells about the absence of the transition point. The filters accept this information and delay the transition for a while. Then the EnKF predicts the next data at t = 4 much better than the SIR. However, it propagates the information provided by the data to the unobserved y-component much worse. As a result, the SIR solution for $t \in [4, 5]$ is almost identical to the true trajectory, while the EnKF catches it only at t = 5. This situation is a stable feature which do not depend on the ensemble size.

There are two more examples of inadequate transmission of the information provided by the data on x and z to the unobserved y. Let us consider the analysis step at t = 19 for the smaller ensemble. Both filters lost the system trajectory at about t = 18.5. With the analysis step, they recover the observed components of the solution. However, the SIR makes a better inference about y and is capable to follow the system trajectory further while the EnKF loses it immediately after the analysis step. The same situation occurs at t = 7for the larger ensemble. Inspite large deviations between the forecast and the data, the SIR places the analysis just at the system trajectory. The EnKF updates only the observed components in a proper manner while the y-component is pulled even in a wrong direction.

This does not mean that the EnKF makes the update of the

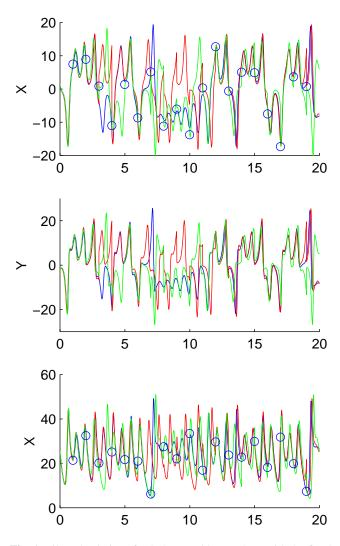


Fig. 1. Filtered solutions for 250 ensemble members with the fixed model parameters: the SIR – red, the EnKF – green. The blue curve is the true trajectory, circles are observations.

unobserved part of the system state always wrongly when it faces large data misfits. For example, the analysis at t = 12was made by the EnKF very precisely. However, keeping in mind that the EnKF does not make use of the whole error statistics one can conclude that the filter has problems in transferring the information from the data to the unobserved part of the system and they cannot be resolved with enlarging the ensemble size.

An interesting point is the reaction of the filters on changing observability of the system. To investigate this issue, a series of experiments with different data errors and distances between observations was performed. First and foremost, the SIR outperforms the EnKF for the larger ensemble in any case. Seemingly, 1000 species are enough to sample properly the system phase space and, when this is the case, employing the whole error statistics is superior to using only the Gaussian part. However, the situation changes for the smaller ensemble. Increasing observability of the system (reducing the distance between observations and data errors) has a signifi-

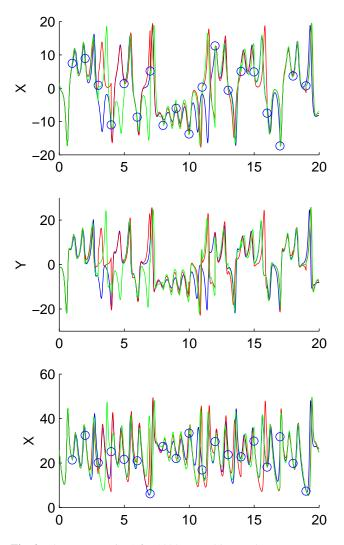


Fig. 2. The same as Fig. 1 for 1000 ensemble members.

cant positive impact on the performance of the EnKF while it surprisingly degrades that of the SIR. For example, doubling the data density with keeping the data error variance fixed results in better performance of the EnKF compared to the SIR. Assimilating less accurate data of the error variance of $\sigma = 3\sqrt{2}$ recovers better performance of the SIR.

To explain this behavior one should keep in mind the following. When the data errors are distributed according to the Gaussian statistics as in the particular example considered here, the analysis step pushes the forecast error statistics towards the normal distribution. The better are the data and the more components of the system state are observable the higher is this effect. Further, we start initially from the Gaussian PDF. Consequently, reducing the distance between observations and the data errors prevent the forecast error statistics from moving far away from the normal distribution. Thus, one can expect higher skills of the Kalman filter in this case.

Degrading the performance of the SIR for the ensemble of 250 members points out to some undersampling the sys-

Table 2. RMS deviation of the filtered solutions with the adjusted model parameters from the true trajectory

Filter	EnKF	SIR	EnKF	SIR
Ensemble size	250	250	1000	1000
X	9.2	7.1	9.7	5.6
У	10.6	8.2	11.0	7.1
Z	14.2	7.7	14.7	6.6

tem phase space in this case that becomes more pronounced with increasing the data density and data quality. In addition, resampling artificially decreases the ensemble spread. This may cause the deterioration of the filter performance with extending the assimilation period. Indeed, when $\delta t = 0.5$ and $\sigma = \sqrt{2}$, the SIR still works better than the EnKF for $t \in [0, 10]$ but then its skills drastically fall down due to the ensemble collapse.

4 Sequential combined parameter- and state estimation with the SIR filter

Extension of the SIR and the EnKF for the system (1), (2) is straightforward. To examine their potentialities, the experiment described in Sect. 3 was repeated with the initial ensemble in the parameter space drawn from the uniform distribution for $\gamma \in [0, 30.]$ and $r \in [0, 44.8]$. While evolving each particular ensemble member, γ and r were kept equal to their initial values and the data choose whether these values are close to the truth (and the ensemble member survives at the analysis step) or not (the ensemble member dies).

Estimating static parameters is a tough problem for the SIR. If the major part of the ensemble has bad fitness to the data due to undersampling or wrong prior statistics, only few members will be resampled while the absence of the noise in the parameter space will not allow the ensemble to regain the spread. As was mentioned in Sect. 3, it may cause difficulties for the SIR. A possible solution is to add some noise to the resampled parameters to stabilize the filter analogous to introducing the forgeting factor (Pham, 2001). However, this procedure involves an arbitrary regularization parameter (the noise level) to be tuned that complicates the comparison of two filters.

One can easily verify that the system trajectory is more sensitive to the choice of r. Thus, it is not a surprise that the SIR catches the value of r after the first analysis step (Fig. 3). The next analysis step produces a very good estimate for r. However, it is impaired with time until the filter collapses in the parameter space. Since the trajectory of the system is tolerant to variations of γ , the quality of the filtered solution (see Table 2) which is of our primary interest still remains almost identical to that presented in Sect. 3.

It is not the case for the EnKF. In the parameter estimation problem, the EnKF has to deal with the PDFs badly approximated by the Gaussian distribution. Such a modification in the problem formulation completely corrupts the filter performance. The solution produced by the EnKF has very little common with the true trajectory and its quality does not depend on the ensemble size (see Table 2).

The failure of the EnKF is caused by its incapability to recover the true values of the model parameters (see Fig. 3). The evolution of estimates for γ resembles a random walk over the parameter subspace. As we can expect and it was the case for the SIR, this parameter is derived from the data with a lower accuracy compared to that for r. It is astonishing that the EnKF does even a much worse job when estimating the more crucial parameter r. After removing fluctuations from the corresponding curve presented in Fig. 3, one can easily see a pronounced tendency of pushing the estimates of r in the opposite direction with respect to the true value. It is worth noting that the parameter estimates obtained with the EnKF for the both ensembles are indistinguishable. These point out that the EnKF is completely unable to deal with the PDFs defined over constrained sets. An additional evidence for this conclusion is that the EnKF was permanently trying to produce negative analyzed parameter values for some ensemble members and the condition of non-negativeness had to be imposed by force.

In the experiment described above the true value for β was specified. Results remain similar to those presented when the truth deviates from the prescribed value within the 10% error. Otherwise, the SIR was unable to locate *r* and γ properly and to follow the system trajectory. This points out to necessity of a preliminary sensitivity analysis to detect the most crucial model parameters to be adjusted before running the filter.

5 Discussion and conclusions

Data assimilation for high-dimensional nonlinear ocean and atmospheric models is a challenging task. On the one side, high-dimensionality forces us to use simplified representation of the error statistics and thus to neglect some sources of uncertainties. Developing approaches for low dimensional representation is an active area of research. On the other side, nonlinearity of the models raises a fundamental question of the potentiality of using generalizations of the traditional Kalman filter which is optimal only for the liner systems and for the Gaussian statistics is studied much less. Application of particle filters is attractive from two viewpoints. Though they converge rather slowly with increasing the ensemble size, their convergence rate in estimating the mean state, as for any Monte Carlo method, does not depend on the dimension of the system phase space. In addition, they use the full error statistics and thus are truly variance minimizing schemes.

In a recent paper Verlaan and Heemink (2001) demonstrated better performance the EnKF compared to the EKF for the Lorenz system and hence the SIR was not compared with the EKF in this study. The SIR was also not confronted here with the Ensemble Kalman Smoother (EnKS) that outperformed the EnKF (Evensen and van Leeuwen,

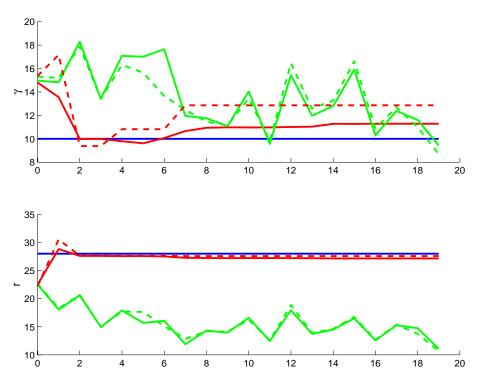


Fig. 3. Evolution of the parameter estimates: the SIR – red, the EnKF – green, 1000 ensemble members – solid, 250 ensemble members – dashed, the true parameter – blue.

2000). Comparing a filter and a smoother which are based on different analysis steps would make it difficult to distinguish between what is caused by smoothing what is due to differences in the analysis step. Hence, it would be more logical to compare the EnKS with a smoother based on the SIR that also exists (Fong et al., 2002). This issue is left for the future.

It was clear a priori that the EnKF is subject to two problems. One of them is common for all Kalman filtering schemes in application to non-Gaussian distributions: they do not produce the variance-minimizing estimate in the analysis step. In addition, though the EnKF propagates the error statistics more accurately than the EKF, it initializes the FPK equation with an ensemble that preserves only first two moments of the true analysis error statistics. The SIR is free from these drawbacks and, as the results presented in Sect. 3 reveal, recovers the trajectory of the stochastic Lorenz system with the higher accuracy. There is one more point that should be emphasized. Though the EnKF is based on the Monte Carlo integration of the FPK equation, its convergence rate, contrary to the SIR, for linear Gaussian problems (as it was mentioned above, the EnKF does not converge in the general case) depends on the dimension of the phase space. That is because of using the forecast error covariance matrix in the analysis step. Sampling the covariance matrix of the rank of K requires at least K + 1 species (Pham, 2001).

The fact that the convergence rate of the Monte Carlo methods does not depend on the dimension of the phase space should not produce an illusion that the number of species needed for proper sampling is independent on the dimension of the phase space. The numerator in the error estimate may explode exponentially with this very same dimension. The situation could be notably better if the system evolved on a low dimensional manifold in the high dimensional space. However, as it is discussed in Smith et al. (1999), the sampling problem still remains intractable without estimating that manifold.

One could expect that since the system noise plays a very important role in implementation of the SIR, the filter would be outperformed by the Kalman filter in application to a deterministic system. As the results presented in Pham (2001) suggest, this is not the case if the ensemble size is big enough. However, one has to keep in mind that though only the *x*-component was observed in that study, the data set used was extremely dense ($\delta t = 0.05$). The experiments performed here revealed that the lesser is the system state constrained by the data the poorer is the performance of the Kalman filter in tracking the evolution of nonlinear systems compared to that of the SIR. This issue is of high importance for atmospheric and oceanic data assimilation when only a tiny fraction of the system state is observed.

Superiority of the SIR to the EnKF becomes especially pronounced when they are applied to the parameter estimation problem. The SIR adjusted the most crucial model parameter very closely to its true value after a couple of analysis steps and the quality of the solution appeared to be independent on whether the model parameters are initially known exactly or with some uncertainty. There is a distinguishing feature of the case considered in Sect. 4 in comparison with numerous applications of the the nonlinear Kalman filters where they showed high skills. Namely, the EnKF faced here a distribution badly approximated by the Gaussian curve. In this situation it demonstrated total inability to cope with the problem. This point can be of high importance for atmospheric and ocean data assimilation where many state variables such as tracer fields are distributed similarly. In this situation, the Gaussian approximation to the error statistics utilized in the Kalman filter yields totally wrong transmission of the information from the observed variables to the unobserved ones. This failure cannot be avoid by increasing the ensemble size since no convergence exists.

The SIR makes the analysis computationally simpler and, due to utilizing the whole error statistics, much more accurate than the Kalman filter. In addition, it offers more flexibility allowing one to tune poorly known model parameters and easily to consider observations having non-Gaussian error statistics (as it is the case for the tracer fields) and nonlinearly related to the state variables. The main problem of the method is that the solution becomes unstable when the most part of the ensemble members have bad fitness to the data due to undersampling. As it was noticed in Sect. 3, the EnKF performs better in this situation. This weakness of the SIR can be especially pronounced in the parameter estimation problem when all but one of the members die at the resampling step while the lack of the noise in Eq. (2) prevents the ensemble from regeneration in the parameter space with time. A possible solution could be adding a noise to the ensemble if it is nearly to collapse. This procedure makes it possible to restore the ensemble size and even to detect regular temporal oscillations of some model parameters (Losa et al., 2003). Though any procedure of this type (such as the forgetting factor) aimed to stabilize the filter cannot be justified from a rigorous probabilistic viewpoint, it can significantly improve the filter performance and reduce the number of ensemble members necessary to track the true system trajectory (Pham, 2001). This problem will be studied in the future.

Acknowledgements. The author thanks his colleagues Jens Schröter, Manfred Wenzel and Svetlana Losa for continuing support and discussions.

References

- Bennett, A. F.: Inverse Methods in Physical Oceanography. Cambridge Univ. Press, Cambridge, 1992.
- Burgers, G., van Leeuwen, P. J., and Evensen, G.: Analysis scheme in the Ensemble Kalman filter, Mon. Weath. Rev., 126, 1719– 1724, 1998.
- Gong, J., Wahba, G., Johnson, D. R. and Tribbia, J.: Adaptive tuning of numerical weather prediction models: simultaneous estimation of weighting, smoothing and physical parameters, Mon.

Weath. Rev., 125, 210–231, 1998.

- Gordon, N. J., Salmond, D. J., and Smith, A. F. M.: Novel approach to nonlinear/non-Gaussian Bayesian state estimation, IEE-Proceedings-F, 140, 107–113, 1993.
- Eknes, M. and Evensen, G.: Parameter estimation solving a weak constraint variational formulation for an Ekman model, J. Geophys. Res., 102, 12 479–12 491, 1997.
- Evensen, G.: Using the Extended Kalman filter with a multilayer quasi-geostrophic ocean model, J. Geophys. Res., 97, 17905–17924, 1992.
- Evensen, G.: Sequential data assimilation with a non-linear quasigeostrophic model using Monte-Carlo methods to forecast error statistics, J. Geophys. Res., 99, 10143–10162, 1994.
- Evensen, G., and van Leeuwen, P. J.: An Ensemble Kalman Smoother for nonlinear dynamics, Mon. Weath. Res., 128, 1852– 1867, 2000.
- Fong, W., Godsill, S. J., Doucet, A., and West, M.: Monte Carlo smoothing with application to audio signal enhancement, IEEE Trans. Sig. Proc., 50, 438–449, 2002.
- Jazwinski, A. H.: Stochastic Processes and Filtering Theory, Academic Press, 1973.
- Kong, A., Liu, J. S., and Wong, W. H.: Sequential imputations and Bayesian missing data problems, J. American Stat. Assoc., 89, 278–288, 1994.
- Liu, J. and West, M.: Combined parameter and state estimation in simulation-based filters, in: Sequential Monte Carlo Methods in Practice, (Eds) Doucet, A., de Freiters, J. F. G., and Gordon, N. J, Spirnger-Verlag, 197–223, 2001.
- Losa, S. N., Kivman, G. A., Schröter, J., and Wenzel, M.: Sequential weak constraint parameter estimation in an ecosystem model, J. Mar. Systems, submitted, 2003.
- Miller, R. N., Ghil, M., and Ghautiez, F.: Advanced data assimilation in strongly nonlinear dynamical system, J. Atmos. Sci., 51, 1037–1055, 1994.
- Miller, R. N., Carter, E., and Blue, S.: Data assimilation into nonlinear stochastic models, Tellus, 51, 167–194, 1999.
- Pham, D. T.: Stochastic methods for sequential data assimilation in strongly nonlinear systems, Mon. Weath. Rev., 129, 1194–1207, 2001.
- Rubin, D. B.: Using the SIR algorithm to simulate posterior distributions, in: Bayesian Statistics 3, (Eds) Bernardo, J. M., DeGroot, M. H., Lindley, D. V., and Smith, A. F. M., Oxford University Press, 395–402, 1988.
- Smith, A. F. M. and Gelfand, A. E.: Bayesian statistics without tears: A sampling-resampling perspective, The American Statistician, 46, 84–88, 1992.
- Smith L. A., Ziehmann C., and Fraedrich, K.: Uncertainty dynamics and predictibility in chaotic systems, Q. J. Royal Met. Soc., 125, 2855–2886, 1999.
- ten Brummelhuis, P. G. J., Heemink, A. W., and van den Boogaard, H. F. P.: Identification of shallow sea models, Int. J. Numer. Method Fluids, 17, 637–665, 1993.
- van Leeuwen, P. J. and Evensen, G.: Data assimilation and inverse methods in terms of a probabilistic formulation, Mon. Weath. Rev., 124, 2898–2913, 1996.
- Verlaan, M. and Heemink, A. W.: Nonlinearity in data assimilation applications: a practical method for analysis, Mon. Weath. Rev., 129, 1578–1589, 2001.