

Aerosol nucleation over oceans and the role of galactic cosmic rays

J. Kazil, E. R. Lovejoy, M. C. Barth, K. O'Brien

▶ To cite this version:

J. Kazil, E. R. Lovejoy, M. C. Barth, K. O'Brien. Aerosol nucleation over oceans and the role of galactic cosmic rays. Atmospheric Chemistry and Physics Discussions, 2006, 6 (3), pp.5543-5583. hal-00301665

HAL Id: hal-00301665 https://hal.science/hal-00301665

Submitted on 18 Jun 2008

HAL is a multi-disciplinary open access archive for the deposit and dissemination of scientific research documents, whether they are published or not. The documents may come from teaching and research institutions in France or abroad, or from public or private research centers. L'archive ouverte pluridisciplinaire **HAL**, est destinée au dépôt et à la diffusion de documents scientifiques de niveau recherche, publiés ou non, émanant des établissements d'enseignement et de recherche français ou étrangers, des laboratoires publics ou privés. Atmos. Chem. Phys. Discuss., 6, 5543–5583, 2006 www.atmos-chem-phys-discuss.net/6/5543/2006/ © Author(s) 2006. This work is licensed under a Creative Commons License.

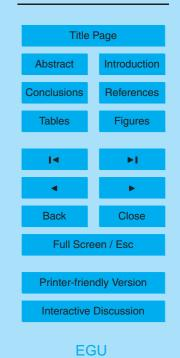


ACPD

6, 5543-5583, 2006

Aerosol nucleation over oceans and the role of galactic cosmic rays

J. Kazil et al.



Aerosol nucleation over oceans and the role of galactic cosmic rays

J. Kazil^{1,2}, E. R. Lovejoy², M. C. Barth³, and K. O'Brien⁴

 ¹Cooperative Institute for Research in Environmental Sciences, University of Colorado, Boulder, CO, USA
 ²Atmospheric Chemical Processes Group, Atmospheric Chemistry Division, NOAA ESRL, Boulder, CO, USA
 ³MMM/ACD, National Center for Atmospheric Research, Boulder, CO, USA

⁴Department of Physics and Astronomy, Northern Arizona University, Flagstaff, AZ, USA

Received: 21 April 2006 - Accepted: 14 May 2006 - Published: 28 June 2006

Correspondence to: J. Kazil (jan.kazil@noaa.gov)

Abstract

We investigate formation of sulfate aerosol in the marine troposphere from neutral and charged nucleation of H₂SO₄ and H₂O. A box model of neutral and charged aerosol processes is run on a grid covering the oceans. Input data are taken from a model of galactic cosmic rays in the atmosphere, and from global chemistry and transport models. We find a weak aerosol production over the tropical oceans in the lower and middle troposphere, and a stronger production at higher latitudes, most notably downwind of industrial regions. The highest aerosol production, however, occurs in the upper troposphere, in particular in the tropics. This finding supports the proposition by which non-sea salt marine boundary layer aerosol in tropical regions does not form in situ, but nucleates in the upper troposphere from convectively lifted and cloud processed boundary layer air rich in aerosol precursor gases, from where it descends in subsiding air masses compensating convection. Convection of boundary layer air also appears to drive the formation of condensation nuclei in the tropical upper troposphere which

- ¹⁵ maintains the stratospheric aerosol layer in the absence of volcanic activity. Neutral nucleation contributes only marginally to aerosol production in our simulations. This highlights the importance of charged binary and of ternary nucleation involving ammonia for aerosol formation. In clean marine regions however, ammonia concentrations seem too low to support ternary nucleation, making binary nucleation from ions a likely
- ²⁰ pathway for sulfate aerosol formation. On the other hand, our analysis indicates that the variation of ionization by galactic cosmic rays over the decadal solar cycle does not entail a response in aerosol production and cloud cover via the second indirect aerosol effect that would explain observed variations in global cloud cover. We estimate that the variation in radiative forcing resulting from a response of clouds to the
- ²⁵ change in galactic cosmic ray ionization and subsequent aerosol production over the decadal solar cycle is smaller than the concurrent variation of total solar irradiance.

ACPD

6, 5543-5583, 2006

Aerosol nucleation over oceans and the role of galactic cosmic rays



1 Introduction

Historically, formation of non-sea salt sulfate aerosol in the atmosphere has been attributed to neutral binary nucleation of water and sulfuric acid. However, classical nucleation theory has not been completely successful at explaining atmospheric nu-

- ⁵ cleation events (Weber et al., 1997, 1999, 2001; Clarke et al., 1998a). Alternative pathways for sulfate aerosol formation have been suggested, including neutral ternary nucleation of water, sulfuric acid, and ammonia (Coffman and Hegg, 1995; Marti et al., 1997; Korhonen et al., 1999), and charged (ion-induced) nucleation of water and sulfuric acid (Dickinson, 1975; Raes and Janssens, 1985, 1993; Yu and Turco, 2000). Ions
- are likely aerosol precursors because they greatly stabilize small clusters with respect to evaporation. Atmospheric ions are produced mainly by galactic cosmic rays, and by radioactive decay of radon effusing from rocks and soils. Evidence for charged nucleation of aerosol includes direct observation of very large cluster ions in the upper troposphere (Eichkorn et al., 2002) and observations of bursts of intermediate ions fol-
- lowed by increases in ultrafine aerosol (Hõrrak et al., 1998). More recently, Laakso et al. (2004) explained the characteristics of particle formation events by preferential condensation of sulfuric acid onto negatively charged clusters and particles and/or by contribution of ion-induced nucleation to particle formation. In this work we investigate sulfate aerosol formation in the marine troposphere from neutral and charged binary nucleation, compare the potential of different regions and processes to produce new
- aerosol, discuss the implications for marine boundary layer and stratospheric aerosol populations, and the possible response of global cloud cover to variations in galactic cosmic ray intensity in the course of the decadal solar cycle.

2 Model

²⁵ We use a hybrid kinetic-sectional model of neutral and charged sulfuric acid/water aerosol microphysics. This model is based on laboratory thermodynamic data for small

6, 5543-5583, 2006

Aerosol nucleation over oceans and the role of galactic cosmic rays



charged H₂SO₄/H₂O clusters (Curtius et al., 2001; Froyd and Lovejoy, 2003), and on thermodynamic data for small neutral H₂SO₄/H₂O clusters obtained from the modified liquid drop model, adjusted by Lovejoy et al. (2004) to reproduce laboratory observations (Ball et al., 1999). The thermodynamic data for large aerosol particles derive from H₂SO₄ and H₂O vapor pressures calculated with the Aerosol Inorganics Model (Carslaw et al., 1995). The thermodynamic data for intermediate size particles are a smooth interpolation of the data from these sources. A detailed description of the model is given by Lovejoy et al. (2004).

We run this model on grids embedded into isobaric surfaces of the troposphere, excluding locations over continents and certain large islands. No interaction takes place between the grid points. Focusing on ocean areas reduces uncertainties in the model results: The diurnal temperature cycle is weaker over the oceans than over land (Seidel et al., 2005), hence using daily long term mean temperatures yields a smaller error over oceans compared with land. Oceans are also only weak sources of radon (Schery and Huang, 2004) and of ammonia (Dentener and Crutzen, 1994) compared

(Schery and Huang, 2004) and of ammonia (Dentener and Crutzen, 1994) compared with land masses, and hence neglecting their effect on ion production and nucleation is more appropriate over the oceans than over continents. Nonetheless, ammonia and radon are transported from land over the oceans where they can aid nucleation, which we do not account for.


For this study, we chose the 925, 700, 550, and 300 hPa surfaces, and grids with a horizontal resolution of 5°, covering all longitudes and the latitudes between 60° S and 60° N. The model thus covers 64% of the globe, or 90% of the oceans. We start the model at sunrise with a zero initial aerosol concentration and compute the aerosol size distribution at given times from the SO₂ concentration, the concentration of the hydroxyl radical OH, ionization rate, relative humidity, temperature, and pressure. The production rate of sulfuric acid is calculated under the assumption that the reaction SO₂+OH is the rate-limiting step of the oxidation chain SO₂ → H₂SO₄ (Lovejoy et al.,

1996).

ACPD

6, 5543-5583, 2006

Aerosol nucleation over oceans and the role of galactic cosmic rays



3 Input data

3.1 SO₂

SO₂ concentrations are monthly means averaged over a 3 year period simulation of the global sulfur cycle by the Community Climate Model version 3 (CCM3) (Barth et al., ⁵ 2000). In the CCM3 simulations sources of SO₂ are anthropogenic emissions and gas-phase oxidation of dimethyl sulfide (DMS), while SO₂ sinks are gas and aqueous reaction to form sulfate, and dry and wet deposition. Both SO₂ and DMS emissions are patchy corresponding to particular industrial sources or oceanic upwelling regions, respectively. Figure 1 shows the resulting monthly mean SO₂ distribution for March. Over the oceans, the largest SO₂ concentrations emerge near continents, especially 10 at lower altitudes. The high concentrations on the eastern edge of Asia and North America and on the western edge of Europe result from human activity, while the high concentrations at low altitudes near the west coast of South America and Africa are from DMS (Fig. 1a). Isentropic and convective transport move SO₂ and DMS to higher altitudes where SO₂ is found mostly in the tropics (Fig. 1d). An evaluation of the SO₂ concentrations with measurements found that modeled SO₂ agreed reasonably with observations but showed some overprediction of SO₂ in regions influenced by human activity (Barth et al., 2000). The annual cycle of lower-tropospheric, global SO₂ peaks in December and reaches a minimum in June following the emission pattern of Europe and Asia (Rasch et al., 2000). At high altitudes the annual cycle is very weak and has

²⁰ and Asia (Rasch et al., 2000). At high altitudes the annual cycle is very weak and has a peak in summer.


3.2 OH

We parameterize the OH diurnal cycle as a half sine centered around noon, while setting the OH concentration to zero during nighttime. The 24 h mean of the OH diurnal cycle is set to the monthly mean OH concentrations from the global photochemical model of Spivakovsky et al. (2000). Figure 2 shows the noon OH concentration for 21

ACPD

6, 5543-5583, 2006

Aerosol nucleation over oceans and the role of galactic cosmic rays



March.

3.3 GCR ionization rate


Galactic cosmic rays (GCR) are the main source of ions in the troposphere above the oceans. Upon entering the Earth atmosphere, primary cosmic ray particles, mostly hydrogen and helium nuclei, collide with atmospheric gas molecules and initiate a cascade of nuclear and electromagnetic reactions producing secondary cosmic rays. The computer code PLOTINUS (Programmed Linear Operator for the Transport of NUclear Showers) (O'Brien, 2005) treats each component of the secondary cosmic radiation propagating through the atmosphere, accounting for the nuclear and electromagnetic interactions, and computes the flux of the secondary particles from the primary GCR spectrum. The ion production rate at a given location is computed from the particle fluxes and the atmospheric constituents. PLOTINUS output has been verified by comparison with observed particle fluxes, such as those tabulated by Allkofer and Grieder

- (1984), and quite successfully reproduces the available measurements of cosmic ray ionization in the atmosphere: Figure 3 compares the calculated GCR ionization profiles with measurements of Lowder et al. (1972) at different locations and dates. GCR intensity and ionization are anticorrelated with the decadal solar cycle (Forbush, 1954; Neher and Forbush, 1958). In this work, we use PLOTINUS and the International
- Geomagnetic Reference Field (IGRF) 1990 epoch and the cosmic ray modulation parameter for June 1990 to calculate the ionization rates at solar maximum, and the IGRF 1995 epoch and the cosmic ray modulation parameter for January 1998 to calculate the ionization rates at solar minimum. We use the GEOPACK 2003 software suite (Tsyganenko, 2003) to calculate the orientation of the Earth magnetic dipole for a given year
- and the day of the year and the corresponding transformation between geographic and geomagnetic coordinates. Figure 4 shows the resulting GCR ionization rates for solar maximum at the four modeled pressure levels.

ACPD

6, 5543-5583, 2006

Aerosol nucleation over oceans and the role of galactic cosmic rays



3.4 Temperature and relative humidity

We use temperature and relative humidity NCEP/NCAR reanalysis data provided by the NOAA-CIRES Climate Diagnostics Center (2004). These data are based on assimilation of observations starting in 1948 by a global atmosphere model and represent the daily mean temperature and relative humidity averaged between 1948 and 2005.

4 Results

5

10

25

4.1 Aerosol production

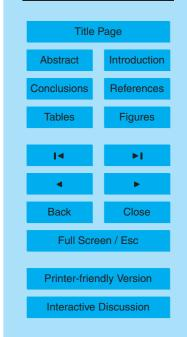
We start our model with no preexisting aerosol, hence all sulfuric acid in the gas phase contributes to the formation and growth of new particles, instead of condensing onto any preexisting aerosol. The resulting aerosol concentrations are thus an upper limit in the adopted conditions, and allow us to compare the potential of different regions in the troposphere to produce aerosol. Figure 5 shows the concentration of supercritical aerosol *N* (particles larger than the neutral critical cluster, Lovejoy et al., 2004) calcu-

- lated with our model for noon of 21 March, using solar maximum ionization rates. Over the tropical oceans, aerosol production is negligible in the lower troposphere (Fig. 5a, b), where aerosol concentrations remain below 1 cm⁻³ over most of the area. Slightly higher, but nonetheless weak aerosol production occurs in the tropical middle troposphere (Fig. 5c). High aerosol concentrations arise at mid-latitudes in the lower and middle troposphere, in particular downwind of industrial regions of the northern hemi-
- ²⁰ sphere (Fig. 5a, b, c). The highest aerosol production, however, occurs in the upper troposphere (at the 300 hPa level of our simulations), most notably above the intertropical convergence zone (ITCZ) (Fig. 5d).

The aerosol concentration patterns seen in Fig. 5 can be readily explained with the distribution of SO_2 (Fig. 1) and temperature: Low SO_2 concentrations and warm conditions in the low and middle troposphere in the tropics hamper nucleation and aerosol

6, 5543-5583, 2006

Aerosol nucleation over oceans and the role of galactic cosmic rays



growth. Prevailing westerlies transport SO₂ in the northern hemisphere and DMS in the southern hemisphere eastwards, thus enabling aerosol formation in the mid-latitudes of the lower and middle troposphere. Low temperatures and high concentrations of SO₂ in the upper troposphere facilitate a powerful particle formation, especially above the ITCZ, where convection is strongest and SO₂ concentrations are relatively high.

Aerosol concentrations depend not only on SO_2 and OH concentrations, but also on day length, and on the distributions of relative humidity and temperature. In June, September, and December (not shown), similar patterns in the distribution of supercritical aerosol concentrations in the lower and middle troposphere emerge from our simulations: Very low values prevail at tropical latitudes, while higher latitudes exhibit larger aerosol concentrations. At 300 hPa, the aerosol peak concentration follows the ITCZ and the SO_2 distribution, and is shifted towards the northern hemisphere in June and September, and towards the southern hemisphere in March and December. In order to compare the contribution from neutral and charged nucleation, we repeated our

model runs with ionization switched off. Aerosol concentrations reached only negligible values in these runs, at most a few percent of those resulting from charged nucleation. The highest contribution to aerosol production from neutral binary nucleation occurred at the 300 hPa level, owing to the low temperatures in the upper troposphere.

4.2 Response of aerosol production to variations in GCR ionization

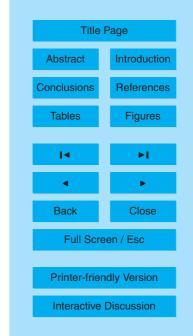
²⁰ We ran simulations using GCR ionization rates for solar maximum and solar minimum and otherwise identical conditions. This approach allows us to assess the idealized response of aerosol nucleation to the variation of GCR ionization over the solar cycle. In reality, variability of ambient conditions and of aerosol concentrations unrelated to the solar cycle may render a solar cycle signal in aerosol nucleation at a given time and ²⁵ location undetectable. In order to ensure antisymmetry and convergence, we define the operator Δ_{GCR} giving the response of a quantity, such as the supercritical aerosol



6, 5543-5583, 2006

Aerosol nucleation over oceans and the role of galactic cosmic rays

J. Kazil et al.



concentration N, to the increase in GCR ionization q from solar maximum to minimum

as

$\Delta_{\rm GCR}N \doteq$	$N(q_{\min}) - N(q_{\max})$
	$\overline{\max(N(q_{\max}) , N(q_{\min}))}$

where q_{\min} and q_{\max} are ionization rates at solar minimum and solar maximum, respectively. We will refer to a positive response (correlation) of *N* to GCR ionization if $\Delta_{GCR}N$ is >0, and to a negative response (anticorrelation) if $\Delta_{GCR}N<0$. In warm conditions, or at low H₂SO₄ production, only few aerosol particles may grow to supercritical sizes. As our model is started with a zero aerosol concentration, model bins containing supercritical aerosol particles may then remain empty. Numerical errors will produce small random aerosol concentrations in these "empty" bins, and comparing supercritical aerosol concentrations from two model runs may lead to random differences. These numerical errors are easily detected when they result in $|\Delta_{GCR}N| > |\Delta_{GCR}q|$, but they would go unnoticed for $|\Delta_{GCR}N| < |\Delta_{GCR}q|$. We resolve this difficulty by disregarding $\Delta_{GCR}N$ at locations where N < 0.001 cm⁻³.

Figure 6 shows $\Delta_{GCR}N$ at noon of 21 March at the four modeled pressure levels. ¹⁵ In the lower troposphere (Fig. 6a, b), the supercritical aerosol concentrations remain below the 0.001 cm⁻³ threshold (gray areas) over the warmest regions of the tropical oceans. Positive response (red) prevails outside the tropics in the lower and middle troposphere, with the highest positive response downwind of industrial regions of the northern hemisphere (Fig. 6a, b, c). Negative response (blue) occurs mainly at higher ²⁰ latitudes, except for isolated locations in the tropical middle troposphere (Fig. 6c).


The spatial patterns in Fig. 6 can be explained as follows: Sulfuric acid and ion concentrations determine the production rate of supercritical clusters (Kazil and Lovejoy, 2004): High H_2SO_4 concentrations enable a fast growth of the charged subcritical clusters relative to their loss by neutralization, and an increase in ionization increases the formation rate of supercritical particles (correlation racime). Conversely, at low H SO

formation rate of supercritical particles (correlation regime). Conversely, at low H₂SO₄ concentrations, with slow cluster growth, an increase in ionization enhances loss of charged subcritical clusters through neutralization, reducing the formation rate of supercritical particles (anticorrelation regime). The response of supercritical aerosol to

(1)

6, 5543-5583, 2006

Aerosol nucleation over oceans and the role of galactic cosmic rays



GCR ionization in Fig. 6 is therefore positive where H_2SO_4 production and concentrations are sufficiently high, such as in regions with high anthropogenic SO_2 concentrations in the northern hemisphere, or in regions with high SO_2 concentrations from DMS in the southern hemisphere. In regions with low SO_2 concentrations and high ionization, the response is negative.

However, H_2SO_4 production has a diurnal cycle. Figure 7 shows the diurnal evolution of H_2SO_4 concentration and the resulting response of supercritical aerosol $\Delta_{GCR}N$ for a given location. The H_2SO_4 concentration increases from low values in the morning, as production increases, reaches a peak after midday, and decreases in the afternoon due to declining production and enhanced loss onto particles. $\Delta_{GCR}N$ follows the H_2SO_4 concentration with a delay: In the morning, at low $[H_2SO_4]$, nucleation takes place in the anticorrelation regime, and $\Delta_{GCR}N$ is negative. As $[H_2SO_4]$ increases in the course of the day, nucleation enters the correlation regime, and $\Delta_{GCR}N$ turns positive shortly before noon. It reaches a peak in the afternoon and declines thereafter due to coagulation, which, being a second-order process, reduces higher aerosol concentrations more efficiently than lesser ones. The response $\Delta_{GCR}N_{3nm}$ of aerosol particles

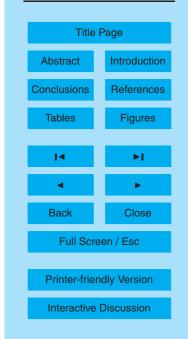
exceeding 3 nm in diameter remains below $\Delta_{GCR}N$ at all times: Larger particles form earlier in the day compared with smaller particles, and therefore closer to or further in the anticorrelation regime.

²⁰ Our model starts with no preexisting aerosol, and sulfuric acid concentrations are limited only by loss to nucleating aerosol, which hence forms in the most favorable conditions for a positive response to an increase in ionization. Extending the model run by another day e.g. would yield a smaller peak in $\Delta_{\rm GCR}N$ on the second day due to condensation of H₂SO₄ onto aerosol that formed during the first day. We there-²⁵ fore argue that in the given conditions, the peak of the supercritical aerosol response max($\Delta_{\rm GCR}N$) in Fig. 7 represents an upper limit to the response of freshly nucleated, stable aerosol concentrations to the increase of GCR ionization from solar maximum to minimum. Table 1 gives the spatially weighted average max($\Delta_{\rm GCR}N$) over the model area on the four modeled dates and pressure levels. The averages are similar for the

ACPD

6, 5543–5583, 2006

Aerosol nucleation over oceans and the role of galactic cosmic rays



lower and middle troposphere (925, 700, and 550 hPa levels), except for June: This month is characterized by a minimum in the annual SO₂ cycle, and by short daylight periods over a large ocean area (in the southern hemisphere), resulting in reduced H_2SO_4 production and in aerosol nucleation in or near the anticorrelation regime. At 300 hPa, GCR ionization is stronger compared with the lower levels (see Fig. 4), and nucleation takes place closer to the anticorrelation regime despite abundant SO₂ (see Fig. 1d), resulting in lower values of $\max(\Delta_{ece}N)$.

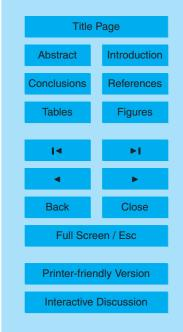
5 Discussion

- 5.1 Sources of marine boundary layer aerosol
- ¹⁰ Sources of marine boundary layer (MBL) aerosol include ejection of sea salt particles from the ocean surface, entrainment of aerosol particles from the free troposphere, and in situ nucleation. However, condensation of sulfuric acid and of its precursor gases onto preexisting aerosol is energetically more efficient than nucleation, and typical MBL (dry) aerosol surface area concentrations of 20–100 μ m²cm⁻³ (Covert et al.,
- 15 1996) do not allow gas-phase sulfuric acid to attain concentrations required for nucleation. Accordingly, nucleation occurs in the MBL only infrequently, e.g. when aerosol surface area is reduced by precipitation, and does not contribute appreciably to longterm average MBL aerosol concentrations (Katoshevski et al., 1999). Hence most of the non-sea salt sulfate aerosol in the MBL must originate from other locations. In-
- deed, model studies (Raes and Van Dingenen, 1992; Raes, 1995) and observations (Clarke et al., 1996; Raes et al., 1997; Bates et al., 1998) have explained MBL aerosol concentrations with entrainment from the free troposphere. Katoshevski et al. (1999) even concluded that MBL aerosol number concentration is dominated by aerosol from the free troposphere under virtually all conditions.
- ²⁵ Free tropospheric aerosol production is associated with clouds: Hegg et al. (1990) reported significantly enhanced concentrations of ultrafine particles (<10 nm in diam-

ACPD

6, 5543-5583, 2006

Aerosol nucleation over oceans and the role of galactic cosmic rays



eter) near the tops of marine stratiform clouds. They suggested that clouds may be a necessary precursor of aerosol in the marine atmosphere, implicating a feedback loop of aerosol production by clouds and cloud formation from aerosol. Observations of very high concentrations of ultrafine particles in the outflow regions of convective

- ⁵ clouds (Clarke, 1993; Clarke et al., 1998b, 1999; Wang et al., 2000; Twohy et al., 2002) led to the proposition that in the tropics, the MBL aerosol population is maintained by deep convection lifting boundary layer air rich in aerosol precursor gases into the upper troposphere, initiating nucleation aloft (Raes et al., 1993; Clarke, 1993; Clarke et al., 1998b). Preexisting aerosol surface area preventing nucleation in the air lifted from the
- ¹⁰ MBL would be reduced in the updraft by cloud scavenging. The newly formed particles would slowly descend from the upper troposphere in the subsiding air motion compensating convection, grow, and eventually enter the MBL where they would replenish the aerosol population.


Model simulations support aerosol production by clouds: Using a mesoscale model at subtropical and mid-latitudes, Liu et al. (2001) found significant aerosol nucleation occuring near tops of marine boundary layer clouds and in regions of convective outflow. More recently, Ekman et al. (2006) investigated a convective cloud with a 3-D cloud resolving model and showed that during the convective event, polluted air was transported from the boundary layer to the cloud top region, while aerosols were effi-

²⁰ ciently scavenged by cloud processes. The air in the cloud top region proved highly conducive to aerosol nucleation, even after dissipation of the cloud.

Our simulations show a negligible nucleation in the tropical MBL even in the absence of preexisting aerosol, and a weak nucleation in the tropical middle troposphere. In contrast, vigorous nucleation occurs in the upper troposphere, in particular above the

²⁵ ITCZ, where convection accounts for elevated SO₂ concentrations (Fig. 1d), resulting in supercritical aerosol concentrations of up to 75 000 cm⁻³ (Fig. 5d). This is consistent with observations by Brock et al. (1995), who found very high aerosol concentrations in the tropical upper troposphere, and much lower concentrations at mid-latitudes. A similar distribution has also been presented by Clarke and Kapustin (2002), who show 6, 5543-5583, 2006

Aerosol nucleation over oceans and the role of galactic cosmic rays



very high concentrations (up to $50\,000\,\text{cm}^{-3}$) of ultrafine particles (between about 3 and 15 nm in diameter) occurring in the upper troposphere mainly over the ITCZ. Our results further the proposition that these particles in the tropical upper troposphere nucleate from convectively lifted and cloud processed boundary layer air, and represent the main source of non-sea salt sulfate aerosol in the tropical MBL. However, while Brock et al. (1995) attributed the formation of these particles to neutral nucleation of H₂O and H₂SO₄, charged nucleation dominates particle formation in our simulations. The uncertainties regarding the mechanism responsible for nucleation in the upper troposphere are discussed in Sect. 5.5.

10 5.2 Sources of stratospheric condensation nuclei

Brock et al. (1995) showed that a source of condensation nuclei in the tropical upper troposphere can explain observed stratospheric aerosol concentrations in the absence of volcanic activity if transport of the condensation nuclei from the tropical upper troposphere by the residual stratospheric circulation and their coagulation are taken into
¹⁵ account. No stratospheric particle source is required. In the light of our simulations and the observations of ultrafine particles in the outflow of convective clouds (Clarke, 1993; Clarke et al., 1998b, 1999; Wang et al., 2000; Twohy et al., 2002; Clarke and Kapustin, 2002) this source appears to be driven by convective lift of aerosol precursor gases from the marine boundary layer. However, convection as a mechanism responsible
²⁰ for the formation of stratospheric condensation nuclei needs not to be restricted to the tropics, as Fischer et al. (2003) have observed injection of boundary layer air into the stratosphere by deep convection at mid-latitudes.

5.3 Sea surface temperatures and aerosol nucleation

Convection and cloud processing of boundary layer air as a mechanism initiating nucle-

²⁵ ation in the tropical upper troposphere, maintaining the tropical marine boundary layer aerosol concentrations, and supplying condensation nuclei to the stratosphere has in-



teresting, but speculative implications: Convection and the associated cloud processes depend on sea surface temperatures, which are controlled by internal processes of the climate system, and by anthropogenic and solar forcing (Reid, 1987; White et al., 1997, 1998). Hence sea surface temperatures and its controlling factors potentially influence
 particle formation in the upper troposphere, and ultimately marine boundary layer and stratospheric aerosol concentrations, with subsequent effects on radiative transfer, atmospheric chemistry, and meteorology.

5.4 Galactic cosmic rays, aerosols, and clouds

Numerous studies have discussed an apparent correlation of cloud cover and GCR
 intensity: At solar minimum, when GCR intensity peaks, the global cloud cover would be larger compared with solar maximum, when GCR intensity dips. The correlation was first reported by Svensmark and Friis-Christensen (1997), who found a 3–4% variation of the global cloud cover over a solar cycle based on data of the International Satellite Cloud Climatology Project (ISCCP) (Rossow and Schiffer, 1991) for the years 1983–
 1992. Kristjánsson and Kristiansen (2000) pointed out that the correlation may be purely coincidental, as the ISCCP data showed a divergence of cloud cover and GCR intensity in the years 1991–1994, but concluded that global cloud fraction is higher by 0.0176 and radiative forcing reduced by 0.29 W m⁻² at solar minimum 1986 compared with solar maximum 1990. Marsh and Svensmark (2000) confined the correlation to
 clouds over land and ocean below 680 hPa for the period 1983–1994. They estimated

- ²⁰ Clouds over land and ocean below 680 hPa for the period 1983–1994. They estimated that global low cloud fraction is higher at solar minimum by 0.02 and radiative forcing reduced by 1.2 W m⁻² compared with solar maximum. Kristjánsson et al. (2002, 2004) analyzed the revised ISCCP cloud dataset (Rossow and Schiffer, 1999) for the period 1983–2001 and found a weak correlation between low cloud cover and GCR intensity,
- and a much better correlation between low cloud cover and total solar irradiance. They proposed a mechanism connecting solar irradiance and low clouds, rather than GCR and low clouds.

A mechanism linking galactic cosmic rays, aerosols and clouds has been outlined ini-

ACPD 6, 5543-5583, 2006 Aerosol nucleation over oceans and the role of galactic cosmic rays J. Kazil et al. **Title Page** Introduction Abstract References Conclusions Tables **Figures** Close Back Full Screen / Esc **Printer-friendly Version** Interactive Discussion

tially by Dickinson (1975): Sulfate aerosol particles forming from ions produced by GCR might grow to cloud condensation nuclei (CCN) and eventually become cloud droplets. The variation of GCR ionization over the solar cycle would thus appear in cloud droplet concentrations and hence in cloud albedo via the first indirect aerosol effect (Twomey,

⁵ 1977) and cloud lifetime via the second indirect aerosol effect (Albrecht, 1989). The result would be a solar cycle modulation of radiative forcing of the troposphere.

We can estimate the response of cloud properties to a change in aerosol concentrations via the first and second indirect effects and the associated change in radiative forcing: Sekiguchi et al. (2003) derived the expressions

$$n_2 - n_1 = \log_{10} \left(\frac{\hat{N}_2}{\hat{N}_1}\right)^{0.0857 \pm 0.0253}$$

and

$$\frac{\tau_2}{\tau_1} = \left(\frac{\hat{N}_2}{\hat{N}_1}\right)^{0.156 \pm 0.046}$$

relating differences in aerosol column concentrations \hat{N} to differences in cloud fraction n and cloud optical thickness τ from aerosol and cloud parameters obtained from the Advanced Very High Resolution Radiometer (AVHRR) (Kidwell, 1998) and from the

¹⁵ Advanced Very High Resolution Radiometer (AVHRR) (Kidwell, 1998) and from the Polarization and Directionality of the Earth's Reflectance (POLDER) (Deschamps et al., 1994) satellite instruments. Cloud albedo A_c can be calculated from cloud optical thickness with

$$A_{c} = \frac{(1-g)\tau}{2+(1-g)\tau}$$

²⁰ (Bohren, 1987), with the scattering asymmetry factor $g \approx 0.85$. The daily mean short-

ACPD

6, 5543-5583, 2006


Aerosol nucleation over oceans and the role of galactic cosmic rays

J. Kazil et al.

(2)

(3)

(4)



wave radiative forcing Q_{SW} over an ocean location can then be approximated with

$$\begin{aligned} Q_{SW} &\approx S \left[1 - \left(nA_c + (1-n)A_s \right) T^2 \right] \\ \cdot \frac{\int_{\text{sunrise}}^{\text{sunset}} dt \cos(\text{SZA}(t))}{\int_{\text{Oh}}^{24\text{h}} dt} \end{aligned}$$

with the total radiative output from the Sun at the Earth $S=1366 \text{ W m}^{-2}$ (Lean and Rind, 1998), the ocean surface albedo A_s , and the atmospheric transmission T. Setting T=1⁵ maximizes the response of Q_{SW} to a change in cloud properties. We adopt a mean cloud fraction n=0.34 of stratiform clouds over the oceans (Warren et al., 1986), the average optical depth $\tau=5.26$ of low level clouds over the oceans (Kawamoto et al., 2001), and a mean ocean surface albedo $A_s=0.06$ (Satheesh et al., 2002).

Equation (2) shows that an increase in aerosol column concentration by 71% would be required to increase cloud fraction by 0.02. However, over our model area, the maximum increase in ionization from solar maximum to minimum amounts to 13.0%, 17.5%, 21.5%, and 27.6% at the 925, 700, 550, and 300 hPa pressure levels, respectively. The correlations of Sekiguchi et al. (2003) therefore imply that the increase in cloud fraction from solar maximum to minimum reported by Marsh and Svensmark (2000) for the

- ¹⁵ ISCCP dataset is unlikely due to ions growing to aerosol particles. Nonetheless, by applying Eqs. (2–5) to our model results we can obtain an estimate of the upper limit to the response of cloud fraction δn , cloud albedo δA_c , and shortwave radiative forcing δQ_{SW} to the change in GCR ionization over the solar cycle. However, our model does not give aerosol column concentrations, but only aerosol concentrations at selected
- ²⁰ pressure levels. We will therefore perform the calculations assuming that aerosol that nucleated at either the 925 or the 700 hPa pressure levels dominates the aerosol column concentration. With these two pressure levels we cover the lower troposphere, where clouds with most impact on the shortwave forcing and the apparent GCR-cloud correlation are located. We will show that the choice of pressure level for the origin of the aerosol has little impact on the results.

ACPD 6, 5543-5583, 2006 Aerosol nucleation over oceans and the role of galactic cosmic rays J. Kazil et al. Title Page Introduction Abstract Conclusions References Tables **Figures** Close Back Full Screen / Esc

(5)

Printer-friendly Version

Interactive Discussion

Figure 8 shows the spatial distribution of $max(\Delta_{GCR}N)$ for 21 March at 925 hPa (a) and at 700 hPa (b). The corresponding change of cloud fraction δn is shown in Fig. 8c, d, and the change in cloud albedo δA_c in Fig. 8e, f. Figure 8g, h shows the associated change in daily mean shortwave radiative forcing δQ_{SW} . A notable feature of these distributions is the strong response of cloud properties and radiative forcing in provide the particular of the section ΔQ_{SW} .

5

- regions with elevated SO_2 concentrations (see Fig. 1a, b), in particular in the northern hemisphere, where anthropogenic SO_2 is prevalent. This permits the conclusion that in these regions, we would have obtained a lesser response of cloud properties and of radiative forcing to the variation in GCR intensity over the solar cycle using pre-industrial
- SO₂ concentrations, except during periods of volcanic activity. The spatially weighted averages of the quantities shown in Fig. 8 are given in Table 2. Except for June, when the annual SO₂ cycle has a minimum and the large southern oceans receive comparably little sunlight, the averaged quantities assume similar values, independent of the pressure level. In all cases, the change in daily mean shortwave radiative forcing from solar maximum to minimum falls short of the concurrent decrease of 0.1% in total solar irradiance from solar maximum to minimum (Lean and Rind, 1998), which amounts to -0.24 W m⁻².

It is important to point out that at each step of our derivation of the effects of GCR intensity variations on aerosol concentrations, cloud properties, and on radiative forc-²⁰ ing we aimed at obtaining an upper limit: We chose the most favorable conditions for a positive response of aerosol nucleation to the change in GCR ionization from solar maximum to minimum, and then picked at every location of the model area the largest response in the course of the day. In addition, we used the response of supercritical aerosol concentration, which exhibits a larger response to GCR ionization than the

²⁵ concentration of larger particles, which will become CCN first. We neglected that cloud droplets may form from aerosol that does not originate from ions, which would reduce the response of cloud properties to GCR ionization. We neglected atmospheric absorption and calculated the change in shortwave radiative forcing, which overestimates the net change in radiative forcing, as an increase in cloud cover reduces infrared cool-



ing of the surface. We also calculated the change in shortwave radiative forcing for oceanic regions, which is greater than the shortwave radiative forcing for continental regions due to the lower surface albedo and the higher stratiform cloud fraction over the oceans.

₅ 5.5 Uncertainties

10

15

20

25

This work is only a step towards an accurate description of the phenomena it addresses. Uncertainties embedded in our approach include the following:

- Aerosol nucleation often depends non-linearly on composition and ambient conditions (Andronache et al., 1997). Calculations based on instantaneous mixing ratios and state parameters rather than the mean values used in this study may yield higher average nucleation rates in the lower troposphere and increase the sensitivity of the aerosol population to GCR ionization during the course of the solar cycle. An analysis of the diurnal variation of upper air temperature (Seidel et al., 2005) shows that the range of the diurnal upper air temperature variation remains generally below about 2K over the oceans. Such a variation would not change our conclusions, however, as during the day, when new particles form in our model, it would entail temperatures higher than the average used in our simulations. Variability on shorter timescales, such as resulting from cold/warm front passages may exceed the diurnal temperature range and be more relevant for new particle formation. However, variations in composition and ambient conditions would not result in a higher contribution of neutral binary nucleation to particle formation compared with charged binary nucleation in our simulations: Temperature, relative humidity, SO₂ and OH concentrations vary more strongly over our model area than can be expected for one given location, with neutral nucleation remaining negligible everywhere.
 - Input data errors: Temperature, relative humidity, and the SO₂ and OH concentrations used in our simulations may differ from the actual climatological means,

ACPD 6, 5543-5583, 2006 Aerosol nucleation over oceans and the role of galactic cosmic rays J. Kazil et al. Title Page Introduction Abstract Conclusions References **Tables Figures** 14 Close Back Full Screen / Esc **Printer-friendly Version** Interactive Discussion

FGU

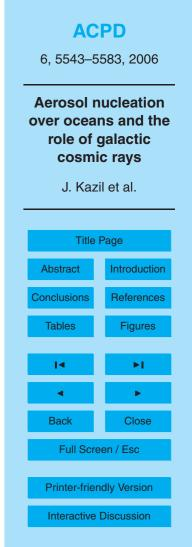
as the models used for their calculation resolve only selected processes above a certain spatial scale, while sub-grid processes are parameterized. A parameterization of convection overestimating e.g. the transport of SO_2 from the lower to the upper troposphere would thwart nucleation in the former and favor it in the latter. This would lead to an underestimation of the aerosol response in the lower troposphere to the variation in GCR ionization over the solar cycle. At the same time, the upper troposphere would appear as a more powerful source of new particles compared with the lower troposphere.

5

10

15

- Binary nucleation: The thermodynamic data for the small charged H₂SO₄/H₂O clusters used in our model have been determined in the laboratory. In contrast, the thermodynamic data for the small neutral clusters are based on theoretical considerations, and have been adjusted to reproduce experimental nucleation rates. Therefore, while the majority of the particles in our simulations originates from charged nucleation, we cannot not rule out efficient neutral binary nucleation, e.g. in the upper troposphere, where temperatures are low. The charged nucleation rate, however, is subject to uncertainties in the neutral thermodynamic data as well: The H₂SO₄ content of the neutral critical cluster, which is a function of temperature and H₂SO₄ concentration, influences the strength of nucleation from the charged channel.
- Ternary nucleation: While neutral ternary nucleation at ammonia concentrations as low as 5 ppt is predicted by model studies (Pirjola et al., 2000; Kulmala et al., 2002), observations suggest that in clean marine areas such as in the Central Pacific, nucleation does not proceed even at very high H₂SO₄ concentrations (Weber et al., 2001), indicating that ammonia concentrations are insufficient for ternary nucleation to occur there. The absence of ternary nucleation in clean marine areas is also supported by the results of Brock et al. (1995), who analyzed the volatility of aerosol in the upper troposphere, and concluded that it consists of H₂O and H₂SO₄ in tropical regions, while additionally containing ammonium at



extra-tropical locations. A recent model study using an experimentally constrained kinetic model of neutral ternary nucleation (Yu, 2005) indicates a negligible contribution of this mechanism to new particle formation in the tropospheric boundary layer. Hence in the clean tropical marine environment, where deep convection would lift boundary layer air and initiate nucleation in the upper troposphere, ammonia may be not involved. However, we cannot not rule out efficient neutral ternary nucleation, in particular over and near the continents, where ammonia concentrations are elevated (Dentener and Crutzen, 1994). Then a variation of radiative forcing and cloud properties due to aerosol production responding to the change of GCR ionization in the course of the solar cycle could not be expected in these regions. In the case of efficient neutral ternary nucleation throughout the MBL, changes in ionization would have no effect on aerosol production, and upper tropospheric nucleation as a mechanism maintaining the MBL aerosol population would not be required. On the other hand, particle formation from charged ternary nucleation cannot be excluded at locations with suitable ammonia concentrations. which would accelerate the formation of supercritical clusters from ions and thus increase a response of aerosol concentrations to the variation in GCR ionization.

5

10

15

20

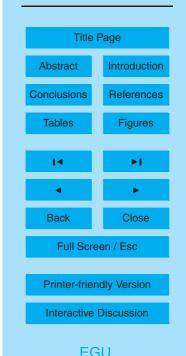
25

– Cloud-aerosol interactions: Ultrafine aerosol particles are removed efficiently by precipitation (Andronache, 2004) before growing to cloud condensation nuclei. However, an increase in aerosol concentrations reduces drizzle via the second indirect aerosol effect and thus the removal of ultrafine particles. Conversely, a reduction of aerosol concentrations increases drizzle and the removal of ultrafine particles. Hence in regions where aerosol nucleation is correlated with ionization, the removal of ultrafine particles by precipitation would be reduced (enhanced) at times of increased (reduced) ionization. This feedback mechanism could result in a higher aerosol response to the variation in GCR ionization over the solar cycle in the lower troposphere than predicted by our model. On the other hand, recent observations (Twohy et al., 2005) showed that while differences in aerosol concentrations did affect cloud droplet concentrations, cloud droplet sizes, and

ACPD

6, 5543-5583, 2006

Aerosol nucleation over oceans and the role of galactic cosmic rays



drizzle rates in accordance with the first (Twomey, 1977) and second (Albrecht, 1989) indirect aerosol effects, the cloud optical depth and albedo remained unaffected, possibly due to concurrent changes in cloud thickness and liquid water path. This would imply a reduced response of cloud radiative forcing to a variation of aerosol concentrations resulting from changes in GCR ionization in the course of the solar cycle.

5

10

15

- Transport: Aerosol particles that are advected from strong localized sources and distributed over extended regions where they are activated to cloud droplets may strengthen (weaken) the response of cloud radiative forcing to a change in ionization depending on whether charged (neutral) nucleation prevails in the source region.
- Interpretation of satellite observations: The causal relationship between aerosol column concentrations and cloud properties implied by the correlations Sekiguchi et al. (2003) is not mandatory: E.g., as discussed in Sect. 5.1, production of aerosol particles by clouds might contribute to the observed aerosol column concentration, thus weakening the causality. Also, satellite observations deliver clear-sky aerosol concentrations (Higurashi and Nakajima, 1999; Higurashi et al., 2000), while cloud properties may be determined by below cloud aerosol (Twohy et al., 2005), which is inaccessible to satellite observations.
- ²⁰ We will try to assess here the uncertainty in our conclusions caused by neglecting the variability of composition and ambient conditions around the average values used in our simulations, and due to possible errors in these averages by means of a sensitivity study: Let us consider aerosol nucleation in the absence of preexisting aerosol, at 10 times the SO₂ concentration of our original simulations, in a relative humidity of
- 100%, and at temperatures 5 K below the long term daily mean. Our model predicts considerably higher aerosol concentrations in these conditions in the lower and middle troposphere (at the 925, 700, and 550 hPa pressure levels), which, however, remain below the noon aerosol concentrations at the 300 hPa level (Fig. 1d) in the original

ACPD				
6, 5543–5	6, 5543–5583, 2006			
Aerosol nucleation over oceans and the role of galactic cosmic rays				
J. Kaz	J. Kazil et al.			
Title	Page			
Abstract	Introduction			
Conclusions	References			
Tables	Figures			
I	۶I			
•	•			
Back	Close			
Full Scr	Full Screen / Esc			
Printer-frie	Printer-friendly Version			
Interactive Discussion				

EGU

conditions at all times. A change of shortwave radiative forcing from solar maximum to minimum due to the response of cloud cover and albedo to the change in aerosol nucleation of at most -0.44 W m^{-2} results from the modified conditions in the lower troposphere, twice as high as the maximum determined in the original conditions (Ta-

- ⁵ ble 2). Consequently, our conclusions would be significantly different only if the majority of marine boundary layer aerosol nucleated in the modified or more favorable conditions. Such conditions might occur e.g. after the passage of a cold front, in the course of which frontal precipitation has cleaned the air from preexisting aerosol particles. However, SO₂ concentrations elevated well above the average would have to coincide
- with cold fronts. This sensitivity study also shows what results might be expected if all MBL aerosol formed from neutral and charged binary nucleation at temperatures reduced by 5 K below the average, in the immediate vicinity of stratiform clouds such as observed by Hegg et al. (1990), where relative humidity can approach 100%, and with SO₂ elevated e.g. due to advection of near-surface air containing DMS and SO₂
 by large eddies.

6 Conclusions

Our results support the proposition that non-sea salt sulfate aerosol does not form in the tropical marine boundary layer, but in the upper troposphere, where it nucleates from convectively lifted and cloud processed boundary layer air rich in aerosol precursor gases. The newly formed particles slowly descend and grow in subsiding air masses compensating convection, and eventually enter the marine boundary layer, replenishing its aerosol population. At the same time, our results indicate that convection of marine boundary layer air supplies aerosol precursor gases to the source of condensation nuclei in the tropical upper troposphere which maintains the stratospheric aerosol layer in the absence of volcanic activity. While charged binary nucleation accounts for most of the aerosol production in our simulations, we cannot exclude that



cleation of water, sulfuric acid, and ammonia do take place in the marine troposphere. Nonetheless, in clean marine regions, in particular those with strong convection responsible for upper tropospheric nucleation, ammonia concentrations seem not sufficient to warrant ternary nucleation, making binary nucleation from ions a likely pathway

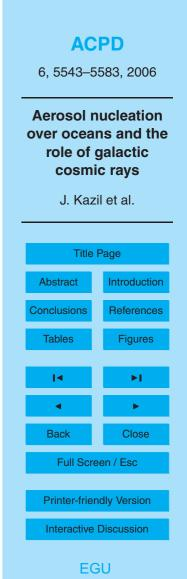
- for sulfate aerosol formation. However, our results indicate that the change in ionization by galactic cosmic rays in the course of the decadal solar cycle does not entail a response in aerosol production and cloud cover via the second indirect aerosol effect that would explain observed variations in global cloud cover. We estimate that the change in radiative forcing resulting from a response of clouds via first and second indirect
- ¹⁰ aerosol effect to the increase in galactic cosmic ray ionization and subsequent aerosol production from solar maximum to minimum is at most –0.22 W m⁻² in industrial times, less than the concurrent variation of total solar irradiance, and expect a smaller effect in pre-industrial times, except during periods of volcanic activity.

Acknowledgements. We thank C. Spivakovsky (Harvard University) for providing the OH con centrations used in this work, and U. Lohmann (ETH Zurich), G. Feingold (NOAA Earth System Research Laboratory), and F. Eisele (NCAR Atmospheric Chemistry Division) for helpful discussions. The first author gratefully acknowledges W. A. Cooper, the NCAR Advanced Study Program, and the NCAR High Altitude Observatory for their kind support. The majority of this work was carried out within and funded by the NCAR Advanced Study Program and supported
 in part by the NOAA Climate and Global Change Program. The National Center for Atmospheric Research is sponsored by the National Science Foundation.

References

Albrecht, B. A.: Aerosols, cloud microphysics and fractional cloudiness, Science, 245, 1227– 1230, 1989. 5557, 5563

- ²⁵ Allkofer, O. C. and Grieder, P. F. K.: Cosmic Rays on Earth, Physics Data Series, vol. 25-1, Fachinformationszentrum Karlsruhe, 1984. 5548
 - Andronache, C.: Precipitation removal of ultrafine aerosol particles from the atmospheric boundary layer, J. Geophys. Res., 109, D16S07, doi:10.1029/2003JD004050, 2004. 5562



- Andronache, C., Chameides, W. L., Davis, D. D., Anderson, B. E., Pueschel, R. F., Bandy, A. R., Thornton, D. C., Talbot, R. W., Kasibhatla, P., and Kiang, C. S.: Gas-to-particle conversion of tropospheric sulfur as estimated from observations in the western North Pacific during PEM-West B, J. Geophys. Res., 102, 28511–28538, doi:10.1029/97JD01969, 1997. 5560
- ⁵ Ball, S. M., Hanson, D. R., Eisele, F. L., and McMurry, P. H.: Laboratory studies of particle nucleation: Initial results for H₂SO₄, H₂O, and NH₃ vapors, J. Geophys. Res., 104, 23709– 23718, 1999. 5546
 - Barth, M. C., Rasch, P. J., Kiehl, J. T., Benkovitz, C. M., and Schwartz, S. E.: Sulfur chemistry in the National Center for Atmospheric Research Community Climate Model: Description,
- evaluation, features, and sensitivity to aqueous chemistry, J. Geophys. Res., 105, 1387– 1415, 2000. 5547, 5576
 - Bates, T. S., Kapustin, V. N., Quinn, P. K., Covert, D. S., Coffman, D. J., Mari, C., Durkee, P. A., De Bruyn, W. J., and Saltzman, E. S.: Processes controlling the distribution of aerosol particles in the lower marine boundary layer during the First Aerosol Characterization Experiment (ACE 1), J. Geophys. Res., 103, 16369–16384, 1998, 5553
- Bohren, C. F.: Multiple scattering of light and some of its observable consequences, American Journal of Physics, 55, 524–533, 1987. 5557

15

20

- Brock, C. A., Hamill, P., Wilson, J. C., Jonsson, H. H., and Chan, K. R.: Particle formation in the upper tropical troposphere: a source of nuclei for the stratospheric aerosol, Science, 270, 1650–1653, 1995. 5554, 5555, 5561
- Carslaw, K. S., Clegg, S. L., and Brimblecombe, P.: A thermodynamic model of the system HCI-HNO₃-H2SO₄-H₂O, including solubilities of HBr, from <200 K to 328 K, J. Phys. Chem., 99, 11557–11574, 1995. 5546
- Clarke, A. D.: Atmospheric nuclei in the Pacific midtroposphere: Their nature, concentration, and evolution, J. Geophys. Res., 98, 20633–20648, doi:10.1029/93JD00797, 1993. 5554,
- and evolution, J. Geophys. Res., 98, 20633–20648, doi:10.1029/93JD00797, 1993. 5555
 Clader A. D. and Kanadi V. N. Anaritin and A. D. and Y. Anaritin and
 - Clarke, A. D. and Kapustin, V. N.: A pacific aerosol survey. Part I: A decade of data on particle production, transport, evolution, and mixing in the troposphere, J. Atmos. Sci., 52, 363–382, 2002. 5554, 5555
- ³⁰ Clarke, A. D., Uehara, T., and Porter, J. N.: Lagrangian evolution of an aerosol column during the Atlantic Stratocumulus Transition Experiment, J. Geophys. Res., 101, 4351–4362, 1996. 5553

Clarke, A. D., Davis, D., Kapustin, V. N., Eisele, F., Chen, G., Paluch, I., Lenschow, D., Bandy,

6, 5543-5583, 2006

Aerosol nucleation over oceans and the role of galactic cosmic rays

Title Page				
Abstract	Introduction			
Conclusions	References			
Tables	Figures			
I	۶I			
•	•			
Back	Close			
Full Scre	Full Screen / Esc			
Printer-friendly Version				
Interactive Discussion				

A. R., Thornton, D., Moore, K., Mauldin, L., Tanner, D., Litchy, M., Carroll, M. A., Collins, J., and Albercook, G.: Particle nucleation in the tropical boundary layer and its coupling to marine sulphur sources, Science, 282, 89–92, doi:10.1126/science.282.5386.89, 1998a. 5545

⁵ Clarke, A. D., Varner, J. L., Eisele, F., Mauldin, R. L., Tanner, D., and Litchy, M.: Particle production in the remote marine tropospere: Cloud outflow and subsidence during ACE 1, J. Geophys. Res., 103, 16397–16409, 1998b. 5554, 5555

Clarke, A. D., Eisele, F., Kapustin, V. N., Moore, K., Tanner, D., Mauldin, L., Litchy, M., Lienert, B., Carroll, M. A., and Albercook, G.: Nucleation in the equatorial free tropo-

¹⁰ sphere: Favorable environments during PEM-Tropics, J. Geophys. Res., 104, 5735–5744, doi:10.1029/98JD02303, 1999. 5554, 5555

Coffman, D. J. and Hegg, D. A.: A preliminary study of the effect of ammonia on particle nucleation in the marine boundary layer, J. Geophys. Res., 100, 7147–7160, doi:10.1029/94JD03253, 1995. 5545

¹⁵ Covert, D. S., Kapustin, V. N., Bates, T. S., and Quinn, P. K.: Physical properties of marine boundary layer aerosol particles of the Mid Pacific in relation to sources and meteorological transport, J. Geophys. Res., 101, 6919–6930, 1996. 5553

Curtius, J., Froyd, K. D., and Lovejoy, E. R.: Cluster ion thermal decomposition (I): Experimental kinetics study and ab initio calculations for $HSO_4^-(H_2SO_4)_{(x)}(HNO_3)_{(y)}$, J. Phys. Chem. A, 105,

10867–10873, 2001. 5546

Dentener, F. J. and Crutzen, P. J.: A three-dimensional model of the global ammonia cycle, J. Atmos. Chem., 19, 331–369, 1994. 5546, 5562

Deschamps, P. Y., Breon, F., Leroy, M., Podaire, A., Bricaud, A., Buriez, J. C., and Seze, G.: The POLDER Mission: Instrument Characteristics and Scientific Objectives, IEEE Trans. Geosc. Rem. Sens., 32, 598–615, 1994. 5557

Rem. Sens., 32, 598–615, 1994. 5557
 Dickinson, R. E.: Solar Variability and the Lower Atmosphere, Bull. Am. Meteorol. Soc., 56, 1240–1248, 1975. 5545, 5557

Eichkorn, S., Wilhelm, S., Aufmhoff, H., Wohlfrom, K. H., and Arnold, F.: Cosmic rayinduced aerosol-formation: First observational evidence from aircraft-based ion mass spec-

- trometer measurements in the upper troposphere, Geophys. Res. Lett., 29, doi:10.1029/ 2002GL015044, 2002. 5545
 - Ekman, A. M. L., Wang, C., Ström, J., and Krejci, R.: Explicit simulation of aerosol physics in a cloud-resolving model: aerosol transport and processing in the free troposphere, J. Atmos.

6, 5543-5583, 2006

Aerosol nucleation over oceans and the role of galactic cosmic rays

Title Page				
Abstract	Introduction			
Conclusions	References			
Tables	Figures			
14	►I			
•	•			
Back	Close			
Full Scre	Full Screen / Esc			
Printer-frier	Printer-friendly Version			
Interactive Discussion				


Sci., 63, 682–696, 2006. 5554

10

- Fischer, H., de Reus, M., Traub, M., Williams, J., Lelieveld, J., de Gouw, J., Warneke, C., Schlager, H., Minikin, A., Scheele, R., and Siegmund, P.: Deep convective injection of boundary layer air into the lowermost stratosphere at midlatitudes, Atmos. Chem. Phys., 3, 739–745, 2003. 5555
- ⁵ 3, 739–745, 2003. 5555
 Forbush, S. E.: Worldwide cosmic ray variations, 1937–1952, J. Geophys. Res., 59, 525–542, 1954. 5548
 - Froyd, K. D. and Lovejoy, E. R.: Experimental Thermodynamics of Cluster Ions Composed of H₂SO₄ and H₂O. 2. Measurements and ab Initio Structures of Negative Ions, J. Phys. Chem. A, 107, 9812–9824, 2003. 5546
- Hõrrak, U., Salm, J., and Tammet, H.: Bursts of intermediate ions in atmospheric air, J. Geophys. Res., 103, 13 909–13 916, 1998. 5545
 - Hegg, D. E., Radke, L. F., and Hobbs, P. V.: Particle production associated with marine clouds, J. Geophys. Res., 95, 13917–13926, 1990. 5553, 5564
- Higurashi, A. and Nakajima, T.: Development of a Two-Channel Aerosol Retrieval Algorithm on a Global Scale Using NOAA AVHRR, J. Atmos. Sci., 56, 924–941, 1999. <u>5563</u>
 - Higurashi, A., Nakajima, T., Holben, B. N., Smirnov, A., Frouin, R., and Chatenet, B.: A Study of Global Aerosol Optical Climatology with Two-Channel AVHRR Remote Sensing, J. Clim., 13, 2011–2027, 2000. 5563
- 20 Katoshevski, D., Nenes, A., and Seinfeld, J. H.: A study of processes governing the maintenance of aerosols in the marine boundary layer, J. Aer. Sci., 30, 503–532, 1999. 5553 Kawamoto, K., Nakajima, T., and Nakajima, T. Y.: A Global Determination of Cloud Microphysics with AVHRR Remote Sensing, J. Clim., 14, 2054–2068, 2001. 5558 Kazil, L. and Levsing, T. D.: Transporteria insightion and acrossland activity. J.
- Kazil, J. and Lovejoy, E. R.: Tropospheric ionization and aerosol production: A model study, J. Geophys. Res., 109, D19206, doi:10.1029/2004JD004852, 2004. 5551
- Kidwell, K. B.: NOAA Polar Orbiter Data User's Guide (TIROS-N, NOAA-6, NOAA-7, NOAA-8, NOAA-9, NOAA-10, NOAA-11, NOAA-12, NOAA-13 AND NOAA-14), Tech. rep., National Oceanic and Atmospheric Administration, U.S. Department of Commerce, National Oceanic and Atmospheric Administration, National Environmental Satellite, Data, and Information
- Service, National Climatic Data Center, Climate Services Division, Satellite Services Branch, FOB3, Room G233, E/CC33 5200 Auth Road, Suitland, MD 20746-4304, USA, 1998. 5557
 Korhonen, P., Kulmala, M., Laaksonen, A., Viisanen, Y., McGraw, R., and Seinfeld, J. H.: Ternary nucleation of H₂SO₄, NH₃, and H₂O in the atmosphere, J. Geophys. Res., 104,

6, 5543–5583, 2006

Aerosol nucleation over oceans and the role of galactic cosmic rays



26 349-26 354, doi:10.1029/1999JD900784, 1999. 5545

15

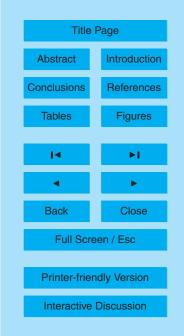
- Kristjánsson, J. E. and Kristiansen, J.: Is there a cosmic ray signal in recent variations in global cloudiness and cloud radiative forcing?, J. Geophys. Res., 105, 11851–11864, 2000. 5556
 Kristjánsson, J. E., Staple, A., Kristiansen, J., and Kaas, E.: A new look at possible con-
- nections between solar activity, clouds and climate, Geophys. Res. Lett., 29, 22–1, doi: 10.1029/2002GL0156460, 2002. 5556

Kristjánsson, J. E., Kristiansen, J., and Kaas, E.: Solar activity, cosmic rays, clouds and climate – an update, Advances in Space Research, 34, 407–415, doi:10.1016/j.asr.2003.02.040, 2004. 5556

- Kulmala, M., Korhonen, P., Napari, I., Karlsson, A., Berresheim, H., and O'Dowd, C. D.: Aerosol formation during PARFORCE: Ternary nucleation of H₂SO₄, NH₃, and H₂O, J. Geophys. Res., 107, 8111, doi:10.1029/2001JD000900, 2002. 5561
 - Laakso, L., Anttila, T., Lehtinen, K. E. J., Aalto, P. P., Kulmala, M., Hõrrak, U., Paatero, J., Hanke, M., and Arnold, F.: Kinetic nucleation and ions in boreal forest particle formation events, Atmos. Chem. Phys., 4, 2353–2366, 2004. 5545
 - Lean, J. and Rind, D.: Climate Forcing by Changing Solar Radiation., J. Clim., 11, 3069–3094, 1998. 5558, 5559
 - Liu, X., Hegg, D. A., and Stoelinga, M. T.: Numerical simulation of new particle formation over the northwest Atlantic using the MM5 mesoscale model coupled with sulfur chemistry, J. Geophys. Res., 106, 9697–9716, doi:10.1029/2000JD900765, 2001. 5554
- Geophys. Res., 106, 9697–9716, doi:10.1029/2000JD900765, 2001. 5554
 Lovejoy, E. R., Hanson, D. R., and Huey, L. G.: Kinetics and products of the gas-phase reaction of SO₃ with water, J. Phys. Chem., 100, 19 911–19 916, doi:10.1021/jp962414d, 1996. 5546
 Lovejoy, E. R., Curtius, J., and Froyd, K. D.: Atmospheric ion-induced nucleation of sulfuric acid and water, J. Geophys. Res., 109, D08204, doi:10.1029/2003JD004460, 2004. 5546, 5549
- ²⁵ Lowder, W. M., Raft, P. D., and Beck, H. L.: Experimental Determination of Cosmic-Ray Charged Particle Intensity Profiles in the Atmosphere, in: Proceedings of the National Symposium on Natural and Manmade Radiation in Space, Las Vegas, Nevada, March 1–5, 1971, edited by: Warman, E. A., pp. 908–913, NASA, Washington, NASA Report TM X-2440, 1972. 5548, 5578
- Marsh, N. and Svensmark, H.: Cosmic rays, clouds, and climate, Space Sci. Rev., 94, 215–230, 2000. 5556, 5558
 - Marti, J. J., Jefferson, A., Ping Cai, X., Richert, C., McMurry, P. H., and Eisele, F.: H₂SO₄ vapor pressure of sulfuric acid and ammonium sulfate solutions, J. Geophys. Res., 102,

6, 5543-5583, 2006

Aerosol nucleation over oceans and the role of galactic cosmic rays



3725-3736, doi:10.1029/96JD03064, 1997. 5545

- Neher, H. V. and Forbush, S. E.: Correlation of cosmic ray-intensity and solar activity, Phys. Rev. Lett., 1, 173–174, 1958. 5548
- NOAA-CIRES Climate Diagnostics Center: NCEP/NCAR Reanalysis 1, http://www.cdc.noaa. gov, 2004. 5549
- O'Brien, K.: The theory of cosmic-ray and high-energy solar-particle transport in the atmosphere, in: The natural radiation environment VII, edited by: McLaughlin, J. P., Simopoulos, E. S., and Steinhäusler, F., Elsevier, seventh International Symposium on the Natural Radiation Environment, Rhodes, Greece, 20–24 May, 2002, 2005. 5548, 5578, 5579
- Pirjola, L., O'Dowd, C. D., Brooks, I. M., and Kulmala, M.: Can new particle formation occur in the clean marine boundary layer?, J. Geophys. Res., 105, 26531–26546, doi:10.1029/ 2000JD900310, 2000. 5561

Raes, F.: Entrainment of free tropospheric aerosols as a regulating mechanism for cloud condensation nuclei in the remote marine boundary layer, J. Geophys. Res., 100, 2893–2903,

15 **1995. 5553**

5

Raes, F. and Janssens, A.: Ion-induced aerosol formation in a H₂O-H₂SO₄ system – I. Extension of the classical theory and search for experimental evidence, J. Aer. Sci., 16, 217–227, doi:10.1016/0021-8502(85)90028-X, 1985. 5545

Raes, F. and Janssens, A.: Ion-induced aerosol formation in a H₂O-H₂SO₄ system

- II. Numerical-calculations and conclusions, J. Aer. Sci., 17, 715–722, doi:10.1016/ 0021-8502(86)90051-0, 1993. 5545
 - Raes, F. and Van Dingenen, R.: Simulations of condensation and cloud condensation nuclei from biogenic SO₂ in the remote marine boundary layer, J. Geophys. Res., 97, 12901–12912, 1992. 5553
- Raes, F., Van Dingenen, R., Wilson, J., and Saltelli, A.: Cloud condensation nuclei from dimethyl sulphide in the natural marine boundary layer: Remote vs. in-situ production, in: Dimethylsulphide: Oceans, Atmosphere and Climate, pp. 311–322, European Coal and Steel Community, European Economic Community, European Atomic Energy Community, Kuwer Academic, Proceedings of the International Symposium on DMS, Belgirate, Italy, 13–15 Octaber 1002, 1002, 5554
- 30 tober 1992, 1993. 5554
 - Raes, F., Van Dingenen, R., Cuevas, E., Van Velthoven, P. F. J., and Prospero, J. M.: Observations of aerosols in the free troposphere and marine boundary layer of the subtropical Northeast Atlantic: discussion of processes determining their size distribution, J. Geophys.

ACPD

6, 5543-5583, 2006

Aerosol nucleation over oceans and the role of galactic cosmic rays

Title Page				
Abstract	Introduction			
Conclusions	References			
Tables	Figures			
I	۶I			
•	•			
Back	Close			
Full Scre	Full Screen / Esc			
Printer-frier	Printer-friendly Version			
Interactive Discussion				

Res., 102, 21 315–21 328, 1997. 5553

5

- Rasch, P. J., Barth, M. C., Kiehl, J. T., Schwartz, S. E., and Benkovitz, C. M.: A description of the global sulfur cycle and its controlling processes in the National Center for Atmospheric Research Comminity Climate Model, Version 3, J. Geophys. Res., 105, 1367–1386, 2000. 5547
- Reid, G. C.: Influence of solar variability on global sea surface temperatures, Nature, 329, 142–143, doi:10.1038/329142a0, 1987. 5556
- Rossow, W. B. and Schiffer, R. A.: ISCCP Cloud Data Products, Bull. Am. Meteorol. Soc., 72, 2–20, 1991. 5556
- 10 Rossow, W. B. and Schiffer, R. A.: Advances in Understanding Clouds from ISCCP, Bull. Am. Meteorol. Soc., 80, 2261–2287, 1999. 5556
 - Satheesh, S. K., Ramanathan, V., Holben, B. N., Moorthy, K. K., Loeb, N. G., Maring, H., Prospero, J. M., and Savoie, D.: Chemical, microphysical, and radiative effects of Indian Ocean aerosols, J. Geophys. Res., 107, 4725, doi:10.1029/2002JD002463, 2002. 5558
- Schery, S. D. and Huang, S.: An estimate of the global distribution of radon emissions from the ocean, Geophys. Res. Lett., 31, L19104, doi:10.1029/2004GL021051, 2004. 5546
 Seidel, D. J., Free, M., and Wang, J.: Diurnal cycle of upper-air temperature estimated from radiosondes, J. Geophys. Res., 110, D09102, doi:10.1029/2004JD005526, 2005. 5546, 5560
- Sekiguchi, M., Nakajima, T., Suzuki, K., Kawamoto, K., Higurashi, A., Rosenfeld, D., Sano, I., and Mukai, S.: A study of the direct and indirect effects of aerosols using global satellite data sets of aerosol and cloud parameters, J. Geophys. Res., 108, 4–1, doi: 10.1029/2002JD003359, 2003. 5557, 5558, 5563

Spivakovsky, C. M., Logan, J. A., Montzka, S. A., Balkanski, Y. J., Foreman-Fowler, M., Jones, D. B. A., Horowitz, L. W., Fusco, A. C., Brenninkmeijer, C. A. M., Prather, M. J., Wofsy,

- D. B. A., Horowitz, L. W., Fusco, A. C., Brenninkmeijer, C. A. M., Prather, M. J., Wofsy, S. C., and McElroy, M. B.: Three-dimensional climatological distribution of tropospheric OH: Update and evaluation, J. Geophys. Res., 105, 8931–8980, doi:10.1029/1999JD901006, 2000. 5547, 5577
- Svensmark, H. and Friis-Christensen, E.: Variation of cosmic ray flux and global cloud coverage-a missing link in solar-climate relationships, J. Atmos. Terr. Phys., 59, 1225–1232, 1997. 5556
 - Tsyganenko, N. A.: Tsyganenko 2003 model and related software (GEOPACK), NASA National Space Science Data Center, 2003. 5548

6, 5543-5583, 2006

Aerosol nucleation over oceans and the role of galactic cosmic rays



- Twohy, C. H., Clement, C. F., Gandrud, B. W., Weinheimer, A. J., Campos, T. L., Baumgardner, D., Brune, W. H., Faloona, I., Sachse, G. W., Vay, S. A., and Tan, D.: Deep convection as a source of new particles in the midlatitude upper troposphere, J. Geophys. Res., 107, 4560, doi:10.1029/2001JD000323, 2002. 5554, 5555
- ⁵ Twohy, C. H., Petters, M. D., Snider, J. R., Stevens, B., Tahnk, W., Wetzel, M., Russell, L., and Burnet, F.: Evaluation of the aerosol indirect effect in marine stratocumulus clouds: Droplet number, size, liquid water path, and radiative impact, J. Geophys. Res., 110, D08203, doi: 10.1029/2004JD005116, 2005. 5562, 5563
- Twomey, S. A.: The influence of pollution on the shortwave albedo of clouds, J. Atmos. Sci., 34, 1148–1152, 1977. 5557, 5563
- Wang, Y., Liu, S. C., Anderson, B. E., Kondo, Y., Gregory, G. L., Sachse, G. W., Vay, S. A., Blake, D. R., Singh, H. B., and Thompson, A. M.: Evidence of convection as a major source of condensation nuclei in the northern midlatitude upper troposphere, Geophys. Res. Lett., 27, 369–372, 2000. 5554, 5555
- ¹⁵ Warren, S. G., Hahn, C. J., London, J., Chervine, R. M., and Jenne, R. L.: Global distribution of total cloud cover and cloud type amounts over land, Tech. Rep. NCAR/TN-273+STR, National Center for Atmospheric Research, 1986. 5558
 - Weber, R. J., Marti, J. J., McMurry, P. H., Eisele, F. L., Tanner, D. J., and Jefferson, A.: Measurements of new particle formation and ultrafine particle growth rates at a clean continental site, J. Geophys. Res., 102, 4375–4385, 1997. 5545
- site, J. Geophys. Res., 102, 4375–4385, 1997. 5545
 Weber, R. J., McMurry, P. H., Mauldin, R. L., Tanner, D. J., Eisele, F. L., Clarke, A. D., and Kapustin, V. N.: New particle formation in the remote troposphere: A comparison of observations at various sites, Geophys. Res. Lett., 26, 307–310, 1999. 5545

Weber, R. J., Chen, G., Davis, D. D., Mauldin, R. L., Tanner, D. J., Eisele, F. L., Clarke, A. D.,

- Thornton, D. C., and Bandy, A. R.: Measurements of enhanced H₂SO₄ and 3–4 nm particles near a frontal cloud during the First Aerosol Characterization Experiment (ACE 1), J. Geophys. Res., 106, 24107–24117, 2001. 5545
 - Weber, R. J., Moore, K., Kapustin, V., Clarke, A., Mauldin, R. L., Kosciuch, E., Cantrell, C., Eisele, F., Anderson, B., and Thornhill, L.: Nucleation in the equatorial Pacific during PEM-
- ³⁰ Tropics B: Enhanced boundary layer H₂SO₄ with no particle production, J. Geophys. Res., 106, 32767–32776, 2001. 5561
 - White, W. B., Lean, J., Cayan, D. R., and Dettinger, M. D.: Response of global upper ocean temperature to changing solar irradiance, J. Geophys. Res., 102, 3255–3266, doi:10.1029/

6, 5543-5583, 2006

Aerosol nucleation over oceans and the role of galactic cosmic rays

Title Page				
Abstract	Introduction			
Conclusions	References			
Tables	Figures			
14	۲			
•	•			
Back	Close			
Full Scre	Full Screen / Esc			
Printer-friendly Version				
Interactive Discussion				

96JC03549, 1997. 5556

- White, W. B., Cayan, D. R., and Lean, J.: Global upper ocean heat storage response to radiative forcing from changing solar irradiance and increasing greenhouse gas/aerosol concentrations, J. Geophys. Res., 103, 21 355–21 366, doi:10.1029/98JC01477, 1998. 5556
- ⁵ Yu, F.: Effect of ammonia on new particle formation: A kinetic H₂SO₄-H₂O-NH₃ nucleation model constrained by laboratory measurements, J. Geophys. Res., 111, D01204, doi:10. 1029/2005JD005968, 2005. 5562
 - Yu, F. and Turco, R. P.: Ultrafine aerosol formation via ion-mediated nucleation, Geophys. Res. Lett., 27, 883–886, 2000. 5545

ACPD

6, 5543-5583, 2006

Aerosol nucleation over oceans and the role of galactic cosmic rays

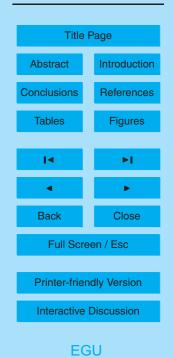


Table 1. $\overline{\max(\Delta_{GCR}N)}$, the spatially weighted average over the oceans of the maximum response of supercritical aerosol concentrations to the increase of GCR ionization from solar maximum to minimum. Only locations were used for calculating these averages where supercritical aerosol concentrations exceeded the threshold of 0.001 particles per cm³. These locations cover between 63 and 64% of the Earth's surface.

	21 Mar	21 Jun	21 Sep	21 Dec
300 hPa	1.9%	-0.41%	1.5%	0.95%
550 hPa	2.8%	0.65%	2.4%	2.3%
700 hPa	2.8%	0.18%	2.6%	2.4%
925 hPa	2.5%	0.67%	2.6%	2.9%

ACPD

6, 5543–5583, 2006

Aerosol nucleation over oceans and the role of galactic cosmic rays

Title Page			
Abstract	Introduction		
Conclusions	References		
Tables	Figures		
14	۶I		
•	•		
Back	Close		
Full Screen / Esc			
Printer-friendly Version			
	Interactive Discussion		
Interactive	Discussion		

Table 2. Spatially weighted average of $\max(\Delta_{GCR}N)$, and of the resulting difference in cloud fraction δn , cloud albedo δA_c , and of the daily mean shortwave radiative forcing δQ_{SW} between solar maximum and minimum over the oceans, assuming the aerosol column concentration is dominated by aerosol that nucleated at the indicated pressure level. Only model grid locations were included in these averages if the supercritical aerosol concentrations exceeded the threshold of 0.001 particles per cm³. These locations cover between 63 and 64% of the Earth's surface.

ACPD

6, 5543–5583, 2006

Aerosol nucleation over oceans and the role of galactic cosmic rays

J. Kazil et al.

Title Page				
Abstract	Introduction			
Conclusions	References			
Tables	Figures			
14	►I			
Back	Close			
Full Screen / Esc				
Printer-friendly Version				
Interactive Discussion				

EGU

		21 Mar	21 Jun	21 Sep	21 Dec
700 hPa	$\overline{\max(\Delta_{GCR}N)}$	2.8%	0.18%	2.6%	2.4%
	$\overline{\delta n}$	0.0011	0.000047	0.00098	0.00093
	$rac{\delta A_c}{\delta Q_{SW}}$	0.0009	0.00004	0.00084	0.00079
	$\overline{\delta Q_{SW}}$	–0.18 W m ⁻²	-0.11 W m ⁻²	–0.17 W m ⁻²	–0.19 W m ⁻²
925 hPa	$\overline{\max(\Delta_{GCR}N)}$	2.5%	0.67%	2.6%	2.9%
	δn	0.00094	0.00023	0.00097	0.0011
	$rac{\delta A_c}{\delta Q_{SW}}$	0.0008	0.00019	0.00083	0.00094
	δQ_{SW}	-0.18 W m ⁻²	-0.14 W m ⁻²	-0.19 W m ⁻²	-0.22 W m ⁻²

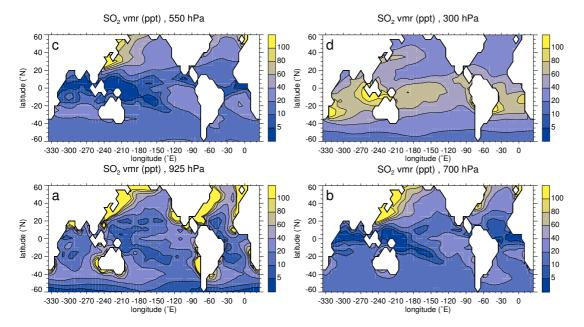
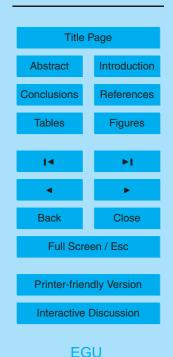


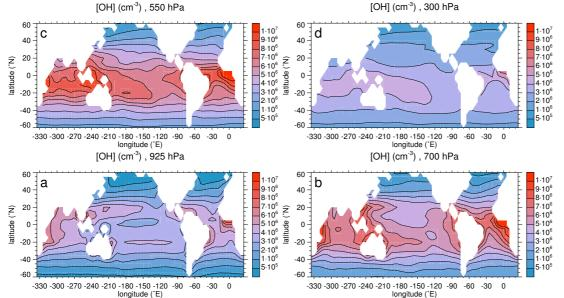
Fig. 1. Monthly mean SO_2 volume mixing ratios for March, based on CCM 3 simulations of the global sulfur cycle (Barth et al., 2000).

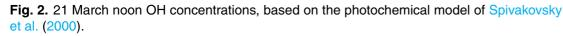
ACPD

6, 5543-5583, 2006

Aerosol nucleation over oceans and the role of galactic cosmic rays





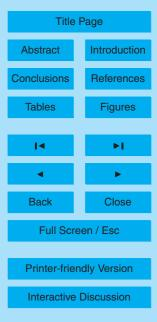


ACPD

6, 5543-5583, 2006

Aerosol nucleation over oceans and the role of galactic cosmic rays

J. Kazil et al.



EGU

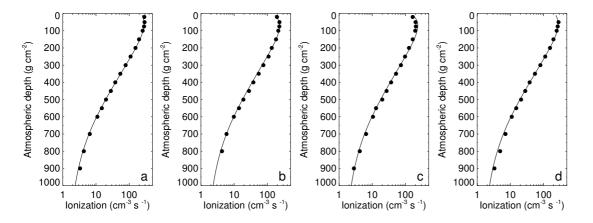


Fig. 3. Ionization rate profiles measured by Lowder et al. (1972) (dots) and calculated with the code of O'Brien (2005) (solid lines) over (a) Durham, NH in May 1969, (b) Palestine, TX in November 1969, (c) Palestine, TX in June 1970, and Sioux City, IA in April 1970. The ionization rate is given as number of ion pairs produced per second in one cm³ of air at 273.15 K and 1013.25 hPa. The IGRF 1965 and 1970 epochs for the years 1969 and 1970, respectively, and the cosmic ray modulation parameter for the time of the measurements have been used to calculate these ionization profiles.

ACPD

6, 5543-5583, 2006

Aerosol nucleation over oceans and the role of galactic cosmic rays



ACPD

6, 5543-5583, 2006

Aerosol nucleation over oceans and the role of galactic cosmic rays



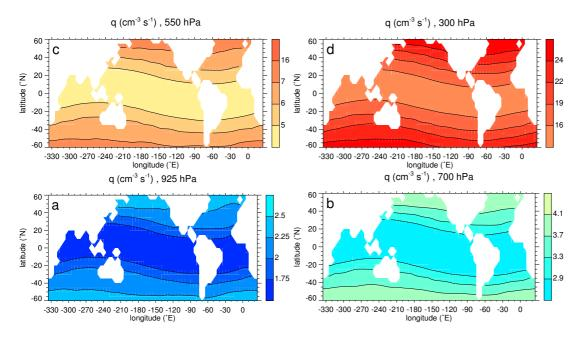


Fig. 4. Galactic cosmic ray ionization rate calculated with the code of O'Brien (2005) for solar maximum. The ionization rate is given as number of ion pairs produced per second in one cm³ of ambient air.

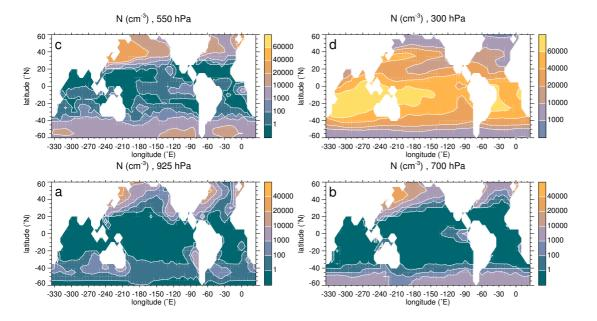


Fig. 5. Concentration of supercritical aerosol calculated with our model for noon of 21 March, using the solar maximum ionization rates of Fig. 4.

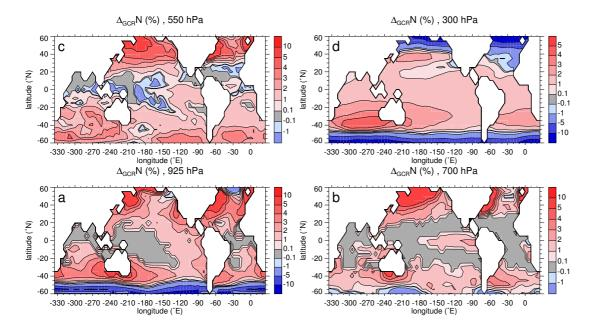
5580

ACPD

6, 5543-5583, 2006

Aerosol nucleation over oceans and the role of galactic cosmic rays





ACPD

6, 5543–5583, 2006

Aerosol nucleation over oceans and the role of galactic cosmic rays

J. Kazil et al.



Fig. 6. Response of the supercritical aerosol concentration to the change in GCR ionization from solar maximum to minimum, calculated with our model for noon of 21 March. Areas with $\Delta_{GCR}N>0$ are colored red, areas with $\Delta_{GCR}N<0$ blue. Areas with aerosol concentrations below 0.001 cm⁻³, or where $|\Delta_{GCR}N|<0.1\%$ are colored gray.

EGU

ACPD

6, 5543–5583, 2006

Aerosol nucleation over oceans and the role of galactic cosmic rays

J. Kazil et al.



700 hPa , March 21 , 50°E 55°S

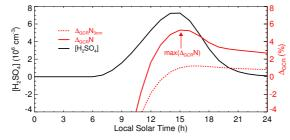
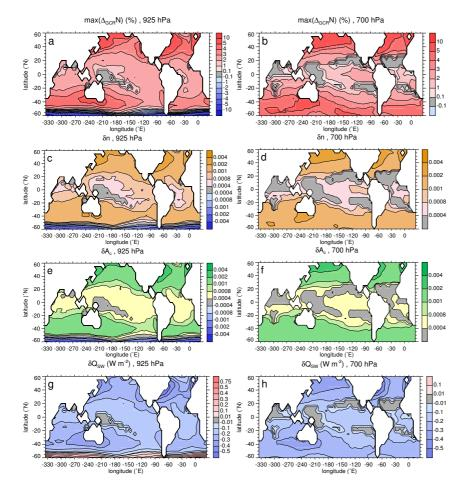


Fig. 7. Gas phase concentration of H_2SO_4 for 21 March at 700 hPa, calculated with solar maximum ionization rates, and the response of supercritical aerosol ($\Delta_{GCR}N$) and of >3 nm diameter aerosol ($\Delta_{GCR}N_{3nm}$) concentrations to GCR ionization.

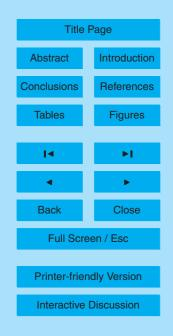


ACPD

6, 5543–5583, 2006

Aerosol nucleation over oceans and the role of galactic cosmic rays

J. Kazil et al.



EGU

Fig. 8. Spatial distributions of max($\Delta_{GCR}N$) (**a**, **b**), and of the resulting change in cloud fraction δn (**c**, **d**), cloud albedo δA (**e**, **f**), and in the daily mean shortwave radiative forcing δQ_{SW} (**g**, **h**) for aerosol that nucleated at the 925 hPa (left) and 700 hPa (right) levels, on 21 March.