

Detecting vegetation-precipitation feedbacks in mid-Holocene North Africa from two climate models

Y. Wang, M. Notaro, Z. Liu, R. Gallimore, S. Levis, J. E. Kutzbach

▶ To cite this version:

Y. Wang, M. Notaro, Z. Liu, R. Gallimore, S. Levis, et al.. Detecting vegetation-precipitation feedbacks in mid-Holocene North Africa from two climate models. Climate of the Past Discussions, 2007, 3 (4), pp.961-975. hal-00298194

HAL Id: hal-00298194

https://hal.science/hal-00298194

Submitted on 18 Jun 2008

HAL is a multi-disciplinary open access archive for the deposit and dissemination of scientific research documents, whether they are published or not. The documents may come from teaching and research institutions in France or abroad, or from public or private research centers. L'archive ouverte pluridisciplinaire **HAL**, est destinée au dépôt et à la diffusion de documents scientifiques de niveau recherche, publiés ou non, émanant des établissements d'enseignement et de recherche français ou étrangers, des laboratoires publics ou privés.

Clim. Past Discuss., 3, 961–975, 2007 www.clim-past-discuss.net/3/961/2007/ © Author(s) 2007. This work is licensed under a Creative Commons License.



Climate of the Past Discussions is the access reviewed discussion forum of Climate of the Past

Detecting vegetation-precipitation feedbacks in mid-Holocene North Africa from two climate models

Y. Wang^{1,*}, M. Notaro¹, Z. Liu¹, R. Gallimore¹, S. Levis², and J. E. Kutzbach¹

Received: 13 July 2007 - Accepted: 19 July 2007 - Published: 25 July 2007

Correspondence to: Y. Wang (yi.wang@pnl.gov)

CPE

3, 961-975, 2007

Vegetationprecipitation feedback in mid-Holocene North Africa

Y. Wang et al.

Title Page

Abstract Introduction

Conclusions References

Tables Figures

I ← ▶I

Back Close

Full Screen / Esc

Printer-friendly Version

Interactive Discussion

¹Center for Climatic Research, University of Wisconsin-Madison, 1225 West Dayton Street, Madison, WI 53706, USA

²National Center for Atmospheric Research, PO BOX 3000, Boulder, CO 80307, USA *now at: Pacific Northwest National Laboratory, PO BOX 999, MSIN K9-24, Richland, WA 99352, USA

Abstract

Using two climate-vegetation model simulations from the Fast Ocean Atmosphere Model (FOAM) and the Community Climate System Model (CCSM, version 2), we investigate vegetation-precipitation feedbacks across North Africa during the mid-Holocene. From mid-Holocene snapshot runs of FOAM and CCSM2, we detect a negative feedback at the annual timescale with our statistical analysis. Using the Monte-Carlo bootstrap method, the annual negative feedback is further confirmed to be significant in both simulations. Additional analysis shows that this negative interaction is partially caused by the competition between evaporation and transpiration in North African grasslands. Furthermore, we find the feedbacks decrease with increasing timescales, and change signs from positive to negative at increasing timescales in FOAM. The proposed mechanism for this sign switch is associated with the different persistent timescales of upper and lower soil water contents, and their interactions with vegetation and atmospheric precipitation.

1 Introduction

Vegetation interactions/feedbacks have received tremendous attention in modern climate (Charney et al., 1975, 1977; Schlesinger et al., 1990; Pielke et al., 1998; Brovkin 2002) and paleoclimate (Kutzbach, 1981; Kutzbach et al., 1996; Ganopolski et al., 1998; Claussen et al., 1999, 2003; Foley et al., 2003; Wang et al., 2005a, b; Wang and Mysak, 2005) studies. Previous understanding (Charney et al., 1975, 1977; Woodward et al., 1998; Box 2-6 in Ruddiman, 2001) largely emphasized that those interactions played an important role in amplifying initial climate perturbations (i.e., positive feedbacks). Using a statistical method (see Liu et al., 2006a, Notaro et al., 2006 for detailed methodology), we present a negative vegetation-precipitation feedback at the annual timescale from two mid-Holocene simulations with FOAM (Gallimore et al., 2005), and CCSM2 (Levis et al., 2004), both of which are coupled with

CPD

3, 961–975, 2007

Vegetationprecipitation feedback in mid-Holocene North Africa



the Lund-Potsdam-Jena Dynamic Global Vegetation Model (LPJ-DGVM, Sitch et al., 2003).

In semiarid areas, the dynamics of the simulated hydrologic cycle is partially governed by the interplay between transpiring water in vegetated areas and surface evaporation from bare soils (Dirmeyer, 1994; Sellers et al., 1997). One of the two underlying processes is that when vegetation cover increases, ground evaporation decreases (mainly because there is less energy reaching the soil) and transpiration increases (because there is more vegetation). In our experiments, the imbalance of a large bare ground evaporation over transpiration under fully wet soil conditions in mid-Holocene can produce a local enhancement of rainfall for bare soil condition compared to vegetated condition (i.e., negative feedback). A previous study (Doherty et al., 2000) with the GENESIS climate model (Thompson and Pollard, 1997) detected weak or insignificant vegetation feedback in amplifying precipitation in eastern North Africa. Furthermore. Levis et al. (2004) also mentioned in their 50-year "6K6V" simulation that there may have been a weak negative precipitation feedback in North Africa. Furthermore, a recent observational study (Wang et al., 2006) detected that at different timescales, the sign of vegetation-precipitation interactions may change with their statistical model. Previous mid-Holocene studies (Cooperative Holocene Mapping Project (COHMAP), 1988; BIOME 6000, Prentice and Webb, 1998) indicated that soil in mid-Holocene North Africa was wetter and darker than that in pre-industrial and present-day conditions. Vegetation, mainly grassland, extended farther north into the present-day Sahara Desert (Gasse, 2000, 2002). Under such a distinct climate background, vegetation feedbacks are guite different than present-day (Liu et al., 2006a).

CPD

3, 961-975, 2007

Vegetationprecipitation feedback in mid-Holocene North Africa



2 Model description, experimental design and outline of methodology

2.1 Model description and experimental design

The coupled atmosphere-ocean component is FOAM version 1.5. The atmosphere module has a horizontal resolution of R15 (48 longitudes, 40 latitudes) and 18 vertical levels. The ocean component has a horizontal resolution of 128×128 and 32 vertical levels. The LPJ module has been synchronously coupled with FOAM (see Gallimore et al., 2005 for more details). The simulated vegetation pattern agrees with satellite observation (Notaro et al., 2005) and other vegetation model simulations (Cramer et al., 2001). The mid-Holocene simulation of CCSM2 (Holland, 2003) consists of a 350-year integration with orbital forcing prescribed at 6000 years before present (hereafter 6 ka) with atmospheric CO2 fixed (280 ppmv), which was extended from the "6K6V" simulation in Levis et al. (2004). The CCSM2 is a fully coupled atmosphere-ocean-land surface-vegetation climate model (see Holland, 2003; Levis et al., 2004 for more details), and is run at T31 (3.75 in longitude by 3.75 in latitude) resolution. A typical difference between FOAM and CCSM2 is their soil modules. CCSM2 has ten soil layers, while FOAM only has two soil layers.

The FOAMLPJ Holocene transient simulation (Liu et al., 2006b; Liu et al., 2007) restarts from the end of the mid-Holocene snapshot run (see Gallimore et al., 2005 for more details), and is integrated from 6.5 ka to pre-industrial (0 ka) with varying orbital forcing (Berger, 1978) and fixed CO2 (280 ppmv) without flux corrections. This experiment set-up allows us to focus on the insolation forcing without considering other external (solar and CO2 variability) and internal (volcano) forcings.

2.1.1 Outline of methodology

Following the methodology in Frankignoul and Hasselmann (1977), Liu et al. (2006a) and Notaro et al. (2006), atmospheric variables (precipitation, temperature, evapotran-

CPI

3, 961–975, 2007

Vegetationprecipitation feedback in mid-Holocene North Africa

Y. Wang et al.



spiration etc.) can be divided into two components:

$$A(t + \delta t_a) = \lambda_V V(t) + N(t + \delta t_a) \tag{1}$$

where A(t) represents atmosphere variables at time t, V(t) is vegetation variables at time t, λ_V is the feedback parameter, δt_a is the atmospheric response time, and N(t) is the atmospheric noise from internal atmospheric processes that are independent of vegetation variability. Following the method of Frankignoul et al. (1998), we have:

$$\lambda_V = \frac{cov[A(t), V(t-\tau)]}{cov[V(t), V(t-\tau)]} \tag{2}$$

where τ is the lag time, which is longer than the persistence time of atmospheric internal variability. The feedback parameter λ_V is calculated as the ratio of lagged covariance between A and V to the lagged covariance of V. When calculating the feedback parameter, we employed the weighted average from the first three lags (e.g., year one, two and three lags for annual timescale) with weights of 1.0, 0.5 and 0.25, respectively.

Furthermore, the statistical significance of λ_V can be assessed by the Monte Carlo bootstrap approach (Czaja and Frankignoul, 2002). λ_V is computed 1000 times, each using an atmospheric time series derived from a random permutation of the original time series A_t . The accumulative probability produced is then used to judge the significance of λ_V .

3 Results

Following the early work of Frankignoul et al. (1998), the vegetation feedback has been assessed with a simple linear statistical method (Liu et al., 2006a). Figure 1 indicates the distribution of total vegetation, grassland and the averaged feedback parameter between total vegetation cover and annual precipitation from CCSM2 and FOAMLPJ mid-Holocene snapshot runs. In the mid-Holocene total vegetation cover, mainly perennial grassland, has extended farther north into the Sahara region in both models (figures

CPI

3, 961–975, 2007

Vegetationprecipitation feedback in mid-Holocene North Africa



not shown here for vegetation/grassland changes between mid-Holocene and preindustrial). The negative feedback zone matches well with the grassland area, with
a magnitude from 1 to about 15 mm/year/0.1 fractional coverage for CCSM2, and from
5 to about 30 mm/year/0.1 fractional coverage for FOAMLPJ. Overall, CCSM2 indicates
a slightly weaker negative feedback than FOAMLPJ, although both are statistically significant (see Figs. 1d and h). To test the statistical significance, we randomly reorganize
the annual precipitation, and create 1000 sets for both simulations. We recalculate the
new feedback parameters with randomly-ordered annual precipitation, and compared
them with those presented in Figs. 1c and g. With 80% and 90% confidence levels,
we declare that the negative feedback is of statistical significance in both simulations
in the North African semiarid grassland areas.

With a detailed feedback analysis, we find that the main source of negative feedback comes from bare-ground evaporation (Fig. 2). Note that the total moisture flux, namely evapotranspiration, is equal to the sum of bare-ground evaporation and transpiration from vegetated surfaces. The transpiration term is always positively related to vegetation change. However, among other factors, the total moisture flux depends strongly on the competition of bare-ground evaporation and transpiration from vegetated surfaces. In semi-dry grassland areas, if the soil is wet and dark, as in mid-Holocene condition, the first term becomes the same/more important as/than the second term, which causes the strong coincidence of grassland and negative feedback area. Charnev's albedo change theory does not work out here because the albedo change from grassland to wet/dark soil is small in mid-Holocene. Hence the pre-condition of a large surface albedo change from deserted (bare-ground) and vegetated surfaces does not apply. Furthermore, a map of feedback parameters between total vegetation and evapotranspiration (Figs. 2c and f) indicates that the negative feedback mainly caused by the increase of bare-ground evaporation, overcomes the reduction of transpiration. We speculate that this may be partially related to the evaporation from a wetter and darker soil in mid-Holocene climatic conditions. When we analyze pre-industrial snapshot simulations from both CCSM2 (Levis et al., 2004) and FOAMLPJ, the negative feedback

CPI

3, 961-975, 2007

Vegetationprecipitation feedback in mid-Holocene North Africa



almost disappears (figures not shown) when the soil becomes drier and lighter.

In the 6500-year transient simulation of FOAMLPJ, we also capture a similar negative feedback and statistical significance as above (figure not shown). In this transient run, we reproduce a vegetation (mainly grassland) collapse at around 5000 years ago (Liu et al., 2006b; Liu et al., 2007), which is in good agreement with the paleoreconstruction work of deMenocal et al. (2000). Accompanying this ecosystem collapse is a gradual decline in annual precipitation (see Figs. 1b and c in Liu et al., 2006b). If the vegetation had a strong positive feedback on annual precipitation, we would expect a similar abrupt change in precipitation. This feature further confirms our finding of a negative interaction between vegetation and precipitation in North African grasslands in the mid-Holocene.


However, when analyzing monthly feedback parameters, the two climate vegetation models show slightly different features (Fig. 3). With monthly FPAR (Fraction of Photosynthetically Active Radiation, an indication of greenness for vegetation) and monthly precipitation from FOAMLPJ, we find that the feedback changes sign at different timescales. At monthly to seasonal timescales, the vegetation (FPAR) has positive feedbacks to atmospheric precipitation at the same timescale, which is indicated by the positive interaction between leaf phenology and precipitation. However, at semi-annual and annual timescales, the feedback parameter becomes negative. We speculate that this is partially caused by the interaction between top and lower layer soil water contents, their different persistent times, and effects on atmospheric precipitation (see Notaro et al., 2007¹ for more details). In early spring, a high FPAR in FOAM can induce large transpiration from deep soil water and hence greater precipitation for the following month when the top soil layer is still dry. For CCSM2, this sign change feature is not obvious, although it shows a decreasing trend of feedback with increasing timescales as in FOAMLPJ. The less positive vegetation precipitation feedback in North Africa in

CPI

3, 961-975, 2007

Vegetationprecipitation feedback in mid-Holocene North Africa

Y. Wang et al.



¹Notaro, M., Wang, Y., Liu, Z., Gallimore, R., and Levis, S.: Statistical and dynamical assessment of a simulated negative vegetation feedback on North African precipitation during the Mid-Holocene, Global Change Biology, under review, 2007.

CCSM2 than in FOAM has also been found in Liu et al. (2006a). We speculate that this is caused by the different soil components in these two climate models as mentioned before.

4 Concluding remarks

We have presented three important findings with two fully-coupled atmosphere-ocean-land surface-vegetation climate model simulations in the mid-Holocene. First, a negative feedback between vegetation and precipitation mainly occurs in the mid-Holocene, when the overall climate and soil are wetter and darker than pre-industrial and present-day conditions. Second, the negative feedback is partially caused by the competition between ground evaporation and transpiration from vegetated surfaces. In the mid-Holocene, the first term has a stronger effect upon moisture fluxes than the second term, although we agree that this may be model dependent. Lastly, at monthly to seasonal timescales, the vegetation precipitation feedback is still positive for FOAM. The feedback changes its sign from positive to negative when moving from monthly and seasonal to semi-annual and annual timescales. This sign change feature is not present in CCSM2, possibly due to different soil module components. However, both climate models have the same decreasing trend of feedback when timescales are increasing.

When the large-scale background climatic conditions change from wetter to drier from the mid-Holocene to pre-industrial and/or present-day, the negative feedback almost disappears. This confirms that the background climate is important when studying vegetation climate interactions. The former theory of Charney et al. (1975, 1977), based on the large difference of surface albedos between vegetated and desert areas, may only apply to present-day conditions in North Africa because this albedo change is negligible in the mid-Holocene when the soil is wet and dark. Bare ground evaporation is also much weaker than transpiration in modern times due to the dry soil condition. However, in the mid-Holocene, the bare ground evaporation becomes as important as

CPD

3, 961-975, 2007

Vegetationprecipitation feedback in mid-Holocene North Africa



transpiration. Furthermore, the previous understanding of interactions between vegetation and precipitation may not change at different timescales. As shown in this paper and a recent observational study (Wang et al., 2006), when moving to different timescales, these interactions could be both positive and negative.

Acknowledgements. This work has been supported by ESH/NSF. The CCSM2 and FOAMLPJ model simulations have been carried out at NCAR computation resources. This paper is CCR Contribution Number 922.

References

- Berger, A. L.: Long-term variations of daily insolation and Quaternary climatic changes, J. Atmos. Sci., 35, 2362–2367, 1978.
- Brovkin, V.: Climate-vegetation interaction, J. Phys., 4, 57–72, 2002.
- Charney, J. G., Stone, P. H., and Quirk, W. J.: Drought in Sahara-Biogeophysical feedback mechanism, Science, 187, 434–435, 1975.
- Charney, J. G., Quirk, W. J., Chow, S.-H., and Kornfield, J.: A comparative study of the effects of albedo change on drought in semi-arid regions, J. Atmos. Sci., 34, 1366–1385, 1977.
- Claussen, M., Kubatzki, C., Brovkin, V., Ganopolski, A., Hoelzmann, P., and Pachur, H. J.: Simulation of an abrupt change in Saharan vegetation in the mid-Holocene, Geophys. Res. Lett., 24(14), 2037–2040, 1999.
- Claussen, M., Brovkin, V., Ganopolski, A., Kubatzki, C., and Petoukhov, V.: Climate change in northern Africa: The past is not the future, Climatic Change, 57(1), 99-118, 2003.
- COHMAP Members: Climatic changes of the Last 18,000 years: observations and model simulations, Science, 241, 1043–1052, 1988.
- Cramer, W., Bondeau, A., Woodward, F. I., et al.: Global response of terrestrial ecosystem structure and function to CO₂ and climate change: results from six dynamic global vegetation models, Global Change Biology, 7, 357–373, 2001.
- Czaja, A. and Frankignoul, C.: Observed impact of Atlantic SST anomalies on the North Atlantic Oscillation, J. Climate, 15, 606–623, 2002.
- deMenocal, P., Ortiz, J., Guilderson, T., et al.: Abrupt onset and termination of the African

CPI

3, 961-975, 2007

Vegetationprecipitation feedback in mid-Holocene North Africa



- Humid Period: Rapid climate response to gradual insolation forcing, Quat. Sci. Rev., 19, 347–361, 2000.
- Dirmeyer, P. A.: Vegetation stress as a feedback mechanism in midlatitude drought, J. Climate, 7(10), 1463–1483, 1994.
- Doherty, R., Kutzbach, J. E., Foley, J. A., and Pollard, D.: Fully coupled climate/dynamical vegetation model simulations over northern Africa during the mid-Holocene, Clim. Dyn., 16, 561–573, 2000.
 - Foley, J. A., Coe, M. T., Scheffer, M., and Wang, G. L.: Regime shifts in the Sahara and Sahel: Interactions between ecological and climatic systems in northern Africa, Ecosystems, 6, 524–539, 2003.
 - Frankignoul, C. and Hasselmann, K.: Stochastic climate models. Part II: Application to sea surface temperature anomalies and thermocline variability, Tellus, 29, 289–305, 1977.
 - Frankignoul, C., Czaja, A., and Heveder, B. L.: Air-sea feedback in the North Atlantic and surface boundary conditions for ocean models, J. Climate, 11, 2310–2324, 1998.
- Gallimore, R., Jacob, R., and Kutzbach, J. E.: Coupled atmosphere-ocean-vegetation simulations for modern and mid-Holocene climates: role of extratropical vegetation cover feedbacks, Clim. Dyn., 25, 755–776, doi:10.1007/s00382-005-0054-z, 2005.
 - Ganopolski, A., Kubatzki, C., Claussen, M., Brovkin, V., and Petoukhov, V.: The influence of vegetation-atmosphere-ocean interaction on climate during the Mid-Holocene, Science, 280, 1916–1919, 1998.
 - Gasse, F.: Hydrological changes in the African tropics since the Last Glacial Maximum, Quat. Sci. Rev., 19, 189-211, 2000.
 - Gasse, F.: Diatom-inferred salinity and carbonate oxygen isotopes in Holocene waterbodies of the western Sahara and Sahel (Africa), Quat. Sci. Rev., 21, 737–767, 2002.
- Holland, M.: The North Atlantic Oscillation-Arctic Oscillation in the CCSM2 and its influence on arctic climate variability, J. Climate, 16, 2767–2781, 2003.
 - Kutzbach, J. E.: Monsoon climate of the Early Holocene: Climate experiment with the Earth's orbital parameters for 9000 years ago, Science, 214, 59–61, 1981.
 - Kutzbach, J. E., Bonan, G., Foley, J., and Harrison, S. P.: Vegetation and soil feedbacks on the response of the African monsoon to orbital forcing in the early to middle Holocene, Nature, 384, 623–626, 1996.
 - Levis, S., Bonan, G., and Bonfils, C.: Soil feedback drives the mid-Holocene North African monsoon northward in fully coupled CCSM2 simulaitons with a dynamic vegetation model,

CPI

3, 961–975, 2007

Vegetationprecipitation feedback in mid-Holocene North Africa

Y. Wang et al.



- Clim. Dyn., 23, 791–802, dOI 10:1007/s00382-004-0477-y, 2004.
- Liu, Z., Notaro, M., Kutzbach, J. E., and Liu, N.: Assessing global vegetation-climate feedbacks from observations, J. Climate, 19, 787–814, 2006a.
- Liu, Z., Wang, Y., Gallimore, R., Notaro, M., and Prentice, I. C.: On the cause of abrupt vegetation collapse in north africa during the Holocene: Climate variability vs. vegetation feedback, Geophys. Res. Lett., 33, L22709, doi:10.1029/2006GL028062, 2006b.
- Liu, Z., Wang, Y., Gallimore, R., et al.: Simulating the transient evolution and abrupt channge of Northern Africa atmosphere-ocean-terrestrial ecosystem in the Holocene, Quat. Sci. Rev., doi:10.1016/j.quascirev.2007.03.002, 2007.
- Notaro, M., Liu, Z., Gallimore, R., Vavrus, S. J., Kutzbach, J. E., Prentice, I. C., and Jacob, R. L.: Simulated and observed preindustrial to modern vegetation and climate changes, J. Climate, 18, 3650–3671, 2005.
 - Notaro, M., Liu, Z., and Williams, J. W.: Observed vegetation-climate feedbacks in the United States, J. Climate, 19, 2006. 763–786.
- Pielke, R., Avissar, R. I. Raupach, M., et al.: Interactions between the atmosphere and terrestrial ecosystems: Influence on weather and climate, Global Change Biology, 4, 461–475, 1998.
 - Prentice, I. C. and Webb, T.: BIOME 6000: reconstructing global mid-Holocene vegetation patterns from palaeoecological records, Journal of Biogeography, 25, 997–1005, 1998.
 - Ruddiman, W. F.: Earth's Climate: Past and Future, W. H. Freeman and Company, New York, NY 10010, USA, 2001.
 - Schlesinger, W. H., Reynolds, J. F, Cunningham, G. L., et al.: Biological feedbacks in global desertification, Science, 247(4946), 1043–1048, 1990.
 - Sellers, P. J., Dickinson, R. E., Randall, D. A., et al.: Modeling the exchanges of energy, water, and carbon between continents and the atmosphere, Science, 275, 502–509, 1997.
 - Sitch, S., Smith, B., Prentice, I. C., et al.: Evaluation of ecosystem dynamics, plant geography and terrestrial carbon cycling in the LPJ Dynamic Global Vegetation Model, Global Change Biology, 9, 161–185, doi:10.1046/j.1365-2486.2003.00569.x, 2003.
 - Thompson, S. L. and Pollard, D.: Greenland and antarctic mass balances for present and doubled atmospheric CO_2 from the GENESIS version 2 global climate model, J. Climate, 10, 871–900, 1997.
 - Wang, W., Anderson, B. T., Phillips, N., et al.: Feedbacks of vegetation on summertime climate veriability over the North American Grasslands. Part I: Statistical Analysis, Earth Interactions,

CPI

3, 961–975, 2007

Vegetationprecipitation feedback in mid-Holocene North Africa

Y. Wang et al.



- 10, 1–27, doi:10.1175/EI196.1, 2006.
- Wang, Y., Mysak, L. A., Wang, Z., and Brovkin, V.: The Greening of the McGill Paleoclimate Model. Part II: Simulation of Holocene Millennial-Scale Natural Climate Changes, Clim. Dyn., 24(5), 481–496, doi:10.1007/s00382-004-0516-8, 2005a.
- Wang, Y., Mysak, L. A., and Roulet, N. T.: (2005b), Holocene climate and carbon cycle dynamics: Experiments with the "green" McGill Paleoclimate Model, Global Biogeochemical Cycles, 19(GB3022), doi:10.1029/2005GB002484, 2005b.
 - Wang, Y. and Mysak, L. A.: Response of the ocean, climate and terrestrial carbon to Holocene freshwater discharge after 8 kyr BP, Geophys. Res. Lett., 32, L15705, doi:10.1029/2005GL023344, 2005.
 - Woodward, F. I., Lomas, M. R., and Betts, R. A.: Vegetation-climate feedbacks in a greenhouse world., Philosophical Transactions of the Royal Society of London Series B, 353, 29–38, 1998.

CPI

3, 961-975, 2007

Vegetationprecipitation feedback in mid-Holocene North Africa



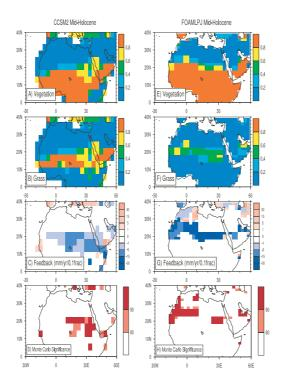


Fig. 1. Mid-Holocene total vegetation fraction for **(A)** CCSM2 and **(E)** FOAMLPJ; mid-Holocene grassland coverage for **(B)** CCSM2 and **(F)** FOAMLPJ. Estimated feedback parameters (mm/year/0.1 fraction) between total vegetation fraction and annual precipitation (Eq. 2) for **(C)** CCSM2 and **(G)** FOAMLPJ mid-Holocene snapshot runs. Statistical (Monte-Carlo) significance of feedback parameters for **(D)** CCSM2 and **(H)** FOAMLPJ. In calculating the feedback parameters, we constrain the range of parameter from –60 to 60 mm/year/0.1 fraction. We did this because in cases when the denominator of Eq. (2) becomes small (low vegetation autocorrelation), the estimated feedback parameter becomes a huge, unreliable number. We also use 9-gridcell averaging to smooth the feedback parameters here and in Fig. 2.

CPD

3, 961-975, 2007

Vegetationprecipitation feedback in mid-Holocene North Africa



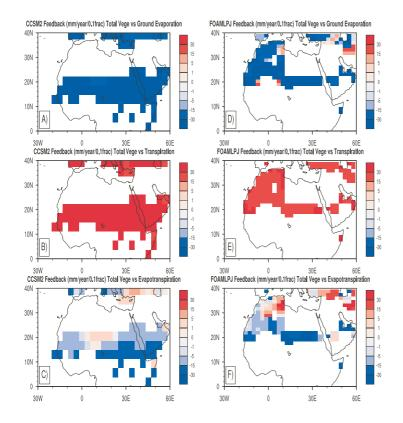


Fig. 2. Estimated feedback (Eq. 2) between total vegetation fraction and ground evaporation (mm/year/0.1 fraction) for **(A)** CCSM2 and **(D)** FOAMLPJ from mid-Holocene snapshot runs. Estimated feedback between total vegetation fraction and transpiration (mm/year/0.1 fraction) for **(B)** CCSM2 and **(E)** FOAMLPJ from mid-Holocene snapshot runs. Estimated feedback between total vegetation fraction and evapotranspiration (mm/year/0.1 fraction) for **(C)** CCSM2 and **(F)** FOAMLPJ from mid-Holocene snapshot runs. Note that, as in Fig. 1, the three leads averaging with same weights is used.

CPD

3, 961-975, 2007

Vegetationprecipitation feedback in mid-Holocene North Africa



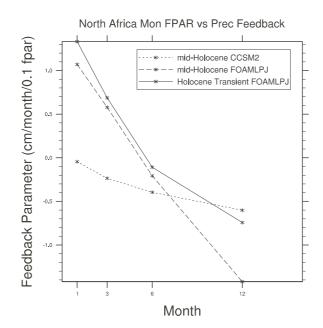


Fig. 3. Area-averaged feedback parameters (18–23 N, 11–36 E for FOAMLPJ, 11–22 N, 11–36 E for CCSM2), calculated from monthly FPAR and atmospheric precipitation, when we bin individual monthly data into one-month, three-month, six-month, and twelve-month timeseries. Dashed line is for mid-Holocene snapshot run of FOAMLPJ and CCSM2. Solid line is for transient Holocene run from 6000 to 5500 years BP of FOAMLPJ.

CPD

3, 961-975, 2007

Vegetationprecipitation feedback in mid-Holocene North Africa

