

## Carbon sources supporting benthic mineralization in mangrove and adjacent seagrass sediments (Gazi Bay, Kenya)

S. Bouillon, T. Moens, F. Dehairs

### ▶ To cite this version:

S. Bouillon, T. Moens, F. Dehairs. Carbon sources supporting benchic mineralization in mangrove and adjacent seagrass sediments (Gazi Bay, Kenya). Biogeosciences Discussions, 2004, 1 (1), pp.311-333. hal-00297748

## HAL Id: hal-00297748 https://hal.science/hal-00297748

Submitted on 18 Jun 2008

**HAL** is a multi-disciplinary open access archive for the deposit and dissemination of scientific research documents, whether they are published or not. The documents may come from teaching and research institutions in France or abroad, or from public or private research centers. L'archive ouverte pluridisciplinaire **HAL**, est destinée au dépôt et à la diffusion de documents scientifiques de niveau recherche, publiés ou non, émanant des établissements d'enseignement et de recherche français ou étrangers, des laboratoires publics ou privés. Biogeosciences Discussions, 1, 311–333, 2004 www.biogeosciences.net/bgd/1/311/ SRef-ID: 1810-6285/bgd/2004-1-311 © European Geosciences Union 2004



Biogeosciences Discussions is the access reviewed discussion forum of Biogeosciences


# Carbon sources supporting benthic mineralization in mangrove and adjacent seagrass sediments (Gazi Bay, Kenya)

S. Bouillon<sup>1</sup>, T. Moens<sup>2</sup>, and F. Dehairs<sup>1</sup>

<sup>1</sup>Department of Analytical and Environmental Chemistry, Mangrove Management Group, Vrije Universiteit Brussel, Pleinlaan 2, B-1050 Brussels, Belgium <sup>2</sup>Biology Department, Marine Biology Section, Ghent University, Krijgslaan 281/Sterre S8, B-9000 Gent, Belgium

Received: 14 July 2004 - Accepted: 4 August 2004 - Published: 6 August 2004

Correspondence to: S. Bouillon (steven.bouillon@vub.ac.be)



BGD

#### Abstract

The origin of carbon substrates used by in situ sedimentary bacterial communities was investigated in an intertidal mangrove ecosystem and in adjacent seagrass beds in Gazi bay (Kenya) by  $\delta^{13}$ C analysis of bacteria-specific PLFA (phospholipid fatty acids) and bulk organic carbon. Export of mangrove-derived organic matter to the adjacent seagrass-covered bay was evident from sedimentary total organic carbon (TOC) and  $\delta^{13}C_{TOC}$  data. PLFA  $\delta^{13}$ C data indicate that the substrate used by bacterial communities varied strongly and that exported mangrove carbon was a significant source for bacteria in the adjacent seagrass beds. Within the intertidal mangrove forest, bacterial PLFA at the surface layer (0–1 cm) typically showed more enriched  $\delta^{13}$ C values than deeper (up to 10 cm) sediment layers, suggesting a contribution from microphytobenthos and/or inwelled seagrass material.

Under the assumption that seagrasses and mangroves are the dominant potential end-members, the estimated contribution of mangrove-derived carbon to benthic mineralization in the seagrass beds (16-74%) corresponds fairly well to the estimated

<sup>15</sup> mineralization in the seagrass beds (16-74%) corresponds fairly well to the estimated contribution of mangrove C to the sedimentary organic matter pool (21–71%) across different seagrass sites. Based on these results and a compilation of literature data, we suggest that allochtonous carbon trapped in seagrass beds may often represent a significant fraction of the substrate for benthic mineralization – both in cases where seagrass C dominates the sediment TOC pool and in cases where external inputs are significant. Hence, it is likely that community respiration data systematically overestimate the role of mineralization in the overall seagrass C budget.

#### 1. Introduction

Estuaries and other coastal ecosystems form a significant component of the global carbon balance, as intense processing of organic matter – originating from fluvial inputs, local production, or lateral inputs from marshes and mangroves – takes place

#### Carbon sources supporting benthic mineralization



(e.g. Gattuso et al., 1998). There are still large uncertainties in the overall magnitude of the various components of the carbon balance in the coastal zone – in particular for the tropics where >60% of the global riverine inputs of particulate and dissolved or-ganic carbon (POC and DOC) are thought to occur (Ludwig et al., 1996) but for which relatively few data are available. Besides these quantitative aspects, it has to be considered that multiple sources of organic matter reach estuarine and coastal systems, and that source characterization of the mineralized material is therefore an essential part of our understanding of their biogeochemical functioning.

Mangrove forests and tropical seagrass beds are both very productive systems and
 decomposition in situ is considered to represent a major fate of their primary production (on average 40.1 and 50.3%, respectively, according to Duarte and Cebrián, 1996). Seagrass beds influence water flow patterns resulting in increased sedimentation or trapping of suspended matter and reducing the degree of sediment resuspension. On the other hand, a significant fraction of seagrass production may also be exported
 from the system boundaries (a literature compilation by Duarte and Cebrián, 1996 suggests on average ~25% of the primary production). The idea of leaf litter export from seagrass beds and trapping of organic/suspended material on the other hand is not mutually exclusive: in the estuarine mangrove-seagrass system of Gazi Bay

(Kenya), for example, both processes have been evidenced (Hemminga et al., 1994; 20 Slim et al., 1996a) and hence, a bidirectional flux of organic matter is known to occur.

If utilization of carbon imported from outside the ecosystem boundaries or from other primary producers within the system is widespread in seagrass beds, this may have important consequences for budgeting studies, as the current estimates of the fate of seagrass production (compiled e.g. in Duarte and Cebrián, 1996 and Cebrián, 2002)

are often based on quantitative process measurements (e.g. community respiration) without an explicit source characterization. Recent analytical advances have made it possible to study the origin of the carbon supporting bacterial communities by comparing stable isotope signatures of bacterial biomarkers with those of potential substrates. For intertidal salt marshes (Boschker et al., 1999) and mangroves (Bouillon)

### BGD

1, 311-333, 2004

#### Carbon sources supporting benthic mineralization



et al., 2004), this technique has shown that the origin of the organic matter sustaining bacterial production is diverse and varies both between and within such ecosystems. In some cases, production by local vascular plants appears to be the dominant source for benthic mineralization, but carbon imported from the aquatic environment and local

- <sup>5</sup> production by microphytobenthos can overtake this role in other sites (Boschker et al., 1999; Bouillon et al., 2004). For seagrass beds, several studies using phospholipid fatty acids (PLFA) stable isotope techniques have suggested either that seagrass-derived carbon was of limited importance to local bacterial communities (Boschker et al., 2000 for "Zostera marina" and "Z. noltii"), or that seagrasses were a major contributor to car-
- <sup>10</sup> bon assimilation by bacterial communities (Holmer et al., 2001 and Jones et al., 2003 for "Thalassia hemprichii" and "Cymodocea rotundata" and for "T. testudinum", respectively). A recent study by Holmer et al. (2004) in Mediterranean seagrass meadows indicated that benthic mineralization was predominantly sustained by seagrass inputs in pristine systems, but relied significantly on external C sources in anthropogenically impacted sites.

In this study, we sampled sediments at various sites within the intertidal mangrove habitat as well as in adjacent dense seagrass beds in Gazi bay (Kenya). Export of mangrove-derived carbon and subsequent trapping of this material in these seagrass beds has been previously documented (e.g. Hemminga et al., 1994), as well as in-welling of seagrass-derived organic matter into the mangrove areas (Slim et al., 1996a).

- 20 Welling of seagrass-derived organic matter into the mangrove areas (Slim et al., 1996a). Thus, this site offers an excellent case to determine to which extent bacterial communities exploit these two sources of vascular plant material in relation to their relative availability in the sedimentary organic matter pool. Based on these results and similar datasets from the literature, we suggest that non-seagrass derived carbon may repre-
- 25 sent a significant fraction of the substrate used in benthic mineralization, and hence, that respiration data might frequently overestimate the role of mineralization in the overall seagrass C budget.

## BGD 1, 311-333, 2004 **Carbon sources** supporting benthic mineralization S. Bouillon et al. **Title Page** Abstract Introduction Conclusions References **Figures** Tables Back Close Full Screen / Esc Print Version Interactive Discussion

#### 2. Materials and methods

#### 2.1. Study site and sampling methods

Gazi bay (39°30' E, 4.°22' S, see Fig. 1) is located ~50 km south of Mombasa , and covers a total area of  $\sim 10 \text{ km}^2$ , with an additional 6 to 7 km<sup>2</sup> covered by mangroves, mostly "Rhizophora mucronata", "Sonneratia alba", "Ceriops tagal", "Bruguiera gymnorrhiza", 5 "Avicennia marina", and "Xylocarpus granatum". Seagrasses (mainly "Thalassodendron ciliatum") form dense beds in the lower parts of Kinondo creek and cover ~ 70% of the bay area (Coppejans et al., 1992). The bay opens into the Indian Ocean through a relatively wide but shallow entrance in the southern part. The upper region of the bay receives freshwater through the Kidogoweni river which traverses the mangroves. 10 Spring tidal range in Gazi bay is reported to be 3.2 m (Kitheka 1997). "T. ciliatum" production in the bay has been estimated to range between 710 and  $1365 \,\mathrm{g\,cm^{-2}\,y^{-1}}$ (Hemminga et al., 1995), litterfall data for "C. tagal", "R. mucronata", and "A. marina" correspond to litter production of 164, 412, and 236 g C m<sup>-2</sup> y<sup>-1</sup>, respectively (Slim et al., 1996b; Ochieng and Erftenmeijer, 2002). 15

In the intertidal mangrove zone, 10 sediment cores were collected with a PVC corer and were immediately cut into 0–1 cm, 1–2 cm, 2–4 cm and 4–10 cm subsections. At each site, leaves from the dominant mangrove trees were collected and dried at 60°C for at least 48 h for later stable isotope analysis. In the seagrass beds, cores were

- similarly sampled at 7 locations at various distances from the mangrove forest edge, either at low tide or by snorkeling (see Fig. 1). Due to the sandy nature of these sediments, it was often impossible to make further sections consequently samples from the seagrass beds typically cover the first ~6 cm. Most seagrass stations were sampled and analyzed in duplicate. Samples were transported to the fieldlab in a cool
- <sup>25</sup> box and stored frozen. Samples were later freeze-dried before further processing. A minimum of 10 leaves from different shoots of the dominant seagrass vegetation was sampled at each site. These were thoroughly washed and scraped to remove the

## BGD

1, 311–333, 2004

#### Carbon sources supporting benthic mineralization



majority of epiphytes, frozen and later freeze-dried.

#### 2.2. Analytical procedures

Freeze-dried core subsections were homogenized using a mortar and pestle. Subsamples were taken for elemental (TOC/TN, atom) and bulk stable isotope composition.

These were weighed into silver cups and acidified *in situ* with dilute (5%) HCl to remove carbonates. Concentrations of organic carbon and total nitrogen, and TOC/TN ratios were determined using a ThermoFinnigan Flash1112 elemental analyzer using acetanilide for calibration. δ<sup>13</sup>C analysis of TOC was measured on the same samples after the combustion gases were transferred to a ThermoFinnigan delta +XL via
 a Conflo III interface, with a typical reproducibility better than ±0.15‰. δ<sup>13</sup>C analysis of seagrass and mangrove tissues followed the same procedure, although mangrove

leaves were not treated with HCl since no carbonate is expected to be present. Extraction and derivatization of PLFA was performed using a modified Bligh and Dyer extraction, silica gel partitioning, and mild alkaline transmethylation as described earlier (Bouillon et al., 2004).  $\delta^{13}$ C values of the resulting FAMEs (fatty acid methyl esters) were determined on a HP6890 GC coupled to a ThermoFinnigan delta+XL via a GC/C III interface. All samples were run in splitless mode, using a HP-5 column (30 m, 0.32 mm ID) with a He flow rate of 2 mL/min. The  $\delta^{13}$ C values of PLFAs are corrected for the addition of the methyl group by simple mass balance. Reproducibility

- <sup>20</sup> of the PLFA  $\delta^{13}$ C analysis on well resolved standards is typically 0.3‰ or better, but usually lower (±0.6‰) for major PLFA from natural samples. All stable isotope ratios are expressed relative to the conventional standard (VPDB limestone) as  $\delta$  values, defined as  $\delta^{13}$ C=1000×( $X_{sample} - X_{standard}$ )/ $X_{standard}$  where  $X = {}^{13}$ C/ ${}^{12}$ C. Fatty acid notation contains the number of C atoms, followed by a colon and the number of double bonds. The position of the first double bond (from the aliphatic end of the fatty acid)
- is indicated after the " $\omega$ ". Prefixes "i" (iso) and "a" (anteiso) refer to the location of a methyl group 1 or 2 carbons from the aliphatic end, respectively. Methyl branches in other positions are indicated by the prefix "Me" (e.g. 10Me16:0), and the "cy" prefix

1, 311–333, 2004

#### Carbon sources supporting benthic mineralization



#### 3. Results

 $\delta^{13}$ C values of seagrass tissues ranged between -18.6 and -10.7‰, consistent with earlier data from this site (Hemminga et al., 1994). Mangrove leaf tissues from the various sites showed average  $\delta^{13}$ C values between -31.2 and -26.8‰. Consistent with 5 our expectations, "Ceriops tagal" and "Avicennia marina" in the mid- and high-intertidal sites were most enriched (-26.8±0.5‰ and -27.1±0.8‰, respectively, n=4). Sediment TOC values ranged between 0.3 and 7.0% (1.81±1.94%, n=12) in the seagrass sites, and between 0.6 and 14.6% (5.59 $\pm$ 4.49%, n=40) in the mangrove sites. The highest TOC values for seagrass sites (3.8 and 7.0%) were recorded in Kinondo creek. a seagrass-covered tidal creek which dissects the northern part of the mangrove forest. TOC/TN values were on average lower in the seagrass sites (8.3-19.9) than in the mangrove sites (12.4-22.8), see Fig. 2. No consistent depthwise trends could be detected in the TOC or TOC/TN data.  $\delta^{13}$ C values for sediment organic matter in the mangrove sites were fairly homogenous, ranging between -26.5 and -24.3‰ 15 for the landward sites and between -24.9 and -22.1% for the seaward "Sonneratia" site. Depthwise, there was on average a slight depletion towards deeper sections, with an average difference of -0.67±0.91‰ between the surface layer (0-1 cm) and the deepest section considered (4-10 cm).

- <sup>20</sup> The  $\delta^{13}$ C of selected bacterial PLFA show a wide range of values.  $\delta^{13}$ C of the often used iso- and anteiso-branched i+a15:0 (combined in view of the availability of data on the degree of fractionation between the substrate and PLFA, i.e. -5.6±1.8‰, Boschker et al., 1999) range from -35.6 to -26.1‰ in the mangrove cores, and between -31.5 and -21.1‰ in the seagrass sediments. There is a clear overall covariation between  $\delta^{13}$ C of the often
- $^{25}$   $\delta^{13}$ C values of TOC and those of most bacterial PLFA (e.g. Fig. 3 for i+a15:0). Depthwise, there is a significant (evaluated with a two-tailed paired t-test, p<0.05) gradual decrease in PLFA- $\delta^{13}$ C (e.g. Fig. 4 for i+a15:0 and 16:0) which typically aver-

## BGD

1, 311-333, 2004

#### Carbon sources supporting benthic mineralization



ages  $\sim 4\%$  between the surface sediment (0–1 cm) and the 4–10 cm section.

#### 4. Discussion

#### 4.1. Composition of mangrove and seagrass sediments

The  $\delta^{13}$ C signatures of mangrove sediment TOC did not vary much over the different sites sampled, typically ranging between -26.5 and -24.3‰, except in the seaward "Sonneratia" sediments where distinctly more enriched values were found (-24.9 to -22.1‰, see Fig. 2). Considering the proximity of the "Sonneratia" site to the seagrass beds and the observation that seagrass fragments were common in the mangroves here, it is likely that imported seagrass contributed significantly to the TOC pool in this area. In the more upstream mangrove sediments,  $\delta^{13}$ C values are typically 10  $\sim$ 2‰ more enriched than mangrove leaf biomass – a commonly observed offset between aboveground vegetation and soil/sediments (e.g. see Ehleringer et al., 2000). These values, coinciding with relatively high TOC/TN ratios (16.7±2.0) suggest that decomposed mangrove material makes up most of the sediment TOC (Bouillon et al., 2003). Neither TOC or TOC/TN ratios showed consistent or significant depthwise vari-15 ations (data not shown) – in contrast,  $\delta^{13}$ C values decreased slightly but significantly  $(-0.7\pm0.9\%)$  between the surface layer and the 4–10 cm section, Fig. 3A).

Seagrass  $\delta^{13}$ C signatures were highly variable, consistent with earlier data in this area (Hemminga et al., 1994), and this variability is thought to be caused by the large variations in  $\delta^{13}$ C of dissolved inorganic carbon (DIC) in the bay (e.g. in Kinondo creek and the seagrass beds in the bay,  $\delta^{13}C_{\text{DIC}}$  ranged between -8.4 and +1.7% during the sampling period, own unpublished data). The  $\delta^{13}$ C of seagrass sediment TOC was overall not well correlated with seagrass  $\delta^{13}$ C values (R<sup>2</sup>=0.55, figure not shown). As a first approximation and using mangroves (-28.7±1.7%, n=36) and seagrasses (site-specific  $\delta^{13}$ C) as sole end-members, we calculate that exported mangrove carbon comprises 21-70% of the sediment organic C pool in the seagrass sediments.

BGD 1, 311-333, 2004 **Carbon sources** supporting benthic mineralization S. Bouillon et al. **Title Page** Abstract Introduction References Conclusions **Figures** Tables Back Close Full Screen / Esc

Print Version

Interactive Discussion

© EGU 2004

This simple calculation does not take into account possible phytoplankton inputs, but since POC/Chl-a ratios in the bay area during the sampling period were high (764±259, n=30, S. Bouillon and A. V. Borges, unpublished data) we can assume that phytoplankton makes up only a very small part of the particulate C pool. If phytoplankton inputs would be important, inclusion of this source into our calculations would not be straightforward in view of the expected variability in their  $\delta^{13}$ C (based on the observed  $\delta^{13}$ C<sub>DIC</sub> trends, see above).

#### 4.2. PLFA biomarker profiles

5

Although an in-depth analysis of the PLFA concentration profiles is beyond the scope
of this manuscript, it is worth mentioning a few marked trends in the biomarker data for certain functional groups. First, there was a significant depthwise increase in the relative abundance of PLFA typically considered as markers for sulfate-reducing (SR) bacteria (10Me16:0+i17:0, see Fig. 5A). Such a trend can be expected in view of the anoxic conditions required for sulfate reduction – although it is now acknowledged
that sulfate reduction may also occur under oxic conditions (Canfield and Des Marais, 1991). Secondly, the relative abundance of these SR markers was significantly lower in the seagrass sites when compared to mangrove sediments (Fig. 5A) – suggesting that sulfate reduction is a much less important diagenetic pathway in seagass compared to mangrove sediments, at least in this particular setting. Another PLFA of interest and

- showing a similar depthwise increase in the mangrove cores (Fig. 5B) is cy19:0 which we reported earlier to occur in relatively high abundances in mangrove sediments from India and Sri Lanka (Bouillon et al., 2004). Cy19:0 comprised up to 14.8% of the total PLFA pool in the mangrove sediments and was well correlated with the relative abundance of the SR markers 10Me16:0 (Fig. 5C) and i17:0 (figure not shown). Again,
- cy19:0 was distinctly less abundant in the seagrass sediments. Although these correlations make it tempting to suggest that cy19:0 is a potential marker for SR, this PLFA can also be abundant in terrestrial soils (e.g. Burke et al., 2003) and is therefore not restricted to sulfate reducers.



#### 4.3. Carbon substrates for sedimentary bacteria

The  $\delta^{13}C_{PLFA}$  data from the mangrove sediment cores show a markedly higher variability than the  $\delta^{13}C_{TOC}$  data (Fig. 3). A significant part of this variability is related to depthwise trends, where in comparison to the small depthwise decrease in  $\delta^{13}C_{TOC}$ (approximately -0.7%), the PLFA  $\delta^{13}$ C values show a much more pronounced de-5 crease, typically reaching  $\sim -4\%$  between the surface layer and the 4-10 cm section (exemplified for i+a15:0 and 16:0 in Fig. 4A, B). These patterns are quite similar to those we described earlier in mangrove sediments from India and Sri Lanka (Bouillon et al., 2004), although the depthwise decrease in  $\delta^{13}C_{i+a15:0}$  was on average less pronounced (averaging  $-1.8\pm1.9\%$ , n=8, between the 0–1 and 4–10 cm layer) in the 10 previous dataset. Assuming that the degree of fractionation for i+a15:0 is not markedly different under oxic and anoxic conditions (see Boschker et al., 1999), such a depthwise trend in  $\delta^{13}C_{i+a15:0}$  could be the results of a selective use of  ${}^{13}C$ -enriched C sources in the surface layer(s). Microphytobenthos, with  $\delta^{13}$ C values ranging typically between -24 and -14‰ (e.g. Bouillon et al., 2002; Connolly, 2003), and imported 15 seagrass-derived material ( $\delta^{13}$ C in this system ranging between –19.7 and –10.7‰, Hemminga et al., 1994 and this study) are both potential candidates. However, field experiments using <sup>13</sup>C-spiked bicarbonate to label benthic primary producers in the seaward "Sonneratia" site have shown a rapid transfer of microphytobenthos C into certain bacterial PLFA in the surface layers (S. Bouillon, unpublished data), which is 20 one argument to favor the former as a selectively used substrate - in particular considering the more labile nature of this source. However, in view of the limited number of data on isotopic fractionation between the source C and bacterial PLFA under oxic and anoxic conditions, it must be stressed that such differences may exist and may partially be responsible for the observed depthwise trend in PLFA  $\delta^{13}$ C. 25

 $\delta^{13}$ C values of i+a15:0 in the seagrass sediments correlated fairly well with sediment  $\delta^{13}$ C<sub>TOC</sub> (Figs. 3, 6A), their relationship with seagrass  $\delta^{13}$ C was more scattered (Fig. 6B). If we assume a fractionation of  $-5.6 \pm 1.8\%$  between the substrate and

## BGD 1, 311-333, 2004 **Carbon sources** supporting benthic mineralization S. Bouillon et al. **Title Page** Abstract Introduction References Conclusions Figures Tables Back Close Full Screen / Esc Print Version Interactive Discussion © EGU 2004

i+a15:0 (as determined experimentally by Boschker et al., 1999), it is clear that in general, bacterial communities rely on the available bulk sediment organic C rather than depending only on local seagrass material (Figs. 6A, B) – for the latter, none of our data fall within the range expected when seagrasses would be the sole C source. As our elemental and  $\delta^{13}$ C data indicate a large contribution of mangrove-derived C to the seagrass bed sediments (roughly estimated at 21–70% of the sediment TOC pool, see above), this implies that a significant part of benthic mineralization in the seagrass beds is sustained by allochtonous carbon trapped in the seagrass beds. Taking the same two potential sources as end members (i.e. the average values for mangroves and the site-specific  $\delta^{13}$ C value for pooled seagrass leaves), we would calculate that seagrass material sustains 26–84% of benthic mineralization, and this contribution correlates well with the estimated contribution of seagrass C to the TOC pool (R<sup>2</sup>=0.60, p<0.05, slope not significantly different from 1).

A comparison of the PLFA isotope data gathered in this study and available literature data (Boschker et al., 2000; Holmer et al., 2001, Jones et al., 2003) on seagrass 15 systems is presented in Figs. 6A and 6B. These data clearly demonstrate that in many cases, a close link between seagrasses and bacterial communities is not present. Several hypotheses have have been proposed to explain the absence or presence a tight link between bacteria and seagrassess: (i) the degree of coupling between seagrasses and benthic bacterial communities relies on the relative importance of seagrass and 20 other sources to the sediment TOC pool (as suggested in Jones et al., 2003). Although the  $\delta^{13}C_{PIFA}$  data generally agree better with a dominant reliance on sediment TOC than to local seagrasses (Figs. 6A, B), this hypothesis does not fit with the data in Holmer et al. (2001), and Holmer et al. (2004). (ii) Holmer et al. (2001), who provided the first data from the tropics, suggested that there could be a distinct difference 25 between tropical and temperate systems, the former being characterized by generally lower TOC concentrations and hence, a larger relience on local seagrass material. However, since their data contrast with this study, such a hypothesis is equally insuffi-

## BGD 1, 311-333, 2004 **Carbon sources** supporting benthic mineralization S. Bouillon et al. **Title Page** Abstract Introduction References Conclusions Figures Tables Back Close

Full Screen / Esc

Print Version

Interactive Discussion

© EGU 2004

cient. The fact that other driving factors must be considered is confirmed in the recent

study of Holmer et al. (2004) on different Mediterranean seagrass meadows, where bacteria were found to obtain the bulk of their C requirements from seagrasses in pristine sites, but other sources (in particular, sestonic material) contributed significantly in anthropogenically impacted sites. Their calculations indicated that the relative contri-

- <sup>5</sup> bution of seagrasses to bacterial communities was typically higher than the contribution of seagrass C to the sediment TOC pool. (iii) Lastly, it has been suggested that various seagrass species may exhibit a different degree of root exudation, with some studies indicating high release rates of organic carbon from roots and others finding no evidence for root exudation (see Holmer et al., 2001 for a discussion). <sup>13</sup>C-tracer experiments
- analogous to those presented in Boschker et al. (2000) with different seagrass species could provide interesting data to verify the extent to which this influences the degree of relience on seagrass C.

In conclusion, even though we are far from understanding the reasons for the observed patterns in the link between seagrasses, external C inputs, and the correspond-

<sup>15</sup> ing sources for bacterial communities (Figs. 6A, B), it is clear that large site-specific differences exist in the degree to which bacterial communities rely on seagrass C, and this dependency is not explained merely by the relative contribution of seagrass an other C sources to the sediment.

A compilation of seagrass and sediment  $\delta^{13}$ C data (Fig. 7, see also Kennedy et al., 2004) indicates that in a majority of sites,  $\delta^{13}C_{TOC}$  in seagrass beds is significantly lower than that of the dominant seagrass vegetation, indicating that other C sources usually contribute substantially to the sediment TOC pool. This pattern, and evidence from  $\delta^{13}$ C-PLFA data that, where present, these other C inputs may (but, not always do) contribute significantly to benthic mineralization, have important implications for the

interpretation of mineralization rates measured in seagrass systems. Current compilations on the relative importance of mineralization as a fate of seagrass production have been obtained in three ways (see Duarte and Cebrián, 1996): (i) direct cited estimates from mass loss in decomposition experiments or O<sub>2</sub> consumption during incubation experiments, (ii) data from community respiration rates, subsequently corrected for au-

## BGD 1, 311-333, 2004 **Carbon sources** supporting benthic mineralization S. Bouillon et al. **Title Page** Abstract Introduction References Conclusions Figures Tables Back Close

Full Screen / Esc

Print Version

Interactive Discussion

© EGU 2004

totrophic respiration, and (iii) estimates based on a combination of production rates of detritus and average decomposition rates. A compilation of such data suggests that mineralization accounts for 50.3±2.0% of the overall seagrass production (Duarte and Cebrián, 1996). However, taking into account that part of the direct estimates (i.e.
 those obtained using O<sub>2</sub> consumption), as well as the corrected community respiration data, inherently relate to the total C pool subject to mineralization, i.e. both seagrasses and external C inputs, the current estimates are partially biased and should therefore

and external C inputs- the current estimates are partially biased and should therefore represent an overestimate of the role of in situ mineralization as a fate for seagrass production. This stresses the importance of source characterization when integrating
 community metabolism data into carbon budgets for particular primary producers. In our case, our approximate calculations suggest that the use of measured benthic mineralization rates without source characterization would overestimate the importance of

in situ degradation to the overall fate of seagrass C by 15–74%.

Acknowledgements. Funding for is work was provided by the Fonds voor Wetenschappelijk Onderzoek (FWO-Vlaanderen, contract G.0118.02). S. B. and T. M. are postdoctoral fellows with the FWO-Vlaanderen. We are grateful to I. De Mesel and A. V. Borges for their help during sample collection, and to J. G. Kairo and J. Bosire for their excellent help in organising the logistics during fieldwork. H. T. S. Boschker and M. Holmer kindly provided their raw data on sediment, seagrass and PLFA stable isotope ratios, and H. Kennedy provided some additional literature data on seagrass and sediment  $\delta^{13}$ C. We are grateful to D. Gillikin for a critical reading

literature data on seagrass and sediment  $\delta$  <sup>10</sup>C. We are grateful to D. Gillikin for a critical reading of the manuscript.

#### References

25

- Boschker, H. T. S., de Brouwer, J. F. C., and Cappenberg, T.E.: The contribution of macrophytederived organic matter to microbial biomass in salt-marsh sediments: stable carbon isotope analysis of microbial biomarkers, Limnol. Oceanogr., 44, 309–319, 1999.
- Boschker, H. T. S., Wielemaker, A., Schaub, B. E. M., and Holmer, M.: Limited coupling of macrophyte production and bacterial carbon cycling in the sediments of "Zostera" spp. meadows, Mar. Ecol. Prog. Ser., 203, 181–189, 2000.



1, 311–333, 2004

#### Carbon sources supporting benthic mineralization



Bouillon, S., Dahdouh-Guebas, F., Rao, A. V. V. S., Koedam, N., and Dehairs, F.: Sources of organic carbon in mangrove sediments: variability and some, possible implications for ecosystem functioning, Hydrobiologia, 495, 33–39, 2003.

Bouillon, S., Koedam, N., Raman, A. V., and Dehairs, F.: Primary producers sustaining macroinvertebrate consumers in intertidal mangrove forests, Oecologia, 130, 441–448, 2002.

 invertebrate consumers in intertidal mangrove forests, Oecologia, 130, 441–448, 2002.
 Bouillon, S., Moens, T., Koedam, N., Dahdouh-Guebas, F., Baeyens, W., and Dehairs, F.: Interecosystem variability in the origin of carbon substrates for bacterial communities in mangrove sediments, FEMS Microbiol. Ecol., 49, 171–179, 2004.

Burke, R. A., Molina, M., Cox, J. E., Osher, L. J., and Piccolo, M. C.: Stable carbon isotope ratio

and composition of microbial fatty acids in tropical soils, J. Environm. Qual., 32, 198–206, 2003.

Canfield, D. E. and Des Marais, D. J.: Aerobic sulfate reduction in microbial mats, Science, 251, 1471–1473, 1991.

Cebrián, J.: Variability and control of carbon consumption, export, and accumulation in marine communities, Limnol. Oceanogr., 47, 11–22, 2002.

Connolly, R. M.: Differences in trophodynamics of commercially important fish between artificial waterways and natural coastal wetlands, Estuar. Coast Shelf Sci., 58, 929–936, 2003.

15

30

Coppejans, E., Beeckman, H., and De Wit, M.: The seagrass and associated macroalgal vegetation of Gazi bay (Kenya), Hydrobiologia, 247, 59–75, 1992.

- <sup>20</sup> Dauby, P.: The stable carbon isotope ratios in benthic food webs of the Gulf of Calvi, Corsica, Continental Shelf Res., 9, 181–195, 1989.
  - Dauby, P., Khomsi, A., and Bouquegneau, J. M.: Trophic relationships within intertidal communities of the Brittany coast: a stable carbon isotope analysis, J. Coastal Res., 14, 1202–1212, 1998.
- Duarte, C. M. and Cebrián, J.: The fate of marine autotrophic production, Limnol. Oceanogr., 41, 1758–1766, 1996.
  - Ehleringer, J. R., Buchmann, N., and Flanagan, L. B.: Carbon isotope ratios in belowground carbon cycle processes, Ecol. Appl., 10, 412–422, 2000.

Fry, B.: 13C/12C ratios and the trophic importance of algae in Florida "Syringodium liforme" seagrass meadows, Mar. Biol., 79, 11–19, 1984.

Fry, B., Lutes, R., Northam, M., and Parker, P. L.: A 13C/12C comparison of food webs in a Caribbean seagrass meadow and coral reefs, Aquat. Bot., 14, 389–398, 1982.

Fry, B., Scalan, R. S., and Parker, P. L.: Stable carbon isotope evidence for two sources of

BC	GD	
1, 311–333, 2004		
Carbon sources supporting benthic mineralization		
S. Bouillon et al.		
Title Page		
Abstract	Introduction	
Conclusions	References	
Tables	Figures	
I	►I	
•	•	
Back	Close	
Full Screen / Esc		
Print Version		
Interactive Discussion		
© EGU 2004		

organic matter in coastal sediments: seagrass and plankton, Geochim Cosmochim Acta, 41, 1875–1877, 1977.

- Fry, B., Scalan, R. S., and Parker, P. L.: 13C/12C ratios in marine food webs of the Torres Strait, Queensland, Austr. J. Mar. Freshwater Res., 34, 707–715, 1983.
- Gacia, E., Duarte, C. M., and Middelburg, J. J.: Carbon and nutrient deposition in a Mediterranean seagrass ("Posidonia oceanica") meadow, Limnol. Oceanogr., 47, 23–32, 2002. Gattuso, J. P., Frankignoulle, M., and Wollast, R.: Carbon and carbonate metabolism in coastal

aquatic ecosystems, Annu. Rev. Ecol. Syst., 29, 405-434, 1998.

20

Harrigan, P., Zieman, J. C., and Macko, S. A.: The base of nutritional support for the grey snap-

- <sup>10</sup> per ("Lutjanus griseus"): an evaluation based on a combined stomach content and stable isotope analysis, Bull. Mar. Sci., 44, 65–77, 1989.
  - Hemminga, M. A., Slim, F. J., Kazungu, J., Ganssen, G. M., Nieuwenhuize, J., and Kruyt, N.
     M.: Carbon outwelling from a mangrove forest with adjacent seagrass beds and coral reefs (Gazi bay, Kenya), Mar. Ecol. Prog. Ser., 106, 291–301, 1994.
- Hemminga, M. A., Gwada, P., Slim, F. J., de Koeyer, P., and Kazungu, J.: Leaf production and nutrient contents of the seagrass "Thalassodendron ciliatum" in the proximity of a mangrove forest (Gazi Bay, Kenya), Aquat. Bot., 50, 159–170, 1995.
  - Holmer, M., Andersen, F. O., Nielsen, S. L., and Boschker, H. T. S.: The importance of mineralization based on sulfate reduction for nutrient regeneration in tropical seagrass sediments, Aquat. Bot., 71, 1–17, 2001.
  - Holmer, M., Duarte, C. M., Boschker, H. T. S., and Barrón, C.: Carbon cycling and bacterial carbon sources in pristine and impacted Mediterranean seagrass sediments, Aquat. Microb. Ecol., in press, 2004.

Jones, W. B., Cifuentes, L. A., and Kaldy, J. E.: Stable carbon isotope evidence for coupling

- <sup>25</sup> between sedimentary bacteria and seagrasses in a sub-tropical lagoon, Mar. Ecol. Prog. Ser., 255, 15–25, 2003.
  - Kennedy, H., Gacia, E., Kennedy, D. P., Papadimitriou, S., and Duarte, C. M.: Organic carbon sources to SE Asian coastal sediments, Estuar. Coast. Shelf. Sci., 60, 59–68, 2004.

Kennedy, H., Richardson, C., and Duarte, C. M.: Diet and association of "Pontonia pinnophylax"

- <sup>30</sup> occurring in "Pinna nobilis": insights from stable isotope analysis, J. Mar. Biol. Ass. UK., 81, 177–178, 2001.
  - Kharlamenko, V. I., Kiyashko, S. I., Imbs, A. B., and Vyskkvartzev, D. I.: Identification of food sources of invertebrates from the seagrass "Zostera marina" community using carbon and

BGD		
1, 311–333, 2004		
Carbon sources supporting benthic mineralization S. Bouillon et al.		
Title Page		
Abstract	Introduction	
Conclusions	References	
Tables	Figures	
14	۲I	
•	•	
Back	Close	
Full Screen / Esc		

Print Version

Interactive Discussion

© EGU 2004

sulfur stable isotope ratios and fatty acid analyses, Mar. Ecol. Prog. Ser., 220, 103-117, 2001.

Kieckbusch, D. K., Koch, M. S., Serafy, J. E., and Anderson, W. T.: Trophic linkages among primary producers and consumers in fringing mangroves of subtropical lagoons, Bull. Mar.

#### <sup>5</sup> Sci., 74, 271–285, 2004.

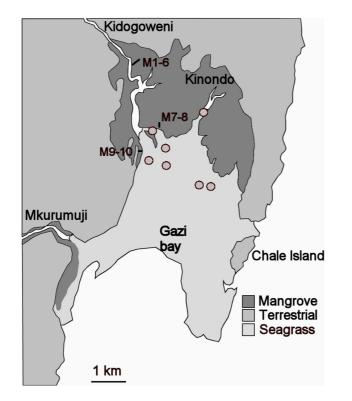
- Kitheka, J. U.: Coastal tidally-driven circulation and the role of water exchange in the linkage between tropical coastal ecosystems, Estuar. Coast Shelf Sci., 45, 177–187, 1997.
- Ludwig, W., Probst, J. L., and Kempe, S.: Predicting the oceanic input of organic carbon by continental erosion, Glob. Biogeochem. Cyc., 10, 23–41, 1996.
- <sup>10</sup> Ochieng, C. A., and Erftemeijer, P. L. A.: Phenology, litterfall and nutrient resorption in "Avicennia marina" (Forssk.) Vierh in Gazi Bay, Kenya, Trees, 16, 167–171, 2002.
  - Slim, F. J., Hemminga, M. A., Cocheret de la Morinière, E., and van der Velde, G.: Tidal exchange of macrolitter between a mangrove forest and adjacent seagrass beds (Gazi Bay, Kenya), Neth. J. Aquat. Ecol., 30, 119–128, 1996a.
- <sup>15</sup> Slim, F. J., Gwada, P. M., Kodjo, M., and Hemminga, M. A.: Biomass and litterfall of "Ceriops tagal" and "Rhizophora mucronata" in the mangrove forest of Gazi Bay, Kenya, Mar. Freshwater Res., 47, 999–1007, 1996b.
  - Vizzini, S., Sara, G., Michener, R. H., and Mazzola, A.: The role and contribution of the seagrass "Posidonia oceanica" (L.) Delille organic matter for secondary consumers as revealed
- by carbon and nitrogen stable isotope analysis, Acta Oecol., 23, 277–285, 2002. Vizzini, S. and Mazzola, A.: The trophic structure of the pipefish community (Pisces: Syngnathidae) from a western Mediterranean seagrass meadow based on stable isotope analysis, Estuaries, 27, 325–333, 2004.

BGD
-----

1, 311–333, 2004

#### Carbon sources supporting benthic mineralization

Title Page		
Abstract	Introduction	
Conclusions	References	
Tables	Figures	
14	ÞI	
•	•	
Back	Close	
Full Screen / Esc		
Print Version		
Interactive Discussion		
© EGU 2004		



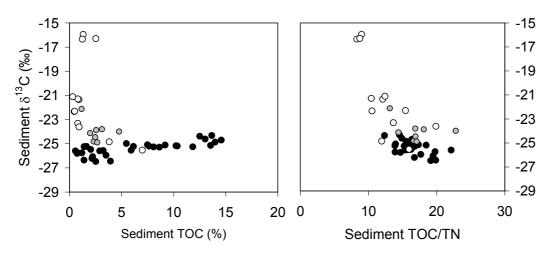
1, 311–333, 2004

Carbon sources supporting benthic mineralization

S. Bouillon et al.



**Fig. 1.** Location of the study area and sampling sites. Short lines show the transects where mangrove cores (indicated as M1 to M10) were taken, seagrass sampling sites are shown as grey circles. See legend for the delineation of the mangrove and seagrass habitats.



**Fig. 2. (A)** Sediment organic carbon content (as % dry weight) versus the carbon isotope composition of sedimentary organic carbon, and **(B)** Sediment TOC/TN ratios versus the carbon isotope composition of sedimentary organic carbon. Open symbols: data from seagrass sediments; grey symbols: data from mangrove sediments in the seaward Sonneratia site; black symbols: data from the more inland mangrove sites.

1, 311-333, 2004

#### Carbon sources supporting benthic mineralization

Title Page		
Abstract	Introduction	
Conclusions	References	
Tables	Figures	
14	ÞI	
•	•	
Back	Close	
Full Screen / Esc		
Print Version		
Interactive Discussion		
© EGU 2004		

1, 311–333, 2004

#### Carbon sources supporting benthic mineralization

S. Bouillon et al.



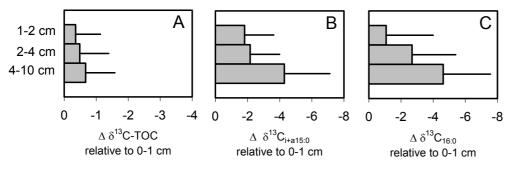
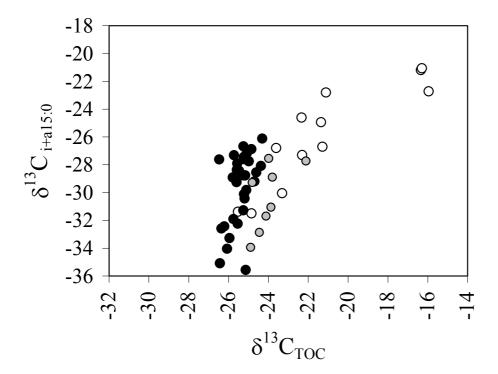


Fig. 3.  $\delta^{13}$ C of sediment organic carbon versus  $\delta^{13}$ C of i+a15:0. Symbols as in Fig. 2.





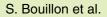
**Fig. 4.** Average difference in  $\delta^{13}$ C signatures of **(A)** total sediment organic carbon, **(B)** i+a15:0, and **(C)** 16:0 between the surface section (0–1 cm) and depth sections from all mangrove cores. Error bars indicate 1 s.d. Note the different scales of the X-axis between panel A and panel B and C.

© EGU 2004

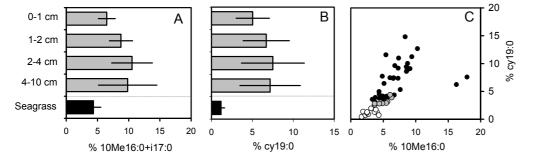
1, 311–333, 2004

1, 311–333, 2004

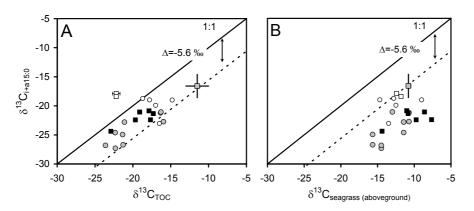
#### Carbon sources supporting benthic mineralization







**Fig. 5.** Distribution of the % abundance of **(A)** 10Me16:0+i17:0, and **(B)** cy19:0 in different depth sections of mangrove cores and in seagrass sediments, and **(C)** the relative abundance of cy19:0 versus the relative abundance of the sulfate reducer marker 10Me16:0. In panel A and B, average  $\pm 1$  s.d. are shown. In panel C, figures are as in Fig. 2.



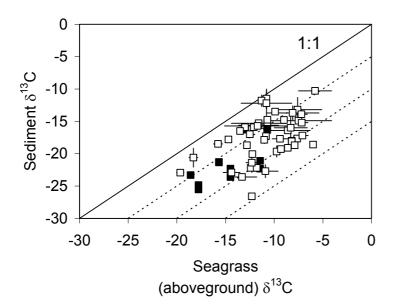
**Fig. 6.**  $\delta^{13}$ C values of i+a15:0 versus **(A)**  $\delta^{13}$ C of bulk sediment organic carbon, and **(B)**  $\delta^{13}$ C of (aboveground) seagrass tissues. Grey circles: data from this study; open squares: data from Holmer et al. (2001); black squares: data from Boschker et al. (2000), grey square: data from Jones et al. (2003), and open circles: data from Holmer et al. (2004). The full line represents the 1:1 line, the dotted line uses the average fractionation value determined by Boschker et al. (1999), i.e.  $-5.6 \pm 1.8\%$ , to indicate where  $\delta^{13}C_{i+a15:0}$  is expected when the substrate on the X-axis is the sole C source. Data available on request.

## BGD

1, 311-333, 2004

#### Carbon sources supporting benthic mineralization

Title Page		
Abstract	Introduction	
Conclusions	References	
Tables	Figures	
14	ÞI	
•	•	
Back	Close	
Full Screen / Esc		
Print Version		
Interactive Discussion		
© EGU 2004		



**Fig. 7.** Compilation of data from this study (black symbols, n=12) and literature data (open symbols, n=47) on seagrass (aboveground)  $\delta^{13}$ C and corresponding sediment  $\delta^{13}$ C data. The 1:1 line shows the expected sediment  $\delta^{13}$ C in case seagrasses were the only contributors to the sediment TOC pool. Other isolines represent an offset of -5%, -10%, and -15%, respectively. Error bars indicate 1 s.d. Literature data sources: Boschker et al. (2000), Dauby (1989), Dauby et al. (1998), Fry (1984), Fry et al. (1977, 1982, 1983), Gacia et al. (2002), Harrigan et al. (1989), Holmer et al. (2001), Holmer et al. (2004), Jones et al. (2003), Kennedy et al. (2001), Kennedy et al. (2004), Kharlamenko et al. (2001), Kieckbusch et al. (2004), Vizzini et al. (2002), and Vizzini and Mazzola (2004). Note: (i) the data presented in Harrigan et al. (1989) and Kieckbusch et al. (2004), an average  $\delta^{13}$ C was taken for three co-occurring seagrass species; (ii) in the Kharlamenko et al. (2001) dataset, seagrass  $\delta^{13}$ C values for green, brown and dead leaves were averaged; (iii) sediment  $\delta^{13}$ C values for Dauby et al. (1998) refer to the "aerobic zone" data only, and (iv) data from Vizzini and Mazzola (2004) represent an average value for data from four different seasons. Data available on request.

## **Carbon sources** supporting benthic mineralization S. Bouillon et al. **Title Page** Abstract Introduction Conclusions References **Figures** Tables Back Close Full Screen / Esc **Print Version** Interactive Discussion © EGU 2004

BGD

1, 311-333, 2004