

Adaptive optimal allocation in stratified sampling methods

Pierre Etoré, Benjamin Jourdain

▶ To cite this version:

Pierre Etoré, Benjamin Jourdain. Adaptive optimal allocation in stratified sampling methods. Methodology and Computing in Applied Probability, 2010, 12 (3), pp.335-360. 10.1007/s11009-008-9108-0. hal-00192540v2

HAL Id: hal-00192540 https://hal.science/hal-00192540v2

Submitted on 30 Nov 2007

HAL is a multi-disciplinary open access archive for the deposit and dissemination of scientific research documents, whether they are published or not. The documents may come from teaching and research institutions in France or abroad, or from public or private research centers.

L'archive ouverte pluridisciplinaire **HAL**, est destinée au dépôt et à la diffusion de documents scientifiques de niveau recherche, publiés ou non, émanant des établissements d'enseignement et de recherche français ou étrangers, des laboratoires publics ou privés.

Adaptive optimal allocation in stratified sampling methods

Pierre Etoré, Benjamin Jourdain[†] 30th November 2007

Abstract

In this paper, we propose a stratified sampling algorithm in which the random drawings made in the strata to compute the expectation of interest are also used to adaptively modify the proportion of further drawings in each stratum. These proportions converge to the optimal allocation in terms of variance reduction. And our stratified estimator is asymptotically normal with asymptotic variance equal to the minimal one. Numerical experiments confirm the efficiency of our algorithm.

Introduction

Let X be a \mathbb{R}^d -valued random variable and $f: \mathbb{R}^d \to \mathbb{R}$ a measurable function such that $\mathbb{E}(f^2(X)) < \infty$. We are interested in the computation of $c = \mathbb{E}(f(X))$ using a stratified sampling Monte-Carlo estimator. We suppose that $(A_i)_{1 \leq i \leq I}$ is a partition of \mathbb{R}^d into I strata such that $p_i = \mathbb{P}[X \in A_i]$ is known explicitely for $i \in \{1, \ldots, I\}$. Up to removing some strata, we assume from now on that p_i is positive for all $i \in \{1, \ldots, I\}$. The stratified Monte-Carlo estimator of c (see [G04] p.209-235 and the references therein for a presentation more detailed than the current introduction) is based on the equality $\mathbb{E}(f(X)) = \sum_{i=1}^{I} p_i \mathbb{E}(f(X_i))$ where X_i denotes a random variable distributed according to the conditional law of X given $X \in A_i$. Indeed, when the variables X_i are simulable, it is possible to estimate each expectation in the right-hand-side using N_i i.i.d drawings of X_i . Let $N = \sum_{i=1}^{I} N_i$ be the total number of drawings (in all the strata) and $q_i = N_i/N$ denote the proportion of drawings made in stratum i.

Then \hat{c} is defined by

$$\widehat{c} = \sum_{i=1}^{I} \frac{p_i}{N_i} \sum_{i=1}^{N_i} f(X_i^j) = \frac{1}{N} \sum_{i=1}^{I} \frac{p_i}{q_i} \sum_{i=1}^{q_i N} f(X_i^j),$$

where for each i the X_i^j 's, $1 \le j \le N_i$, are distributed as X_i , and all the X_i^j 's, for $1 \le i \le I$, $1 \le j \le N_i$ are drawn independently. This stratified

^{*}CERMICS, Université Paris Est, 6-8 avenue Blaise Pascal, Cité Descartes, Champs-sur-Marne, 77455 Marne la Vallée Cedex 2, e-mail : etore@cermics.enpc.fr, supported by the ANR project ADAP'MC

[†]project team Mathfi, CERMICS, Université Paris Est, 6-8 avenue Blaise Pascal, Cité Descartes, Champs-sur-Marne, 77455 Marne la Vallée Cedex 2, e-mail : jour-dain@cermics.enpc.fr

sampling estimator can be implemented for instance when X is distributed according to the Normal law on \mathbb{R}^d , $A_i = \{x \in \mathbb{R}^d : y_{i-1} < u'x \leq y_i\}$ where $-\infty = y_0 < y_1 < \ldots < y_{I-1} < y_I = +\infty$ and $u \in \mathbb{R}^d$ is such that |u| = 1. Indeed, then one has $p_i = N(y_i) - N(y_{i-1})$ with N(.) denoting the cumulative distribution function of the one dimensional normal law and it is easy to simulate according to the conditional law of X given $y_{i-1} < u'X \leq y_i$ (see section 3.2 for a numerical example in the context of options pricing). We have $\mathbb{E}(\widehat{c}) = c$ and

$$\mathbb{V}(\widehat{c}) = \sum_{i=1}^{I} \frac{p_i^2 \sigma_i^2}{N_i} = \frac{1}{N} \sum_{i=1}^{I} \frac{p_i^2 \sigma_i^2}{q_i} = \frac{1}{N} \sum_{i=1}^{I} \left(\frac{p_i \sigma_i}{q_i}\right)^2 q_i \ge \frac{1}{N} \left(\sum_{i=1}^{I} \frac{p_i \sigma_i}{q_i} q_i\right)^2, \quad (0.1)$$

where $\sigma_i^2 = \mathbb{V}(f(X_i)) = \mathbb{V}(f(X)|X \in A_i)$ for all $1 \le i \le I$.

During all the sequel we consider that

(H) $\sigma_i > 0$ for at least one index i.

The brute force Monte Carlo estimator of $\mathbb{E}f(X)$ is $\frac{1}{N}\sum_{j=1}^{N}f(X^{j})$, with the X^{j} 's i.i.d. drawings of X. Its variance is

$$\frac{1}{N} \left(\sum_{i=1}^{I} p_i(\sigma_i^2 + \mathbb{E}^2(f(X_i))) - \left(\sum_{i=1}^{I} p_i \mathbb{E}(f(X_i)) \right)^2 \right) \ge \frac{1}{N} \sum_{i=1}^{I} p_i \sigma_i^2.$$

For given strata the stratified estimator achieves variance reduction if the allocations N_i or equivalently the proportions q_i are properly chosen. For instance, for the so-called proportional allocation $q_i = p_i$, $\forall i$, the variance of the stratified estimator is equal to the previous lower bound of the variance of the brute force Monte Carlo estimator. For the choice

$$q_i = \frac{p_i \sigma_i}{\sum_{j=1}^I p_j \sigma_j} =: q_i^*, \quad \forall \, 1 \leq i \leq I,$$

the lower-bound in (0.1) is attained. We speak of optimal allocation. We then have

$$\mathbb{V}(\widehat{c}) = \frac{1}{N} \left(\sum_{i=1}^{I} p_i \sigma_i \right)^2 =: \frac{\sigma_*^2}{N},$$

and no choice of the q_i 's can achieve a smaller variance of \hat{c} .

In general when the conditional expectations $\mathbb{E}(f(X)|X\in A_i)=\mathbb{E}(f(X_i))$ are unknown, then so are the conditional variance σ_i^2 . Therefore optimal allocation of the drawings is not feasible at once. One can of course estimate the conditional variances and the optimal proportions by a first Monte Carlo algorithm and run a second Monte Carlo procedure with drawings independent from the first one to compute the stratified estimator corresponding to these estimated proportions. But, as suggested in [A04] in the different context of importance sampling methods, it is a pity not to use the drawings made in the first Monte Carlo procedure also for the final computation of the conditional expectations.

Instead of running two successive Monte Carlo procedures, we can think to get a first estimation of the σ_i 's, using the first drawings of the X_i 's made to

compute the stratified estimator. We could then estimate the optimal allocations before making further drawings allocated in the strata according to these estimated proportions. We can next get another estimation of the σ_i 's, compute again the allocations and so on. Our goal is thus to design and study such an adaptive stratified estimator. The estimator is described in Section 1. In particular, we propose a version of the algorithm such that at each step, the allocation of the new drawings in the strata is not simply proportional to the current estimation of the optimal proportions but chosen in order to minimize the variance of the stratified estimator at the end of the step. A Central Limit Theorem for this estimator is shown in Section 2. The asymptotic variance is equal to the optimal variance σ_*^2 and our estimator is asymptotically optimal. In Section 3, we confirm the efficiency of our algorithm by numerical experiments. We first deal with a toy example before considering the pricing of an arithmetic average Asian option in the Black-Scholes model.

Another stratified sampling algorithm in which the optimal proportions and the conditional expectations are estimated using the same drawings has been very recently proposed in [CGL07] for quantile estimation. More precisely, for a total number of drawings equal to N, the authors suggest to allocate the N^{γ} with $0 < \gamma < 1$ first ones proportionally to the probabilities of the strata and then use the estimation of the optimal proportions obtained from these first drawings to allocate the $N-N^{\gamma}$ remaining ones. Their stratified estimator is also asymptotically normal with asymptotic variance equal to the optimal one. In practice, N is finite and it is better to take advantage of all the drawings and not only the N^{γ} first ones to modify adaptively the allocation between the strata. Our algorithm works in this spirit.

1 The algorithm

The construction of the adaptive stratified estimator relies on steps at which we estimate the conditional variances and compute the allocations. We denote by N^k the total number of drawings made in all the strata up to the end of step k. By convention, we set $N_0 = 0$. In order to be able to make one drawing in each stratum at each step we assume that $N^k - N^{k-1} \ge I$ for all $k \ge 1$.

For all $1 \leq i \leq I$ we denote by N_i^k the number of drawings in stratum i till the end of step k with convention $N_i^0 = 0$. The increments $M_i^k = N_i^k - N_i^{k-1}$'s are computed at the beginning of step k using the information contained in the N^{k-1} first drawings.

STEP $k \geq 1$.

 $Computation\ of\ the\ empirical\ variances.$

If k > 1, for all 1 < i < I compute

$$\widehat{\sigma}_i^{k-1} = \sqrt{\frac{1}{N_i^{k-1}} \Big(\sum_{j=1}^{N_i^{k-1}} (f(X_i^j))^2 - \Big(\frac{1}{N_i^{k-1}} \sum_{j=1}^{N_i^{k-1}} f(X_i^j) \Big)^2 \Big)}.$$

If k = 1, set $\widehat{\sigma}_i^0 = 1$ for $1 \le i \le I$.

Computation of the allocations $M_i^k = N_i^k - N_i^{k-1}$.

We make at least one drawing in each stratum. This ensures the convergence of the estimator and of the $\hat{\sigma}_i^k$'s (see the proof of Proposition 1.1 below).

That is to say we have,

$$\forall 1 \le i \le I, \quad M_i^k = 1 + \tilde{m}_i^k, \quad \text{with} \quad \tilde{m}_i^k \in \mathbb{N}, \tag{1.1}$$

and we now seek the \tilde{m}_i^k 's. We have $\sum_{i=1}^I \tilde{m}_i^k = N^k - N^{k-1} - I$, and possibly $\tilde{m}_i^k = 0$ for some indexes.

We present two possible ways to compute the \tilde{m}_i^k 's.

a) We know that the optimal proportion of total drawings in stratum i for the stratified estimator is $q_i^* = \frac{p_i \sigma_i}{\sum_{j=1}^{I} p_j \sigma_j}$, so we may want to choose the vector $(\tilde{m}_1^k,\ldots,\tilde{m}_I^k)\in\mathbb{N}^I$ close to $(m_1^k,\ldots,m_I^k)\in\mathbb{R}_+^I$ defined by

$$m_i^k = \frac{p_i \widehat{\sigma}_i^{k-1}}{\sum_{j=1}^I p_j \widehat{\sigma}_j^{k-1}} (N^k - N^{k-1} - I) \text{ for } 1 \le i \le I.$$

This can be achieved by setting

$$\tilde{m}_{i}^{k} = \lfloor m_{1}^{k} + \ldots + m_{i}^{k} \rfloor - \lfloor m_{1}^{k} + \ldots + m_{i-1}^{k} \rfloor,$$

with the convention that the second term is zero for i=1. This systematic sampling procedure ensures that $\sum_{i=1}^{I} \tilde{m}_i^k = N^k - N^{k-1} - I$ and $m_i^k - 1 < \tilde{m}_i^k < m_i^k + 1$ for all $1 \le i \le I$. In case $\hat{\sigma}_i^{k-1} = 0$ for all $1 \le i \le I$, the above definition of m_i^k does not make sense and we set $m_i^k = p_i(N^k - N^{k-1} - I)$ for $1 \leq i \leq I$ before applying the systematic sampling procedure. Note that thanks to (H) and the convergence of the $\hat{\sigma}_i^k$ (see Proposition 1.1 below), this asymptotically will never be the case.

b) In case $\hat{\sigma}_i^{k-1} = 0$ for all $1 \leq i \leq I$, we do as before. Otherwise, we may think to the expression of the variance of the stratified estimator with allocation N_i for all i, which is given by (0.1), and find $(m_1^k, \ldots, m_I^k) \in \mathbb{R}_+^I$ that minimizes

$$\sum_{i=1}^{I} \frac{p_i^2(\widehat{\sigma}_i^{k-1})^2}{N_i^{k-1} + 1 + m_i^k},$$

under the constraint $\sum_{i=1}^{I} m_i^k = N^k - N^{k-1} - I$. This can be done in the following manner (see in the Appendix Proposi-

tion 4.1):

For the indexes i such that $\hat{\sigma}_i^{k-1} = 0$, we set $m_i^k = 0$. We denote I^k the number of indexes such that $\hat{\sigma}_i^{k-1} > 0$. We renumber the corresponding strata from 1 to I^k . We now find $(m_1^k,\ldots,m_{I^k}^k)\in\mathbb{R}_+^{I^k}$ that minimizes $\sum_{i=1}^{I^k}\frac{p_i^2(\hat{\sigma}_i^{k-1})^2}{N_i^{k-1}+1+m_i^k}$, under the constraint $\sum_{i=1}^{I^k}m_i^k=N^k-N^{k-1}-I$, by applying the three following points:

i) Compute the quantities $\frac{N_i^{k-1}+1}{p_i\hat{\sigma}_i^{k-1}}$ and sort them in decreasing order. Denote by $\frac{N_{(i)}^{k-1}+1}{p_{(i)}\widehat{\sigma}_{(i)}^{k-1}}$ the ordered quantities.

ii) For $i = 1, ..., I^k$ compute the quantities

$$\frac{N^k - N^{k-1} - I + \sum_{j=i+1}^{I^k} (N_{(j)}^{k-1} + 1)}{\sum_{j=i+1}^{I^k} p_{(j)} \widehat{\sigma}_{(j)}^{k-1}}.$$

Denote by i^* the last i such that

$$\frac{N_{(i)}^{k-1}+1}{p_{(i)}\widehat{\sigma}_{(i)}^{k-1}} \geq \frac{N^k-N^{k-1}-I+\sum_{j=i+1}^{I^k}(N_{(j)}^{k-1}+1)}{\sum_{j=i+1}^{I^k}p_{(j)}\widehat{\sigma}_{(j)}^{k-1}}.$$

If this inequality is false for all i, then by convention $i^* = 0$.

iii) Then for $i \leq i^*$ set $m_{(i)}^k = 0$ and for $i > i^*$,

$$m_{(i)}^k = p_{(i)}\widehat{\sigma}_{(i)}^{k-1}.\frac{N^k - N^{k-1} - I + \sum_{j=i^*+1}^{I^k} (N_{(j)}^{k-1} + 1)}{\sum_{j=i^*+1}^{I^k} p_{(j)}\widehat{\sigma}_{(j)}^{k-1}} - N_{(i)}^{k-1} - 1.$$

This quantity is non-negative according to the proof of Proposition 4.1.

We then build (m_1^k, \ldots, m_I^k) by reincluding the $I - I^k$ zero valued m_i^k 's and using the initial indexation. Finally we deduce $(\tilde{m}_1^k, \ldots, \tilde{m}_I^k) \in \mathbb{N}^I$ by the systematic sampling procedure described in a).

Drawings of the X_i 's. Draw M_i^k i.i.d. realizations of X_i in each stratum i and set $N_i^k = N_i^{k-1} + M_i^k$.

Computation of the estimator

Compute

$$\hat{c}^k := \sum_{i=1}^I \frac{p_i}{N_i^k} \sum_{j=1}^{N_i^k} f(X_i^j). \tag{1.2}$$

Square integrability of f(X) is not necessary in order to ensure that the estimator \hat{c}^k is strongly consistent. Indeed thanks to (1.1), we have $N_i^k \to \infty$ as $k \to \infty$ and the strong law of large numbers ensures the following Proposition.

Proposition 1.1 If $\mathbb{E}|f(X)| < +\infty$, then

$$\widehat{c}^k \xrightarrow[k \to \infty]{} c$$
 a.s..

If moreover, $\mathbb{E}(f^2(X)) < +\infty$, then a.s.,

$$\forall 1 \leq i \leq I, \ \widehat{\sigma}_i^k \xrightarrow[k \to \infty]{} \sigma_i \quad and \quad \sum_{i=1}^I p_i \widehat{\sigma}_i^k \xrightarrow[k \to \infty]{} \sigma_*.$$

2 Rate of convergence

In this section we prove the following result.

Theorem 2.1 Assume (H), $\mathbb{E}(f^2(X)) < +\infty$ and $k/N^k \to 0$ as $k \to \infty$. Then, using either procedure a) or procedure b) for the computation of allocations, one has

 $\sqrt{N^k}(\hat{c}^k-c) \xrightarrow[k\to\infty]{\text{inlaw}} \mathcal{N}(0,\sigma_*^2).$

With Proposition 1.1, one deduces that $\frac{\sqrt{N^k}}{\sum_{i=1}^I p_i \hat{\sigma}_i^k} (\hat{c}^k - c) \xrightarrow[k \to \infty]{\text{inlaw}} \mathcal{N}(0,1)$, which enables the easy construction of confidence intervals. The theorem is a direct consequence of the two following propositions.

Proposition 2.1 If $\mathbb{E}(f^2(X)) < +\infty$ and

$$\forall 1 \le i \le I, \quad \frac{N_i^k}{N^k} \xrightarrow[k \to \infty]{} q_i^* \text{ a.s.},$$
 (2.1)

then

$$\sqrt{N^k}(\hat{c}^k - c) \xrightarrow[k \to \infty]{\text{inlaw}} \mathcal{N}(0, \sigma_*^2).$$

Proposition 2.2 Under the assumptions of Theorem 2.1, using either procedure a) or procedure b) for the computation of allocations, (2.1) holds.

We prove Proposition 2.1 and 2.2 in the following subsections.

2.1 Proof of Proposition 2.1

The main tool of the proof of this proposition will be a CLT for martingales that we recall below.

Theorem 2.2 (Central Limit Theorem) Let $(\mu_n)_{n\in\mathbb{N}}$ be a square-integrable $(\mathcal{F}_n)_{n\in\mathbb{N}}$ -vector martingale. Suppose that for a deterministic sequence (γ_n) increasing to $+\infty$ we have,

i)

$$\frac{\langle \mu \rangle_n}{\gamma_n} \xrightarrow[n \to \infty]{\mathbb{P}} \Gamma.$$

ii) The Lindeberg condition is satisfied, i.e. for all $\varepsilon > 0$

$$\frac{1}{\gamma_n} \sum_{k=1}^n \mathbb{E} \Big[||\mu_k - \mu_{k-1}||^2 \mathbf{1}_{\{||\mu_k - \mu_{k-1}|| \ge \varepsilon \sqrt{\gamma_n}\}} |\mathcal{F}_{k-1} \Big] \xrightarrow[n \to \infty]{\mathbb{P}} 0.$$

Then

$$\frac{\mu_n}{\sqrt{\gamma_n}} \xrightarrow[n \to \infty]{\text{inlaw}} \mathcal{N}(0, \Gamma).$$

As we can write

$$\sqrt{N^k}(\hat{c}^k - c) = \begin{pmatrix} p_1 \frac{N^k}{N_1^k} \\ \vdots \\ p_I \frac{N^k}{N_I^k} \end{pmatrix} \cdot \frac{1}{\sqrt{N^k}} \begin{pmatrix} \sum_{j=1}^{N_1^k} (f(X_1^j) - \mathbb{E}f(X_1)) \\ \vdots \\ \sum_{j=1}^{N_I^k} (f(X_I^j) - \mathbb{E}f(X_I)) \end{pmatrix},$$

we could think to set $\mu_k := \left(\sum_{j=1}^{N_1^k} (f(X_1^j) - \mathbb{E}f(X_1)), \dots, \sum_{j=1}^{N_1^k} (f(X_I^j) - \mathbb{E}f(X_I))\right)'$ and try to use Theorem 2.2. Indeed if we define the filtration $(\mathcal{G}_k)_{k \in \mathbb{N}}$ by $\mathcal{G}_k = \sigma(\mathbf{1}_{j \leq N_i^k} X_i^j, 1 \leq i \leq I, 1 \leq j)$, it can be shown that (μ_k) is a (\mathcal{G}_k) -martingale. This is thanks to the fact that the N_i^k 's are \mathcal{G}_{k-1} -measurable. Then easy computations show that

$$\frac{1}{N^k} \langle \mu \rangle_k = \operatorname{diag} \left(\left(\frac{N_1^k}{N^k} \sigma_1^2, \dots, \frac{N_I^k}{N^k} \sigma_I^2 \right) \right)$$

where $diag(\mathbf{v})$ denotes the diagonal matrix with vector \mathbf{v} on the diagonal. Thanks to (2.1) we thus have

$$\frac{1}{N^k} \langle \mu \rangle_k \xrightarrow[k \to \infty]{\text{a.s.}} \text{diag}\Big(\big(q_1^* \sigma_1^2, \dots, q_I^* \sigma_I^2 \big) \Big),$$

and a use of Theorem 2.2 and Slutsky's theorem could lead to the desired result.

The trouble is that Lindeberg's condition cannot be verified in this context, and we will not be able to apply Theorem 2.2. Indeed the quantity $||\mu_k - \mu_{k-1}||^2$ involves $N^k - N^{k-1}$ random variables of the type X_i and we cannot control it without making some growth assumption on $N^k - N^{k-1}$.

In order to handle the problem, we are going to introduce a microscopic scale. From the sequence of estimators (\hat{c}^k) we will build a sequence (\tilde{c}^n) of estimators of c, such that $\hat{c}^k = \tilde{c}^{N^k}$, and for which we will show a CLT using Theorem 2.2. It will be possible because it involves a new martingale (μ_n) such that $\mu_n - \mu_{n-1}$ is equal to a vector the only non zero coordinate of which is *one* random variable $f(X_i^j)$. Then the Lindeberg condition will be easily verified, but this time we will have to work a little more to check the bracket condition. As the sequence (\hat{c}^k) is a subsequence of (\tilde{c}^n) , Proposition 2.1 will follow. This is done in the following way.

Let $n \in \mathbb{N}^*$. In the setting of the Algorithm of Section 1 let $k \in \mathbb{N}$ such that $N^{k-1} < n \le N^k$. Given the allocations $(N_i^l)_{i=1}^I$, for $0 \le l \le k$, we define for each $1 \le i \le I$ a quantity ν_i^n with the inductive rule below. Each ν_i^n is the number of drawings in the *i*-th strata among the first n drawings and we have $\sum_{i=1}^I \nu_i^n = n$. We then define

$$\widetilde{c}^n := \sum_{i=1}^{I} \frac{p_i}{\nu_i^n} \sum_{j=1}^{\nu_i^n} f(X_i^j).$$

Rule for the ν_i^n 's

For n = 0, $\nu_i^n = 0$, for all $1 \le i \le I$.

- 1. For k > 0 set $r_i^k := \frac{N_i^k N_i^{k-1}}{N^k N^{k-1}}$ for $1 \le i \le I$.
- 2. For $N^{k-1} < n \le N^k$, and given the ν_i^{n-1} 's find

$$i_n = \operatorname*{argmax}_{1 \leq i \leq I} \Big(r_i^k - \frac{\nu_i^{n-1} - N_i^{k-1}}{n - N^{k-1}} \Big).$$

If several i realize the maximum choose i_n to be the one for which r_i^k is the greatest. If there are still ex aequo's choose the greatest i.

3. Set
$$\nu_{i_n}^n = \nu_{i_n}^{n-1} + 1$$
, and $\nu_i^n = \nu_i^{n-1}$ if $i \neq i_n$.

There is always an index i for which $r_i^k - \frac{\nu_i^{n-1} - N_i^{k-1}}{n - N^{k-1}} > 0$, since

$$\sum_{i=1}^{I} \frac{\nu_i^{n-1} - N_i^{k-1}}{n - N^{k-1}} = \frac{n - 1 - N^{k-1}}{n - N^{k-1}} < 1 = \sum_{i=1}^{I} r_i^k.$$

Moreover, for the first $n \in \{N^{k-1}+1,\ldots,N^k\}$ such that $\nu_i^{n-1}=N_i^k$ in the i-th strata, $r_i^k-\frac{\nu_i^{n-1}-N_i^{k-1}}{n-N^{k-1}}\leq 0$ and $\nu_i^{n'}=\nu_i^n=N_i^k$ for $n\leq n'\leq N^k$. This implies that

$$\nu_i^{N^k} = N_i^k, \ \forall 1 \leq i \leq I, \ \forall k \in \mathbb{N},$$

and as a consequence,

$$\hat{c}^k = \tilde{c}^{N^k}. \tag{2.2}$$

Therefore Proposition 2.1 is an easy consequence of the following one.

Proposition 2.3 Under the assumptions of Proposition 2.1,

$$\sqrt{n}(\tilde{c}^n-c) \xrightarrow[n\to\infty]{\text{inlaw}} \mathcal{N}(0,\sigma_*^2).$$

In the proof of Proposition 2.3, to verify the bracket condition of Theorem 2.2, we will need the following result.

Lemma 2.1 When (2.1) holds, then

$$\forall 1 \leq i \leq I, \quad \frac{\nu_i^n}{n} \xrightarrow[n \to \infty]{} q_i^* \text{ a.s.}$$

Proof. Let be $1 \le i \le I$. During the sequel, for $x \in \mathbb{R}_+^*$ or $n \in \mathbb{N}^*$, the integer k is implicitly such that $N^{k-1} < x, n \le N^k$.

We notice that for any $n \in \mathbb{N}^*$

$$\frac{\nu_i^n}{n} = \frac{n-N^{k-1}}{n} \cdot \frac{\nu_i^n - N_i^{k-1}}{n-N^{k-1}} + \frac{N^{k-1}}{n} \cdot \frac{N_i^{k-1}}{N^{k-1}},$$

and define for $x \in \mathbb{R}_{+}^{*}$,

$$f(x) := \frac{x - N^{k-1}}{r} \cdot \frac{N_i^k - N_i^{k-1}}{N^k - N^{k-1}} + \frac{N^{k-1}}{r} \cdot \frac{N_i^{k-1}}{N^{k-1}}.$$

We will see that, as n tends to infinity, f(n) tends to q_i^* and $f(n) - \frac{\nu_i^n}{n}$ tends

Computing the derivative of f on any interval $(N^{k-1}, N^k]$ we find that this function is monotonic on it. Besides $f(N^{k-1}) = \frac{N_i^{k-1}}{N^{k-1}}$ and $f(N^k) = \frac{N_i^k}{N^k}$. So if $\frac{N_i^k}{N^k}$ tends to q_i^* as k tends to infinity, we can conclude that

$$f(n) \xrightarrow{n \to \infty} q_i^*$$
. (2.3)

As $r_i^k = \frac{N_i^k - N_i^{k-1}}{N^k - N^{k-1}}$ we now write

$$\frac{\nu_i^n}{n} - f(n) = \frac{n - N^{k-1}}{n} \left(\frac{\nu_i^n - N_i^{k-1}}{n - N^{k-1}} - r_i^k \right).$$

We conclude the proof by checking the

$$r_i^k - \frac{I - 1}{n - N^{k-1}} < \frac{\nu_i^n - N_i^{k-1}}{n - N^{k-1}} < r_i^k + \frac{1}{n - N^{k-1}}.$$
 (2.4)

Indeed, this inequality implies

$$-\frac{I-1}{n} < \frac{\nu_i^n}{n} - f(n) < \frac{1}{n},$$

which combined with (2.3) gives the desired conclusion. We first show

$$\frac{\nu_i^n - N_i^{k-1}}{n - N^{k-1}} < r_i^k + \frac{1}{n - N^{k-1}}. (2.5)$$

We distinguish two cases. Either $\nu_i^{n'} = N_i^{k-1}$ for all $N^{k-1} < n' \le n$, that is to say no drawing at all is made in stratum i between N^{k-1} and n, then (2.5) is trivially verified.

Either some drawing is made between N^{k-1} and n. Let us denote by n' the index of the last one, i.e. we have $\nu_i^n = \nu_i^{n'} = \nu_i^{n'-1} + 1$. As a drawing is made at n' we have $\frac{\nu_i^{n'-1} - N_i^{k-1}}{n'-N^{k-1}} < r_i^k$.

We thus have,

$$\frac{\nu_i^{n'-1} - N_i^{k-1}}{n - N^{k-1}} \le \frac{\nu_i^{n'-1} - N_i^{k-1}}{n' - N^{k-1}} < r_i^k$$

and

$$\frac{\nu_i^n - N_i^{k-1}}{n - N^{k-1}} = \frac{\nu_i^{n'-1} + 1 - N_i^{k-1}}{n - N^{k-1}},$$

and thus we have again (2.5).

Using now the fact that $1 = \sum_{i=1}^I r_i^k = \sum_{i=1}^I \frac{\nu_i^n - N_i^{k-1}}{n - N^{k-1}}$ we get

$$\frac{\nu_i^n - N_i^{k-1}}{n - N^{k-1}} = r_i^k + \sum_{i \neq j} \left(r_j^k - \frac{\nu_j^n - N_i^{k-1}}{n - N^{k-1}} \right)$$

Using this and (2.5) we get (2.4).

Proof of Proposition 2.3. For $n \geq N^1$, $\nu_i^n \geq 1$ for all $1 \leq i \leq I$ and we can write

$$\sqrt{n}(\tilde{c}^n - c) = \begin{pmatrix} p_1 \frac{n}{\nu_1^n} \\ \vdots \\ p_I \frac{n}{\nu_r^n} \end{pmatrix} \cdot \frac{1}{\sqrt{n}} \mu_n, \tag{2.6}$$

with

$$\mu_n = \begin{pmatrix} \sum_{j=1}^{\nu_1^n} (f(X_1^j) - \mathbb{E}f(X_1)) \\ \vdots \\ \sum_{j=1}^{\nu_I^n} (f(X_I^j) - \mathbb{E}f(X_I)) \end{pmatrix}.$$

Note that if $\sigma_i=0$ for a stratum i, then $q_i^*=0$ and by Lemma 2.1, $\frac{n}{\nu_i^n} \frac{\text{a.s.}}{n \to \infty} + \infty$ which may cause some trouble in the convergence analysis. In compensation, $\sigma_i=0$ means that $f(X_i)-\mathbb{E} f(X_i)=0$ a.s. Thus the component μ_n^i of μ_n makes no contribution in \tilde{c}^n-c . So we might rewrite (2.6) with μ_n a vector of size less than I, whose components correspond only to indexes i with $\sigma_i>0$. For the seek of simplicity we keep the size I and consider that $\sigma_i>0$ for all $1\leq i\leq I$.

If we define $\mathcal{F}_n := \sigma(\mathbf{1}_{j \leq \nu_i^n} X_i^j, \ 1 \leq i \leq I, \ 1 \leq j)$, then $(\mu_n)_{n \geq 0}$ is obviously a (\mathcal{F}_n) -martingale. Indeed, for $n \in \mathbb{N}^*$ let $k \in \mathbb{N}^*$ such that $N^{k-1} < n \leq N^k$. For $1 \leq i \leq I$ the variables N_i^{k-1} and N_i^k are respectively $\mathcal{F}_{N^{k-2}}$ and $\mathcal{F}_{N^{k-1}}$ -measurable (Step k > 1 in the Algorithm). As for each $1 \leq i \leq I$ the quantity ν_i^n depends on the N_i^{k-1} 's and the N_i^k 's, it is $\mathcal{F}_{N^{k-1}}$ -measurable. Thus μ_n is \mathcal{F}_n -measurable and easy computations show that $\mathbb{E}[\mu_{n+1}|\mathcal{F}_n] = \mu_n$.

We wish to use Theorem 2.2 with $\gamma_n = n$. We will denote by $\operatorname{diag}(a_i)$ the $I \times I$ matrix having null coefficients except the *i*-th diagonal term with value a_i .

We first verify the Lindeberg condition. We have, using the sequence (i_n) defined in the rule for the ν_i^n 's,

$$\frac{1}{n} \sum_{l=1}^{n} \mathbb{E} \left[||\mu_{l} - \mu_{l-1}||^{2} \mathbf{1}_{\{||\mu_{l} - \mu_{l-1}|| > \varepsilon \sqrt{n}\}} |\mathcal{F}_{l-1} \right]$$

$$= \frac{1}{n} \sum_{l=1}^{n} \mathbb{E} \left[|f(X_{i_{l}}^{\nu_{i_{l}}^{l}}) - \mathbb{E}f(X_{i_{l}})|^{2} \mathbf{1}_{\{|f(X_{i_{l}}^{\nu_{i_{l}}^{l}}) - \mathbb{E}f(X_{i_{l}})| > \varepsilon \sqrt{n}\}} |\mathcal{F}_{l-1} \right]$$

$$\leq \frac{1}{n} \sum_{l=1}^{n} \sup_{1 \leq i \leq I} \mathbb{E} \left[|f(X_{i}) - \mathbb{E}f(X_{i})|^{2} \mathbf{1}_{\{|f(X_{i}) - \mathbb{E}f(X_{i})| > \varepsilon \sqrt{n}\}} \right]$$

$$= \sup_{1 \leq i \leq I} \mathbb{E} \left[|f(X_{i}) - \mathbb{E}f(X_{i})|^{2} \mathbf{1}_{\{|f(X_{i}) - \mathbb{E}f(X_{i})| > \varepsilon \sqrt{n}\}} \right].$$
As
$$\sup_{1 \leq i \leq I} \mathbb{E} \left[|f(X_{i}) - \mathbb{E}f(X_{i})|^{2} \mathbf{1}_{\{|f(X_{i}) - \mathbb{E}f(X_{i})| > \varepsilon \sqrt{n}\}} \right] \xrightarrow{n \to \infty} 0,$$

the Lindeberg condition is proven.

We now turn to the bracket condition. We have,

$$\langle \mu \rangle_n = \sum_{k=1}^n \mathbb{E} \left[(\mu_k - \mu_{k-1})(\mu_k - \mu_{k-1})' | \mathcal{F}_{k-1} \right]$$
$$= \sum_{k=1}^n \operatorname{diag} \left(\mathbb{E} \left[\left| f(X_{i_k}^{\nu_{i_k}^k}) - \mathbb{E} f(X_{i_k}) \right|^2 \right] \right)$$
$$= \sum_{k=1}^n \operatorname{diag} \left(\sigma_{i_k}^2 \right).$$

Thus, we have

$$\frac{\langle \mu \rangle_n}{n} = \operatorname{diag}\left(\left(\frac{\nu_1^n}{n}\sigma_1^2, \dots, \frac{\nu_I^n}{n}\sigma_I^2\right)\right) \xrightarrow[n \to \infty]{} \operatorname{diag}\left(\left(q_1^*\sigma_1^2, \dots, q_I^*\sigma_I^2\right)\right) \text{ a.s.},$$

where we have used Lemma 2.1.

Theorem 2.2 implies that

$$\frac{\mu_n}{\sqrt{n}} \xrightarrow[n \to \infty]{\text{inlaw}} \mathcal{N}\left(0, \operatorname{diag}\left(\left(q_1^* \sigma_1^2, \dots, q_I^* \sigma_I^2\right)\right)\right). \tag{2.7}$$

Using again Lemma 2.1 we have

$$\left(p_1 \frac{n}{\nu_1^n}, \dots, p_I \frac{n}{\nu_I^n}\right) \xrightarrow[n \to \infty]{} \left(\frac{p_1}{q_1^*}, \dots, \frac{p_I}{q_I^*}\right) \text{ a.s.}$$
 (2.8)

Using finally Slutsky's theorem, (2.6), (2.7) and (2.8), we get,

$$\sqrt{n}(\tilde{c}^n - c) \xrightarrow[n \to \infty]{\text{inlaw}} \mathcal{N}(0, \sigma_*^2).$$

2.2 Proof of Proposition 2.2

Thanks to (H) and Proposition 1.1 there exists $K \in \mathbb{N}$ s.t. for all $k \geq K$ we have $\sum_{i=1}^{I} p_i \widehat{\sigma}_i^k > 0$. The proportions $(\rho_i^k = \frac{p_i \widehat{\sigma}_i^k}{\sum_{j=1}^{I} p_j \widehat{\sigma}_j^k})_i$ are well defined for all $k \geq K$ and play an important role in both allocation rules a) and b). Proposition 1.1 implies convergence of ρ_i^k as $k \to +\infty$.

Lemma 2.2 Under the assumptions of Theorem 2.1,

$$\forall 1 \leq i \leq I, \quad \rho_i^k \xrightarrow[k \to \infty]{} q_i^* \text{ a.s.}$$

Proof of Proposition 2.2 for allocation rule a). Let be $1 \leq i \leq I$. We have $\frac{N_i^k}{N^k} = \frac{k + \sum_{l=1}^k \tilde{m}_i^l}{N^k}$. Using the fact that $m_i^l - 1 < \tilde{m}_i^l < m_i^l + 1$ we can write

$$\frac{\sum_{l=1}^{k} m_i^l}{N^k} \leq \frac{N_i^k}{N^k} \leq \frac{2k}{N^k} + \frac{\sum_{l=1}^{k} m_i^l}{N^k}.$$

We will show that $\frac{\sum_{l=1}^k m_i^l}{N^k} \to q_i^*$, and, as $\frac{k}{N^k} \to 0$, will get the desired result. For $k \ge K+1$, we have

$$\begin{split} &\frac{\sum_{l=1}^{k} m_{i}^{l}}{N^{k}} = \frac{\sum_{l=1}^{K} m_{i}^{l}}{N^{k}} + \frac{\sum_{l=K+1}^{k} \rho_{i}^{l} (N^{l} - N^{l-1} - I)}{N^{k}} \\ &= \frac{\sum_{l=1}^{K} m_{i}^{l}}{N^{k}} + \frac{N^{k} - N^{K}}{N^{k}} \times \frac{1}{N^{k} - N^{K}} \sum_{n=N^{K}+1}^{N^{k}} \tilde{\rho}_{i}^{n} - \frac{I(k-K)}{N^{k}} \times \frac{1}{k-K} \sum_{l=K}^{k} \rho_{i}^{l} \end{split}$$

where the sequence $(\tilde{\rho}_i^n)$ defined by $\tilde{\rho}_i^n = \rho_i^l$ for $N^{l-1} < n \le N^l$ converges to q_i^* as n tends to infinity. The Cesaro means which appear as factors in the second and third terms of the r.h.s. both converge a.s. to q_i^* . One easily deduce that the first, second and third terms respectively converge to 0, q_i^* and 0.

Proof of Proposition 2.2 for allocation rule b). There may be some strata of zero variance. We denote by I' ($I' \leq I$) the number of strata of non zero variance.

For a stratum i of zero variance the only drawing made at each step will be the one forced by (1.1). Indeed $\hat{\sigma}_i^k = 0$ for all k in this case. Thus $N_i^k = k$ for all the strata of zero variance and since $\frac{k}{N^k} \to 0$, we get the desired result for them (note that of course $q_i^* = 0$ in this case).

We now work on the I' strata such that $\sigma_i > 0$. We renumber these strata from 1 to I'. Let now K' be such that $\widehat{\sigma}_i^k > 0$ for all $k \geq K'$, and all $1 \leq i \leq I'$. For $k \geq K'$, the integer I^{k+1} at step k+1 in procedure b) is equal to I'.

Step 1. We will firstly show that

$$\forall k \ge K', \, \forall 1 \le i \le I' \qquad \frac{N_i^{k+1}}{N^{k+1}} \le \frac{N_i^k + 1}{N^{k+1}} \vee \left(\rho_i^k + \frac{1}{N^{k+1}}\right). \tag{2.9}$$

Let $k \geq K'$. At step k+1 we denote by $(.)_k$ the ordered index in Point i) of procedure b) and by i_k^* the index i^* in Point ii). We also set $n_i^{k+1} = N_i^k + 1 + m_i^{k+1}$. By Point iii), for $i > i_k^*$,

$$\frac{n_{(i)_k}^{k+1}}{p_{(i)_k}\widehat{\sigma}_{(i)_k}^k} = \frac{m_{(i)_k}^{k+1} + N_{(i)_k}^k + 1}{p_{(i)_k}\widehat{\sigma}_{(i)_k}^k} = \frac{N^{k+1} - N^k - I + \sum_{j=i_k^*+1}^{I'} (N_{(j)_k}^k + 1)}{\sum_{j=i_k^*+1}^{I'} p_{(j)_k}\widehat{\sigma}_{(j)_k}^k}$$
(2.10)

Case 1: $i_k^* = 0$. Then, in addition to the drawing forced by (1.1), there are some drawings at step k+1 in stratum $(1)_k$, and consequently in all the strata. Thus (2.10) leads to

$$n_i^{k+1} = \rho_i^k \left(N^{k+1} - N^k - I + I' + \sum_{j=1}^{I'} N_j^k \right), \ \forall 1 \le i \le I'.$$

But $N^k = \sum_{j=1}^{I'} N_j^k + k(I-I')$ and, following the systematic sampling procedure, we have

$$N_i^{k+1} < n_i^{k+1} + 1, \quad \forall 1 \le i \le I'.$$
 (2.11)

Thus, in this case,

$$\frac{N_i^{k+1}}{N^{k+1}} \le \rho_i^k + \frac{1}{N^{k+1}}, \quad \forall 1 \le i \le I'.$$

Case 2: $i_k^* > 0$. If $i \le i_k^*$, $N_{(i)_k}^{k+1} = N_{(i)_k}^k + 1$ and (2.9) holds. If $i > i_k^*$, then (2.10) leads to

$$\frac{n_{(i)_k}^{k+1}}{N^{k+1}} = \rho_{(i)_k}^k \frac{N^{k+1} - N^k - I + \sum_{j=i_k^*+1}^{I'} (N_{(j)_k}^k + 1)}{N^{k+1} \sum_{j=i_k^*+1}^{I'} \rho_{(j)_k}^k}.$$

Using (2.11), it is enough to check that

$$\frac{N^{k+1} - N^k - I + \sum_{j=i_k^*+1}^{I'} (N_{(j)_k}^k + 1)}{N^{k+1} \sum_{j=i_k^*+1}^{I'} \rho_{(j)_k}^k} \le 1$$
 (2.12)

in order to deduce that (2.9) also holds for $i > i_k^*$.

If $\frac{N_{(i_k^*)_k}^k+1}{N^{k+1}\rho_{(i_k^*)_k}^k} \leq 1$, then inequality (2.12) holds by the definition of i_k^* .

If
$$\frac{N_{(i_k^*)_k}^k+1}{N^{k+1}\rho_{(i_k^*)_k}^k} > 1$$
 we have $\frac{N_{(i)_k}^k+1}{N^{k+1}\rho_{(i)_k}^k} > 1$, $\forall i \leq i_k^*$ and thus

$$\sum_{j=1}^{i_k^*} (N_{(j)_k}^k + 1) > N^{k+1} \sum_{j=1}^{i_k^*} \rho_{(j)_k}^k.$$

This inequality also writes

$$N^{k} - k(I - I') + I' - \sum_{j=i_{k}^{*}+1}^{I'} (N_{(j)_{k}}^{k} + 1) > N^{k+1} \left(1 - \sum_{j=i_{k}^{*}+1}^{I'} \rho_{(j)_{k}}^{k}\right),$$

and (2.12) follows.

Step 2. Let $1 \le i \le I'$. We set $\bar{n}_i^k := N_i^k - k$ (this the number of drawings in stratum i that have not been forced by (1.1)).

Using (2.9) we have

$$\forall k \ge K', \quad \frac{N_i^{k+1} - (k+1)}{N^{k+1}} \le \frac{N_i^k + 1 - (k+1)}{N^{k+1}} \lor \left(\rho_i^k - \frac{k}{N^{k+1}}\right),$$

and thus

$$\forall k \geq K', \quad \frac{\bar{n}_i^{k+1}}{N^{k+1}} \leq \frac{\bar{n}_i^k}{N^{k+1}} \vee \big(\rho_i^k - \frac{k}{N^{k+1}}\big).$$

Let $\varepsilon > 0$. Thanks to Lemma 2.2, there exists $k_0 \ge K'$ s.t. for all $k \ge k_0$, $\rho_i^k - \frac{k}{N^{k+1}} \le q_i^* + \varepsilon$. Thus

$$\forall k \ge k_0, \quad \frac{\bar{n}_i^{k+1}}{N^{k+1}} \le \frac{\bar{n}_i^k}{N^{k+1}} \lor (q_i^* + \varepsilon). \tag{2.13}$$

By induction

$$\forall k \ge k_0, \frac{\bar{n}_i^k}{N^k} \le \frac{\bar{n}_i^{k_0}}{N^k} \lor (q_i^* + \varepsilon).$$

Indeed suppose $\frac{\bar{n}_i^k}{N^k} \leq \frac{\bar{n}_i^{k_0}}{N^k} \vee (q_i^* + \varepsilon)$. If $\frac{\bar{n}_i^k}{N^k} \leq q_i^* + \varepsilon$ then $\frac{\bar{n}_i^k}{N^{k+1}} \leq q_i^* + \varepsilon$ and using (2.13) we get $\frac{\bar{n}_i^{k+1}}{N^{k+1}} \leq q_i^* + \varepsilon$. Otherwise $\bar{n}_i^k = \bar{n}_i^{k_0}$ and using (2.13) we are done.

But as $\frac{\bar{n}_i^{k_0}}{N^k} \to 0$ as $k \to \infty$ we deduce that $\limsup_k \frac{\bar{n}_i^k}{N^k} \le q_i^* + \varepsilon$. Since this is true for any ε , and $\frac{k}{N^k} \to 0$, we can conclude that $\limsup_k \frac{N_i^k}{N^k} \le q_i^*$. Now using the indexation on all the strata and the result for the strata with variance zero, we deduce that for $1 \le i \le I$,

$$\begin{split} \lim\inf_k \frac{N_i^k}{N^k} &= \liminf_k \left(1 - \sum_{\substack{j=1\\j \neq i}}^I \frac{N_j^k}{N^k}\right) &\geq \quad 1 - \sum_{\substack{j=1\\j \neq i}}^I \limsup_k \frac{N_j^k}{N^k} \\ &= \quad 1 - \sum_{\substack{j=1\\i \neq i}}^I q_j^* = q_i^*. \end{split}$$

This concludes the proof.

$\mathbf{3}$ Numerical examples and applications to option pricing

A first simple example

We compute $c = \mathbb{E}X$ where $X \sim \mathcal{N}(0, 1)$.

Let I = 10. We choose the strata to be given by the α -quantiles y_{α} of the normal law for $\alpha = i/I$ for $1 \leq i \leq I$. That is to say $A_i = (y_{\frac{i-1}{I}}, y_{\frac{i}{I}}]$ for all $1 \le i \le I$, with the convention that $y_0 = -\infty$ and $y_1 = +\infty$.

In this setting we have $p_i = 1/10$ for all $1 \le i \le I$.

Let us denote by d(x) the density of the law $\mathcal{N}(0,1)$. Thanks to the relation d'(x) = -xd(x) and using integration by parts, we can establish that, for all $1 \le i \le I$,

$$\mathbb{E}\left(X\mathbf{1}_{y_{\frac{i-1}{T}} < X \le y_{\frac{i}{T}}}\right) = d(y_{\frac{i-1}{T}}) - d(y_{\frac{i}{T}}),$$

and

$$\mathbb{E}\left(X^{2}\mathbf{1}_{y_{\frac{i-1}{I}}< X\leq y_{\frac{i}{I}}}\right) = y_{\frac{i-1}{I}}d(y_{\frac{i-1}{I}}) - y_{\frac{i}{I}}d(y_{\frac{i}{I}}) + p_{i},$$

with the convention that $y_0d(y_0) = y_1d(y_1) = 0$. We can then compute the exact $\sigma_i^2 = \mathbb{V}(X|X \in A_i)$'s and the optimal standard deviation of the non-adaptive stratified estimator,

$$\sigma_* = \sum_{i=1}^{I} p_i \sigma_i \simeq 0.1559335$$

We can also for example compute

$$q_5^* = 0.04685$$

This will give us benchmarks for our numerical tests.

We will compute \hat{c}^k for $k = 1, \dots, 4$. We choose $N^1 = 300, N^2 = 1300,$ $N^3 = 11300$ and $N^4 = 31300$.

First for one realization of the sequence $(\hat{c}^k)_{k=1}^4$ we plot the evolution of $\frac{N_5^k}{N^k}$, when we use procedure a) or b) for the computation of allocations. This is done

We observe that the convergence of $\frac{N_5^k}{N^k}$ to q_5^* is faster with procedure b).

Second, to estimate the variance of our adaptive stratified estimator, we do L = 10000 runs of all the procedure leading to the sequence $(\hat{c}^k)_{k=1}^4$. For $1 \le k \le 4$ we compute,

$$\hat{v}^k = \frac{1}{L} \sum_{l=1}^{L} ([\hat{c}^k]^l)^2 - \left(\frac{1}{L} \sum_{l=1}^{L} [\hat{c}^k]^l\right)^2,$$

with the $([\hat{c}^k]^l)_{1 < l < L}$ independent runs of the algorithm till step k. This estimates the variance of the stratified estimator at step k (N^k total drawings have been used). To compare with σ_* we compute the quantities

$$\hat{s}_k = \sqrt{N^k \hat{v}^k}$$

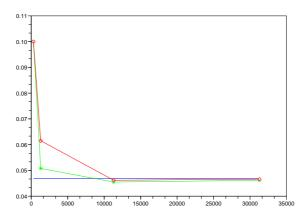


Figure 1: Successive values of $\frac{N_5^k}{N^k}$ for $1 \le k \le 4$, for procedure a) (the \diamond -line) and procedure b) (the *-line), in function of N^k . The horizontal line is at level q_{5}^{*} .

(in other words we compare the standard deviation of our adaptive stratified estimator with N^k total drawings with the one of the non-adaptive stratified estimator with optimal allocation, for the same number of total drawings).

The values are ploted on Figure 2. We observe that the convergence to σ_* is slightly faster with procedure b). This corresponds to the fact that the convergence of the $\frac{N_i^k}{N^k}$'s is faster with this later procedure (see Proposition 2.1).

We wish to compare the efficiency of our algorithm with the one of the nonadaptive stratified estimator with proportional allocation. Indeed this is the one we would use if we did not know the σ_i 's.

With the same strata as in the previous setting the stratified estimator with proportional allocation of c for a total number of drawings $N^4 = 31300$ is

$$\bar{c} = \frac{1}{N^4} \sum_{i=1}^{10} \sum_{j=1}^{3130} X_i^j.$$

We will compare it to \hat{c}^4 that was computed in the example above. As we have seen in the Introduction, the variance of \bar{c} is

$$\frac{1}{N^4} \sum_{i=1}^{10} p_i \sigma_i^2$$
.

We do L=10000 runs of \hat{c}^4 and \bar{c} . We get an estimation \hat{v}^4 of the variance of \hat{c}^4 as previously. In a similar manner we get an approximation $\bar{v}=\frac{1}{L}\sum_{l=1}^L([\bar{c}]^l)^2-\left(\frac{1}{L}\sum_{l=1}^L[\bar{c}]^l\right)^2$ of the variance of \bar{c} . As $\sum_{i=1}^{10}p_i\sigma_i^2\geq\left(\sum_{i=1}^{10}p_i\sigma_i\right)^2$ we know that we will have $\bar{v}\geq\hat{v}^4$. But to compute \hat{c}^4 we do some additional computations compared to a non adaptive

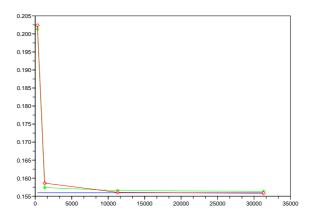


Figure 2: Successive values of \hat{s}^k for $1 \leq k \leq p$, for procedure a) (the \diamond -line) and procedure b) (the *-line), in function of N^k (the abscissas axe). The horizontal line is at level σ_* .

stratified estimator. This has a numerical cost. We thus use the L runs to compute the average computation times \hat{t}^4 and \bar{t} , respectively of \hat{c}^4 and \bar{c} .

We have $\hat{t}^4\hat{v}^4 = 6.29 * 10^{-8}$ and $\bar{t}\bar{v} = 7.57 * 10^{-8}$. This means that in this toy example the numerical cost of our algorithm is not that much balanced by the achieved variance reduction.

3.2 Applications to option pricing

3.2.1 The setting

We wish to compare our results with the ones of [GHS99].

We will work on the example of the arithmetic Asian option in the Black-Scholes model presented in this paper. We shortly present the setting. We have a single underlying asset, with price at time t denoted by S_t . Under the risk neutral measure \mathbb{P} , the price $(S_t)_t$ follows the stochastic differential equation,

$$dS_t = V S_t dW_t + r S_t dt,$$

with r the constant interest rate, V the constant asset's volatility, W_t a standard Wiener process, and S_0 fixed.

Let T>0 be the option's maturity and $\left(t_m=\frac{mT}{d}\right)_{1\leq m\leq d}$ the sequence of times when the value of the underlying asset is monitored to compute the average. The discounted payoff of the arithmetic Asian option with strike K is given by

$$e^{-rT} \left(\frac{1}{d} \sum_{m=1}^{d} S_{t_m} - K\right)^+.$$

Thus the price of the option is given by

$$c = \mathbb{E}\left[e^{-rT}\left(\frac{1}{d}\sum_{m=1}^{d}S_{t_m} - K\right)^{+}\right].$$

But in this Black-Scholes setting we can exactly simulate the S_{t_m} 's using the fact that $S_{t_0}=S_0$ and

$$S_{t_m} = S_{t_{m-1}} \exp\left(\left[r - \frac{1}{2}V^2\right](t_m - t_{m-1}) + V\sqrt{t_m - t_{m-1}}X^m\right), \quad \forall 1 \le m \le d,$$
(3.1)

where X^1, \ldots, X^d are independent standard normals. Thus,

$$c = \mathbb{E}[g(X)\mathbf{1}_D(X)],$$

with g some deterministic function, $D = \{x \in \mathbb{R}^d : g(x) > 0\}$, and X a \mathbb{R}^d -valued random variable with law $\mathcal{N}(0, I_d)$.

In [GHS99] the authors discuss and link together two issues: importance sampling and stratified sampling.

Their importance sampling technique consists in a change of mean of the gaussian vector X. Let us denote by h(x) the density of the law $\mathcal{N}(0, I_d)$ and by $h_{\mu}(x)$ the density of the law $\mathcal{N}(\mu, I_d)$ for any $\mu \in \mathbb{R}^d$. We have,

$$c = \int_{D} g(x) \frac{h(x)}{h_{\mu}(x)} h_{\mu}(x) dx = \mathbb{E}[g(X + \mu) \frac{h(X + \mu)}{h_{\mu}(X + \mu)} \mathbf{1}_{D}(X + \mu)].$$

The variance of $g(X + \mu) \frac{h(X + \mu)}{h_{\mu}(X + \mu)} \mathbf{1}_D(X + \mu)$ is given by

$$\int_{D} \left(g(x) \frac{h(x)}{h_{\mu}(x)} - c \right)^{2} h_{\mu}(x) dx.$$

Heuristically, this indicates that an effective choice of h_{μ} should give weight to points for which the product of the payoff and the density is large. In other words, if we define $G(x) = \log g(x)$ we should look for $\mu \in \mathbb{R}$ that verifies,

$$\mu = \underset{x \in D}{\operatorname{argmax}} \left(G(x) - \frac{1}{2}x'x \right)$$
 (3.2)

The most significant part of the paper [GHS99] is aimed at giving an asymptotical sense to this heuristic, using large deviations tools.

The idea is then to sample $g(X + \mu) \frac{h(X + \mu)}{h_{\mu}(X + \mu)} \mathbf{1}_D(X + \mu)$.

Standard computations show that for any $\mu \in \mathbb{R}^d$,

$$c = \mathbb{E}\left[g(X+\mu)e^{-\mu'X - (1/2)\mu'\mu}\mathbf{1}_D(X+\mu)\right].$$

Thus the problem is now to build a Monte Carlo estimator of $c = \mathbb{E}f_{\mu}(X)$, sampling $f_{\mu}(X)$ with $X \sim \mathcal{N}(0, I_d)$, and with $f_{\mu}(x) = g(x+\mu)e^{-\mu'x-(1/2)\mu'\mu}\mathbf{1}_D(x+\mu)$, for the vector μ satisfying (3.2).

The authors of [GHS99] then propose to use a stratified estimator of $c = \mathbb{E} f_{\mu}(X)$. Indeed for $u \in \mathbb{R}^d$ with u'u = 1, and a < b real numbers, it is easy to sample according to the conditional law of X given $u'X \in [a, b]$.

It can be done in the following way (see Subsection 4.1 of [GHS99] for details). We first sample $Z = \Phi^{-1}(V)$ with Φ^{-1} the inverse of the cumulative normal distibution, and $V = \Phi(a) + U(\Phi(b) - \Phi(a))$, with U uniform on [0, 1]. Second we sample $Y \sim \mathcal{N}(0, I_d)$ independent of Z. We then compute,

$$X = uZ + Y - u(u'Y),$$

which by contruction has the desired conditional law.

Let be $u \in \mathbb{R}^d$ satisfy u'u = 1. With our notation the stratified estimator \widehat{c} in [GHS99] is built in the following way. They take I = 100. As in subsection 3.1 we denote by y_{α} the α -quantile of the law $\mathcal{N}(0,1)$. For all $1 \leq i \leq I$, they take $A_i = \{x \in \mathbb{R}^d : y_{\frac{i-1}{I}} < u'x \leq y_{\frac{i}{I}}\}$. That is to say X_i has the conditional law of X given $y_{\frac{i-1}{I}} < u'X \leq y_{\frac{i}{I}}$, for all $1 \leq i \leq I$. As in this setting $u'X \sim \mathcal{N}(0,1)$, they have $p_i = 1/I$ for all $1 \leq i \leq I$.

They then do proportional allocation, that is to say, $N_i = p_i N$ for all $1 \le i \le I$, where N is the total number of drawings (in other words $q_i = p_i$). Then, the variance of their stratified estimator is

$$\frac{1}{N} \sum_{i=1}^{I} p_i \sigma_i^2.$$

According to the Introduction, that choice ensures variance reduction.

The question of the choice of the projection direction u arises. The authors take $u = \mu/(\mu'\mu)$, with the vector μ satisfying (3.2) that has been used for the importance sampling. They claim that this provides in practice a very efficient projection direction, for their stratified estimator with proportional allocation.

projection direction, for their stratified estimator with proportional allocation. As $\left(\sum_{i=1}^{I} p_i \sigma_i\right)^2 \leq \sum_{i=1}^{I} p_i \sigma_i^2$ (i.e. proportional allocation is suboptimal), if u is a good projection direction for a stratified estimator with proportional allocation, it is a good direction for a stratified estimator with optimal allocation.

In the sequel we take the same direction u and the same strata as in [GHS99], and discuss allocation. Indeed we may wish to do optimal allocation and take $q_i = q_i^* = \frac{p_i \sigma_i}{\sum_j p_j \sigma_j}$. The trouble is the analytical computation of the quantities

$$\sigma_i^2 = \mathbb{V}(f_{\mu}(X)|u'X \in (y_{\frac{i-1}{I}}, y_{\frac{i}{I}}]),$$

is not tractable, at least when f_{μ} is not linear. As the p_i 's are known, this is exactly the kind of situation where our adaptive stratified estimator can be useful.

3.2.2 The results

In all the tests we have taken $S_0 = 50$, V = 0.1, r = 0.05 and T = 1.0. The total number of drawings is N = 1000000.

We call GHS the procedure used in [GHS99], that is importance sampling plus stratified sampling with proportional allocation. We call SSAA our procedure, that is the same importance sampling plus stratified sampling with adaptive allocation.

d	K	Price	variance SSAA	ratio GHS/SSAA
16	45	6.05	2.37×10^{-8}	2.04
	50	1.91	1.00×10^{-7}	35
	55	0.20	5.33×10^{-9}	39.36
64	45	6.00	3.36×10^{-9}	3.34
	50	1.84	9.00×10^{-10}	1.60
	55	0.17	6.40×10^{-9}	61

Table 1: Results for a call option with $S_0 = 50$, V = 0.1, r = 0.05, T = 1.0 and N = 1000000 (and I = 100).

More precisely in the procedure SSAA we choose $N^1=100000,\ N^2=400000,\ N^3=500000$ and compute our adaptive stratified estimator \hat{c}^3 of $c=\mathbb{E} f(X)$, with the same strata as in GHS. We have used procedure a) for the computation of allocations. We denote by \bar{c} the GHS estimator of c.

We call jivariance GHS; or jivariance SSAA; the quantity $\hat{\sigma}$, which is an estimation of the variance of \bar{c} or \hat{c}^3 . More precisely for GHS,

$$(\widehat{\sigma})^2 = \frac{1}{N} \sum_{i=1}^{I} p_i \widehat{\sigma_i}^2,$$

where for each $1 \le i \le I$,

$$\widehat{\sigma_i}^2 = \frac{1}{p_i N} \sum_{i=1}^{p_i N} f^2(X_i^j) - \left(\frac{1}{p_i N} \sum_{i=1}^{p_i N} f(X_i^j)\right)^2,$$

and for SSAA

$$(\widehat{\sigma})^2 = \frac{1}{N} \left(\sum_{i=1}^{I} p_i \widehat{\sigma}_i \right)^2,$$

where for each $1 \leq i \leq I$,

$$(\widehat{\sigma_i})^2 = \frac{1}{N_i^3} \sum_{j=1}^{N_i^3} f^2(X_i^j) - \left(\frac{1}{N_i^3} \sum_{j=1}^{N_i^3} f(X_i^j)\right)^2.$$

Tables 1 and 2 show the results respectively for a call option and a put option. We call ¡¡ratio GHS/SSAA¿¿ the variance GHS divided by the variance SSAA. In general the improvement is much better for a put option. Indeed the variance is often divided by 100 in this case.

A further analysis can explain these results. We plot on Figure 3 and 4 the values of the $\hat{\sigma}_i$'s and the estimated values of the conditional expectations

d	K	Price	variance SSAA	ratio GHS/SSAA
			10	
16	45	0.013	7.29×10^{-10}	107
	50	0.63	7.29×10^{-8}	79
	55	3.74	2.50×10^{-5}	249
64	45	0.011	5.76×10^{-10}	95
	50	0.62	5.61×10^{-8}	64
ī	55	3.69	1.85×10^{-5}	58

Table 2: Results for a put option with $S_0 = 50$, V = 0.1, r = 0.05, T = 1.0 and N = 1000000 (and I = 100).

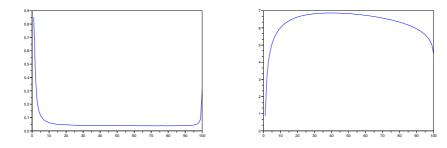


Figure 3: On the left: value of $\hat{\sigma}_i$ in function of the stratum index i in the case of a call option. On the right: estimated value of $\mathbb{E}f_{\mu}(X_i)$. (Parameters are the same as in Tables 1, with d=64 and K=45).

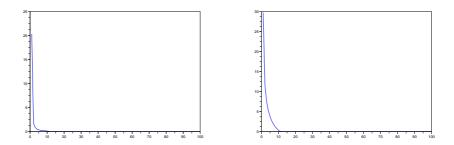


Figure 4: On the left: value of $\widehat{\sigma}_i$ in function of the stratum index i in the case of a put option. On the right: estimated value of $\mathbb{E}f_{\mu}(X_i)$. (Same parameters than in Figure 3).

 $\mathbb{E}f_{\mu}(X_i)$'s, for a call and a put option, with d=64 and K=45, a case for which the ratio GHS/SSAA is 3.34 in the call case and 95 in the put case.

We observe that in the case of the put option the estimated conditional variance of about 90% of the strata is zero, unlike in the case of the call option. These estimated conditional variances are zero, because in the corresponding strata the estimated conditional expectations are constant with value zero.

But these strata are of non zero probability (remember that in this setting $p_i = 0.01$, for all $1 \le i \le 100$). Thus the GHS procedure with proportional allocation will invest drawings in these strata, resulting in a loss of accuracy, while in our SSAA procedure most of the drawings are made in the strata of non zero estimated variance.

One can wonder if the expectation in the strata of zero observed expectation is really zero, or if it is just a numerical effect. We define the deterministic function $s: \mathbb{R}^d \to \mathbb{R}$ by

$$s(x) = \frac{S_0}{d} \sum_{m=1}^{d} \exp\left(\sum_{p=1}^{m} \left\{ \left[r - \frac{V^2}{2}\right] \frac{T}{d} + V \sqrt{\frac{T}{d}} x^p \right\} \right), \quad \forall x = (x^1, \dots, x^d)' \in \mathbb{R}^d.$$

With the previous notations, in the put option case, we have $f_{\mu}(X_i) = 0$ a.s., and thus $\mathbb{E}f_{\mu}(X_i) = 0$, if $s(X_i + \mu) \geq K$ a.s. (note that *i* denotes here the stratum index and not the component of the random vector X_i).

Thus the problem is to study, in function of $z \in \mathbb{R}$, the deterministic values of $s(x + \mu)$ for $x \in \mathbb{R}^d$ satisfying u'x = z. The following facts can be shown. Whatever the value of u or z the quantity $s(x + \mu)$ has no upper bound. Thus in the call option case no conditional expectation $\mathbb{E}f_{\mu}(X_i)$ will be zero. To study the problem of the lower bound we denote by M the matrix of size $d \times d$ given by

$$M = \begin{pmatrix} 1 & 0 & \dots & 0 \\ 1 & 1 & \ddots & \vdots \\ \vdots & & \ddots & 0 \\ 1 & \dots & \dots & 1 \end{pmatrix}, \text{ with inverse } M^{-1} = \begin{pmatrix} 1 & 0 & \dots & 0 \\ -1 & 1 & \ddots & \vdots \\ \vdots & \ddots & \ddots & 0 \\ 0 & \dots & -1 & 1 \end{pmatrix},$$

and by 1 the d-sized vector $(1, \ldots, 1)'$. If we use the change of variable

$$y = M\left(\left[r - \frac{V^2}{2}\right] \frac{T}{d} \mathbf{1} + V\sqrt{\frac{T}{d}} (x + \mu)\right),\,$$

we can see that minimizing $s(x + \mu)$ for $x \in \mathbb{R}^d$ satisfying u'x = z is equivalent to minimizing $\frac{S_0}{d} \sum_{m=1}^d \exp(y^m)$ for $y \in \mathbb{R}^d$ satisfying

$$w'y = v, (3.3)$$

where.

$$w = (M^{-1})'u,$$

and

$$v = u' \Big([r - \frac{V^2}{2}] \frac{T}{d} \mathbf{1} + V \sqrt{\frac{T}{d}} (x + \mu) \Big) = V \sqrt{\frac{T}{d}} (z + u' \mu) + (r - \frac{V^2}{2}) \sum_{m=1}^{d} u_m.$$

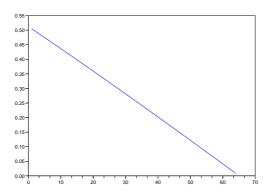


Figure 5: Value of the component u_m of $u \in \mathbb{R}^d$ in function of m.

If all the components of w are strictly positive the lower bound of $s(x + \mu)$ under the constraint u'x = z is

$$s^* = \frac{S_0}{d} \times \exp\left(\frac{v - \sum_{m=1}^d w_m \log w_m}{\sum_{m=1}^d w_m}\right) \times \sum_{m=1}^d w_m.$$
 (3.4)

If all the components of w are stricly negative we get the same kind of result by a change of sign. Otherwise the lower bound is zero: it is possible to let the y^m 's tend to $-\infty$ with (3.3) satisfied.

In the numerical example that we are analysing the direction vector u is the same in the call or put option cases, and its components are strictly positive and decreasing with the index (see Figure 5). Thus the components of w are strictly positive and the lower bound is given by s^* defined by (3.4). With z taking values in the 90 last strata we have $s^* > 45$. Thus the conditional expectations $\mathbb{E} f_{\mu}(X_i)$ are truly zero in these strata.

We can then wonder if it is worth stratifying the part of the real line corresponding to these strata, in other words stratifying \mathbb{R}^d and not only D. Maybe stratifying D and making proportional allocation will provide a sufficient variance reduction. But this would require a first analysis, while our SSAA procedure avoids automatically to make a large number of drawings in D^c .

To conclude on the efficiency of our algorithm in this example let us notice that the computation times of the GHS and SSAA procedures are nearly the same (less than 1% additional time for the SSAA procedure). Indeed, unlike in the toy example of Subsection 3.1, the computation time of the allocation of the drawings in the strata is almost negligible in comparison to the other calculations (drawings etc...).

4 Appendix

We justify the use of procedure b) in the following proposition.

Proposition 4.1 When $\hat{\sigma}_i^{k-1} > 0$ for some $1 \le i \le I$, by computing at Step k the m_i^k 's with the procedure b) described in Section 1, we find $(m_1^k, \ldots, m_I^k) \in \mathbb{R}^I_+$ that minimizes

$$\sum_{i=1}^{I} \frac{p_i^2 (\widehat{\sigma}_i^{k-1})^2}{N_i^{k-1} + 1 + m_i^k},$$

under the constraint $\sum_{i=1}^{I} m_i^k = N^k - N^{k-1} - I$.

Proof. First note that if $\widehat{\sigma}_i^{k-1} = 0$ for some index i it is clear that we have to set $m_i^k = 0$ and to rewrite the minimization problem for the indexes corresponding to $\widehat{\sigma}_i^{k-1} > 0$. This corresponds to the very beginning of procedure b).

For the seek of simplicity, and without loss of generality, we consider in the sequel that $\hat{\sigma}_i^{k-1} > 0$ for all $1 \leq i \leq I$, and thus work with the indexation

We will note $M = N^k - N^{k-1} - I$, and, for all $1 \le i \le I$, $n_i = N_i^{k-1} + 1$, $\alpha_i = p_i \widehat{\sigma}_i^{k-1}$, and $m_i = m_i^k$. We thus seek $(m_1, \dots, m_I) \in \mathbb{R}_+^I$ that minimizes $\sum_{i=1}^I \frac{\alpha_i^2}{n_i + m_i}$ under the constraint $\sum_{i=1}^I m_i = M$.

Step 1: Lagrangian computations. We write the Lagrangian corresponding to our minimization problem, for all $(m, \lambda) \in \mathbb{R}^{I}_{+} \times \mathbb{R}$:

$$\mathcal{L}(m,\lambda) = \sum_{i=1}^{I} \frac{\alpha_i^2}{n_i + m_i} + \lambda (\sum_{i=1}^{I} m_i - M) = \sum_{i=1}^{I} h_i(m_i, \lambda) - \lambda M.$$

with $h_i(x,\lambda) = \left(\frac{\alpha_i^2}{n_i + x} + \lambda x\right)$ for all i.

We first minimize $\mathcal{L}(m, \lambda)$ with respect to m for a fixed λ .

For any $\lambda \in \mathbb{R}$ let us denote $m(\lambda) := \operatorname{argmin}_{m \in \mathbb{R}^I_+} \mathcal{L}(m, \lambda)$.

Minimizing $\mathcal{L}(m,\lambda)$ with respect to m is equivalent to minimizing $h_i(m_i,\lambda)$ with respect to m_i for all i.

The derivative of each $h_i(.,\lambda)$ has the same sign as $-\alpha_i^2 + \lambda(n_i + x)^2$.

If $\lambda \leq 0$ we have $m(\lambda) = (\infty, \dots \infty)$.

If $\lambda > 0$ there are two cases to consider for each h_i :

either
$$\lambda > \frac{\alpha_i^2}{n_i^2}$$
 and $m_i(\lambda) = 0$,
or $\lambda \leq \frac{\alpha_i^2}{n_i^2}$ and $m_i(\lambda) = \sqrt{\alpha_i^2/\lambda} - n_i$. (4.1)

To sum up we have

$$\mathcal{L}(m(\lambda),\lambda) = \begin{cases} -\infty & \text{if } \lambda < 0, \\ 0 & \text{if } \lambda = 0, \end{cases}$$

$$\sum_{i=1}^{I} \left[\mathbf{1}_{\{\lambda > \frac{\alpha_i^2}{n_i^2}\}} \frac{\alpha_i^2}{n_i} + \mathbf{1}_{\{\lambda \leq \frac{\alpha_i^2}{n_i^2}\}} (2\alpha_i \sqrt{\lambda} - n_i \lambda) \right] - M\lambda & \text{if } \lambda > 0. \end{cases}$$
We now look for λ^* that maximizes $\mathcal{L}(m(\lambda),\lambda)$. For all $\lambda \in (0,\infty)$ we have,

We now look for λ^* that maximizes $\mathcal{L}(m(\lambda), \lambda)$. For all $\lambda \in (0, \infty)$ we have,

$$\partial_{\lambda} \mathcal{L}(m(\lambda), \lambda) = \sum_{i=1}^{I} \mathbf{1}_{\{\lambda \le \frac{\alpha_i^2}{n_i^2}\}} \left(\frac{\alpha_i}{\sqrt{\lambda}} - n_i\right) - M. \tag{4.2}$$

This function is continuous on $(0, +\infty)$, equal to -M for $\lambda \geq \max_i \frac{\alpha_i^2}{n_i^2}$, decreasing on $(0, \max_i \frac{\alpha_i^2}{n_i^2}]$ and tends to $+\infty$ as λ tends to 0. We deduce that $\lambda \mapsto \mathcal{L}(m(\lambda), \lambda)$ reaches its unique maximum at some $\lambda^* \in (0, \max_i \frac{\alpha_i^2}{n_i^2})$.

If
$$\partial_{\lambda} \mathcal{L}\left(m\left(\frac{\alpha_{(i)}^2}{n_{(i)}^2}\right), \frac{\alpha_{(i)}^2}{n_{(i)}^2}\right) < 0$$
 for all $1 \le i \le I$, we set $i^* = 0$.

Otherwise we sort in increasing order the α_i^2/n_i^2 's, index with (i) the ordered quantities, and note i^* the integer such that

$$\partial_{\lambda} \mathcal{L}\left(m\left(\frac{\alpha_{(i^*)}^2}{n_{(i^*)}^2}\right), \frac{\alpha_{(i^*)}^2}{n_{(i^*)}^2}\right) \ge 0 \quad \text{and} \quad \partial_{\lambda} \mathcal{L}\left(m\left(\frac{\alpha_{(i^*+1)}^2}{n_{(i^*+1)}^2}\right), \frac{\alpha_{(i^*+1)}^2}{n_{(i^*+1)}^2}\right) < 0.$$
 (4.3)

Then λ^* belongs to $\left[\frac{\alpha_{(i^*)}^2}{n_{(i^*)}^2}, \frac{\alpha_{(i^*+1)}^2}{n_{(i^*+1)}^2}\right)$, or $\left(0, \frac{\alpha_{(1)}^2}{n_{(1)}^2}\right)$ if $i^* = 0$. But on this interval

$$\partial_{\lambda} \mathcal{L}(m(\lambda), \lambda) = \sum_{j=i^*+1}^{I} \left(\frac{\alpha_{(j)}}{\sqrt{\lambda}} - n_{(j)}\right) - M.$$

As $\partial_{\lambda} \mathcal{L}(m(\lambda^*), \lambda^*) = 0$ we have,

$$\frac{1}{\sqrt{\lambda^*}} = \frac{M + \sum_{j=i^*+1}^{I} n_{(j)}}{\sum_{j=i^*+1}^{I} \alpha_{(j)}}.$$

Clearly, if $i^* \neq 0$, $\lambda^* \geq \frac{\alpha_{(i)}^2}{n_{(i)}^2}$ is equivalent to $i \leq i^*$. If $i^* = 0$ then $\lambda^* < \frac{\alpha_{(i)}^2}{n_{(i)}^2}$ for all $1 \leq i \leq I$. Thus, according to (4.1), we have $m_{(i)}(\lambda^*) = 0$ if $i \leq i^*$, and if $i > i^*$,

$$m_{(i)}(\lambda^*) = \alpha_{(i)} \cdot \frac{M + \sum_{j=i^*+1}^{I} n_{(j)}}{\sum_{j=i^*+1}^{I} \alpha_{(j)}} - n_{(i)}.$$
 (4.4)

We have thus found $(m(\lambda^*), \lambda^*)$ that satisfies

$$\mathcal{L}(m(\lambda^*), \lambda^*) = \max_{\lambda \in \mathbb{R}} \min_{m \in \mathbb{R}^I} \mathcal{L}(m, \lambda),$$

which implies that $\mathcal{L}(m(\lambda^*), \lambda^*) \leq \mathcal{L}(m, \lambda^*)$ for all $m \in \mathbb{R}_+^I$. Besides (4.4) implies $\sum_{i=1}^I m_i(\lambda^*) = M$ and $\mathcal{L}(m(\lambda^*), \lambda^*) = \mathcal{L}(m(\lambda^*), \lambda)$ for all $\lambda \in \mathbb{R}$. Therefore $(m(\lambda^*), \lambda^*)$ is a saddle point of the Lagrangian and $m(\lambda^*)$ solves the constrained minimization problem.

Step 2. We now look for a criterion to find the index i^* satisfying (4.3). If $i^* \neq 0$, we have the following equivalences using the concavity of $\lambda \mapsto \mathcal{L}(m(\lambda), \lambda)$

and (4.2)

$$i \leq i^* \quad \Leftrightarrow \quad \partial_{\lambda} \mathcal{L}(m(\frac{\alpha_{(i)}^2}{n_{(i)}^2}), \frac{\alpha_{(i)}^2}{n_{(i)}^2}) \geq 0 \quad \Leftrightarrow \quad \frac{n_{(i)}}{\alpha_{(i)}} \geq \frac{M + \sum_{j=i+1}^{I} n_{(j)}}{\sum_{j=i+1}^{I} \alpha_{(j)}}.$$

In the same manner,

$$i^* = 0 \quad \Leftrightarrow \quad \frac{n_{(i)}}{\alpha_{(i)}} < \frac{M + \sum_{j=i+1}^{I} n_{(j)}}{\sum_{j=i+1}^{I} \alpha_{(j)}}, \ \forall 1 \le i \le I.$$

The proof of Proposition 4.1 in then completed: in Points i) and ii) of procedure b) we find the index i^* mentionned in Step 1, using the criterion of Step 2. In Point iii) we compute the solution of the optimization problem using the results of Step 1.

References

- [A04] B. Arouna. Adaptative Monte Carlo method, a variance reduction technique. Monte Carlo Methods Appl. Vol. 10, No. 1 (2004), 1-24.
- [CGL07] C. Cannamela, J. Garnier and B. Looss. Controlled stratification for quantile estimation. Preprint (2007), submitted to Annals of Applied Statistics.
- [G04] P. Glasserman. Monte Carlo methods in financial engineering. Springer Verlag (2004).
- [GHS99] P. Glasserman, P. Heidelberger and P. Shahabuddin. Asymptotic Optimal Importance Sampling and Stratification for Pricing Path-Dependent Options. Mathematical Finance, Vol. 9, No. 2 (1999), 117-152.