

Molecular phylogeography of Mediterranean and Eastern Atlantic sponges of the genus Aplysina.

P. Chevaldonne, C. Lejeusne, Y. Pillon, C. Dehollain, C. Lecroisey, Caroline Rocher, D. Aurelle, A. Chenuil, T. Perez, Nicole Boury-Esnault, et al.

▶ To cite this version:

P. Chevaldonne, C. Lejeusne, Y. Pillon, C. Dehollain, C. Lecroisey, et al.. Molecular phylogeography of Mediterranean and Eastern Atlantic sponges of the genus Aplysina.. Custodio, M.R. et al. (Eds.). 7th International Sponge Symposium, 2006, Buzios, Brazil. pp.273, 2006. hal-00093794

HAL Id: hal-00093794

https://hal.science/hal-00093794

Submitted on 23 Jan 2023

HAL is a multi-disciplinary open access archive for the deposit and dissemination of scientific research documents, whether they are published or not. The documents may come from teaching and research institutions in France or abroad, or from public or private research centers. L'archive ouverte pluridisciplinaire **HAL**, est destinée au dépôt et à la diffusion de documents scientifiques de niveau recherche, publiés ou non, émanant des établissements d'enseignement et de recherche français ou étrangers, des laboratoires publics ou privés.





Molecular phylogeography of Mediterranean and Eastern Atlantic sponges of the genus Aplysina

Pierre Chevaldonné, Christophe Lejeusne

Yohan Pillon, Charlotte Dehollain, Claire Lecroisey Caroline Rocher, Didier Aurelle, Anne Chenuil Thierry Pérez, Nicole Boury-Esnault, Jean Vacelet






Aplysina spp. (Verongida: Aplysinidae) are common Demospongiae represented by 2 described species in the Mediterranean and nearby Atlantic. A. aerophoba, shallow and photophilic, is known fr and in the Macaronesian archipelagos, down to Senegal on the West African coast. A. ilic, is known from the entire Mediterranean ntical except for a slightly different color and shape, usually lacks symbiotic Cyanobacteria, and has a very different ecology. A. cavernicola is sciaphilic, being often found at cave entrance or under shaded overhangs. It has been reported from the Mediterranean in the western basin to the Gibraltar Straits, in the Adriatic and the Aegean Seas. In some areas such as the NW basin, the two species have very contrasting ecolo makes them easy to identify. However in areas such as the eastern basin or the Adriatic, the ecological transition is not so sharp and identification is sometimes difficult. Because the main difference lies in their ecology, it has been proposed by some authors to synonimize the 2 species, but the matter has remained unsettled. a (here mentioned as "n. sp.") has been found in the Atlantic from the Basque Country to the Algarve coast of Portugal and Madeira. It has the ecology of *A. cavernicola* but it is much smaller, encrusting, with long budding filaments. Very similar species of *Aplysina* occur in the Carribean, across the Atlantic, where the diversity of Verongida is high. For comparative purposes, we could study Verongida from the Carribean, Western Australia, and a putative Aplysina aerophoba from Senegal.

e relationships between these taxa were sorted out with the help of several molecular markers. No single marker proved to be efficient and informative enough, but the combination of information obtained from the mitochondrial gene of the Cytochrome Oxydase I (COI), the Internal Transcribed Spacer 2 (ITS2) of ribosomal DNA, 18S rRNA gene (18S), and a minisatellite (Miac1), could provide significant insights on these relationships.

Sampling area	Taxon	COI	ITS2	188	Miac1
Lebanon (Batroun)	A. aerophoba				X
Adriatic (Pula)	A. aerophoba	X			X
Adriatic (Dugi Otok)	A. cavemicola	X			X
Adriatic (Vis)	A. cavemicola	X	X		X
Corsica (Scandola)	A. aerophoba		X		X
	A. cavernicola				X
Italy (Portovenere)	A. cavernicola				X
France (Villefranche)	A. cavernicola		X		X
France (Port-Cros)	A. aerophoba	X			X
	A. cavemicola		X	X	X
France (Marseille)	A. aerophoba				X
	A. cavemicola	X			X
France (Banyuls)	A. aerophoba	X			X
Catalogna (Medes Is.)	A. aerophoba	X	X		X
	A. cavemicola	X	X		X
Basque Country (Fr.)	Aplysina n. sp.	X	X	X	X
Portugal (Berlenga)	Aplysina n. sp.	X	X	X	X
Portugal (Algarve)	Aplysina n. sp.	X	X		X
Madeira	A. aerophoba	X			X
	Aplysina n. sp.				X
Senegal	A. aerophoba?	X			
Carribean (Martinique)	A. fistularis	X	X		X
	Aplysina sp. CAR		X		X
	Verongula rigida	X	X		
Western Australia	Aplysina sp. WAM1	X			
	Aplysina sp. WAM2	X			
	Suberea laboutei		X		

The success of each marker was highly irregular. Some samples worked well for one and not for another. Cloning PCR products was necessary for COI, ITS2 and 18S listed here) did not amplify Phylogenetic trees were constructed using different methods (only Neighbour Joining shown here) all producing congruent results



Mitochondrial COI proved to be rather poorly informative at the peri-specific level: it failed to discriminate the small Aplysina n. sp. from A. aerophoba, and the differentiation between A. aerophoba and A. cavernicola is very weak. The sample from Senegal appears not to A. aerophoba, according to COI. It is placed close to the A. fistularis from the Carribean. This will require further studies. COI consistently discriminates A. cavernicola from the group A. aerophoba / Aplysina n.sp. even when samples came from the same location. There are however two exceptions (black arrows) where Croatian, positively identified, A. aerophoba grouped with the A. cavernicola sequences.

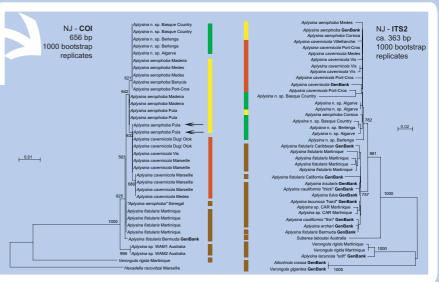
ITS-2 results were difficult to analyse due to the presence of multiple copies in the genome. It also failed to adequately resolve the relationships between our 3 target taxa. However, our 3 taxa are well separated from the series of Aplysina species found in the Carribean and California. Also, ITS2 brings Suberea (family Aplysinellidae) closer to Aplysina than to Verongula (both in Aplysinidae). Finally the GenBank A. lacunosa "soft" appears to be a


18S results (not shown) were not clear cut and require further work. They suggest *Aplysina* n. sp. is indeed well separated from *A. aerophoba* and *A. cavernicola* but they failed to unambiguously discriminate between the latter two species











The Miac 1 minisatellite finally allowed us to get an answer concerning the three taxa of Aplysina present in the Mediterranean and nearby Atlantic: the three taxa must be 3 different valid Aplysina. Allele frequencies are indeed very different even when the sponges are found in sympatry. Although such results are preliminary (more is to be learned from microsatellites currently being obtained), the value of I calculated between A. aerophoba and A. cavernicola is more in the range known for interspecific indentities rather than for intraspecific ones. Also, COI was interesting in providing a possible case of hybrids between the 2 species in the Adriatic, although this remains to be further confirmed. COI and ITS2 seem to be useful markers at the inter-specific or sometimes intra-specific levels for some groups of sponges. They are however not variable enough for some

Acknowledgements are due to the many people who assisted us diving or provided sponge samples: R. Graille, F. Zuberer, B. De Ligondes, J. Garrabou, T. Bakran-Petricioli, P. Louisy, A. V. Ereskovsky, M.N. de Casamajor, R. Calado, A.J. Almeida, M.J. Biscoito, R. Araujo, J.G. Harmelin, H. Zibrowius, C.N. Bianchi, G. Bitar, P. Petit de Voize, R. Lion, J. Fromont, the guards at Berlenga Natural Reserve, and the City Museum of Funchal. Financial support was provided by the French Institute for Biodiversity, Total, and the French-Portuguese Program "Study of shallow-water cave communities of Madeira".