

# A effect in the cosmological expansion of voids Henri-Hugues Fliche, Roland Triay

### ► To cite this version:

Henri-Hugues Fliche, Roland Triay. $\Lambda$  effect in the cosmological expansion of voids. 2010. hal-00087023v4

## HAL Id: hal-00087023 https://hal.science/hal-00087023v4

Preprint submitted on 2 Oct 2010 (v4), last revised 10 Nov 2010 (v5)

**HAL** is a multi-disciplinary open access archive for the deposit and dissemination of scientific research documents, whether they are published or not. The documents may come from teaching and research institutions in France or abroad, or from public or private research centers. L'archive ouverte pluridisciplinaire **HAL**, est destinée au dépôt et à la diffusion de documents scientifiques de niveau recherche, publiés ou non, émanant des établissements d'enseignement et de recherche français ou étrangers, des laboratoires publics ou privés.

## $\Lambda$ effect in the cosmological expansion of void

#### Henri-Hugues FLICHE

LMMT<sup>\*</sup>, Fac. des Sciences et Techniques de St Jérôme, av. Normandie-Niemen, 13397 Marseille Cedex 20, France

#### $\textbf{Roland} \ TRIAY$

Centre de Physique Théorique<sup>†</sup>, CNRS Luminy Case 907, 13288 Marseille Cedex 9, France E-mail: triay@cpt.univ-mrs.fr

ABSTRACT: We investigate the dynamical effect of the cosmological constant  $\Lambda$  on a single spherical vacuum void evolving in the universe within a global solution of Newton-Friedmann models. As a result, the main characteristic is that the void expands with a huge initial burst up to match asymptotically the Hubble flow. The size of voids increases with  $\Omega_{\circ}$  and with  $\Lambda$ , which is interpreted as respectively by the gravitational attraction of borders from outside regions and by the gravitational repulsion of vacuum from the inner region. The  $\Lambda$ -effect on the kinematics intervenes significantly by amplifying the expansion rate at redshift  $z \sim 1.7$  for a background density parameter  $\Omega_{\circ} \sim 0.3$ . For a class of parameters values, which corresponds in GR to spatially closed Friedmann models, it is interesting to note that a test particle in the inner region moves toward the border. Such a peculiar feature shows that the empty regions are swept out ; which stands as a stability criterion.

**KEYWORDS:** cosmic web, cosmological parameters from LSS, cosmological simulations, cosmological perturbation theory.

<sup>\*</sup>UPRES EA 2596

 $<sup>^{\</sup>dagger}$ Unité Mixte de Recherche (UMR 6207) du CNRS, et des universités Aix-Marseille I, Aix-Marseille II et du Sud Toulon-Var. Laboratoire affilié à la FRUMAM (FR 2291).

### Contents

1.	Introduction			1
2.	Eul	er-Poi	sson equations system	2
	2.1	Newto	on-Friedmann and Vacuum models	4
3.	Spherical voids in Newton-Friedman universe			4
	3.1	Dynai	mical model	5
	3.2 Qualitative analysis		6	
		3.2.1	Kinematics	7
		3.2.2	Dichotomy between cosmological parameters	8
		3.2.3	Dependence on initial conditions	10
		3.2.4	Synthesis	11
	3.3	Discu	ssion	12
4.	Conclusion			12
<b>A</b> .	Cov	variant	formulation of Euler-Poisson equations system	12

### 1. Introduction

One may wonder whether the voids would be the most suitable structures to be studied for improving the study the formation process of large cosmological structures. Indeed, foam like patterns with *large empty regions* are present in the distribution of observed galaxies at scales up to 100 Mpc (see *e.g.*, [33, 16, 17, 7, 26, 5, 15, 4]). Investigations have been performed – on their statistical properties, by improving identification techniques (see *e.g.*, [24]), by exploring their formation process in a  $\Lambda$ CDM model through N-body simulations (see *e.g.*, [13, 32, 12, 20, 3, 35, 23]), and by probing their origins (see *e.g.*, [22]); – on the kinematics of giant voids (see *e.g.*, [18]); – and on their dynamics, by testing models of void formation (see *e.g.*, [1, 11, 2]).

Herein, we propose to obtain a *global solution* describing the Newtonian dynamics of a spherical void in an expanding universe. The relevance of such a study in the context of cosmological structures can be justified as follows. From a theoretical point of view, it is clear that the dynamics of a single void does not allow to understand the evolution of a foam like structure but it turns out to be necessary as a first step to investigate such a toy model, however. From a standpoint of modeling observations, it appears that we can consider a homogeneous distribution of dust in which we can study the evolution of the void. Indeed, at larger scales, according to observations, the dynamic of the cosmological expansion can be described by the Friedmann-Lemaître (FL) model, despite the presence of large scale structures. The reason can be found on theoretical grounds, due to the fact that the recession of galaxies together with the black body spectrum of Cosmological Background Radiation ensure that FL model provides us with a suitable description of the universe [48].

Furthermore, the stability of FL models with respect to linear perturbations [19] enable us to use perturbative approaches in order to understand the large scale structures formation process. Such investigations are generally performed with numerical simulations based on a FL cosmological background in which the structures are embedded. However, since voids are not linear structures [1], a better understanding of the underlying dynamics requires a more adapted approach. With this in mind and the aim of understanding the effect of a cosmological constant  $\Lambda$  on the evolution of voids, we investigate the dynamics of *a single empty spherical shell* embedded in an uniformly distribution of dust which evolves with the cosmological expansion.

Our model is based on solutions of Euler-Poisson equations system for whom kinematics satisfy Hubble (cosmological) law. Except for the description of the gravitational waves, FL models can be described within such a framework (see *e.g.* [21]) and Newtonian treatment of perturbations leads to similar results as those obtained in general relativity (GR) [9]. Analogous problems have been investigated in GR [27, 28, 29, 30, 31] but with a different aim with respect to the cosmological constant effect on the dynamics of the void (empty bubble).

#### 2. Euler-Poisson equations system

The motion of a pressureless medium (dust) is described by its specific density  $\rho = \rho(\vec{r}, t)$ and velocity  $\vec{v} = \vec{v}(\vec{r}, t)$  at position  $\vec{r}$  and time t. These fields are constrained by Euler-Poisson-Newton (EPN) equations system: *i.e.* Euler equations system<sup>1</sup>

$$\frac{\mathrm{d}\rho}{\mathrm{d}t} = \frac{\partial\rho}{\partial t} + \mathrm{div}\left(\rho\vec{v}\right) = 0 \tag{2.1}$$

$$\frac{\mathrm{d}\vec{v}}{\mathrm{d}t} = \frac{\partial\vec{v}}{\partial t} + \frac{\partial\vec{v}}{\partial\vec{r}}\vec{v} = \vec{g}$$
(2.2)

where  $\vec{g} = \vec{g}(\vec{r}, t)$  stands for the gravitational field, and they satisfy the modified Poisson-Newton equations system

$$\operatorname{rot} \vec{g} = \vec{0} \tag{2.3}$$

$$\operatorname{div}\vec{g} = -4\pi \mathbf{G}\rho + \Lambda \tag{2.4}$$

where G is Newton constant of gravitation. The sign of the cosmological constant is chosen  $(\Lambda \ge 0)$  such that the vacuum gravitational effect is repulsive. Accordingly to the status of gravitational field (which is not a vector field), we have chosen a cartesian coordinates system where  $\vec{g} = \vec{0}$  at its origin, see A.

<sup>&</sup>lt;sup>1</sup>Note that in the second Euler equation, we have  $\left(\frac{\partial \vec{v}}{\partial \vec{r}}\right)_{j}^{i} = \frac{\partial v^{i}}{\partial r^{j}}$ .

In order to disentangle the evolution of structures from the cosmological expansion, it is convenient to write these equations with new coordinates, herein named *reference coordinates*. They are defined as follows

$$(t, \quad \vec{x} = \frac{\vec{r}}{a}), \qquad a = a(t) > 0, \qquad \dot{a}(t) \ge 0, \qquad a_{\circ} = a(t_{\circ}) = 1$$
 (2.5)

where a is a solution of Friedmann type differential equation

$$\dot{H} + H^2 - \frac{\Lambda}{3} + \frac{4\pi G}{3}\rho_0 a^{-3} = 0, \qquad H = \frac{\dot{a}}{a}$$
 (2.6)

and  $\rho_{\circ}$  stands for an arbitrary constant; herein, the dotted variables stand for time derivatives. This differential equation admits a integration constant

$$K_{\circ} = \frac{8\pi G}{3}\rho_{\circ} + \frac{\Lambda}{3} - H_{\circ}^{2}, \qquad H_{\circ} = H(a_{\circ})$$
 (2.7)

The integration of Eq. (2.6) provides us with Friedmann equation

$$H^{2} = \frac{\Lambda}{3} - \frac{K_{\circ}}{a^{2}} + \frac{8\pi G}{3} \frac{\rho_{\circ}}{a^{3}} \ge 0, \qquad H_{\infty} = \lim_{a \to \infty} H = \sqrt{\frac{\Lambda}{3}}$$
(2.8)

where  $H_{\infty}$  is the asymptotical value of the function H(a) when  $\Lambda > 0$ .

The differential equation given in Eq. (2.8) integrates by a quadrature, and the function a(t) is obtained as a reciprocal mapping. It depends on three parameters chosen among  $\Lambda$ ,  $\rho_{\circ}$ ,  $H_{\circ}$  and  $K_{\circ}$ , see Eq. (2.7). At this stage, it is important to mention that, excepted  $\Lambda$ , they do not identify with the cosmological parameters of FL model but they intervene solely in the choice of coordinates system. EPN equations system Eq. (2.1–2.4), reads in term of reference coordinates as follows

$$\frac{\partial \rho_{\rm c}}{\partial t} + \operatorname{div}\left(\rho_{\rm c} \vec{v}_{\rm c}\right) = 0 \tag{2.9}$$

$$\frac{\partial \vec{v}_{\rm c}}{\partial t} + \frac{\partial \vec{v}_{\rm c}}{\partial \vec{x}} \vec{v}_{\rm c} + 2H \vec{v}_{\rm c} = \vec{g}_{\rm c} \tag{2.10}$$

$$\overrightarrow{\text{rot}} \ \overrightarrow{g_{\text{c}}} = \vec{0} \tag{2.11}$$

$$\operatorname{div}\vec{g}_{\rm c} = -\frac{4\pi {\rm G}}{a^3} \left(\rho_{\rm c} - \rho_{\rm o}\right) \tag{2.12}$$

where "div" and " $\overrightarrow{rot}$ " denote the differential operators with respect to variable  $\vec{x}$ ,

$$\rho_{\rm c} = \rho a^3, \qquad \vec{v}_{\rm c} = \frac{\mathrm{d}\vec{x}}{\mathrm{d}t}$$
(2.13)

act respectively as the density and the velocity fields of the medium in the *reference frame*, and

$$\vec{g}_{\rm c} = \frac{\vec{g}}{a} + \left(\frac{4\pi {\rm G}}{3a^3}\rho_{\rm \circ} - \frac{\Lambda}{3}\right)\vec{x}$$
(2.14)

as the acceleration field.

#### 2.1 Newton-Friedmann and Vacuum models

In the reference frame, a uniform distribution of dust and an empty space are described, as obvious solutions of Eq. (2.9, 2.10, 2.11, 2.12), respectively by :

1. a Newton-Friedmann model (NF), which is defined by

$$\rho_{\rm c} = \rho_{\circ}, \qquad \vec{v}_{\rm c} = \vec{0}, \qquad \vec{g}_{\rm c} = \vec{0}$$
(2.15)

Herein, according to Eq. (2.8,2.13), a and H recover their usual interpretations as expansion parameter and Hubble parameter respectively,  $\rho_{\circ} = \rho a^3$  identifies to the density of sources in a comoving space (of scalar curvature  $K_{\circ}$ ). We focus our investigation to cosmological expansions  $\dot{a} \ge 0$ , which excludes bouncing solutions. Hence, an analysis on roots of third degree polynomials shows that

$$K_{\circ}^{3} < (4\pi \mathrm{G}\rho_{\circ})^{2} \Lambda \tag{2.16}$$

must be fulfilled. The kinematics has two distinct behaviors, characterized by the sign of  $K_{\circ}$ . Indeed, if  $K_{\circ} \leq 0$  then H decreases with time from primordial epochs by reaching its asymptotic value  $H_{\infty}$ . If  $K_{\circ} > 0$  then H reaches a minimum defined by

$$H_m = H_\infty \sqrt{1 - \frac{K_o^3}{\Lambda \left(4\pi \mathbf{G}\rho_o\right)^2}} < H_\infty$$
(2.17)

at  $a = 4\pi G\rho_0 K_0^{-1}$ , which defines the *loitering period*, and hence it reaches its asymptotic value  $H_\infty$  from downward. Let us remind that FL models are characterized by the following dimensionless parameters

$$\lambda_{\circ} = \frac{\Lambda}{3H_{\circ}^2}, \qquad \Omega_{\circ} = \frac{8\pi \mathrm{G}\rho_{\circ}}{3H_{\circ}^2}, \qquad k_{\circ} = \frac{K_{\circ}}{H_{\circ}^2} = \lambda_{\circ} + \Omega_{\circ} - 1$$
(2.18)

These notations are preferred to the usual  $\Omega_{\Lambda} = \lambda_{\circ}$  and  $\Omega_{K} = -k_{\circ}$  for avoiding ambiguities on the interpretation of cosmological parameters, see *e.g.*, [8],[10]. A dimensional analysis of Eq. (2.7) shows that the Newtonian interpretation of  $k_{\circ}$  corresponds to a *dimensionless binding energy* for the universe during its expansion; the lower  $k_{\circ}$  the faster the cosmological expansion. In FL world model,  $k_{\circ}$  stands for the dimensionless spatial curvature of the comoving space;  $k_{\circ} > 0$  characterizes a spatially closed universe.

2. a Vacuum model (V), which is defined by

$$\rho_{\rm c} = 0, \qquad \vec{v}_{\rm c} = (H_{\infty} - H) \, \vec{x}, \qquad \vec{g}_{\rm c} = \frac{4\pi {\rm G}}{a^3} \rho_{\circ} \vec{x} \tag{2.19}$$

#### 3. Spherical voids in Newton-Friedman universe

For avoiding misunderstandings in the interpretation of the dynamics, we use a covariant formulation of Euler-Poisson equations system (see A). The model of a spherical void embedded in a uniform distribution of dust is obtained by sticking together the V and NF models, both as local solutions of EPN equations system defined in Sec. 2.1. It accounts for the dynamics of their common border (*i.e.* the boundaries conditions), which is assumed to be a *shell* of null thickness.

#### 3.1 Dynamical model

We consider three distinct media : -a spherical thin shell (S) on which dust is uniformly distributed; -an empty space (V) inside; -and a uniform distribution of dust (NF) outside. For convenience in writing, each symbol S, V and NF denotes both the related medium and its model. They behave such that S makes the juncture of V with NF according to Eq. (2.15,2.19). The tension-stress on S is assumed to be negligible, which is characterised by a (symmetric contravariant) stress-energy tensor defined as follows

$$T_{\rm S}^{00} = (\rho_{\rm S})_c, \quad T_{\rm S}^{0j} = (\rho_{\rm S})_c v_c^j, \quad T_{\rm S}^{jk} = (\rho_{\rm S})_c v_c^j v_c^k$$
(3.1)

The background is described by the following stress-energy tensor

$$T_{\rm NF}^{00} = \rho_c, \quad T_{\rm NF}^{0j} = 0, \quad T_{\rm NF}^{jk} = 0$$
 (3.2)

Because the eulerian functional

$$\mathcal{T}(x \mapsto \gamma) = \int T_{\rm S}^{\mu\nu} \gamma_{\mu\nu} \mathrm{d}t \mathrm{d}S + \int T_{\rm NF}^{\mu\nu} \gamma_{\mu\nu} \mathrm{d}t \mathrm{d}V$$
(3.3)

vanishes when  $\gamma$  reads in the form  $\gamma_{\mu\nu} = \frac{1}{2} \left( \hat{\partial}_{\mu} \xi_{\nu} + \hat{\partial}_{\nu} \xi_{\mu} \right)$ , one has

$$\int_{S} \left( \left( \partial_{0}\xi_{0} + g_{c}^{j}\xi_{j} \right) + \left( \partial_{j}\xi_{0} + \partial_{0}\xi_{j} - 2H\xi_{j} \right) v_{c}^{j} + v_{c}^{j}v_{c}^{k}\partial_{j}\xi_{k} \right) (\rho_{S})_{c} dtx^{2} d\Omega$$

$$= -\int_{NF} \rho_{c}\partial_{0}\xi_{0} dtx^{2} dx d\Omega \qquad (3.4)$$

where  $d\Omega$  stands for the solid angle element (see A). The radial symmetry of solutions enables us to write the *reduced* peculiar velocity and acceleration of a test particle located on the shell as follows

$$\vec{v}_c = \alpha \vec{x}, \qquad \vec{g}_c = \beta \vec{x} \tag{3.5}$$

where the functions  $\alpha = \alpha(t)$  and  $\beta = \beta(t)$  must be determined. A by part integration of Eq. (3.4) provides us with

$$\int_{t_1}^{t_2} (\partial_0(\rho_{\rm S})_c + 3(\rho_{\rm S})_c \alpha - \rho_c \alpha x) x^2 \xi_0 dt$$

$$= \int_{t_1}^{t_2} \left( \partial_0 \left( (\rho_{\rm S})_c \alpha \right) + 4(\rho_{\rm S})_c \alpha^2 + 2H(\rho_{\rm S})_c \alpha - (\rho_{\rm S})_c \beta x^{-1} \right) x^3 \tilde{\xi} dt$$
(3.6)

where  $x = \|\vec{x}\|$  stands for the radius of S and  $\tilde{\xi} = \sqrt{\xi_1^2 + \xi_2^2 + \xi_2^2}$ . This equality must be fulfilled for all bounded time interval and compact support 1-form. Hence, we easily derive the conservation equations for the mass

$$\partial_0 (\rho_{\rm S})_c + (3(\rho_{\rm S})_c - \rho_c x) \,\alpha = 0 \tag{3.7}$$

and for the momentum

$$\frac{\mathrm{d}\alpha}{\mathrm{d}t} + \left(1 + \frac{\rho_c}{(\rho_{\rm S})_c}x\right)\alpha^2 + 2H\alpha + \frac{\beta}{x} = 0 \tag{3.8}$$

With Eq. (2.5), the calculation of the gravitational force from the entire shell acting on a particular point<sup>2</sup> provides us with

$$\beta = \frac{4\pi G}{a^3} \left( \frac{\rho_c}{3} - \frac{(\rho_S)_c}{2x} \right)$$
(3.9)

It is noticeable that  $(\rho_S)_c = \rho_c x/3$  ensures that the mass forming the shell comes from its interior<sup>3</sup>. It must be understood as a particular solution of Eq. (3.7) which is compatible with initial conditions provided by FL model. By focusing our investigation to such a model, Eq. (3.8) transforms

$$\frac{\mathrm{d}\alpha}{\mathrm{d}t} + 4\alpha^2 + 2H\alpha - \frac{2\pi\mathrm{G}}{3}\frac{\rho_c}{a^3} = 0 \tag{3.10}$$

With the dimensionless variable

$$\chi = 4 \frac{\alpha}{H_{\circ}} a^2 \tag{3.11}$$

where the ratio  $\alpha H_{\circ}^{-1}$  stands for the expansion rate of S in the reference frame, Eq. (3.10) transforms into a Riccati equation

$$\frac{\mathrm{d}\chi}{\mathrm{d}a} = \left(\Omega_{\circ} - \frac{\chi^2}{a}\right) \frac{1}{\sqrt{P(a)}} \tag{3.12}$$

where

$$P(a) = \lambda_0 a^4 - k_0 a^2 + \Omega_0 a, \qquad P(1) = 1$$
 (3.13)

According to Eq. (2.13, 3.11), one has

$$x = x_i \exp\left(\int_{a_i}^a \frac{\chi \mathrm{d}a}{4a\sqrt{P(a)}}\right) \tag{3.14}$$

where  $x_i = x(t_i)$  and  $a_i = a(t_i)$  stands for initial values (at time  $t = t_i$ ).

#### 3.2 Qualitative analysis

A meaningful qualitative analysis of the expansion of the void must be performed by means of dimensionless quantities. Herein, we chose the *magnification* X and the *expansion rate* Y, which are defined as follows

$$X = \frac{x}{x_i}, \qquad Y = \frac{\alpha}{H_o} \tag{3.15}$$

<sup>2</sup>The modified newtonian gravitation field reads  $\vec{g} = \left(\frac{\Lambda}{3} - \frac{\mathbf{G}m}{r^3}\right)\vec{r}$ 

$$\partial_0 \delta + 3\alpha \delta = 0$$

where

$$\delta = (\rho_{\rm S})_c - \frac{1}{3}\rho_c x = f(x_i) \exp\left(-3\int_{t_i}^t \alpha dt\right)$$

accounts for the excess/default of the shell density with respect to that formed from an uniform distribution of matter,  $f(x_i)$  stands for its initial value at  $t = t_i$ .

<sup>&</sup>lt;sup>3</sup>This property agrees with spherical voids originating from a uniformly distributed matter, although other behaviors can be envisaged. Indeed, Eq. (3.7) reads

Their diagrams versus the expansion parameter a characterize adequately the expansion dynamics of S; they are obtained from Eq. (3.12, 3.14) by numerical integration. They can be easily translated in term of cosmic time t since a(t) is a monotonic function of t in the present investigation. The initial conditions lie on the expansion rate  $Y_i$  and the formation date  $t_i$ , as expressed by means of  $a_i = a(t_i)$ . Herein, we investigate voids that initially expand with Hubble flow  $Y_i = 0$  at  $a_i = 0.003$ . Instead of having an exhaustive analysis with respect to cosmological parameters, we limit our investigation around the generally accepted values  $\lambda_o = 0.7$  and  $\Omega_o = 0.3$ .

The kinematics of the expansion is discussed in Sec. 3.2.1, the dependence on cosmological parameters (herein named  $\Omega$ -effect and  $\Lambda$ -effect respectively) in Sec. 3.2.2, the role of initial conditions in Sec. 3.2.3, and the results are synthesised in Sec. 3.2.4.

#### 3.2.1 Kinematics

The expansion velocity of the shell S with respect to its centre reads

$$\vec{v} = yH\vec{r}, \qquad y = 1 + \frac{Y}{h}, \qquad h = \frac{H}{H_{\circ}}$$

$$(3.16)$$

where y stands for the corrective factor to Hubble expansion. According to Fig. 1, which shows y versus a for  $\Omega_{\circ} = 0.3$  and for three values of  $\lambda_{\circ} \in \{0, 0.7, 1.4\}$ , S expands faster than Hubble expansion (*i.e.*, y > 1) all along its evolution. It starts with a huge increase of the velocity at early stages (such as a burst) with no significant dependence on  $\Lambda$ , and then it decreases for reaching asymptotically the Hubble flow<sup>4</sup>. The  $\Lambda$  effect is to delay

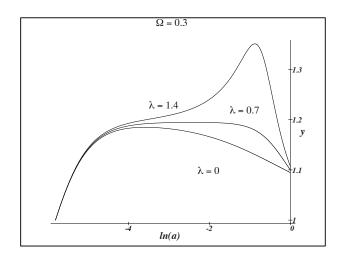


Figure 1: The corrective factor to Hubble expansion.

the decreasing of the expansion velocity of S. On the diagram, it is characterised by a protuberance on the curves at  $z \sim 1.7$  for  $\lambda_{\circ} > 0.7$  (*i.e.*,  $k_{\circ} > 0$ ), the larger the  $\lambda_{\circ}$  (*i.e.*,

<sup>&</sup>lt;sup>4</sup>Although the present epoch (a = 1) appears quite peculiar because of the relative proximity of these curves, this turns out to be solely an artefact since they (will) cross at a > 1 but not in a single point.

 $k_{\circ}$ ) the higher the bump. Such a feature is due to the existence of a minimum value  $H_m$  of Hubble parameter H, which is reached during the cosmological expansion and is related to a coasting period, see Eq. (2.17). With respect to observation of distant voids, the Doppler shift between the edge and the center of a spherical void which is observed at redshift zdoes not exceed

$$\Delta z = \frac{1}{(1+z)} \frac{v_c}{c} = \frac{XY}{1+z} \frac{x_i H_o}{c}$$
(3.17)

where c is the speed of the light.

#### 3.2.2 Dichotomy between cosmological parameters

The growth of spherical voids is investigated by means of X and Y diagrams with respect to cosmological parameters  $\Omega_{\circ}$  and  $\lambda_{\circ}$ , with the aim of disentangling their related effects.

1.  $\Omega$ -effect. — The dependence on the outward density is analyzed with a vanishing cosmological constant  $\lambda_{\circ} = 0$  and three values for the density parameter  $\Omega_{\circ} \in$  $\{0.15, 0.3, 0.45\}$ . The comparison of diagrams in Fig. 2 tell us that the larger the  $\Omega_{\circ}$ the larger the magnification X. Such an effect results from the attraction of shell

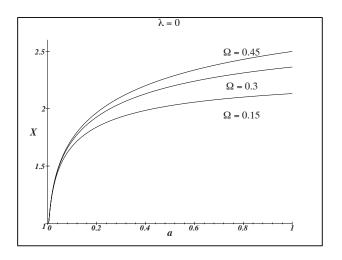


Figure 2: The magnification X — dependence on density.

particles toward denser regions. According to Fig. 3, the growth looks like a huge burst which freezes asymptotically up to matching Hubble expansion (Y = 0). Moreover, the larger the  $\Omega_{\circ}$  the larger the expansion rate. This trend is not significantly modified by other acceptable values of  $\lambda_{\circ}$ .

2. A-effect. — The dependence on the cosmological constant is analyzed at constant  $\Omega_{\circ} = 0.3$  and  $\lambda_{\circ} \in \{0, 0.7, 1.4\}$ . The comparison of diagrams in Fig. 4 shows that the larger the  $\lambda_{\circ}$  the larger the magnification X, which increases nonlinearly with  $\lambda_{\circ}$ . According to Fig. 5, the expansion rate Y does not characterize  $\Lambda$  since the related

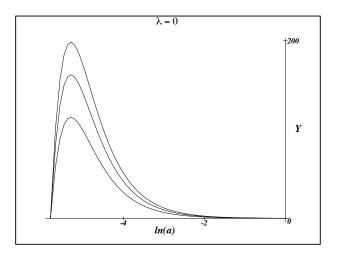


Figure 3: The expansion rate Y — dependence on density.

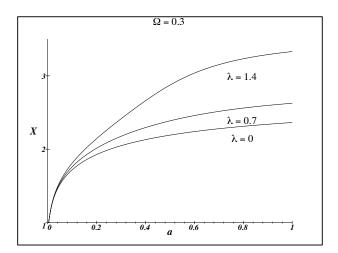


Figure 4: The magnification X — dependence on the cosmological constant.

curves do not disentangle. Its dependence on  $\Lambda$  is weak and appears later on the evolution, but it has a cumulative effect which is reflected on X, see Fig. 1.

According to Eq. (2.7), the dependence of the dynamics of S on the parameter  $k_{\circ}$  can be retrieved from above analysis; the higher  $k_{\circ}$  the faster the S expansion, and a similar effect for the magnification. Let us point out an interesting feature that characterizes the sign of  $k_{\circ}$  which appears on the motion in the reference frame of a test particle inside S. According to Eq. (2.19) :

• if  $k_{\circ} \leq 0$  then the test particle moves toward the centre of the void;

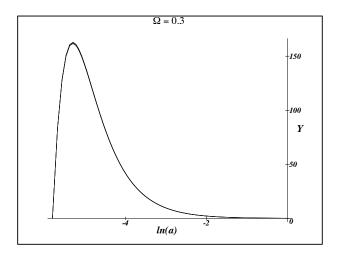


Figure 5: The expansion rate Y — dependence on the cosmological constant.

• if  $k_{\circ} >$  then it starts moving toward its border at date  $t = t^{\star}$  defined such that  $a(t^{\star}) = \frac{8}{3}\pi G\rho_{\circ}K_{\circ}^{-1}$ , which happens when Hubble expansion  $H < H_{\infty}$ . This feature, of sweeping out the inner part of S toward its border, stands for a stability criterion for voids which acts only for a spatially closed universe.

#### 3.2.3 Dependence on initial conditions

— Figure 6 shows three curves corresponding to formation dates  $a_i \in \{0.003, 0.03, 0.3\}$  by assuming  $\Omega_{\circ} = 0.3$ ,  $\lambda_{\circ} = 0.7$  and with  $Y_i = 0$ . As expected, the earlier the date of birth the larger the magnification X.

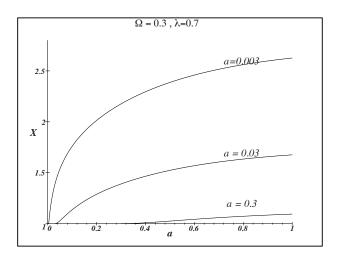


Figure 6: The magnification X — dependence on the formation date.

Figure 7 suggests the existence of a limiting curve  $a \mapsto Y$  defined by  $a_i = 0$ , which characterises  $\Omega_o$ . The expansion rate curves related to other formation dates are located in lower part and reach it asymptotically. One can expect that the effects on the dynamics of

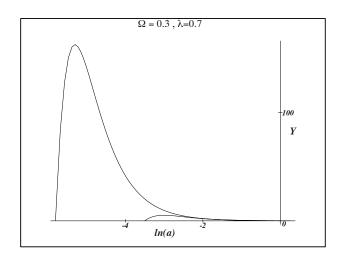


Figure 7: The expansion rate Y — dependence on the formation date.

growth resulting from reasonable initial expansion rates  $Y_i \neq 0$ , related to physical processes (e.g., supernovae explosions [46]), are negligible at primordial epoch<sup>5</sup>, what legitimises the initial condition  $Y_i = 0$  at  $a_i = 0.003$ . Evolutions with other initial conditions on  $Y_i$  can be deduced from that since any given point  $(a_i, Y_i)$  in the diagram belongs to a single evolution curve.

#### 3.2.4 Synthesis

– As a result, the expansion of a spherical empty region does not show a *linear regime*, but it starts with a huge burst which freezes asymptotically up to match Hubble expansion. Its radius (in the reference frame) x increases from an initial size  $x_i$  with the cosmological parameters  $\Omega_{\circ}$  and  $\lambda_{\circ}$ . The related individual effects can be interpreted respectively by the gravitational attraction from the outer parts and by the gravitational repulsion of its borders (or equivalently, the vacuum). The larger these parameters the higher the magnification  $X = x/x_i$ . The dynamics is sensitive to  $\Omega$ -effect at primordial epochs and to  $\Lambda$ -effect later on. The evolution of its expansion velocity with time in the reference frame  $\vec{v}_c = Y H_{\circ} \vec{x}$  does not characterise  $\lambda_{\circ}$  but  $\Omega_{\circ}$ . The cosmological constant intervenes mainly by delaying the decrease of the velocity expansion. The expansion rate evolutions related to formation dates show a common envelope curve which characterises the density parameter  $\Omega_{\circ}$ .

<sup>&</sup>lt;sup>5</sup>Since Hubble expansion is all the more important towards the past, the earlier the formation date the weaker this effect, according to Eq. (3.16).

#### 3.3 Discussion

It must be kept in mind that, based on two exact solutions of Euler-Poisson equations system, this model allows one to investigate properly the behaviour of a single spherical void. The connection conditions between the inner and the outer regions, which are investigated in a (covariant) Classical Mechanics, provides us unambiguously with the dynamics of the shell. Such a schema does not correspond to an embedding of a void in a cosmological background solution (as usual), but it stands for a non linear approach of NF models. However, while it can be useful in N-bodies simulations to improve voids dynamics, it requires stringent properties on the space distribution of neighboring matter and ignores GR effects. At this step, one expects that it can apply solely to spherical voids with reasonable size in order to guarantee reliable results.

With the aim of using the characteristics of voids to determine the values of the cosmological parameters, it is interesting to mention that the property of  $K_{\circ}$  of being an integration constant (see Eq. 2.7, 2.18) enables us to use  $k_{\circ}$  to classify the dynamics of the cosmological expansion. With this in mind, let us note that the spatially closed world models  $k_{\circ} > 0$  are characterized by a significant expansion of voids which reaches its maximum at redshift  $z \sim 1.7$  (with  $\Omega_{\circ} \sim 0.3$ ), the larger the  $\lambda_{\circ}$  (*i.e.*,  $k_{\circ}$ ) the higher the expansion rate. The inner part of voids shows a de Sitter expansion  $\vec{v} = \sqrt{\Lambda/3}\vec{r}$  which sweeps out it, what can be interpreted as a stability criterion.

#### 4. Conclusion

Using Euler-Poisson equations system with cosmological constant, we investigate the dynamics of an isotropic universe constituted by a spherical (empty) void surrounded by a uniform distribution of dust. It turns out that the behaviours of both regions (inside and outside the shell) coincide with Newton-Friedmann (NF) solutions, which ensures a consistent model. The dynamics of the void expansion is analyzed in the reference (comoving) frame

The general behaviour of the void expansion shows a huge initial burst, which freezes asymptotically up to match Hubble expansion. While the corrective factor to Hubble law on the shell depends weakly on the cosmological constant  $\Lambda$  at early stages, it enables us to disentangle significantly cosmological models around redshift  $z \sim 1.7$ . The magnification of spherical voids increases with the cosmological parameters related to the density and to the cosmological constant. In case of spatially closed Friedmann models, the empty regions are swept out, which provides us with a stability criterion. It could be applied to observational data, as long as the matter distribution in the outer region of the single void is reasonably uniform

#### A. Covariant formulation of Euler-Poisson equations system

Souriau's covariant formulation of Euler-Poisson equations[34] can be summarized as follows : The geometrical interpretation of Newton dynamics[6] shows that the component of gravitational field  $\vec{g}$  identify to the only non null Christoffel components of newtonian connexion

$$\Gamma_{00}^j = -g^j$$

Hence, one obtains their expression in the new coordinates system defined in Eq. (2.5), and the only non null components read

$$(\Gamma_c)_{k0}^j = H\delta_k^j, \qquad (\Gamma_c)_{00}^j = -g_c^j$$

Let  $\mathcal{T}$  be a functional<sup>6</sup> defined on the set of symmetric density tensors  $x \mapsto \gamma$  on newtonian spacetime  $\mathbb{R}^4$ 

$$\mathcal{T}(x \mapsto \gamma) = \int_{\mathbf{R}^4} T^{\mu\nu} \gamma_{\mu\nu} \mathrm{d}t \mathrm{d}V$$

where dtdV stands for the volume element and T for a symmetric contravariant tensors which accounts for the media. The measure density T is eulerian if and only if it vanishes for all covariant tensor fields which reads

$$\gamma_{\mu\nu} = \frac{1}{2} \left( \frac{\hat{\partial}\xi_{\nu}}{\partial x^{\mu}} + \frac{\hat{\partial}\xi_{\mu}}{\partial x^{\nu}} \right)$$

where  $\hat{\partial}$  stands for the covariant derivative<sup>7</sup> and  $x \mapsto \xi$  for a <u>compact support</u> 1-form. In such a case, it is obvious to show that

$$\frac{\hat{\partial}T^{\mu\nu}}{\partial x^{\mu}} = 0$$

is interpreted as Euler equations, in any coordinates systems.

#### References

- [1] N. Benhamidouche, B. Torresani, R. Triay Mon. Not. R. Astron. Soc. 302, 807 (1999)
- [2] K. Bolejko, Mon. Not. R. Astron. Soc. 370, 924 (2006)
- [3] J.M. Colberg, in *Outskirts of Galaxy Clusters : intense life in the suburbs*, Proc. IAU Coll. 195, 51 (2004) A. Diaferio, ed.
- [4] C. Conroy, A.L. Coil, M. White, J.A. Newman, R. Yan, M.C. Cooper, B.F. Gerke, M. Davis, D.C. Koo Astrophys. J. 635, 990 (2005)
- [5] D.J. Croton, M. Colless, E. Gaztaaga, C.M. Baugh, P. Norberg, I. K. Baldry, J. Bland-Hawthorn, T. Bridges, R. Cannon, S. Cole, C. Collins, W. Couch, G. Dalton, R. De Propris, S. P. Driver, G. Efstathiou, R. S. Ellis, C. S. Frenk, K. Glazebrook, C. Jackson, O. Lahav, I. Lewis, S. Lumsden, S. Maddox, D. Madgwick, J. A. Peacock, B. A. Peterson, W. Sutherland, K. Taylor, The 2dFGRS team, *Mon. Not. R. Astron. Soc.* **352**, 828 (2004)
- [6] C. Duval, H.P. Künzle, Rep. Math. Phys. 13, 351 (1978)

<sup>&</sup>lt;sup>6</sup>A functional is a real-valued function on a vector space, usually of functions. It is often used in the variational calculus, in particular in Mechanics.

<sup>&</sup>lt;sup>7</sup>Let us remind the definition of the covariant derivative  $\frac{\partial \xi_{\nu}}{\partial x^{\mu}} = \frac{\partial \xi_{\nu}}{\partial x^{\mu}} + \Gamma^{\lambda}_{\mu\nu} \xi_{\lambda}$ 

- [7] PJ. Einasto, in Proc. of Ninth Marcel Grossmann Meeting on General Relativity, p. 291.
   Edits. V.G. Gurzadyan, R.T. Jantzen, Ser. Edit. R. Ruffini. World Scientific (2002)
- [8] H.H. Fliche, J.M. Souriau, Astron. & Astrophys. 78, 87 (1979)
- [9] H.H. Fliche, in Évaluation des paramètres cosmologiques à l'aide des propriété optiques des quasars. Fluctuations des modèles de Friedmann-Lemaître, thèse d'état – Univ. de Provence (1981)
- [10] H.H. Fliche, J.M. Souriau, R. Triay, Astron. & Astrophys. 108, 256 (1982)
- [11] Y.Friedmann, T. Piran, Astrophys. J. 548, 1 (2001)
- [12] D.M. Goldberg, M.S. Vogeley Astrophys. J. 605, 1 (2004)
- [13] S. Gottlöber, E.L. Lokas, A. Klypin, Y. Hoffman, Mon. Not. R. Astron. Soc. 344, 715 (2003)
- [14] V. Icke, Mon. Not. R. Astron. Soc. 206, 1 (1984)
- [15] J. Jaaniste, M. Einasto, J. Einasto, Astroph. Space Sci. 290, 187 (2004)
- [16] M. Joevee, J. Einasto, in *The Large Scale Structure of the Universe*. IAU Symp. **79**, 241.
   Eds. M.S. Longair & J. Einasto (1978)
- [17] R.P. Kirshner, A. Oemler, P.L. Shechter, S.A. Shechtman Astrophys. J. 248, L57 (1981)
- [18] H. Mathis, J. Silk, L.M. Griffiths, M. Kunz, Astron. Astrophys. 382, 389 (2002)
- [19] E.M. Lifchitz, I.M. Khalatnikov, Usp. Fiz. Nauk. 80, 391 (1963); Adv. Phys. 12, 185 (1963)
- [20] H. Mathis, J. Silk, L.M. Griffiths, M. Kunz, Mon. Not. R. Astron. Soc. 350, 287 (2004)
- [21] W.H. Mc Crea, Astron. J. 60, 271 (1955)
- [22] L.M. Ord, M. Kunz, H. Mathis, J. Silk, Pub. Astron. Soc. Austr. 22, 2,166 (2005)
- [23] N.D. Padilla, L. Ceccarelli, D.G. Lambas, Mon. Not. R. Astron. Soc. 363, 977 (2005)
- [24] S. G. Patiri, J. E. Betancort-Rijo, F. Prada, A. Klypin, S. Gottlöber, Mon. Not. R. Astron. Soc. / 369, 335 (2006)
- [25] P. J. E. Peebles Astrophys. J. 557, 495 (2001)
- [26] R.R. Rojas, M.S. Vogeley, F. Hoyle, J. Brinkmann, Astrophys. J. 617, 50 (2004)
- [27] H. Sato, Prog. Theor. Phys., 68, 236 (1982)
- [28] K. Maeda, M. Sasaki and H. Sato, Prog. Theor. Phys., 69, 89 (1982)
- [29] K. Maeda and H. Sato, Prog. Theor. Phys., 70, 772 (1983)
- [30] H. Sato and K. Maeda, Prog. Theor. Phys., 70, 119 (1983)
- [31] K. Maeda, GRG, 18, 9,931 (1986)
- [32] S.F. Shandarin, J.V. Sheth, V. Sahni, Mon. Not. R. Astron. Soc. 353, 162 (2004)
- [33] R.M. Soneira, P.J.E. Peebles, Astron. J. 83, 845 (1978)
- [34] J.-M. Souriau, (French) C. R. Acad. Sci. Paris Sér. A , p. 751 (1970); (French) C. R. Acad. Sci. Paris Sér. A , p.1086 (1970); "Milieux continus de dimension 1, 2 ou 3 : statique et dynamique" in Actes du 13ème Congrés Français de Mécanique, AUM, Poitiers-Futuroscope, p.41 (1997)

- [35] R. van de Weygaert, R. Sheth, and E. Platen, in *Outskirts of Galaxy Clusters : intense life in the suburbs*, Proc. IAU Coll. 195, 1 (2004) A. Diaferio, ed.
- [36] Zeldovich, Ya.B. Sov. Phys. Uspekhi 11, 381 (1968)
- [37] Felten and Isaacman Rev. Mod. Phys. 58, 689 (1986)
- [38] K. Lake and R. Pim, Astrophys. J., 298, 439 (1985)
- [39] R. Pim and K. Lake, Astrophys. J., 304, 75 (1986)
- [40] R. Pim and K. Lake, Astrophys. J., 330, 625 (1988).
- [41] F. Occhionero, P. Santangelo and N. Vittorio, Astron. Astrophys. 117, 365 (1983).
- [42] W.B. Bonnor and A. Chamorro, Astrophys. J., 361, 21 (1990).
- [43] A. Chamorro, Astrophys. J. 383, 51 (1991).
- [44] H. Martel and I. Wasserman, Astrophys. J., 348, 1 (1990).
- [45] E. Bertschinger, Astrophys. J. Suppl., 58, 1 (1985).
- [46] J.P. Ostriker and L.L. Cowie, Astrophys. J., 243, L127 (1981).
- [47] Jaan Einasto, astro-ph/0609686
- [48] J.M. Souriau, Mécanique Statistique, Groupe de Lie et Cosmologie, in Géométrie symplectique et physique mathématique. Coll. Int. CNRS 237, 59 (1974).