

# Generalization error bounds in semi-supervised classification under the cluster assumption

Philippe Rigollet

# ▶ To cite this version:

Philippe Rigollet. Generalization error bounds in semi-supervised classification under the cluster assumption. 2007. hal-00022528v3

# HAL Id: hal-00022528 https://hal.science/hal-00022528v3

Preprint submitted on 24 Jan 2007 (v3), last revised 5 Jul 2007 (v4)

HAL is a multi-disciplinary open access archive for the deposit and dissemination of scientific research documents, whether they are published or not. The documents may come from teaching and research institutions in France or abroad, or from public or private research centers. L'archive ouverte pluridisciplinaire **HAL**, est destinée au dépôt et à la diffusion de documents scientifiques de niveau recherche, publiés ou non, émanant des établissements d'enseignement et de recherche français ou étrangers, des laboratoires publics ou privés.

# Generalization error bounds in semi-supervised classification under the cluster assumption

Philippe Rigollet \*
January 24, 2007

#### Abstract

We consider semi-supervised classification when part of the available data is unlabeled. These unlabeled data can be useful for the classification problem when we make an assumption relating the behavior of the regression function to that of the marginal distribution. Seeger (2000) proposed the well-known *cluster assumption* as a reasonable one. We propose a mathematical formulation of this assumption and a method based on density level sets estimation that takes advantage of it to achieve fast rates of convergence both in the number of unlabeled examples and the number of labeled examples.

**Key Words:** Semi-supervised learning, statistical learning theory, classification, cluster assumption, generalization bounds.

# 1 Introduction

Semi-supervised classification has been of growing interest over the past few years and many methods have been proposed. The methods try to give an answer to the question: "How to improve classification accuracy using unlabeled data together with the labeled data?". Unlabeled data can be used in different ways depending on the assumptions on the model. There are mainly two approaches to solve this problem. The first one consists in using the unlabeled data to reduce the *complexity* of the problem in a broad sense. For instance, assume that we have a set of potential classifiers and we want to aggregate them. In that case, unlabeled data is used to measure the *compatibility* between the classifiers and reduces the complexity of the set of candidate classifier (see, e.g., Balcan and Blum, 2005; Blum and Mitchell, 1998). Unlabeled data can also be used to reduce the dimension of the problem (see, e.g., Belkin and Niyogi, 2004), which is another way to reduce complexity. In the cited paper, it is assumed that the data actually live on a submanifold of low dimension.

The second approach is the one that we use here. It assumes that the data contains clusters that have homogeneous labels and the unlabeled observations are used to identify these clusters. This is the so-called *cluster assumption*. This idea can be put in practice in several ways giving rise to various methods. The simplest is the one presented here: estimate the clusters, then label each cluster uniformly. Most of these methods use Hartigan's (Hartigan, 1975) definition of clusters, namely the connected components of the density level sets. However, they use a parametric (usually mixture) model to estimate the underlying density which can be far from reality. Moreover, no

<sup>\*</sup>Laboratoire de Probabilités et Modèles aléatoires, UMR 7599, Université Paris 6, case 188, 4, pl. Jussieu, F-75252 Paris Cedex 5, France. Email: rigollet@ccr.jussieu.fr. Part of this work was done when the author was visiting researcher at Department of Statistics, University of California, Berkeley, CA 94720-1776, USA (Fund by France-Berkeley fund).

generalization error bounds are available for such methods. In the same spirit, Tipping (1999) and Rattray (2000) propose methods that learn a distance using unlabeled data in order to have intracluster distances smaller than inter-clusters distances. The whole family of graph-based methods aims also at using unlabeled data to learn the distances between points. The edges of the graphs reflect the proximity between points. For a detailed survey on graph methods we refer to Zhu (2005). Finally, we mention kernel methods, where unlabeled data are used to build the kernel. Recalling that the kernel measures proximity between points, such methods can also be viewed as learning a distance using unlabeled data (see Bousquet et al., 2004; Chapelle and Zien, 2005; Chapelle et al., 2006).

The cluster assumption can be interpreted in another way, i.e., as the requirement that the decision boundary has to lie in low density regions. This interpretation has been widely used in learning since it can be used in the design of standard algorithms such as Boosting (d'Alché Buc et al., 2001; Hertz et al., 2004) or SVM (Bousquet et al., 2004; Chapelle and Zien, 2005), which are closely related to kernel methods mentioned above. In these algorithms, a greater penalization is given to decision boundaries that cross a cluster. For more details, see, e.g., Seeger (2000); Zhu (2005); Chapelle et al. (2006). Although most methods make, sometimes implicitly, the cluster assumption, no formulation in probabilistic terms has been provided so far. The formulation that we propose in this paper remains very close to its original text formulation and allows to derive generalization error bounds. We also discuss what can and cannot be done using unlabeled data. One of the conclusions is that considering the whole excess-risk is too ambitious and we need to concentrate on a smaller part of it to observe the improvement of semi-supervised classification over supervised classification.

Outline of the paper. After describing the model, we formulate the cluster assumption and discuss why and how it can improve classification performance in the Section 2. The main result of this section is Proposition 2.1 which essentially states that the effect of unlabeled data on the rates of convergence cannot be observed observed on the whole excess-risk. We therefore introduce the cluster excess-risk which corresponds to a part of the excess-risk that is interesting for this problem. In Section 3, we study the population when the clusters are perfectly known, to get an idea of our target. Indeed, such a population case corresponds in some way to the case when the amount of unlabeled data is infinite. Section 4 contains the main result: after having defined the clusters in terms of density level sets, we propose an algorithm for which we derive rates of convergence for the cluster excess-risk as a measure of performance. An example of consistent density level set estimators is given in Section 5. Section 6 is devoted to discussion on the choice of  $\lambda$  and possible improvements. Proofs of the results are gathered in Section 7.

Notation. Throughout the paper, we denote positive constants by  $c_j$ . We write  $\Gamma^c$  for the complement of the set  $\Gamma$ . For two sequences  $(u_p)_p$  and  $(v_p)_p$  (in that paper, p will be m or n), we write  $u_p = O(v_p)$  if there exists a constant C > 0 such that  $u_p \leq Cv_p$  and we write  $u_p = \widetilde{O}(v_p)$  if  $u_p \leq C(\log p)^{\alpha}v_p$  for some constants  $\alpha > 0$ , C > 0. Moreover, we write  $u_p = o(v_p)$ , if there exists a non negative sequence  $(\varepsilon_p)_p$  that tends to 0 when p tends to infinity and such that  $|u_p| \leq \varepsilon_p |v_p|$ . Thus, if  $u_p = \widetilde{O}(v_p)$ , we have  $u_p = o(v_p p^{\beta})$ , for any  $\beta > 0$ .

# 2 The model

Let (X,Y) be a random couple with joint distribution P, where  $X \in \mathcal{X} \subset \mathbb{R}^d$  is a vector of d features and  $Y \in \{0,1\}$  is a label indicating the class to which X belongs. The distribution P of the random couple (X,Y) is completely determined by the pair  $(P_X,\eta)$  where  $P_X$  is the marginal distribution of X and  $\eta$  is the regression function of Y on X, i.e.,  $\eta(x) \triangleq P(Y = 1|X = x)$ . The goal

of classification is to predict the label Y given the value of X, i.e., to construct a measurable function  $g: \mathcal{X} \to \{0,1\}$  called a *classifier*. The performance of g is measured by the average classification error

$$R(g) \triangleq P(g(X) \neq Y)$$
.

A minimizer of the risk R(g) over all classifiers is given by the Bayes classifier  $g^*(x) = \mathbb{I}_{\{\eta(x) \geq 1/2\}}$ , where  $\mathbb{I}_{\{\cdot\}}$  denotes the indicator function. Assume that we have a sample of n observations  $(X_1, Y_1), \ldots, (X_n, Y_n)$  that are independent copies of (X, Y). An empirical classifier is a random function  $\hat{g}_n : \mathcal{X} \to \{0, 1\}$  constructed on the basis of the sample  $(X_1, Y_1), \ldots, (X_n, Y_n)$ . Since  $g^*$  is the best possible classifier, we measure the performance of an empirical classifier  $\hat{g}_n$  by its excess-risk

$$\mathcal{E}(\hat{g}_n) = \mathbb{E}_n R(\hat{g}_n) - R(g^*),$$

where  $\mathbb{E}_n$  denotes the expectation with respect to the joint distribution of the sample  $(X_1, Y_1), \ldots, (X_n, Y_n)$ . We denote hereafter by  $\mathbb{P}_n$  the corresponding probability.

In many applications, a large amount of unlabeled data is available as well as a small set of labeled data  $(X_1, Y_1), \ldots, (X_n, Y_n)$  and the goal of semi-supervised classification is to use unlabeled data to improve the performance of classifiers. Thus, we observe two independent samples  $\mathbb{X}_l = \{(X_1, Y_1), \ldots, (X_n, Y_n)\}$  and  $\mathbb{X}_u = \{X_{n+1}, \ldots, X_{n+m}\}$ , where n is rather small and typically  $m \gg n$ . Most existing theoretical studies of supervised classification use empirical processes theory (Devroye et al., 1996; Vapnik, 1998; van de Geer, 2000; Boucheron et al., 2005) to obtain rates of convergence for the excess-risk that are polynomial in n. Typically these rates are of the order  $O(1/\sqrt{n})$  and can be as small as  $\widetilde{O}(1/n)$  under some low noise assumptions (cf., e.g., Tsybakov, 2004; Audibert and Tsybakov, 2005). However, simulations indicate that much faster rates should be attainable when the unlabeled data is used to identify homogeneous clusters. Of course, it is well known that in order to make use of the additional unlabeled observations, we have to make an assumption on the dependence between the marginal distribution of X and the joint distribution of (X, Y). Seeger (2000) formulated the rather intuitive cluster assumption as follows<sup>1</sup>

Two points  $x, x' \in \mathcal{X}$  should have the same label y if there is a path between them which passes only through regions of relatively high  $P_X$ .

This assumption, in its raw formulation cannot be exploited in the probabilistic model since (i) the labels are random variables Y, Y' so that the expression "should have the same label" is meaningless unless  $\eta$  takes values in  $\{0,1\}$  and (ii) it is not clear what "regions of relatively high  $P_X$ " are. To match the probabilistic framework, we propose the following modifications

- (i)  $P[Y = Y'|X, X' \in C] \ge P[Y \ne Y'|X, X' \in C]$ , where C is a cluster.
- (ii) Define "regions of relatively high  $P_X$ " in terms of density level sets.

Assume for the moment that we know what the clusters are, so that we do not have to define them in terms of density level sets. This will be done in Section 4. Let  $T_1, T_2, \ldots$ , be a countable family of subsets of  $\mathcal{X}$ . We now make the assumption that the  $T_i$ 's are clusters of homogeneous data.

Cluster Assumption (CA) Let  $T_j, j = 1, 2, ...$ , be a collection of measurable sets (clusters) such that  $T_j \subset \mathcal{X}, j = 1, 2, ...$  Then the function  $x \in \mathcal{X} \mapsto \mathbb{I}\{\eta(x) \geq 1/2\}$  takes a constant value on each of the  $T_j, j = 1, 2, ...$ 

It is not hard to see that the cluster assumption (CA) is equivalent to the following assumption.

<sup>&</sup>lt;sup>1</sup>the notation is adapted to the present framework

Let  $T_j, j = 1, 2, ...$ , be a collection of measurable sets such that  $T_j \subset \mathcal{X}, j = 1, 2, ...$  Then, for any j = 1, 2, ..., we have

$$P[Y = Y'|X, X' \in T_j] \ge P[Y \ne Y'|X, X' \in T_j].$$

A question remains: what happens outside of the clusters? Define the union of the clusters,

$$C = \bigcup_{j \ge 1} T_j \tag{2.1}$$

and assume that we are in the problematic case,  $P_X(\mathcal{C}^c) > 0$  such that the question makes sense. Since the cluster assumption (CA) says nothing about what happens outside of the set  $\mathcal{C}$ , we can only perform supervised classification on  $\mathcal{C}^c$ . Consider a classifier  $\hat{g}_{n,m}$  built from labeled and unlabeled samples ( $\mathbb{X}_l, \mathbb{X}_u$ ) pooled together. The excess-risk of  $\hat{g}_{n,m}$  can be written (see Devroye et al., 1996),

$$\mathcal{E}(\hat{g}_{n,m}) = \mathbb{E}_{n,m} \int_{\mathcal{X}} |2\eta(x) - 1| \mathbb{I}_{\{\hat{g}_{n,m}(x) \neq g^{\star}(x)\}} p(x) dx,$$

where  $\mathbb{E}_{n,m}$  denotes the expectation with respect to the pooled sample  $(\mathbb{X}_l, \mathbb{X}_u)$ . We denote hereafter by  $\mathbb{P}_{n,m}$  the corresponding probability. Since, the unlabeled sample is of no help to classify points in  $\mathcal{C}^c$ , any reasonable classifier should be based on the sample  $\mathbb{X}_l$  so that  $\hat{g}_{n,m}(x) = \hat{g}_n(x)$ ,  $\forall x \in \mathcal{C}^c$ , and we have

$$\mathcal{E}(\hat{g}_{n,m}) \ge \mathbb{E}_n \int_{\mathcal{C}^c} |2\eta(x) - 1| \mathbb{I}_{\{\hat{g}_n(x) \neq g^*(x)\}} p(x) dx.$$
 (2.2)

Since we assumed  $P_X(\mathcal{C}^c) \neq 0$ , the RHS of (2.2) is bounded from below by the optimal rates of convergence that appear in supervised classification.

Recall that the distribution P of the random couple (X, Y) is completely characterized by the couple  $(P_X, \eta)$  where  $P_X$  is the marginal distribution of X and  $\eta$  is the regression function of Y on X. Thus, any class of distributions  $\mathcal{D}$  can be decomposed as  $\mathcal{D} = \mathcal{M} \times \Xi$  where  $\mathcal{M}$  is a class of marginal distributions on  $\mathcal{X}$  and  $\Xi$  is a class of regression functions on  $\mathcal{X}$  with values in [0,1].

**Proposition 2.1** Fix  $n, m \geq 1$  and let C be a measurable subset of X. Assume that the class  $D = M \times \Xi$  is such that for any  $\eta \in \Xi$  and any  $x \in C^c$  the value of  $\eta(x)$  is independent of  $P_X$ . Then, for any marginal distribution  $P_X^0 \in M$ , we have

$$\inf_{T_n} \sup_{\eta \in \Xi} \mathbb{E}_n \int_{\mathcal{C}^c} |2\eta - 1| \mathbb{I}_{\{T_n \neq g^*\}} dP_X^0 \le \inf_{T_{n,m}} \sup_{P \in \mathcal{D}} \mathbb{E}_{n,m} \int_{\mathcal{C}^c} |2\eta - 1| \mathbb{I}_{\{T_{n,m} \neq g^*\}} dP_X, \qquad (2.3)$$

where  $\inf_{T_{n,m}}$  denotes the infimum over all classifiers based on the pooled sample  $(X_l, X_u)$  and  $\inf_{T_n}$  denotes the infimum over all classifiers based only on the labeled sample  $X_l$ .

The main consequence of Proposition 2.1 is that even when the cluster assumption (CA) is valid the unlabeled data are useless to improve the rates of convergence. If the class  $\mathcal{M}$  is reasonably large and satisfies  $P_X^0(\mathcal{C}^c) > 0$ , the left hand side in (2.3) can be bounded from below by the minimax rate of convergence with respect to n, over the class  $\mathcal{D}$ . Indeed a careful check of the proofs of minimax lower bounds reveals that they are constructed using a single marginal  $P_X^0$  that is well chosen. These rates are typically of the order  $n^{-\alpha}$ ,  $0 < \alpha \le 1$  (see e.g. Mammen and Tsybakov (1999); Tsybakov (2004); Audibert and Tsybakov (2005) and Boucheron et al. (2005) for a comprehensive survey).

Thus, unlabeled data do not improve the rate of convergence of this part of the excess-risk. To observe the effect of unlabeled data on the rates of convergence, we have to consider the *cluster* excess-risk of a classifier  $\hat{g}_{n,m}$  defined by

$$\mathcal{E}_{\mathcal{C}}(\hat{g}_{n,m}) \triangleq \mathbb{E}_{n,m} \int_{\mathcal{C}} |2\eta(x) - 1| \mathbb{I}_{\{\hat{g}_{n,m}(x) \neq g^{\star}(x)\}} p(x) dx.$$
 (2.4)

We will therefore focus on this measure of performance. The cluster excess-risk can also be expressed in terms of an excess-risk. To that end, define the set  $\mathcal{G}$  of all classifiers restricted to  $\mathcal{C}$ :

$$\mathcal{G} = \{g : \mathcal{C} \to \{0, 1\}, g \text{ measurable}\}.$$

The performance of a classifier  $g \in \mathcal{G}$  is measured by the average classification error on  $\mathcal{C}$ 

$$R_{\mathcal{C}}(g) = P(g(X) \neq Y, X \in \mathcal{C})$$

A minimizer of  $R_{\mathcal{C}}(\cdot)$  over  $\mathcal{G}$  is given  $g_{|\mathcal{C}}^{\star}(x) = \mathbb{I}_{\{\eta(x) \geq 1/2\}}$ ,  $x \in \mathcal{C}$ , i.e., the restriction of the Bayes classifier to  $\mathcal{C}$ . Now it can be easily shown that for any classifier  $g \in \mathcal{G}$  we have,

$$R_{\mathcal{C}}(g) - R_{\mathcal{C}}(g_{|\mathcal{C}}^{\star}) = \int_{\mathcal{C}} |2\eta(x) - 1| \mathbb{I}_{\{g(x) \neq g_{|\mathcal{C}}^{\star}(x)\}} p(x) \mathrm{d}x.$$

$$(2.5)$$

Taking expectations on both sides of (2.5) with  $g = \hat{g}_{n,m}$ , it follows that

$$\mathbb{E}_{n,m} R_{\mathcal{C}}(\hat{g}_{n,m}) - R_{\mathcal{C}}(g_{|\mathcal{C}}^{\star}) = \mathcal{E}_{\mathcal{C}}(\hat{g}_{n,m}).$$

Therefore, cluster excess-risk equals the excess-risk of classifiers in  $\mathcal{G}$ . In the sequel, we only consider classifiers  $\hat{g}_{n,m} \in \mathcal{G}$ , i.e., classifiers that are defined on  $\mathcal{C}$ .

We now propose a method to obtain good upper bounds on the cluster excess-risk, taking advantage of the cluster assumption (CA). The idea is to estimate the regions where the sign of  $(\eta - 1/2)$  is constant and make a majority vote on each region.

# 3 Results for known clusters

Consider the ideal situation where the family  $T_1, T_2, \ldots$ , is known and we observe only the labeled sample  $X_l = \{(X_1, Y_1), \ldots, (X_n, Y_n)\}$ . Define

$$\mathcal{C} = \bigcup_{j>1} T_j.$$

Under the cluster assumption (CA), the function  $x \mapsto \eta(x) - 1/2$  has constant sign on each  $T_j$ . Thus a simple and intuitive method for classification is to perform a majority vote on each  $T_j$ .

For any  $j \geq 1$ , define  $\delta_j \geq 0$ ,  $\delta_j \leq 1$  by

$$\delta_j = \int_{T_j} |2\eta(x) - 1| P_X(\mathrm{d}x).$$

We now define our classifier based on the sample  $\mathbb{X}_l$  . For any  $j \geq 1$ , define the random variable

$$Z_n^j = \sum_{i=1}^n (2Y_i - 1) \mathbb{I}_{\{X_i \in T_j\}},$$

and denote by  $\hat{g}_n^j$  the function  $\hat{g}_n^j(x) = \mathbb{I}_{\{Z_n^j > 0\}}$  for all  $x \in T_j$ . Consider the classifier defined on  $\mathcal{C}$  by

$$\hat{g}_n(x) = \sum_{j>1} \hat{g}_n^j(x) \mathbb{I}_{\{x \in T_j\}}, \quad x \in \mathcal{C}.$$

The following theorem gives an exponential rate of convergence for the cluster excess-risk of the classifier  $\hat{g}_n$  under (CA).

**Theorem 3.1** Let  $T_j, j \ge 1$  be a family of measurable sets that satisfy Assumption (CA). Then, the classifier  $\hat{g}_n$  defined above satisfies

$$\mathcal{E}_{\mathcal{C}}(\hat{g}_n) \le 2\sum_{j>1} \delta_j e^{-n\delta_j^2/2} \,. \tag{3.1}$$

Moreover, if there exists  $\delta > 0$  such that  $\delta = \inf_j \{ \delta_j : \delta_j > 0 \}$ , we obtain an exponential rate of convergence:

$$\mathcal{E}_{\mathcal{C}}(\hat{g}_n) \le 2e^{-n\delta^2/2} \,. \tag{3.2}$$

In a different framework, Castelli and Cover (1995, 1996) have proved that exponential rates of convergence were attainable for semi-supervised classification. A rapid overview of the proof shows that the rate of convergence  $e^{-n\delta^2/2}$  cannot be improved without further assumption. It will be our target in semi-supervised classification. However, we need estimators of the clusters  $T_j$ ,  $j=1,2,\ldots$  In the next section we provide the main result on semi-supervised learning, that is when the clusters are unknown but we can estimate them using the unlabeled sample  $\mathbb{X}_u$ .

# 4 Main result

We now deal with a more realistic case where the clusters  $T_1, T_2, \ldots$ , are unknown and we have to estimate them using the unlabeled sample  $\mathbb{X}_u = \{X_1, \ldots, X_m\}$ . We begin by giving a definition of the clusters in terms of density level sets. In this section, we assume that  $\mathcal{X}$  is *connected* (see definition below) and has finite Lebesgue measure.

## 4.1 Definition of the clusters

Following Hartigan (1975), we propose a definition of clusters that is also compatible with the expression "regions of relatively high  $P_X$ " proposed by Seeger (2000).

Assume that  $P_X$  admits a density p with respect to the Lebesgue measure on  $\mathbb{R}^d$  denoted hereafter by Leb<sub>d</sub>. For a fixed  $\lambda > 0$ , the  $\lambda$ -level set of the density p is defined by

$$\Gamma(\lambda) = \{ x \in \mathcal{X} : p(x) \ge \lambda \} . \tag{4.1}$$

On these sets, the density is relatively high. The cluster assumption involves also a notion of connectedness of a set. A set  $C \subset \mathbb{R}^d$  is said to be *connected* (or pathwise connected) if, for any  $x, x' \in C$ , there exists a continuous map  $f: [0,1] \to C$ , such that f(0) = x and f(1) = x'. A direct consequence of this definition is that a connected set cannot be defined up to a set of null Lebesgue measure. Indeed, consider for example the case d = 1 and C = [0,1]. This set is obviously connected (take the map f equal to the identity on [0,1]) but the set  $\widetilde{C} = C \setminus \{1/2\}$  is no more connected even though C and  $\widetilde{C}$  only differ by a set of null Lebesgue measure. In our setup we want to impose connectedness on certain subsets of the  $\lambda$ -level set of the density p which is actually defined up to a set of null Lebesgue measure. To overcome this problem, we introduce the following notions.

Let  $\mathcal{B}(x,r)$  be the d-dimensional closed ball of center  $x \in \mathbb{R}^d$  and radius r > 0, defined by

$$\mathcal{B}(x,r) = \{ y \in \mathbb{R}^d : ||y - x|| \le r \} ,$$

where  $\|\cdot\|$  denotes the Euclidean norm in  $\mathbb{R}^d$ .

**Definition 4.1** Fix  $r_0 > 0$  and let  $\bar{d}$  be an integer such that  $\bar{d} \geq d$ . Let C be a measurable subset of  $\mathcal{X}$ . For two points  $x, x' \in C$ , we say that x is  $r_0$ -connected to x' in C and we write  $x \stackrel{r_0}{\leftarrow} x'$  if there

exists a continuous map  $f:[0,1] \to \mathcal{X}$  and a constant  $c_0 = c_0(r_0)$ , such that f(0) = x, f(1) = x' and for any  $t \in [0,1]$  and any  $0 < r \le r_0$ , we have

$$\mathrm{Leb}_d(\mathcal{B}(f(t),r)\cap C)\geq c_0r^{\bar{d}}.$$

This definition yields the following remarks:

**Remark 4.1** The definition of a standard set has been introduced by Cuevas and Fraiman (1997). This definition ensures that the set C has no "flat" parts which allows to exclude pathological cases such as the one presented on the left hand side of Figure 1.

**Remark 4.2** The path f takes values in  $\mathcal{X}$  which is connected, so that removing sets of null Lebesgue measure from C does not affect the  $r_0$ -connectedness of its elements, contrary to the usual notion of connectedness defined above.

**Remark 4.3** The constant  $c_0$  may depend on the constant  $r_0$  and this avoids scale considerations. Indeed, if the set C is bounded, then  $\operatorname{Leb}_d(\mathcal{B}(f(t),r)\cap C)$  is bounded from above by a constant whereas  $r^{\bar{d}}$  tends to infinity with r.

When C is  $r_0$ -standard, the following lemma holds.

**Lemma 4.1** If the set C is  $r_0$ -standard, then the binary relation  $\stackrel{r_0}{\leftarrow}$  is an equivalence relation and C can be partitioned into its classes of equivalence.

Before considering the classes of equivalence of the relation  $\stackrel{r_0}{\subset}$ , for some set  $C \subset \mathcal{X}$  we make sure we are able to identify each class. Indeed, Remark 4.3 raises a the main drawback of relation  $\stackrel{r_0}{\subset}$ : there is no scale consideration in the definition of the classes of equivalence. When two classes are too close to each other in a certain sense, we wish identify them as a single cluster. To that end, we introduce the notion of  $s_0$ -separated sets.

Define the pseudo-distance distance  $d_{\infty}$ , between two sets  $C_1$  and  $C_2$  by

$$d_{\infty}(C_1, C_2) = \inf_{\substack{x \in C_1 \\ y \in C_2}} ||x - y||$$

We say that two sets  $C_1, C_2$ , are  $s_0$ -separated if  $d_{\infty}(C_1, C_2) > s_0$ , for some  $s_0 \ge 0$ . On the right hand side of Figure 1, we show an example of two classes that are not  $s_0$ -separated for a reasonable  $s_0$ . In that particular example, if  $s_0$  is sufficiently small, we would like to identify a single cluster. In the next proposition we prove that given a certain scale  $s_0$ , it is possible split a set C into a unique partition that is a coarser than the classes of equivalence and takes into account the scale  $s_0$ .

**Proposition 4.1** Fix  $r_0 > 0$ ,  $s_0 > 0$  and assume that C is a  $r_0$ -standard set. Then there exists a unique partition  $C_1, \ldots C_J$ ,  $J \ge 1$ , of C, where the  $C_j$  are such that

- If  $x, x' \in C$  satisfy  $x \stackrel{r_0}{\leftarrow} x'$ , then  $x, x' \in C_j$  for some j = 1, ..., J.
- For any  $j \neq j'$

$$d_{\infty}(C_j, C_{j'}) > s_0.$$

We call  $C_1, \ldots, C_J$  the  $r_0$ -connected components of C at scale  $s_0$ .

Remark 4.4 In the estimation process, we need not knowing the value of  $s_0$ , we only use the fact that  $s_0 > 0$  (see proof of Proposition 4.3 in Subsection 7.6). Actually, in the proof of Proposition 4.3, we could even assume that  $s_0 = 1/(\log m)$ , which means that we can have the scale depend on the number of observations. This is consistent with the fact that the finite number of unlabeled observations allows us to have only a blurred vision of the clusters. In this case, we are not able to differentiate between two clusters that are too close together but our vision becomes clearer and clearer as m tends to infinity.

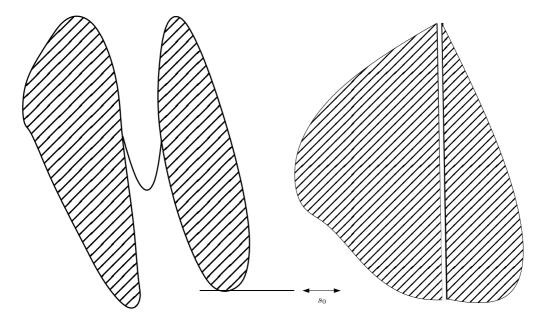


Figure 1: One single 0-connected component that is not  $r_0$ -standard for any  $r_0$  (left). This set has two  $r_0$ -connected components at scale 0 but one at scale  $s_0 > 0$  (right).

We now formulate the cluster assumption when the clusters are defined in terms of density level sets. In the rest of the section, fix  $\lambda > 0$  and let  $\Gamma$  denote the  $\lambda$ -level set of the density p.

Strong Cluster Assumption (SCA) Fix  $s_0 > 0$  and  $r_0 > 0$  and assume that  $\Gamma$  admits a version that is  $r_0$ -standard. Denote by  $T_1, \ldots, T_J$  the  $r_0$ -connected components of this version of  $\Gamma$  at scale  $s_0$ . Then the function  $x \in \mathcal{X} \mapsto \mathbb{I}\{\eta(x) \geq 1/2\}$  takes a constant value on each of the  $T_j, j = 1, \ldots J$ .

In what follows, we fix  $s_0 > 0$  and we simply call  $T_1, \ldots, T_J$  the  $r_0$ -connected components of  $\Gamma$ .

## 4.2 Estimation of the clusters

Assume that p is uniformly bounded by a constant L(p) and that  $\mathcal{X}$  is bounded. Denote by  $\mathbb{P}_m$  and  $\mathbb{E}_m$  respectively the probability and the expectation w.r.t the sample  $\mathbb{X}_u$  of size m. Assume that we use the sample  $\mathbb{X}_u$  to construct an estimator  $\hat{G}_m$  of  $\Gamma$  satisfying

$$\mathbb{E}_m \left[ \text{Leb}_d(\hat{G}_m \triangle \Gamma) \right] \to 0, \quad m \to +\infty, \tag{4.2}$$

where  $\triangle$  is the sign for the symmetric difference. We call such estimators consistent estimators of  $\Gamma$ . However, for any  $r_0 > 0$ , the connected components of a consistent estimator of  $\Gamma$  are not in general consistent estimators of the  $r_0$ -connected components of  $\Gamma$ . To ensure componentwise consistency, we make assumptions on the estimator  $\hat{G}_m$ . Note that the performance of a density level estimator  $\hat{G}_m$  is measured by the quantity

$$\mathbb{E}_m \left[ \text{Leb}_d(\hat{G}_m \triangle \Gamma) \right] = \mathbb{E}_m \left[ \text{Leb}_d(\hat{G}_m^c \cap \Gamma) \right] + \mathbb{E}_m \left[ \text{Leb}_d(\hat{G}_m \cap \Gamma^c) \right]. \tag{4.3}$$

For some estimators, such as the penalized plug-in density level sets estimators presented in Section 5, we can prove that the dominant term in the RHS of (4.3) is  $\mathbb{E}_m[\text{Leb}_d(\hat{G}_m^c \cap \Gamma)]$ . It yields that the probability of having  $\Gamma$  included in the consistent estimator  $\hat{G}_m$  is negligible. We now give a precise definition of such estimators.

**Definition 4.2** Let  $\hat{G}_m$  be an estimator of  $\Gamma$  and fix  $\alpha > 0$ . We say that the estimator  $\hat{G}_m$  is consistent from inside at rate  $m^{-\alpha}$  if it satisfies

$$\mathbb{E}_m \left[ \mathrm{Leb}_d(\hat{G}_m \triangle \Gamma) \right] = \widetilde{O}(m^{-\alpha})$$

and

$$\mathbb{E}_m \left[ \mathrm{Leb}_d(\hat{G}_m \cap \Gamma^c) \right] = \widetilde{O}(m^{-2\alpha})$$

For a fixed  $\alpha > 0$ , let  $\hat{G}_m \subset \mathcal{X}$  be an estimator of  $\Gamma$  that is consistent from inside at rate  $m^{-\alpha}$  and recall that we want to estimate the  $r_0$ -connected components of  $\Gamma$ . To this end, we apply the following transformations to the estimator  $\hat{G}_m$ :

- 1. Clipping In this step we remove some elements from  $\hat{G}_m$  and obtain a clipped set  $\tilde{G}_m$ . Since  $\hat{G}_m$  is an estimator of  $\Gamma$  that is consistent from inside, it ensures that any connected subset of  $\tilde{G}_m$  is included in one of the  $r_0$ -connected components of  $\Gamma$  except on an event of negligible probability. In other words, it ensures that we do not estimate the union of two  $r_0$ -connected components of  $\Gamma$  by a single connected component of  $\hat{G}_m$ .
- 2. Merging In this step we want to prevent ourselves from estimating a single  $r_0$ -connected component of  $\Gamma$  by several closer and closer disjoint connected sets. The idea used here is to estimate the  $r_0$ -connected components of  $\Gamma$  by the connected components of the clipped set  $\tilde{G}_m$ . When two connected components of  $\tilde{G}_m$  are too close we merge them by taking their union.

**Remark 4.5** Here we estimate the  $r_0$ -connected components of  $\Gamma$  by the 0-connected components of  $\hat{G}_m$  for two reasons. First, we assume that  $r_0$  is now known to the statistician and second, because the notion of  $r_0$ -connectedness depends on the set  $\Gamma$  itself that is also unknown.

We now describe the clipping step in more details. Define the set

$$\operatorname{Clip}(\hat{G}_m) = \left\{ x \in \hat{G}_m : \operatorname{Leb}_d(\hat{G}_m \cap \mathcal{B}(x, (\log m)^{-1})) \le \frac{(\log m)^{-d}}{m^{\alpha}} \right\}.$$

Since for any fixed  $c_0, r_0$  and  $\bar{d}$ , there exists m such that we have  $(\log m)^{-d} m^{-\alpha} \leq c_0 r_0^{\bar{d}}$ , eventually  $\mathrm{Clip}(\hat{G}_m)$  is going to be such that none of its elements is  $r_0$ -connected to itself in  $\hat{G}_m$ . In the sequel, we will only consider the clipped version of  $\hat{G}_m$  defined by  $\tilde{G}_m = \hat{G}_m \setminus \mathrm{Clip}(\hat{G}_m)$ .

**Proposition 4.2** Fix  $\alpha > 0$ . Assume that  $\mathcal{X}$  is bounded and let  $\hat{G}_m$  be an estimator of  $\Gamma$  that is consistent from inside at rate  $m^{-\alpha}$ . Then, the clipped estimator  $\tilde{G}_m = \hat{G}_m \setminus \text{Clip}(\hat{G}_m)$  is also consistent from inside a rate  $m^{-\alpha}$  and has a finite number  $\tilde{J}_m$  of connected components that have Lebesgue measure greater than or equal to  $m^{-\alpha}$ .

Denote by  $\tilde{T}_1, \ldots, \tilde{T}_{\tilde{J}_m}$  the connected components of  $\tilde{G}_m$  that have Lebesgue measure greater than or equal to  $m^{-\alpha}$ . The number  $\tilde{J}_m$  depends on  $\mathbb{X}_u$  and is therefore random.

We now describe the merging step. For simplicity we present it in terms of a recursive pseudo-algorithm. For any  $\mathcal{Z} \subset \{1, \ldots, \tilde{J}_m\}$  and any  $j \in \mathcal{Z}$ , given a collection  $\{\tilde{H}_j, j \in \mathcal{Z}\}$  define the set of integers

$$\mathcal{N}(\mathcal{Z}, j) = \left\{ k \in \mathcal{Z}, k \neq j : d_{\infty}(\tilde{H}_i, \tilde{H}_k) \le 2(\log m)^{-1} \right\},\,$$

Consider the following pseudo-algorithm.

Merging

• Initialize: 
$$\mathcal{Z} = \{1, \dots, \tilde{J}_m\}, k = 0, \tilde{H}_j = \tilde{T}_j, j = 1, \dots, \tilde{J}_m.$$

• WHILE 
$$\bigcup_{k \in \mathcal{Z}} \mathcal{N}(\mathcal{Z}, k) \neq \emptyset$$
, do

$$k \leftarrow k + 1$$
WHILE  $\mathcal{N}(\mathcal{Z}, k) \neq \emptyset$  do:

$$\tilde{H}_k \leftarrow \tilde{H}_k \cup \left(\bigcup_{l \in \mathcal{N}(\mathcal{Z}, k)} \tilde{H}_l\right),$$
 $\mathcal{Z} \leftarrow \mathcal{Z} \setminus \mathcal{N}(\mathcal{Z}, k),$ 

 $\operatorname{End}[\operatorname{WHILE}]$ 

End[WHILE]

 $\bullet \ \tilde{K}_m = k \, .$ 

Remark that the pseudo-algorithm stops after at most  $\tilde{J}_m$  iterations. The family of sets  $\tilde{H}_1, \ldots, \tilde{H}_{\tilde{K}_m}$  is such that  $d_{\infty}(\tilde{H}_k, \tilde{H}_{k'}) > 2(\log m)^{-1}$ ,  $\forall k \neq k'$ . The  $\tilde{H}_k$ 's correspond to the estimators of the  $r_0$ -connected components of  $\Gamma$ . The next proposition states that that the  $\tilde{H}_k$ 's are consistent estimators of the  $r_0$ -connected components of  $\Gamma(\lambda)$ .

Let  $\mathcal{J}$  be a subset of  $\{1,\ldots,J\}$ . Define  $\kappa(j)=\{k=1,\ldots,\tilde{K}_m:\tilde{H}_k\cap T_j\neq\emptyset\}$  and let  $D(\mathcal{J})$  be the event on which the sets  $\kappa(j),j\in\mathcal{J}$  are reduced to singletons  $\{k(j)\}$  that are disjoint, i.e.,

$$D(\mathcal{J}) = \left\{ \kappa(j) = \{k(j)\}, k(j) \neq k(j'), \ \forall j, j' \in \mathcal{J}, j \neq j' \right\}$$

$$= \left\{ \kappa(j) = \{k(j)\}, \ (T_j \cup \tilde{H}_{k(j)}) \cap (T_{j'} \cup \tilde{H}_{k(j')}) = \emptyset, \ \forall j, j' \in \mathcal{J}, j \neq j' \right\}.$$
(4.4)

In other words, on the event  $D(\mathcal{J})$ , there is a one-to-one correspondence between the collection  $\{T_j\}_{j\in\mathcal{J}}$  and the collection  $\{\{\tilde{H}_k\}_{k\in\kappa(j)}\}_{j\in\mathcal{J}}$ . Componentwise convergence of  $\tilde{G}_m$  to  $\Gamma$ , is ensured when  $D(\{1,\ldots,J\})$  has asymptotically overwhelming probability. The following proposition gives an upper bound on the probability of the complement of the event  $D(\mathcal{J})$ .

**Proposition 4.3** Fix  $r_0 > 0$ ,  $s_0 > 0$  and assume that there exists a version of  $\Gamma$  that admits a decomposition into a number  $J \geq 1$  of  $r_0$ -connected components  $\Gamma = \bigcup_{j=1}^J T_j$  where the  $\{T_j\}_{j=1,\ldots,J}$  are two by two  $s_0$ -separated. Consider an estimator  $\hat{G}_m$  of  $\Gamma$  that is consistent from inside at rate  $m^{-\alpha}$ . Denote by  $\{\tilde{H}_k\}_{k=1,\ldots,\tilde{K}_m}$  the family of sets obtained by the clipping and merging steps described above. Then, for any  $\mathcal{J} \subset \{1,\ldots,J\}$ , we have

$$\mathbb{P}_m(D^c(\mathcal{J})) = \widetilde{O}(m^{-\alpha}),$$

where  $\mathcal{D}(\mathcal{J})$  is defined in (4.4).

### 4.3 Labeling the clusters

To estimate the homogeneous regions, we will simply estimate the connected components of  $\Gamma$  and apply the clipping and merging steps described above. Then we make a majority vote on each homogeneous region. It yields the following procedure.

## Three-step procedure

- 1. Use the unlabeled data  $\mathbb{X}_u$  to construct an estimator  $\hat{G}_m$  of  $\Gamma$  that is consistent from inside at rate  $m^{-\alpha}$ .
- 2. Define homogeneous regions as the unions of the connected components of  $\tilde{G}_m = \hat{G}_m \setminus \text{Clip}(\hat{G}_m)$  (clipping step) that are closer than  $2(\log m)^{-1}$  for the distance  $d_{\infty}$  using pseudo-algorithm MERGING.
- 3. Assign a single label to each estimated homogeneous region by majority vote on labeled data.

This method translates into two distinct error terms, one term in m and another term in n. We apply our three-step procedure to build a classifier  $\tilde{g}_{n,m}$  based on the pooled sample  $(\mathbb{X}_l, \mathbb{X}_u)$ . Fix  $\alpha > 0$  and let  $\hat{G}_m$  be an estimator of the density level set  $\Gamma$ , that is consistent from inside at rate  $m^{-\alpha}$ . For any  $1 \leq k \leq \tilde{K}_m$ , define the random variable

$$Z_{n,m}^k = \sum_{i=1}^n (2Y_i - 1) \mathbb{1}_{\{X_i \in \tilde{H}_k\}},$$

where  $\tilde{H}_k$  is obtained by the clipping and merging steps defined in the previous subsection. Denote by  $\tilde{g}_{n,m}^k$  the function  $\tilde{g}_{n,m}^k(x) = \mathbb{I}_{\{Z_{n,m}^k>0\}}$  for all  $x \in \tilde{H}_k$  and consider the classifier defined on  $\mathcal{X}$  by

$$\tilde{g}_{n,m}(x) = \sum_{k=1}^{\tilde{K}_m} \tilde{g}_{n,m}^k(x) \mathbb{I}_{\{x \in \tilde{H}_k\}}, \quad x \in \mathcal{X}.$$

$$(4.5)$$

Note that the classifier  $\tilde{g}_{n,m}$  assigns label 0 to any x outside of  $\tilde{G}_m$ . This is a notational convention and we can assign any value to x on this set since we are only interested in the cluster excess-risk. Nevertheless, it is more appropriate to assign a label referring to a rejection, e.g., the values "2" or "R" (or any other value different from  $\{0,1\}$ ). The rejection meaning that this point should be classified using labeled data only. However, when the amount of labeled data is too small, it might be more reasonable not to classify this point at all. This modification is of particular interest in the context of classification with a rejection option when the cost of rejection is smaller than the cost of misclassification (see, e.g., Herbei and Wegkamp, 2006). Remark that when there is only a finite number of clusters, there exists  $\delta > 0$  such that

$$\delta = \min_{j=1,\dots,J} \delta_j \,. \tag{4.6}$$

**Theorem 4.1** Fix  $\alpha > 0$ ,  $r_0 > 0$  and assume that (SCA) holds. Consider an estimator  $\hat{G}_m$  of  $\Gamma$ , based on  $\mathbb{X}_u$  that is consistent from inside at rate  $m^{-\alpha}$ . Then, the classifier  $\tilde{g}_{n,m}$  defined in (4.5) satisfies

$$\mathcal{E}_{\Gamma}\left(\tilde{g}_{n,m}\right) \leq \widetilde{O}\left(\frac{m^{-\alpha}}{1-\theta}\right) + \sum_{j=1}^{J} \delta_{j} e^{-n(\theta\delta_{j})^{2}/2}, \leq \widetilde{O}\left(\frac{m^{-\alpha}}{1-\theta}\right) + e^{-n(\theta\delta)^{2}/2} \tag{4.7}$$

for any  $0 < \theta < 1$  and where  $\delta > 0$  is defined in (4.6).

Note that, since we often have  $m \gg n$ , the first term in the RHS of (4.7) can be considered negligible so that we achieve an exponential rate of convergence in n which is almost the same (up to the constant  $\theta$  in the exponent) as in the case where the clusters are completely known. The constant  $\theta$  seems to be natural since it balances the two terms.

# 5 Plug-in rules for density level sets estimation

Fix  $\lambda > 0$  and recall that our goal is to use the unlabeled sample  $\mathbb{X}_u$  of size m to construct an estimator  $\hat{G}_m$  of  $\Gamma = \Gamma(\lambda) = \{x \in \mathcal{X} : p(x) \geq \lambda\}$ , that is consistent from inside at rate  $m^{-\alpha}$  for some  $\alpha > 0$  that should be as large as possible. A simple and intuitive way to achieve this goal is to use *plug-in estimators* of  $\Gamma$  defined by

$$\hat{\Gamma} = \hat{\Gamma}(\lambda) = \{ x \in \mathcal{X} : \hat{p}_m(x) \ge \lambda \} ,$$

where  $\hat{p}_m$  is some estimator of p. A straightforward generalization are the *penalized plug-in estimators* of  $\Gamma(\lambda)$ , defined by

$$\tilde{\Gamma}_{\ell} = \tilde{\Gamma}_{\ell}(\lambda) = \{ x \in \mathcal{X} : \hat{p}_m(x) \ge \lambda + \ell \} ,$$

where  $\ell > 0$  is a penalization. Clearly, we have  $\tilde{\Gamma}_{\ell} \subset \hat{\Gamma}$ . Keeping in mind that we want estimators that are consistent from inside we are going to consider sufficiently large penalization  $\ell = \ell(m)$ .

Plug-in rules is not the only choice for density level set estimation. Direct methods such as empirical excess mass maximization (see, e.g., Polonik, 1995; Tsybakov, 1997; Steinwart et al., 2005) are also popular. One advantage of plug-in rules over direct methods is that once we have an estimator  $\hat{p}_m$ , we can compute the whole collection  $\{\tilde{\Gamma}_\ell(\lambda), \lambda > 0\}$ , which might be of interest for the user who wants to try several values of  $\lambda$ . Note also that a wide range of density estimators is available in usual software. A density estimator can be parametric, typically based on a mixture model, or nonparametric such as histograms or kernel density estimators.

The next assumption has been introduced in Polonik (1995). It is an analog of the margin assumption formulated in Mammen and Tsybakov (1999) and Tsybakov (2004) but for arbitrary level  $\lambda$  in place of 1/2.

**Definition 5.1** For any  $\lambda, \gamma \geq 0$ , a function  $f: \mathcal{X} \to \mathbb{R}$  is said to have  $\gamma$ -exponent at level  $\lambda$  if there exists a constant  $c^* > 0$  such that, for all  $\varepsilon > 0$ ,

Leb<sub>d</sub> 
$$\{x \in \mathcal{X} : |f(x) - \lambda| < \varepsilon\} < c^* \varepsilon^{\gamma}$$
.

When  $\gamma > 0$  it ensures that the function f has no flat part at level  $\lambda$ .

The next theorem gives fast rates of convergence for penalized plug-in rules when  $\hat{p}_m$  satisfies an exponential inequality and p has  $\gamma$ -exponent at level  $\lambda$ . Moreover, it ensures that when the penalization  $\ell$  is suitably chosen, the plug-in estimator is consistent from inside.

**Theorem 5.1** Fix  $\lambda > 0$ ,  $\gamma > 0$  and  $\Delta > 0$ . Let  $\hat{p}_m$  be an estimator of the density p based on the sample  $\mathbb{X}_u$  of size  $m \geq 1$  and let  $\mathcal{P}$  be a class of densities on  $\mathcal{X}$ . Assume that there exist positive constants  $c_1, c_2$  and  $a \leq 1$ , such that for  $P_X$ -almost all  $x \in \mathcal{X}$ , we have

$$\sup_{p \in \mathcal{P}} \mathbb{P}_m (|\hat{p}_m(x) - p(x)| \ge \delta) \le c_1 e^{-c_2 m^a \delta^2}, \ m^{-a/2} < \delta < \Delta.$$
 (5.1)

Assume further that p has  $\gamma$ -exponent at level  $\lambda$  for any  $p \in \mathcal{P}$  and that the penalty  $\ell$  is chosen as

$$\ell = \ell(m) = m^{-\frac{a}{2}} \log m. \tag{5.2}$$

Then the plug-in estimator  $\tilde{\Gamma}_{\ell}$  is consistent from inside at rate  $m^{-\frac{\gamma_a}{2}}$  for any  $p \in \mathcal{P}$ .

Consider a kernel density estimator  $\hat{p}_m^K$  based on the sample  $\mathbb{X}_u$  defined by

$$\hat{p}_m^K(x) = \frac{1}{mh^d} \sum_{i=n+1}^{n+m} K\left(\frac{X_i - x}{h}\right), \quad x \in \mathcal{X},$$

$$(5.3)$$

where h > 0 is the bandwidth parameter and  $K : \mathbb{R}^d \to \mathbb{R}$  is a kernel. If p is assumed to have Hölder smoothness parameter  $\beta > 0$  and if K and h are suitably chosen, it is a standard exercise to prove inequality of type (5.1) with  $a = 2\beta/(2\beta + d)$ . In that case, it can be shown that the rate  $m^{-\frac{\gamma_a}{2}}$  is optimal in a minimax sense (see Rigollet and Vert, 2006).

# 6 Discussion

We proposed a formulation of the cluster assumption in probabilistic terms. This formulation relies on Hartigan's (Hartigan, 1975) definition of clusters but it can be modified to match other definitions of clusters.

We also proved that there is no hope to improve the classification performance outside of these clusters. Based on these remarks, we defined the cluster excess-risk which can be easily generalized to the setup of general clusters defined above. Finally we proved that when we have consistent estimators of the clusters, it is possible to achieve exponential rates of convergence for the cluster excess-risk. The theory developed here can be extended to any definition of clusters as long as they can be consistently estimated.

Note that our definition of clusters is parametrized by  $\lambda$  which is left to the user, depending on his trust in the cluster assumption. Indeed, density level sets have the monotonicity property:  $\lambda \geq \lambda'$ , implies  $\Gamma(\lambda) \subset \Gamma(\lambda')$ . In terms of the cluster assumption, it means that when  $\lambda$  decreases to 0, the assumption (SCA) concerns bigger and bigger sets  $\Gamma(\lambda)$  and in that sense, it becomes more and more restrictive. As a result, the parameter  $\lambda$  can be considered as a level of confidence characterizing to which extent the cluster assumption is valid for the distribution P and its choice is left to the user.

The choice of  $\lambda$  can be made by fixing  $P_X(\mathcal{C})$ , where  $\mathcal{C}$  is defined in (2.1), the probability of the rejection region. We refer to Cuevas *et al.* (2001) for more details. Note that data-driven choices of  $\lambda$  could be easily derived if we impose a condition on the purity of the clusters, i.e., if we are given the  $\delta$  in (4.6). Such a choice could be made by decreasing  $\lambda$  until the level of purity is attained. However, any data-driven choice of  $\lambda$  has to be made using the labeled data. It would therefore yield much worse bounds when  $n \ll m$ .

This paper is an attempt to give a proper mathematical framework for the cluster assumption proposed in Seeger (2000). As mentioned above, the definition of clusters we use here is one among several available and it could be interesting to modify the formulation of the cluster assumption to match other definitions of cluster. In particular, the definition of cluster as  $r_0$ -connected components of the  $\lambda$ -level set of the density leaves the problem of choosing  $\lambda$  correctly.

# 7 Proofs

### 7.1 Proof of Proposition 2.1

Since the distribution of the unlabeled sample  $\mathbb{X}_u$  does not depend on  $\eta$ , we have for any marginal distribution  $P_X$ ,

$$\sup_{\eta \in \Xi} \mathbb{E}_{n,m} \int_{\mathcal{C}^{c}} |2\eta - 1| \mathbb{I}_{\{T_{n,m} \neq g^{*}\}} dP_{X} = \sup_{\eta \in \Xi} \mathbb{E}_{m} \mathbb{E}_{n} \left[ \int_{\mathcal{C}^{c}} |2\eta - 1| \mathbb{I}_{\{T_{n,m} \neq g^{*}\}} dP_{X} | \mathbb{X}_{u} \right]$$

$$= \mathbb{E}_{m} \sup_{\eta \in \Xi} \mathbb{E}_{n} \left[ \int_{\mathcal{C}^{c}} |2\eta - 1| \mathbb{I}_{\{T_{n,m} \neq g^{*}\}} dP_{X} | \mathbb{X}_{u} \right]$$

$$\geq \inf_{T_{n}} \sup_{\eta \in \Xi} \mathbb{E}_{n} \int_{\mathcal{C}^{c}} |2\eta - 1| \mathbb{I}_{\{T_{n} \neq g^{*}\}} dP_{X} ,$$

where in the last inequality, we used the fact that conditionally on  $\mathbb{X}_u$ , the classifier  $T_{n,m}$  only depends on  $\mathbb{X}_l$  and can therefore be written  $T_n$ .

#### 7.2 Proof of Theorem 3.1

We can decompose  $\mathcal{E}_{\mathcal{C}}(\hat{g}_n)$  into

$$\mathcal{E}_{\mathcal{C}}(\hat{g}_n) = \mathbb{E}_n \sum_{j \ge 1} \int_{T_j} |2\eta(x) - 1| \mathbb{I}_{\{\hat{g}_n^j(x) \ne g^{\star}(x)\}} p(x) dx.$$

Fix  $j \in \{1, 2, ...\}$  and assume w.l.o.g. that  $\eta \ge 1/2$  on  $T_j$ . It yields  $g^*(x) = 1$ ,  $\forall x \in T_j$ , and since  $\hat{g}_n$  is also constant on  $T_j$ , we get

$$\int_{T_{j}} |2\eta(x) - 1| \mathbb{I}_{\left\{\hat{g}_{n}^{j}(x) \neq g^{\star}(x)\right\}} p(x) dx = \mathbb{I}_{\left\{Z_{n}^{j} \leq 0\right\}} \int_{T_{j}} (2\eta(x) - 1) p(x) dx \\
\leq \delta_{j} \mathbb{I}_{\left\{\left|\delta_{j} - \frac{Z_{n}^{j}}{n}\right| \geq \delta_{j}\right\}}.$$
(7.1)

Taking expectation  $\mathbb{E}_n$  on both sides of (7.1) we get

$$\mathbb{E}_{n} \int_{T_{j}} |2\eta(x) - 1| \mathbb{1}_{\left\{\hat{g}_{n}^{j}(x) \neq g^{\star}(x)\right\}} p(x) dx \leq \delta_{j} \mathbb{P}_{n} \left[ \left| \delta_{j} - \frac{Z_{n}^{j}}{n} \right| \geq \delta_{j} \right]$$

$$\leq 2\delta_{j} e^{-n\delta_{j}^{2}/2},$$

$$(7.2)$$

where we used Hoeffding's inequality to get the last bound. Summing now over j yields the theorem.

## 7.3 Proof of Lemma 4.1

We have to prove three points: reflexivity, symmetry and transitivity. Reflexivity is obvious from the definition of a  $r_0$ -standard set. Next, remark that if  $x \stackrel{r_0}{\longleftrightarrow} x'$ , there exists a continuous map  $f_1:[0,1] \to \mathcal{X}$  such that  $f_1(0)=x, f_1(1)=x'$  and for any  $t \in [0,1]$  and any  $0 < r \le r_0$ , we have

$$\mathrm{Leb}_d(\mathcal{B}(f_1(t),r)\cap C)\geq c_0r^{\bar{d}}$$
.

To prove symmetry, it is sufficient to consider the continuous map  $\tilde{f}_1$  defined by  $\tilde{f}_1(t) = f_1(1-t)$  for any  $t \in [0,1]$ . We now prove transitivity. Assume also that  $x' \stackrel{r_0}{\leftarrow} x''$ , i.e., there exists a continuous

map  $f_2: [0,1] \to \mathcal{X}$  such that  $f_2(0) = x', f_2(1) = x''$  and for any  $t \in [0,1]$  and any  $0 < r \le r_0$ , we have

$$\mathrm{Leb}_d(\mathcal{B}(f_2(t),r)\cap C)\geq c_0r^{\bar{d}}$$
.

Define now the map  $f:[0,1]\to\mathcal{X}$  by:

$$f(t) = \begin{cases} f_1(2t) & \text{if } t \in [0, 1/2] \\ f_2(2t-1) & \text{if } t \in [1/2, 1] \end{cases}$$

This map is obviously continuous on [0,1] and satisfies f(0) = x, f(1) = x''. Moreover, for any  $t \in [0,1]$ , we have

$$\mathrm{Leb}_d(\mathcal{B}(f(t),r)\cap C)\geq c_0r^{\bar{d}}$$
.

The second assertion in the lemma is trivial.

#### 7.4 Proof of Proposition 4.1

From Lemma 4.1, we know that C can be decomposed into is classes of equivalence. Fix  $k \ge 1$  and assume that there is at least k classes of equivalence that we denote by  $E_1, \ldots, E_k$ . Now form the collection  $C_1, \ldots, C_{k'}, k' = k'(k) \le k$  in the following manner:

• For any  $j = 1, \dots, k'$ ,

$$C_j = \bigcup_{l \in I_j} E_l \,,$$

where  $(I_j)_{j=1}^{k'}$  is a partition of  $\{1,\ldots,k\}$ .

• For any  $j \neq j'$ ,

$$d_{\infty}(C_i, C_{i'}) > s_0$$
.

The collection  $C_1, \ldots, C_{k'}$  satisfies the two points of Proposition 4.1. We now prove that the decomposition is finite. Since the  $C_j$  are assumed to be  $s_0$ -separated, for any  $1 \leq j \leq k'$ , for any  $x_j \in C_j$ , the Euclidean balls  $\mathcal{B}(x_j, s_0/2)$  are disjoint. Using the facts that  $\mathcal{X}$  is bounded and that C is  $r_0$ -standard we obtain,

$$\infty > \mathrm{Leb}_d(\mathcal{X}) \ge \sum_{j=1}^{k'} \mathrm{Leb}_d[\mathcal{B}(x_j, s_0/2) \cap \mathcal{X}] \ge \sum_{j=1}^{k'} \mathrm{Leb}_d[\mathcal{B}(x_j, s_0/2) \cap C] \ge ck',$$

for a positive constant c and we proved the existence of a finite partition

$$C = \bigcup_{j=1}^{J} C_j.$$

It remains to prove that partition is unique. Let  $C'_1, \ldots, C'_J$  be J elements of a partition  $\mathcal{P}(C)$  of C that satisfy the two points of Proposition 4.1 and such that  $x_j \in C_j \cap C'_j$ ,  $j = 1, \ldots, J$ . Fix  $j^* \in \{1, \ldots, J\}$ . We now prove that  $C_{j^*} \subset C'_{j^*}$ . To that end, assume for simplicity that

$$C_{j^*} = \bigcup_{l=1}^{I^*} E_l \,, \tag{7.3}$$

and that  $x_{j^*} \in E_1$ . From the first point of Proposition 4.1, we have  $E_1 \subset C'_{j^*}$  and the set of integer  $\{1, \ldots, I^*\}$  can be partitioned into two subsets  $\mathcal{J} \cup \mathcal{J}^c$  where  $\mathcal{J}$  contains at least  $\{1\}$  that are such

that  $E_l \subset C'_{j^*}$  if and only if  $l \in \mathcal{J}$ . Now, if  $\mathcal{J}^c \neq \emptyset$ , from the second point of Proposition 4.1, we must have

 $d_{\infty}\Big(\bigcup_{l\in\mathcal{J}}E_l,\bigcup_{l\in\mathcal{J}^c}E_l\Big)>s_0,$ 

which contradicts the decomposition (7.3). Thus, for any j = 1, ..., J, we have  $C_j \subset C'_j$ . To obtain the uniqueness of the partition it suffices to remark that the  $C_j$  form a partition of C and that the  $C'_j$  are disjoint subsets of C.

## 7.5 Proof of Proposition 4.2

Consider a regular grid  $\mathcal{G}$  on  $\mathbb{R}^d$  with step size  $1/\log(m)$  and let  $c_1 > 0$  be a constant such that the Euclidean balls of centers in  $\tilde{\mathcal{G}} = \mathcal{G} \cap \text{Clip}(\hat{G}_m)$  and radius  $1/\log(m)$  cover the set  $\hat{G}_m$ . Since  $\mathcal{X}$  is bounded, there exists a constant  $c_2 > 0$  such that  $\text{card}\{\tilde{\mathcal{G}}\} \leq c_2(\log m)^d$ . Therefore

$$\operatorname{Leb}_d(\operatorname{Clip}(\hat{G}_m)) \le \sum_{x \in \tilde{G}} \operatorname{Leb}_d(\mathcal{B}(x, 1/\log(m)) \cap \hat{G}_m) \le \frac{c_2(\log m)^{\bar{d}-d}}{m^{\alpha}}.$$

Therefore, the rate of convergence  $\tilde{G}_m$  is the same as that of  $\hat{G}_m$ . Observe that  $\tilde{G}_m \subset \hat{G}_m$ , so that  $\tilde{G}_m$  is also consistent from inside.

Assume that  $\tilde{G}_m$  can be decomposed in at least k connected components,  $\tilde{T}_1, \ldots, \tilde{T}_k$  of Lebesgue measure greater than or equal to  $m^{-\alpha}$ . It holds

$$\infty > \text{Leb}_d(\mathcal{X}) \ge \sum_{j=1}^k \text{Leb}_d(\tilde{T}_j) \ge km^{-\alpha},$$

Therefore,  $\tilde{G}_m$  has at most  $\text{Leb}_d(\mathcal{X})m^{\alpha}$  connected components of Lebesgue measure greater that or equal to  $m^{-\alpha}$ .

### 7.6 Proof of Proposition 4.3

Define  $m_0 = \exp(2/(r_0 \wedge s_0))$  and denote  $D(\mathcal{J})$  by D. Remark that

$$D^{c} = \bigcup_{j=1}^{J} A_{1}(j) \cup A_{2}(j) \cup A_{3}(j),$$

where

$$A_1(j) = \{\operatorname{card}[\kappa(j)] = 0\}$$

$$A_2(j) = \{\operatorname{card}[\kappa(j)] \ge 2\}$$

$$A_3(j) = \bigcup_{j' \ne j} \{\kappa(j) \cap \kappa(j') \ne \emptyset\}$$

In words,  $A_1(j)$  is the event on which  $T_j$  is estimated by none of the  $(\tilde{H}_k)_k$ ,  $A_2(j)$  is the event on which  $T_j$  is estimated by at least two different elements of the collection  $(\tilde{H}_k)_k$  and  $A_3(j)$  is the event on which  $T_j$  is estimated by an element of the collection  $(\tilde{H}_k)_k$  that also estimates another  $T_{j'}$  from the collection  $(T_j)_j$ .

For any j = 1, ..., J, the  $r_0$  connectedness of  $T_j$  yields on the one hand,

$$A_{1}(j) = \{\operatorname{card}[\kappa(j)] = 0\}$$

$$\subset \{T_{j} \subset \tilde{G}_{m} \triangle \Gamma\}$$

$$\subset \{\mathcal{B}(x, r) \cap T_{j} \subset \tilde{G}_{m} \triangle \Gamma\},$$

for any  $x \in T_j$  and r > 0. Remark that for any  $r < s_0$  we have  $\mathcal{B}(x,r) \cap T_j = \mathcal{B}(x,r) \cap \Gamma$ . Thus, for any  $m \ge m_0$ , it holds  $1/(\log m) \le s_0/2 \wedge r_0$  and

$$A_1(j) \subset \{ \operatorname{Leb}_d[\mathcal{B}(x, 1/(\log m)) \cap T_j] \leq \operatorname{Leb}_d[\tilde{G}_m \triangle \Gamma] \}$$
  
$$\subset \{ \operatorname{Leb}_d[\tilde{G}_m \triangle \Gamma] \leq c_0 (\log m)^{-\bar{d}} \}.$$

We now treat  $A_2(j)$ . Assume w.l.o.g. that  $\kappa(j) = \{1, 2\}$ . Next, using the fact that  $d_{\infty}(\tilde{H}_1, \tilde{H}_1) > 2(\log m)^{-1}$ , we obtain that on  $A_2(j)$  there exists  $x \in T_j$  such that

$$\mathcal{B}(x, 1/(\log m)) \cap (\tilde{H}_1 \cup \tilde{H}_2) = \emptyset$$
.

It yields

$$A_2(j) \subset \left\{ \mathcal{B}(x, 1/(\log m)) \cap T_j \subset \tilde{G}_m \triangle \Gamma \right\}$$
  
$$\subset \left\{ \operatorname{Leb}_d \left[ \tilde{G}_m \triangle \Gamma \right] > c_0 (\log m)^{-\bar{d}} \right\}.$$

The previous inclusions are illustrated in Figure 2.

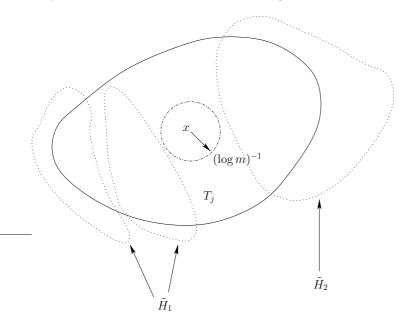


Figure 2: By construction,  $\tilde{H}_1$  and  $\tilde{H}_2$  are separated by a ball of radius  $(\log m)^{-1}$ , which is included in  $\mathcal{B}(x,r_0)$  when  $m \geq m_0$ . So if  $\{1,2\} \subset \kappa(j)$  or  $\kappa(j) = \emptyset$ , this ball is included in  $\tilde{G}_m \triangle \Gamma$ .

We now consider the event  $A_3(j)$ . To that end, remark that  $\kappa(j) \cap \kappa(j') \neq \emptyset$  for some  $j' \neq j$  when one of the two following conditions is satisfied:

(i) 
$$\exists l \text{ s.t. } \tilde{T}_l \cap T_j \neq \emptyset, \ \tilde{T}_l \cap T_{j'} \neq \emptyset$$

(ii) 
$$\exists l \neq l'$$
 s.t.  $\tilde{T}_l \cap T_j \neq \emptyset$ ,  $\tilde{T}_{l'} \cap T_{j'} \neq \emptyset$  and  $d_{\infty}(\tilde{T}_l, \tilde{T}_{l'}) < 2(\log m)^{-1}$ .

Since the  $T_j$  are  $s_0$  separated, both cases yield the existence of  $x \in \Gamma^c \cap \tilde{G}_m$  such that  $\mathcal{B}(x, (\log m)^{-1}) \subset \Gamma^c$  for  $m \geq m_0$ . Therefore

$$\operatorname{Leb}_d(\tilde{G}_m \cap \Gamma^c) \ge \operatorname{Leb}_d(\tilde{G}_m \cap \mathcal{B}(x, (\log m)^{-1})).$$

Since  $x \in \tilde{G}_m$ , we have  $\text{Leb}_d(\hat{G}_m \cap \mathcal{B}(x, (\log m)^{-1})) \geq m^{-\alpha}(\log m)^{-d}$ . On the other hand, we have

$$\operatorname{Leb}_{d}(\tilde{G}_{m} \cap \mathcal{B}(x, \frac{1}{\log m})) = \operatorname{Leb}_{d}(\hat{G}_{m} \cap \mathcal{B}(x, \frac{1}{\log m})) - \operatorname{Leb}_{d}(\operatorname{Clip}(\hat{G}_{m}) \cap \mathcal{B}(x, \frac{1}{\log m}))$$

$$\geq m^{-\alpha}(\log m)^{-d} - \operatorname{Leb}_{d}(\hat{G}_{m} \cap \Gamma^{c})$$

$$\geq m^{-\alpha}(\log m)^{-d} - c_{3}m^{-2\alpha}$$

$$\geq c_{4}m^{-\alpha}(\log m)^{-d},$$

where we used the fact that  $\hat{G}_m$  is consistent from inside at rate  $m^{-\alpha}$ . Hence,

$$A_3(j) = \bigcup_{j' \neq j} \{\kappa(j) \cap \kappa(j') \neq \emptyset\} \subset \left\{ \mathrm{Leb}_d(\tilde{G}_m \cap \Gamma^c) \ge c_5 m^{-\alpha} (\log m)^{-d} \right\}.$$

Both cases are illustrated in Figure 3.

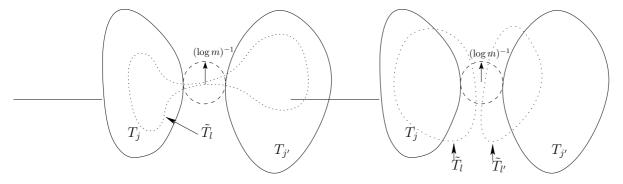


Figure 3: Case (i) (left) and case (ii) (right).

we get

$$\mathbb{P}_m(D^c) \le \mathbb{P}_m \left\{ \operatorname{Leb}_d \left[ \tilde{G}_m \triangle \Gamma \right] > c_0 (\log m)^{-\bar{d}} \right\} + \mathbb{P}_m \left\{ \operatorname{Leb}_d \left( \tilde{G}_m \cap \Gamma^c \right) \ge c_5 m^{-\alpha} (\log m)^{-d} \right\}.$$

Using the Markov inequality for both terms we obtain

$$\mathbb{P}_{m}\left\{ \operatorname{Leb}_{d}\left[\tilde{G}_{m} \triangle \Gamma\right] > c_{0}(\log m)^{-\bar{d}} \right\} = \widetilde{O}\left(m^{-\alpha}\right).$$

and

$$\mathbb{P}_{m}\left\{ \operatorname{Leb}_{d}(\tilde{G}_{m} \cap \Gamma^{c}) \geq c_{5} m^{-\alpha} (\log m)^{-d} \right\} = \widetilde{O}\left(m^{-\alpha}\right)$$

where we used the fact that  $\tilde{G}_m$  is consistent from inside with rate  $m^{-\alpha}$ . It yields the statement of the proposition.

## 7.7 Proof of Theorem 4.1

The cluster excess-risk  $\mathcal{E}_{\Gamma}(\tilde{g}_{n,m})$  can be decomposed w.r.t the event D and its complement. It yields

$$\mathcal{E}_{\Gamma}(\tilde{g}_{n,m}) \leq \mathbb{E}_{m} \left[ \mathbb{I}_{D} \mathbb{E}_{n} \left( \int_{\Gamma} |2\eta(x) - 1| \mathbb{I}_{\{\tilde{g}_{n,m}(x) \neq g^{\star}(x)\}} p(x) \mathrm{d}x \middle| \mathbb{X}_{u} \right) \right] + \mathbb{P}_{m} \left( D^{c} \right) .$$

We now treat the first term of the RHS of the above inequality, i.e., on the event D. Fix  $j \in \{1, ..., J\}$  and assume w.l.o.g. that  $\eta \geq 1/2$  on  $T_j$ . Simply write  $Z^k$  for  $Z^k_{m,n}$ . By definition of D, there is

a one-to-one correspondence between the collection  $\{T_j\}_j$  and the collection  $\{\tilde{H}_k\}_k$ . We denote by  $\tilde{H}_j$  the unique element of  $\{\tilde{H}_k\}_k$  such that  $\tilde{H}_j \cap T_j \neq \emptyset$ . On D, for any  $j = 1, \ldots, J$ , we have,

$$\mathbb{E}_{n}\left(\int_{T_{j}}|2\eta(x)-1|\mathbb{I}_{\left\{\tilde{g}_{n,m}^{j}(x)\neq g^{\star}(x)\right\}}p(x)\mathrm{d}x\Big|\mathbb{X}_{u}\right) \\
\leq \int_{T_{j}\setminus\tilde{G}_{m}}(2\eta-1)\mathrm{d}P_{X}+\mathbb{E}_{n}\left(\mathbb{I}_{\left\{Z^{j}\leq0\right\}}\int_{T_{j}\cap\tilde{H}_{j}}(2\eta-1)\mathrm{d}P_{X}\Big|\mathbb{X}_{u}\right) \\
\leq L(p)\mathrm{Leb}_{d}(T_{j}\setminus\tilde{G}_{m})+\delta_{j}\mathbb{P}_{n}\left(Z^{j}\leq0|\mathbb{X}_{u}\right).$$

On the event D, for any  $0 < \theta < 1$ , it holds

$$\mathbb{P}_{n}(Z^{j} \leq 0 | \mathbb{X}_{u}) = \mathbb{P}_{n}\left(\int_{T_{j}} (2\eta - 1) dP_{X} - Z^{j} \geq \delta_{j} | \mathbb{X}_{u}\right)$$

$$\leq \mathbb{P}_{n}\left(\left|Z^{j} - \int_{\tilde{H}_{j}} (2\eta - 1) dP_{X}\right| \geq \theta \delta_{j} | \mathbb{X}_{u}\right)$$

$$+ \mathbb{I}_{\left\{P_{X}\left[T_{j} \triangle \tilde{H}_{j}\right] \geq (1 - \theta) \delta_{j}\right\}}.$$

Using Hoeffding's inequality to control the first term, we get

$$\mathbb{P}_n(Z^j \le 0 | \mathbb{X}_u) \le 2e^{-n(\theta \delta_j)^2/2} + \mathbb{I}_{\left\{P_X\left[T_j \triangle \tilde{H}_j\right] \ge (1-\theta)\delta_j\right\}}.$$

Taking expectations, and summing over j, the cluster excess-risk is upper bounded by

$$\mathcal{E}_{\Gamma}(\tilde{g}_{n,m}) \leq \frac{2L(p)}{1-\theta} \mathbb{E}_{m} \left[ \operatorname{Leb}_{d}(\Gamma \triangle \tilde{G}_{m}) \right] + 2 \sum_{j=1}^{J} \delta_{j} e^{-n(\theta \delta_{j})^{2}/2} + \mathbb{P}_{m} \left( D^{c} \right) ,$$

where we used the fact that on D,

$$\sum_{j=1}^{J} \operatorname{Leb}_{d} \left[ T_{j} \triangle \tilde{H}_{j} \right] \leq \operatorname{Leb}_{d} \left[ \Gamma \triangle \tilde{G}_{m} \right].$$

From Proposition 4.3, we have  $\mathbb{P}_m(D^c) = \widetilde{O}(m^{-\alpha})$  and  $\mathbb{E}_m\left[\operatorname{Leb}_d(\Gamma \triangle \widetilde{G}_m)\right] = \widetilde{O}(m^{-\alpha})$  and the theorem is proved.

# 7.8 Proof of Theorem 5.1

Recall that

$$\tilde{\Gamma}_{\ell} \triangle \Gamma = \left(\tilde{\Gamma}_{\ell} \cap \Gamma^{c}\right) \cup \left(\tilde{\Gamma}_{\ell}^{c} \cap \Gamma\right).$$

We begin by the first term. We have

$$\tilde{\Gamma}_{\ell} \cap \Gamma^{c} = \left\{ x \in \mathcal{X} : \hat{p}_{m}(x) \ge \lambda + \ell, p(x) < \lambda \right\} \subset \left\{ x \in \mathcal{X} : |\hat{p}_{m}(x) - p(x)| \ge \ell \right\}.$$

The Fubini theorem yields

$$\mathbb{E}_m \left[ \mathrm{Leb}_d(\tilde{\Gamma}_\ell \cap \Gamma^c) \right] \le \mathrm{Leb}_d(\mathcal{X}) \sup_{x \in \mathcal{X}} \mathbb{P}_m \left[ |\hat{p}_m(x) - p(x)| \ge \ell \right] \le c_6 \mathrm{e}^{-c_2 m^a \ell^2},$$

where the last inequality is obtained using (5.1) and  $c_6 = c_1 \text{Leb}_d(\mathcal{X}) > 0$ . Taking  $\ell$  as in (5.2) yields for  $m \ge \exp(\gamma a/c_2)$ ,

$$\mathbb{E}_m \left[ \text{Leb}_d(\tilde{\Gamma}_\ell \cap \Gamma^c) \right] \le c_6 m^{-\gamma a}. \tag{7.4}$$

We now prove that  $\mathbb{E}_m\left[\operatorname{Leb}_d(\tilde{\Gamma}_\ell \cap \Gamma^c)\right] = \widetilde{O}\left(m^{-\frac{\gamma_d}{2}}\right)$ . Consider the following decomposition where we drop the dependence in x for notational convenience,

$$\tilde{\Gamma}^c_{\ell} \cap \Gamma = B_1 \cup B_2,$$

where

$$B_1 = \left\{ \hat{p}_m < \lambda + \ell, p \ge \lambda + 2\ell \right\} \subset \left\{ |\hat{p}_m - p| \ge \ell \right\}$$

and

$$B_2 = \{\hat{p}_m < \lambda + \ell, \lambda \le p(x) < \lambda + 2\ell\} \subset \{|p - \lambda| \le \ell\}.$$

Using (5.1) and (5.2) in the same fashion as above we get  $\mathbb{E}_m[\text{Leb}_d(B_1)] = \widetilde{O}(m^{-\gamma a})$ . The term corresponding to  $B_2$  is controlled using the  $\gamma$ -exponent of density p at level  $\lambda$ . Indeed, we have

$$\operatorname{Leb}_d(B_2) \le c^* \ell^{\gamma} = c^* (\log m)^{\gamma} m^{-\frac{\gamma a}{2}} = \widetilde{O}(m^{-\frac{\gamma a}{2}}).$$

The previous upper bounds for  $\text{Leb}_d(B_1)$  and  $\text{Leb}_d(B_2)$  together with (7.4) yield the consistency from inside.

# References

- AUDIBERT, J.-Y. and TSYBAKOV, A. (2005). Fast learning rates for plug-in classifiers under the margin condition. Tech. rep., Laboratoire de Probabilités et Modèles Aléatoires de Paris 6. To appear in the Annals of Statistics. Available at http://hal.ccsd.cnrs.fr/ccsd-00005882.
- Balcan, M. F. and Blum, A. (2005). A pac-style model for learning from labeled and unlabeled data. In P. Auer and R. Meir, eds., *COLT*, *Lecture Notes in Computer Science*, vol. 3559. Springer, pp. 111–126.
- Belkin, M. and Niyogi, P. (2004). Semi-supervised learning on riemannian manifolds. *Mach. Learn.*, **56**(1-3), 209–239.
- Blum, A. and Mitchell, T. M. (1998). Combining labeled and unlabeled sata with co-training. In *COLT*. pp. 92–100.
- BOUCHERON, S., BOUSQUET, O., and LUGOSI, G. (2005). Theory of classification: a survey of some recent advances. *ESAIM Probab. Stat.*, **9**, 323–375 (electronic).
- Bousquet, O., Chapelle, O., and Hein, M. (2004). Measure based regularization. In L. S. Thrun, S. and B. Schlkopf, eds., *NIPS*, vol. 16. MIT Press, Cambridge, MA USA.
- Castelli, V. and Cover, T. M. (1995). On the exponential value of labeled samples. *Pattern Recogn. Lett.*, **16**(1), 105–111.
- CASTELLI, V. and COVER, T. M. (1996). The relative value of labeled and unlabeled samples in pattern recognition with an unknown mixing parameter. *IEEE Trans. Inform. Theory*, **42**(6, part 2), 2102–2117.
- Chapelle, O., Schlkoff, B., and Zien, A. (2006). Semi-Supervised Learning. MIT Press, Cambridge, MA.
- Chapelle, O. and Zien, A. (2005). Semi-supervised classification by low density separation. In NIPS. pp. 57–64.

- Cuevas, A., Febrero, M., and Fraiman, R. (2001). Cluster analysis: a further approach based on density estimation. *Comput. Statist. Data Anal.*, **36**(4), 441–459.
- Cuevas, A. and Fraiman, R. (1997). A plug-in approach to support estimation. *Ann. Statist.*, **25**(6), 2300–2312.
- D'ALCHÉ BUC, F., GRANDVALET, Y., and AMBROISE, C. (2001). Semi-supervised marginboost. In T. G. Dietterich, S. Becker, and Z. Ghahramani, eds., NIPS. MIT Press, pp. 553–560.
- DEVROYE, L., GYÖRFI, L., and LUGOSI, G. (1996). A probabilistic theory of pattern recognition, Applications of Mathematics (New York), vol. 31. Springer-Verlag, New York.
- HARTIGAN, J. H. (1975). Clustering Algorithms. John Wiley & Sons, Inc., New York, NY, USA.
- HERBEI, R. and WEGKAMP, M. (2006). Classification with rejection option. *Canad. J. Statist.* To appear.
- HERTZ, T., BAR-HILLEL, A., and WEINSHALL, D. (2004). Boosting margin based distance functions for clustering. In *ICML '04: Proceedings of the twenty-first international conference on Machine learning*. ACM Press, New York, NY, USA, p. 50.
- Mammen, E. and Tsybakov, A. B. (1999). Smooth discrimination analysis. *Ann. Statist.*, **27**(6), 1808–1829.
- POLONIK, W. (1995). Measuring mass concentrations and estimating density contour clusters—an excess mass approach. *Ann. Statist.*, **23**(3), 855–881.
- RATTRAY, M. (2000). A model-based distance for clustering. In *Proc. of the IEEE-INNS-ENNS Int. Joint Conf. on Neural Networks*. IEEE Computer Society Press, pp. IV–13. ISBN 0769506216.
- RIGOLLET, P. and VERT, R. (2006). Fast rates for plug-in estimators of density level sets. Tech. rep., Laboratoire de Probabilités et Modèles Aléatoires de Paris 6. Available at http://hal.ccsd.cnrs.fr/ccsd-00114180.
- SEEGER, M. (2000). Learning with labeled and unlabeled data. Tech. rep., Institute for ANC, Edinburgh, UK. Http://www.dai.ed.ac.uk/~seeger/papers.html.
- STEINWART, I., HUSH, D., and SCOVEL, C. (2005). Density level detection is classification. In L. K. Saul, Y. Weiss, and L. Bottou, eds., *Advances in Neural Information Processing Systems 17*. MIT Press, Cambridge, MA.
- TIPPING, M. (1999). Deriving cluster analytic distance functions from Gaussian mixture models. In *ICANN*.
- TSYBAKOV, A. B. (1997). On nonparametric estimation of density level sets. *Ann. Statist.*, **25**(3), 948–969.
- TSYBAKOV, A. B. (2004). Optimal aggregation of classifiers in statistical learning. *Ann. Statist.*, **32**(1), 135–166.
- VAN DE GEER, S. A. (2000). Applications of empirical process theory, Cambridge Series in Statistical and Probabilistic Mathematics, vol. 6. Cambridge University Press, Cambridge.
- Vapnik, V. (1998). Statistical Learning Theory. Wiley, New-York.
- Zhu, X. (2005). Semi-supervised learning literature survey. Tech. Rep. 1530, Computer Sciences, University of Wisconsin-Madison. Http://www.cs.wisc.edu/~jerryzhu/pub/ssl\_survey.pdf.