

Evolution of the Phase-Space Density of Dark Matter Halos and Mixing Effects in Merger Events

Sébastien Peirani, Fabrice Durier, José Antonio de Freitas Pacheco

▶ To cite this version:

Sébastien Peirani, Fabrice Durier, José Antonio de Freitas Pacheco. Evolution of the Phase-Space Density of Dark Matter Halos and Mixing Effects in Merger Events. 2005. hal-00016107

HAL Id: hal-00016107 https://hal.science/hal-00016107v1

Preprint submitted on 19 Dec 2005

HAL is a multi-disciplinary open access archive for the deposit and dissemination of scientific research documents, whether they are published or not. The documents may come from teaching and research institutions in France or abroad, or from public or private research centers. L'archive ouverte pluridisciplinaire **HAL**, est destinée au dépôt et à la diffusion de documents scientifiques de niveau recherche, publiés ou non, émanant des établissements d'enseignement et de recherche français ou étrangers, des laboratoires publics ou privés.

Evolution of the Phase-Space Density of Dark Matter Halos and Mixing Effects in Merger Events

Sébastien Peirani, Fabrice Durier and José A. de Freitas Pacheco

Observatoire de la Côte d'Azur, B.P.4229, F-06304 Nice Cedex 4, France emails: peirani@obs-nice.fr, durier@obs-nice.fr, pacheco@obs-nice.fr

 $19 \ {\rm December} \ \ 2005$

ABSTRACT

Cosmological N-body simulations were performed to study the evolution of the phase-space density $Q = \rho/\sigma^3$ of dark matter halos. No significant differences in the scale relations $Q \propto \sigma^{-2.1}$ or $Q \propto M^{-0.82}$ are seen for "cold" or "warm" dark matter models. The follow up of individual halos from z = 10up to the present time indicate the existence of two main evolutionary phases: an early and fast one (10 > z > 6.5), in which Q decreases on the average by a factor of 40 as a consequence of the randomization of bulk motions and a late and long one $(6.5 > z \ge 0)$, in which Q decreases by a factor of 20 because of mixing induced by merger events. The study of these halos has also evidenced that rapid and positive variations of the velocity dispersion, induced by merger episods, are related to a fast decrease of the phase density Q.

Key words: dark matter halos, merger and accretion, phase-space evolution, mixing

1 INTRODUCTION

Presently, the large-scale structure in the galaxy distribution on scales $0.02 < k < 0.15h \text{ Mpc}^{-1}$ is successfully explained in the cold dark matter (CDM) paradigm (Cole et al. 2005 and references therein). The CDM power spectrum on these scales derived from large redshift surveys as, for instance, the Anglo-Australian 2degree Field Galaxy Redshift Survey (2dFGRS), is also consistent with the Lyman- α forest data in the redshift range 2 < z < 4 (Croft et al. 2002; Viel et al. 2003; Viel, Haehnelt & Springel 2004).

In spite of these impressive successes, there are still discrepancies between simulations and observations at scales ≤ 1 Mpc, which have been extensively discussed in the literature in the past years. In particular, the sharp central density cusp in dark matter halos, predicted by simulations and not seen in the rotation curve of bright spiral galaxies (Palunas & Williams 2000; de Blok et al. 2001). We could also mention the large number of subhalos present in simulations but not observed (Kauffmann, White & Guiderdoni 1993; Moore et al. 1999; Klypin et al. 1999), as in the case of our Galaxy or M31. Moreover, deep surveys ($z \geq 1-2$) as the Las Campanas Infrared Survey, HST Deep Field North and Gemini Deep Deep Survey (GDDS) are revealing an excess of massive galaxies with respect to predictions of the hierarchical scenario (Glazebrook et al. 2004).

Massive halos are formed by continuous accretion and/or by merging. After a merger episode, the resulting halo is not in equilibrium, but after few dynamical time scales $(t_{dyn} \sim (G\bar{\rho})^{-1/2})$ the gravitational potential becomes almost steady. Violent relaxation produces a more mixed system (Tremaine, Hénon & Lynden-Bell 1986), reducing the value of the coarse-grained distribution function (DF), for which Q (defined as the ratio between the density and the cube of the 1-D velocity dispersion in a given volume, e.g., $Q = \rho/\sigma^3$) is an estimator. Analyses of the core phase-space density of dwarf spheroidal galaxies, rotating dwarfs, Low Surface Brightness (LSB) galaxies and clusters of galaxies suggest that $Q \propto \sigma^{-n}$, with $n \sim 3-4$ (Dalcanton & Hogan 2001). This behavior can be understood if the merging halos were initially almost in equilibrium and the fusion process preserves approximately the physical density as each layer is homologously added to form the new system (Dalcanton & Hogan 2001). A scaling relation close to $Q \propto \sigma^{-3}$ was obtained from cosmological simulations by Davé et al. (2001) for collisionless dark matter as well as for self-interacting dark matter (SIDM). The result for SIDM is unexpected since in this case the material should be compressed to higher densities during the merger event, sinking to where it reaches the lo-

cal pressure equilibrium and where the specific entropy matches. Therefore the merger should occur at nearly constant Q rather than constant density. Besides such a scaling, high resolution simulations of galaxy-size CDM halos indicate an *increase* of the coarse-grained phasespace density Q towards the center (Taylor & Navarro 2001). Similar results were obtained by Rasia, Tormen & Moscardini (2004), who have also obtained a power law variation, e.g., $Q \propto r^{-\beta}$ for cluster-size halos, with β quite close to the value found by Taylor & Navarro (2001), namely, $\beta\,\approx$ 1.87. These results suggest that the density profiles of dark matter halos are a consequence of a hierarchical assembly process that preserves the phase-space stratification (Taylor & Navarro 2001) or even a generic feature of violent relaxation (Williams et al. 2004).

In the present paper we report new cosmological simulations aiming to study the evolution of the "poor man's" phase-space density Q in the core of dark matter halos. In particular, we focus on the role of accretion/merger processes, which affect the dynamical relaxation of halos, leading to structures with higher entropy or, equivalently, with lower phase-density Q. We show that the Q- σ scaling independs practically on the mechanism by which halos acquire mass. Notwithstanding, a small differencial effect seems to exist, since halos which have undergone major merger events have slightly lower phase-space densities than halos of same mass, which have accreted matter quietly. The same behavior is noticed if warm dark matter is considered instead of CDM. The second part of this investigation concerns the follow up of some individual halos in order to obtain details of changes in the phase-space density, occurring during merging events. We have found an early rapid decrease of the phase-density Q, during and just after the first shell crossing, followed by a slow and long decrease as halos accrete mass. Particles of captured subhalos diffuse in the velocity space and after few dynamical timescales, share with particles of the main halo a common (Gaussian) velocity distribution. This paper is organized as follows: in Section 2 the N-body simulations are brifly described, in Section 3 the evolution of the phase-space density Q as well as the effects of merger events are discussed and, finally, in Section 4 the main conclusions are given.

2 NUMERICAL SIMULATIONS

In this work, we use the same halo catalogs as in Peirani, Mohayaee & de Freitas Pacheco (2004, hereafter PMP04), but in the present study objects with masses higher than 10^{13} M_{\odot} were also included. For the sake of completeness, we summarize here the main steps performed to prepare these catalogs.

The N-body simulation uses the adaptive particleparticle/particle-mesh (AP³M) code HYDRA (Couchman, Thomas & Pearce 1995). The adopted cosmological parameters were h = 0.65, $\Omega_m = 0.3$ and $\Omega_{\Lambda} = 0.7$, with the power spectrum normalization $\sigma_8 = 0.9$. The simulation was performed in a box of side $30h^{-1}$ Mpc including 256^3 particles, corresponding to a mass resolution of $2.05 \times 10^8 M_{\odot}$. The simulation started at z = 50 and ended at the present time (z = 0). A similar simulation (here referred as S2) was also performed for a "warm" dark matter (WDM) model. In this case, the fluctuation power spectrum becomes $P(k) = AkT_{cdm}^2(k)T_{wdm}^2(k)$, where the adopted transfer function for WDM is given by (Bode, Ostriker & Turok 2001)

$$T_{wdm}(k) = [1 + (\alpha k)^{2.4}]^{-25/6}$$
(1)

where $\alpha = 0.102$ for WDM particles having a mass of 0.5 keV and k is in hMpc⁻¹. This particle mass corresponds to a free-streaming mass of about $1.7 \times 10^{11} M_{\odot}$, scale below which structures become to be suppressed. A third simulation (here referred as S3) with the same cosmological parameters but including 128^3 CDM particles was also run. However, particles were separated into two categories, the first having masses ten times higher than the second. This simulation was carried out using the code GADGET (Springel, Yoshida & White 2001) and was used to study the energy transfer between particles during merger events. Here, the "softening" length was set equal to $12 \text{ h}^{-1}\text{kpc}$.

Halos were initially detected by using a friendsof-friends (FOF) algorithm and, in a second step, unbound particles were removed by an iterative procedure. Thus, halos of both catalogs are all gravitationally bound objects. For further details, the reader is referred to PMP04.

The accretion catalog, comprising 781 objects, includes halos which have never undergone a major merger event and whose masses varied continuously and smoothly. The merger catalog contains 567 halos which had at least one major merger episode in their history, corresponding to an increase of their masses at least by a factor of 1/3 in the event. In latter class, violent variations of the gravitational potential occur while in the former category the potential varies smmothly all the time. Halos were followed from z = 3.5 until z = 0, but about 40 objects, with enough particles (N > 50), were followed during a longer time interval (from z = 10 until z = 0). From the simulation S2, 216 halos were included in the merger catalog and 334 halos in the accretion catalog $(3.5 \ge z \ge 0)$ but only 5 halos have been followed in the interval $10 \ge z \ge 0$.

3 THE PHASE-SPACE DENSITY EVOLUTION

3.1 Scaling relations

One of the goals of this work is to study the evolution of the phase-space density $Q=\rho/\sigma^3,$ in order to verify how the "violence" or the "quietness" of the accretion process may affect the relaxation road to equilibrium and the resulting scaling relations $Q\propto\sigma^{-n}$ or $Q\propto M^{-k}$.

For each halo at a given redshift, the value of Q was computed by adopting the following procedure. Firstly, the halo center is defined as being coincident with the position of the most bound particle, since during a

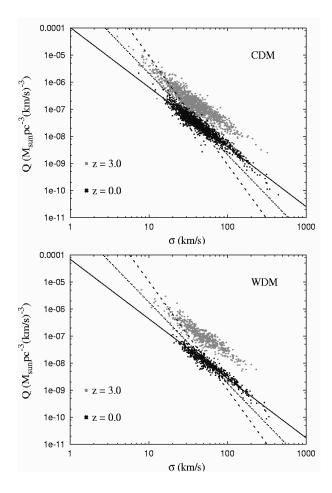


Figure 1. The phase-space density Q for halos of both catalogs as a function of the 1D velocity dispersion σ is shown for the CDM model (upper panel) and for WDM model (lower panel). In each panel, the solid line indicates the best fit solution ($Q \propto \sigma^{2.2}$). For comparison, lines representing $Q \propto \sigma^{-3}$ (dotted) and $Q \propto \sigma^{-4}$ (dashed), normalized at the same point, were also included in the plot.

merger event the center of mass is "ill-defined". In a second step, all particles inside a radius r* around the center are selected and r_* is taken to be equal to one tenth of the gravitational radius, e.g., $r_* = 0.1 \text{GM}^2 / |W|$, where W is the total gravitational energy of the system. This radius was chosen in order to include enough particles necessary to compute adequately the density as well as the velocity dispersion and still be representative of the core region. Instead of evaluating the core density by a simple mean $(\bar{\rho_c} = 3mN_c/4\pi r_*^3)$, we have estimated the density ρ_i at the position of each selected particle i by using the Voronoi tessellation procedure in order to increase the accuracy of the density estimation when the number of particles is small. In this technique, the 3-D space is divided into polyhedral cells centered on each particle, with boundaries defined in order to include all points closer to the center (see, for instance, van de Weygaert 1994, for details). The cell density is simply the mass of the particle divided by the volume of its cell. Calculations were made with the help of the

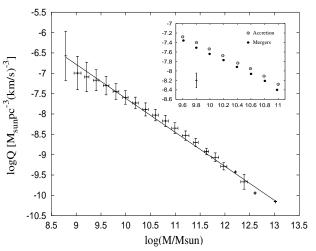


Figure 2. The phase-density Q as a function of the core mass for halos (CDM model) of both catalogs at z = 0. The solid line shows the best fit ($Q \propto m^{-0.83}$) and the small panel shows the same plot, but discriminates objects of different catalogs. The vertical bar indicates a typical uncertainty in Q.

public package QHULL^{*}. Finally, the core density of the halo is estimated from

$$\rho_c = (1/N_c) \sum_{i}^{N_c} \rho_i \tag{2}$$

and the 1-D velocity dispersion from $\sigma = \sqrt{(\sigma_x^2 + \sigma_y^2 + \sigma_z^2)/3}$.

In Fig. 1, the phase-space density Q for all halos and for both CDM and WDM models is shown as a function of the 1-D velocity dispersion σ at z = 3.0 and z = 0. For the CDM model, a best fit to the data indicates that $Q \propto \sigma^{-2.08}$ for z = 3.0 and $Q \propto \sigma^{-2.16}$ for z = 0. No significant modifications in the exponent n $(Q \propto \sigma^{-n})$ are noticed if the definition of r_* is changed. For instance, at z = 0, n = 2.23 and n = 2.18 if r_* is decreased by a factor of two or increased by 50% respectively. We have also investigated how our results could be affected by using the mean density $\bar{\rho_c}$ instead of the tessellation method. In fact, a slight increase in the exponent n is observed (n = 2.64 at z = 3 and n = 2.53 at z = 0). The reason for such differences is the following: the density evaluated from the Voronoi procedure in a given volume is weighted by the inverse cell volume associated to each considered particle. Thus, if important density gradients are present, as those observed in DM halos, the two density estimations differ. When using simulated data, this effect in more pronounced when massive halos are considered, since the number of particles is large, strengthening the gradient effect. As a consequence, the use of a simple mean underestimates the density as well as the phase-density Q with respect to the Voronoi method. This effect is minimized for low mass halos, since the number of particles inside

* http://www.geom.umn.edu/software/qhull/

the considered volume is small, diluting the gradient effect. In order to give some numbers, the core volume of a halo of $7 \times 10^{12} M_{\odot}$ including ~ 3200 particles is comparable to the total cell volume, but the density derived by the tessellation procedure is about a factor of two higher than the simple mean density. However, both density estimations give similar results if a typical halo of $1.2 \times 10^{11} M_{\odot}$, including ~ 55 particles, is considered. Some differences can also be seen when our simulated data is compared with observations (see, for instance, Fig. 1 in Dalcanton & Hogan 2001), since Qvalues estimated for low brightness galaxies are higher than our expectations. This is probably a consequence that density estimations from observational data include the contribution of baryonic matter, dominant in the central regions of these objects (Ortega & de Freitas Pacheco 1993), which is not the case for clusters.

It is worth mentioning that the exponent n found from our simulations can be understood on the basis of the following considerations: from data of our catalogs, halos acquire mass continuously and evolve according to the scaling relation $M \propto \sigma^{8/3}$. If they evolve almost in virial equilibrium in the considered redshift interval, then $Q \propto \sigma^{-7/3}$, in good agreement with our results. It should also be emphasized that by the time of halo formation, the particle thermal velocities are quite small and the early random motions, present when simulations begin, are a consequence of gravitational "heating" by primordial density fluctuations. This is true whether cold or warm dark matter is considered. Thus, if scaling relations can be checked by simulations, this is not the case for the normalization of the initial phase-space density. Moreover, as halos evolve from z = 3 to z = 0, the Q- σ relation becomes slightly but significantly steeper and, at a given velocity dispersion, the value of Q decreases by a factor of 4 in the same redshift interval. A recent perturbative analysis of the spherical gravitational collapse (Amarzguioui & Gro ϕ n 2005) indicates that the entropy increases (e.g., the phase-space Q decreases) in the process, as a consequence of potential energy conversion into random kinetic motions. This is in agreement with our findings, which covers the nonlinear regime.

Halos in a WDM model have, on the average, systematically higher virial ratios (2T/|W|) than CDM halos, i.e., they are less relaxed. In spite of this, no significant differences are seen in the $Q - \sigma$ diagram between both dark matter models. The exponent is equal to n = 1.96 (z = 3.0) and n = 2.13 (z = 0), comparable to the values found for the CDM model.

The evolution of Q as a function of the core mass of the halo for objects included in the *accretion* and in the *merger* catalogs is shown in Fig. 2, for z = 0 in the case of CDM (similar results are obtained for WDM). Data were bined in logarithm intervals of $\Delta log(M/M_{\odot}) =$ 0.20 for a higher clarity of the plot. Best fit solutions give $Q \propto M^{-0.80}$ for the accretion and $Q \propto M^{-0.82}$ for the merger samples respectively. Again, using the empirical scaling relation derived from our simulated data, e.g., $M \propto \sigma^{8/3}$ and the assumption that halos evolve in quasi-equilibrium from z = 3.0 up today, one obtains $M\propto \sigma^{-7/8},$ quite comparable to the values derived from simulated data.

3.2 Study of individual halos

Halos are continuously accreting mass (violently or not). This process affects their dynamical state and contributes to decrease their phase-space density Q. Thus, scaling relations as $Q \propto \sigma^{-n}$ or $Q \propto M^{-k}$ should be considered in a statistical sense and they are not expected to describe the evolution of any particular halo, whose evolution depends on his accretion history.

In order to understand the early behavior of the coarse-grained DF (measured by Q), 43 CDM and 5 WDM halos in the mass range M ~ 10^{11-12} M_{\odot} were followed since z = 10 up today. Criteria to identify a given halo at different redshifts were discussed in our previous work (PMP04). For each halo, we have evaluated the phase-space density Q, the core density ρ_c and the velocity dispersion σ as a function of time. Some typical examples are exhibited in Fig. 3, where the evolution of these parameters for 3 individual halos (2 CDM and one WDM) is shown.

As halos accrete mass, they approach a state of dynamical equilibrium, measured by their virial ratio 2T/|W|, which approaches asymptotically the unity. On the one hand, their gravitational radius increases continuously and, as a consequence, the core density ρ_c decreases on the average by one order of magnitude in the interval $10 \le z \le 0$, for halos in the considered mass range, indicating that the evolution of Q can not be derived by a simple homologous model. On the other hand, from z = 10 up to about $z \sim 6.5$, there is a rapid increase of the velocity dispersion, associated to the process of relaxation, followed by a phase of slow "heating". In the early evolutionary phases, an important energy transfer from bulk to random motions occurs due to collective effects, heating all the particles, regardless their initial energies. Such a transfer by collective effects is clearly seen in merger episodes issued from simulation S3, indicating that particles with different masses have the same final dispersion velocity. This relaxation process reduces considerably the phase-space density in a short time interval. Q decreases, on the average, by a factor of 40 in a time interval of about 0.5 Gyr, whereas in the next phase, which lasts about 13 Gyr, the phase-space density decreases by factor of 20 due to phase-mixing mechanisms induced by mass accretion processes.

The effect of the "heating" in variations of the phase-space density can be clearly seen if the time derivatives of Q and σ are compared. The time derivative of the velocity dispersion has, in general, clear peaks indicating phases of fast "heating". The first and principal peak is associated to the "randomization" of initial bulk motions and the others are associated to merger events. The amplitude of these secondary peaks depends on the mass of the captured subhalo. These events produce a sudden decrease of the coarse-grained DF and a more relaxed system, with a higher entropy. In Fig. 4 we show three examples of CDM halos where effects of merger events seen in the evolution of the velocity

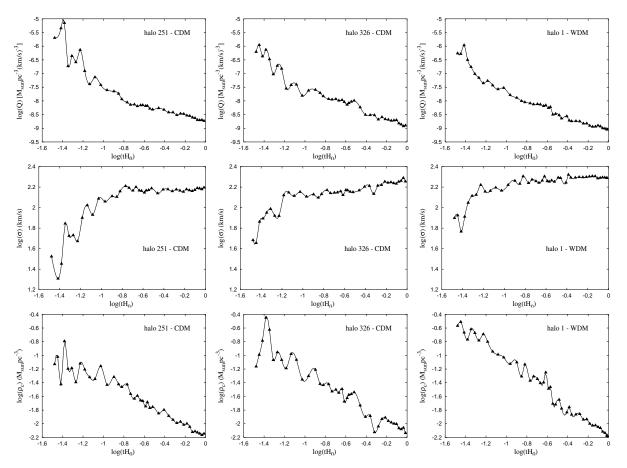


Figure 3. The evolutions of Q, σ and ρ_c for 3 halos from z = 10 to z = 0. Panels in the first two columns concern halos evolving in a CDM model while panels in the last column concerns an example of a halo evolving in a WDM model.

dispersion are clearly anti-correlated with phase-space density variations.

4 CONCLUSIONS

The dynamical evolution of dark matter halos depends on their accretion history. During merger events strong mixing effects occur away from an equilibrium state, driven by large-scale fluctuations of the gravitational potential. In this work we have investigated different aspects of mixing through analyses of the phase-space density Q evolution after accretion/merger events.

Our simulations indicate that for $z \leq 3.0$ the phasespace density scales as $Q \propto \sigma^{-2.1}$ and that such a scaling does not depend on the adopted dark matter model. The same behavior is obtained either for cold or warm dark matter, in spite of CDM halos be always more relaxed, at a given redshift, than WDM halos of comparable mass. From the scaling relation derived from our simulations between the halo mass and the velocity dispersion, considering also that at those redshifts halos have virial ratios near unity, we obtain $Q \propto \sigma^{7/3}$, consistent with the results derived directly from our numerical experiments.

Q values derived for halos which have underwent important merger events are, on the average, slightly

lower than those derived for halos which have grown by accretion only. This is consistent with the expectation that violent variations of the gravitational potential, which occur in a merger event, lead to a more mixed system. Additional information about the evolution of the phase-space density Q was obtained from the follow up of individual halos from $z \approx 10$ up today. In the early evolutionary phases (10 > z > 6.5), Q decreases on the average by a factor of 40, as a consequence mainly of the randomization process of the initial bulk motions. In a late (and long) phase $(6.5 > z \ge 0)$, Q decreases by a factor of 20 on the average, consequence of continuous mass accretion. These processes are well evidenced when the time derivative of the phase density Q and that of the velocity dispersion for individual halos are compared. There is a clear anticorrelation between these two quantities: rapid *positive* variations of the velocity dispersion, induced by merger events, are connected with a fast decrease of the phase density Q.

Acknowledgment

S. P. acknowledges a PhD fellowship from Université de Nice Sophia-Antipolis (UNSA) and F. D. acknowledges the Observatoire de la Côte d'Azur and the Conseil Régional PACA for the support of his PhD program.

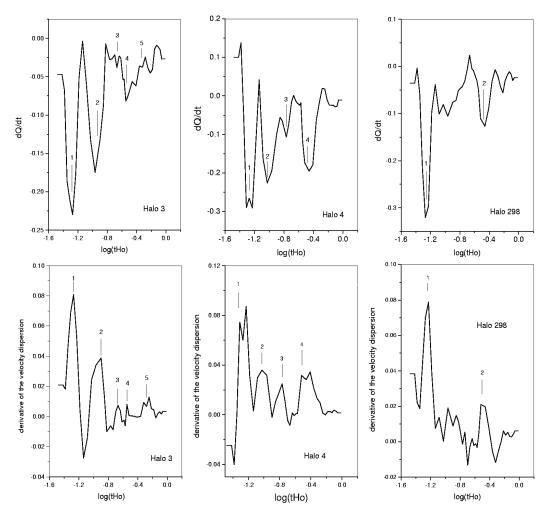


Figure 4. The evolution of the time derivative of Q and those of the velocity dispersion for 3 examples of CDM halos. The first event labelled 1 corresponds in general to the randomization of bulk motions, while the others correspond to merger events.

We thank the referee for the useful comments which have contributed to improve the text of this paper. S.P. thanks H. Mathis for his kindness and instructive conversations. S.P. also thanks E. Lagadec for "chouchenn".

REFERENCES

- Amarzguioui M. & Groøn O., 2005, gr-qc/0408065
- Bode P., Ostriker J.P. & Turok N., 2001, ApJ 556, 93
- Cole S. et al., 2005, astro-ph/0501174, MNRAS submitted
- Couchman H. M. P., Thomas P. A. & Pearce F. R., 1995, ApJ 452, 797
- Croft R. A. C. et al., 2002, ApJ 581, 20 $\,$
- Dalcanton J. J. & Hogan C. J., 2001, ApJ 561, 35
- Davé R., Spergel D. N., Steinhardt P. J. & Wandelt D., 2001, ApJ 547, 574
- de Blok W. J. G., McGaugh S. S., Bosma A. & Rubin V. C., 2001, ApJ 552, L23
- Glazebrook K. et al, 2004, Nat 430, 181, astro-ph/0401037
- Kauffmann G., White S. D. M. & Guiderdoni B., 1993, MN-RAS 264, 201
- Klypin A., Kravtsov A. V., Valenzuela O. & Prada F., 1999, ApJ 522, 82
- Moore B., Ghigna S., Governato F., Lake G., Quinn T., Stadel J. & Tozzi P., 1999, ApJ 524, L19

Ortega V.G. & de Freitas Pacheco, J.A., 1993, AJ 106, 899 Palunas P. & Williams T.B., 2000, AJ 120, 2884

- Peirani S., Mohayaee R. & de Freitas Pacheco J. A., 2004, MNRAS 348, 921 (PMP04)
- Rasia, E., Tormen, G., & Moscardini, L. 2004, MNRAS, 351, 237
- Springel V., Yoshida N. & White S.D.M., 2001, NewA 6, 79
- Taylor J. E. & Navarro J. F., 2001, ApJ 563, 483
- Tremaine S., Hénon M. & Lynden-Bell D., 1986, MNRAS 219, 285
- van de Weygaert, R. 1994, A&A, 283, 361
- Viel M., Matarrese S., Theuns T., Munshi D. & Wang Y., 2003, MNRAS 340, L47
- Viel M., Haehnelt M.G. & Springel V., 2004, MNRAS 354, 684
- Williams, L.L.R, Austin C., Barnes, E., Babul A. and Dalcanton J., 2004, in Baryons in Dark Matter Halos, Novigrad 2004, to be published, astro-ph/0412442