

Partial energies fluctuations and negative heat capacities.

Xavier Campi, H. Krivine, E. Plagnol, N. Sator

▶ To cite this version:

Xavier Campi, H. Krivine, E. Plagnol, N. Sator. Partial energies fluctuations and negative heat capacities.. 2004. hal-00002099v1

HAL Id: hal-00002099 https://hal.science/hal-00002099v1

Preprint submitted on 16 Jun 2004 (v1), last revised 3 Aug 2004 (v3)

HAL is a multi-disciplinary open access archive for the deposit and dissemination of scientific research documents, whether they are published or not. The documents may come from teaching and research institutions in France or abroad, or from public or private research centers.

L'archive ouverte pluridisciplinaire **HAL**, est destinée au dépôt et à la diffusion de documents scientifiques de niveau recherche, publiés ou non, émanant des établissements d'enseignement et de recherche français ou étrangers, des laboratoires publics ou privés.

Partial energies fluctuations and negative heat capacities

X. Campi*and H. Krivine

Laboratoire de Physique Théorique et Modèles Statistiques † Bât. 100, Université de Paris XI, F-91405 Orsay Cedex, France

E. Plagnol

APC-PCC/Collège de France, F-75231 Paris Cedex 05, France

N. Sator

LPTL, Université de Paris VI, 4 Place Jussieu F-75252 Paris Cedex 05, France

June 16, 2004

Abstract. We proceed to a critical examination of the method used in nuclear fragmentation to exhibit signals of negative heat capacity. We show that this method leads to unsatisfactory results when applied to a simple and well controlled model. Discrepancies are due to incomplete evaluation of potential energies.

The possibility to observe negative heat capacities has been recently the object of much interest and debate [1,2,3,4,5,6,7,8,9,10]. This is partly because a negative heat capacity seems counter-intuitive (how can adding energy to a system make it cooler?) and partly and more interestingly because this can reveal new physics far from the standard thermodynamic limit.

^{*}Corresponding author: campi@ipno.in2p3.fr

[†]Unité de Recherche de l'Université de Paris XI associée au CNRS (UMR 8626)

Let us first briefly review our present theoretical understanding of this issue. In the canonical ensemble, heat capacities (proportional to the fluctuations of the energy) are always positive. This ensemble is adequate for (infinitely) large systems, with temperature driven by an external thermal bath. In the microcanonical ensemble, the heat capacity at constant volume is given by the derivative of the entropy S with respect to the energy $\frac{1}{c_vT^2} = -\frac{\partial^2 S}{\partial E^2}$, where temperature is defined as $\frac{1}{T} = \frac{\partial S}{\partial E}$. This is the correct ensemble for finite systems [1]. For these systems, entropy is not necessarily an extensive function. Therefore, the entropy may have a convex part as a function of the energy. If this occurs, then one expects a backbending of the temperature as a function of the energy and a negative heat capacity. This effect should manifest most clearly in "small systems", i.e. systems with a "few" number of particles ¹, due to larger surface to volume ratios.

In practice, using data from experiment or from numerical simulations, two equivalent methods have been used to calculate heat capacities. a) Directly, using the definition $1/c_v = (\partial T/\partial E)_v$. One creates samples at slightly different energies and calculates the corresponding (microcanonical) temperatures. b) Using formula ²

$$c_v = \frac{C_1^2}{C_1 - \frac{\sigma_K^2}{T^2}},\tag{1}$$

where $C_1 = \frac{3}{2}N$ is the heat capacity of the perfect gas and $\sigma_K^2 = \langle K^2 \rangle - \langle K^2 \rangle$ the fluctuation of the kinetic energy.

A number of theoretical calculations predict the existence of negative heat capacities in "small systems". Among the on-lattice calculations, we will mention the microcanonical Metropolis Monte Carlo (MMC) results of D.H.E. Gross [1] in a ten-colors Potts model, those of Chomaz and Gulminelli [3, 4] with a lattice-gas model with average constrained volume and those of Pleimling and Hüller [5] with the 2-d and 3-d Ising model at constant magnetization. In the domain of atomic clusters, Labastie and Whetten [2], using MMC techniques, predicted negative c_v around the melting temperature of small Lennard-Jones clusters. D.H.E. Gross [1] who extensively investigated the microcanonical thermodynamics of "small systems"

¹Systems with large number of particles interacting with long range forces can also be considered [1,12]. This will not be addressed here.

²It should be noticed that in the derivation of this formula [11] one considers $\frac{\sigma_K^2}{(K)^2}$ as a small parameter. Therefore, the formula is not valid when σ_K^2 diverges.

found a clear signal of negative c_v in realistic calculations of the liquid-gas transition of metal clusters. Dorso and collaborators also found a signal for a Lennard-Jones fluid, but only at very low densities (less than 1/10 of the normal liquid density) [6].

The experimental finding of negative heat capacities in "small systems" has been announced, first in the fragmentation of atomic nuclei [7] and latter in the solid-liquid transition of sodium atoms clusters [9] and in the liquid-gas transition of hydrogen atoms clusters [10].

Method (a) has been used in references [1,2,3,6,9,10] and method b) in references [3,6]. The use of method b) is particularly difficult with fast time evolving systems, because it demands a determination of the fluctuations of the kinetic energy at times that are experimentally inaccesible. The analysis of nuclear fragmentation data [7,8] by D'Agostino et al. has been performed with a method derived from b), adapted to the information given by the experimental data. Below we discuss in detail the validity of this method.

The goal is to infer for each event, the kinetic energy of the system when fragmentation occurs. One proceeds as follows. This energy K = E - V is first written as the total energy E (taken as the sum of the binding $B_0 < 0$ and the excitation E^* energies of the system), minus the inter-particle potential energy V. Looking at the system as an ensemble of fragments, the potential energy can be split into a sum $V = \sum_i V_i + \sum_{i < j} V_{ij}$ of intra-fragment $\sum_i V_i$ and inter-fragment potential energies $\sum_{i < j} V_{ij}$. Adding and subtracting the sum of the binding energies B_i of the fragments and splitting the interfragment interaction into its Coulomb and nuclear parts, one arrives at the (exact) expression

$$K = E - \sum_{i} (V_i - B_i) - \sum_{i} B_i - \sum_{i < j} V_{ij}^{Coul} - \sum_{i < j} V_{ij}^{nuc}$$
 (2)

In order to proceed with data it is assumed that the information taken at late times, when fragments hit the detectors, suffices to reconstruct the above energy partition at earlier times, when the system was at the required thermodynamic conditions (of temperature, density, pressure...). In practice, the quantities that are effectively measured are the total energy E and the charge of the fragments detected in the event. From the later, with plausible hypothesis on the number and distribution of the undetected neutrons, it is possible to estimate the value of $\sum_i B_i$ at early times. This has been done carefully (see ref. [7,8]) and the authors have checked that the final results are rather insensitive to details. Next, it is assumed that when frag-

mentation takes place, the volume of the system is sufficiently large (of the order of three to ten times the normal volume) to neglect the nuclear interaction between the fragments $\sum_{i,j} V_{ij}^{nuc}$. The (inter-fragment) Coulomb energy term is estimated placing the detected charge distribution of spherical and compact fragments inside a sphere of a given volume. The amplitude of the fluctuations of this term is rather uncertain, because neither the shape and compactness (see below) nor the positions of the fragments inside the volume are under control. Finally, the term $\sum_i (V_i - B_i)$, which represents the change of intra-fragment potential energy due to deformation and non-compactness, is neglected. With these assumptions, the heat capacities are calculated from the fluctuations, at fixed energy E, of the quantity

$$K' = E - \sum_{i} B_i - \sum_{i < j} V_{ij}^{Coul} \tag{3}$$

In short, the fluctuation of the kinetic energy K is replaced by the fluctuation of K'. Data exhibits a significant rise of fluctuations of K' in a domain of a few MeV/nucleon. Applying formula

$$c_v' = \frac{c_1^2}{c_1 - \frac{\sigma_{K'}^2}{T^2}} \tag{4}$$

(the temperature is estimated assuming that fragments behave as classical particles and nucleons inside fragments as a Fermi gas), the authors [7, 8] conclude that negative heat capacities have been observed in nuclear fragmentation data.

It is rather straightforward to test in a simple model the effects of substituting the fluctuations of K by those of K'. We consider a Lennard-Jones fluid with N=64 particles confined in a container. In order to better localize the origin of discrepancies, we take uncharged particles. We will discuss below the possible influence of Coulomb interactions.

Molecular dynamics equations of motion are solved with a time step $\delta t = 0.01 (m\sigma^2/48\epsilon)^{1/2}$, ensuring a conservation of the total energy better than 0.05 percent. Technical details are as in reference [13]. Calculations (microcanonical) are performed at various energies and volumes. Temperatures are calculated as T = 2/3K. We checked that this is a good approximation of the true microcanonical temperature [11]. After a thermalization time of various 10^6 time steps, the relevant quantities are sampled every 10^3 steps. Using autocorrelation functions, we verified that these intervals are

large enough. Averages are made on samples of 10^4 events. Fragment are identified using energetic Hill's criterion [15]. This method gives results very similar to those of Dorso and Randrup [16]. On-lattice, it is almost identical to the Coniglio-Klein prescription, used by Chomaz and Gulminelli [3]. From a mass table of Lennard-Jones clusters [14] we determine, event by event, the quantity $K' = E - \sum_i B_i$ and following formula (4), we calculate c'_v .

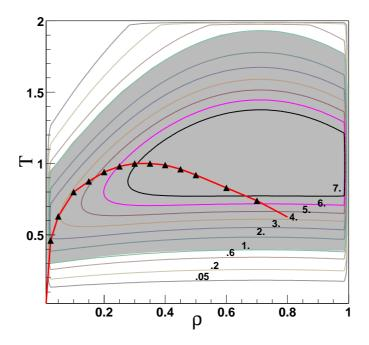


Figure 1: Phase diagram of a Lennard-Jones fluid with N=64 particles confined in a container. Iso-contour lines indicate values of the quantity $\sigma_{K'}^2/T^2C_1$. When this quantity exceeds one (grey area), c'_v (see text) is negative. The position of the liquid-gas coexistence line is sketched by filled triangles. Temperature T and density ρ are in units of the Lennard-Jones potential.

We see that when $\sigma_{K'}^2/T^2C_1 > 1$, c'_v becomes negative. Figure 1 reveals that this quantity exceeds one in a large zone of the density-temperature phase diagram. The location of the zone of maximal fluctuation of K' is easily understood. These fluctuations are nothing but those of the fragment mass distribution n(A) and one expects these fluctuations to be maximum around the critical point. Indeed, if the binding energy of the fragments is

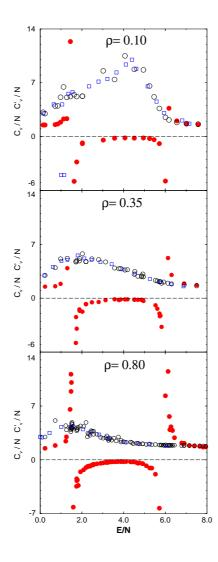


Figure 2: The heat capacity c_v/N (open circles and open squares, see text) and the quantity c_v'/N (filled circles), as a function of the total energy (in units ϵ of the Lennard-Jones potential) for isochore paths at $\rho=0.10,0.35$ and 0.80.

well represented by a mass formula $B(A) = a_v A + as A^{2/3}$, then $\sigma_{K'}^2 = a_s^2 (< m_{2/3}^2 > - < m_{2/3} >^2)$, where $m_{2/3}$ is the standard moment of order 2/3 of n(A).

The above results show that, at least in the present model, c'_v is not

a satisfactory representation of the heat capacity. Indeed, heat capacities cannot be negative in the (monophasic) super-critical region $(T > T_{critical})$. Moroever, numerical calculations indicate that in the present model c_v is always positive (except in a small zone at very low density as in ref. [6] and at low temperatures around the liquid-solid transition as in ref. [2]). Examples of a comparison of c_v and c'_v are given in Fig. 2 for isochore paths at $\rho = 0.1$, $\rho = 0.35$ and $\rho = 0.80$. The heat capacities c_v have been calculated from the fluctuations of K (open circles) and from the derivatives of the caloric curve (open squares). One remarks that both agree very well. Note that for the density of 0.1 and a narrow energy domain around 1.0, the later method predicts a negative heat capacity.

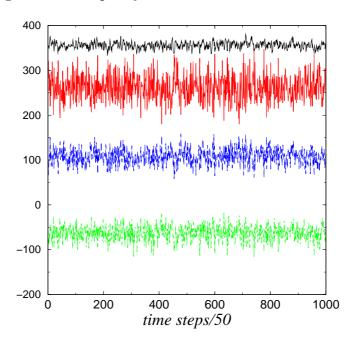


Figure 3: Time evolution of various quantities at a density of $\rho = 0.35$ and total energy per particle of E/N = 4.0. From top to bottom: K (shifted by 250 units), K' (shifted by 200 units), $\sum_i (V_i - B_i)$ and $\sum_{i < j} V_{i,j}$.

The origin of the discrepancy can be localized by looking at the various components of K (equ.(2)) (see Fig.3 and 4). One immediately remarks that the fluctuation of K' largely exceeds the fluctuation of K. A closer examination (see Fig.4) also reveals that these fluctuations are not in phase.

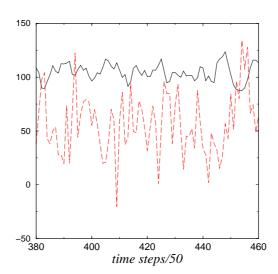


Figure 4: Time evolution of K (continous line) and K' (dotted line), with an enlarged time scale. Same conditions as for Fig.3

These discrepancies appear because the contributions of the terms $\sum_i (V_i - B_i)$ and $\sum_{i < j} V_{i,j}$ have been neglected. We have observed that the contribution of the inter-fragment potential energy decreases with density but surprisingly, the fluctuation of the intra-fragment potential energy remains very important at all densities. This means that in the regions of density and temperature we are looking at, fragments are not *compact spheres*. From the above considerations it emerges that for the present simple model, where physics is well under control, c'_v is not a satisfactory approximation of the heat capacity.

The question that now naturally arises is to what extent this remains true for real nuclei. One of the main differences is the absence of Coulomb energy in our analysis. The motivation of our choice is that simpler is the model, clearer is the identification of the sources of discrepancy. We do not believe that including Coulomb interaction the situation would change drastically. In any case, the problem of the inter-fragment and intra-fragment energies will persist. By the way, if Coulomb would be so important in nuclei, this would mean that the fluctuations are linked more to instabilities in a Coulomb gas than to a liquid-gas phase transition and the whole interpretation should be revised. Furthermore, one has to keep in mind that in the analysis of experimental data [7,8] only part of the Coulomb fluctuations are extracted

from experiment, because at each event the spatial distribution of fragments inside the fragmentation volume is unknown.

The present results illustrate once more the difficulty to study the thermodynamics of "small systems" from data that is (almost) limited to fragment size distributions measured after their expansion at very late times. We hope that the results presented here will stimulate the search for new approaches of this problem.

We are indebted to Ph. Chomaz, D.H.E. Gross and F. Gulminelli for clarifying discussions.

References

- [1] D. H. E. Gross, Microcanonical Thermodynamics, Phase Transitions in "Small" Systems, World Scientific Lecture Notes in Physics, Vol. 66, World Scientific (2001); D.H.E. Gross, Chaos, Solitons and Fractals 13, 417 (2002).
- [2] P. Labastie and R. L. Whetten, Phys. Rev. Lett. 65, 1567 (1990).
- [3] Ph.Chomaz and F. Gulminelli, Nucl. Phys. **A647**, 153 (1999); Ph. Chomaz, V. Duflot and F. Gulminelli, Phys. Rev. Lett. **85**, 3587 (2000).
- [4] F. Gulminelli, 'Phase Coexistence in Nuclei', to be published.
- [5] M. Pleimling and A. Hueller, Jour. Stat. Phys. **104**, 971 (2001).
- [6] A. Chernomoretz, M. Ison, S. Ortiz and C.O. Dorso, Phys. Rev. C64, 024606 (2001); M. J. Ison, A. Chernomoretz and C.O. Dorso, Physica A (2004), in press.
- [7] M. D'Agostino, F. Gulminelli, Ph. Chomaz, M. Bruno, F. Cannata, R. Bougault, F. Gramegna, I. Iori, N. Le Neindre, G. V. Margagliotti, A. Moroni, G. Vannini, Phys. Lett B473, 219 (2000).
- [8] M. D'Agostino, R. Bougault, F. Gulminelli, M. Bruno, F. Cannata, Ph. Chomaz, F. Gramegna, I. Iori, N. Le Neindre, G.V. Margagliotti, A. Moroni, G. Vannini, Nucl. Phys. A699, 795 (2002).
- [9] M. Schmidt, R. Kusche, T. Hipper, J. Donges, W.Kronmüller, B. von Issendorff and H. Haberland, Phys. Rev. Lett. **86**, 1191 (2001).

- [10] F. Gobet, B. Farizon, M. Farizon, M.J. Gaillard, J.P. Buchet, M. Carré, P. Scheier and T.D. Märk, Phys. Rev. Lett. 89, 183403 (2002).
- [11] E. M.Pearson et al., Phys. Rev. **A32**, 3030 (1985).
- [12] W. Thirring, Z. Physik **235**, 339 (1970).
- [13] X. Campi, H. Krivine, E. Plagnol and N. Sator, Phys. Rev. C67, 044610 (2003).
- [14] D.J. Wales and J.P.K. Doye, J. Phys. Chem. A101, 5111 (1997).
- [15] T.L. Hill, J. Chem. Phys. **23**, 617 (1955).
- [16] C.O. Dorso and J. Randrup, Phys. lett. **B301**, 328 (1993).